Source: SA WG3 (Security)

Title: CRs to 33.203: Ensuring the correct RAND is used in

synchronization failures (Rel-5 / Rel-6)

Document for: Approval

Agenda Item: 7.3.3

SA Doc number	Spec	CR	Rev	Phase	Subject	Cat	Version-Current	SA WG3 Doc number	Workitem
SP-030604	33.203	060	-		Ensuring the correct RAND is used in synchronization failures	F	5.7.0	S3-030768	IMS-ASEC
SP-030604	33.203	061	-		Ensuring the correct RAND is used in synchronization failures	A	6.0.0	S3-030769	IMS-ASEC

CHANGE REQUEST											CR-Form-v7	
₩ TS	33.	203	CR C	60	9	e rev	-	æ	Current v	ersion:	5.7.0	æ
For <u>HELP</u> on u	ısing t	his for	m, see l	oottom of	f this p	age or	look	at th	e pop-up te	ext over	the % sy	mbols.
Proposed change affects: UICC apps# ME Radio Access Network Core Network X												
Title:	Ens	uring 1	he corre	ect RANE) is us	sed in s	ynchi	roniz	ation failur	es		
Source: #	SA	WG3										
Work item code: 第	IMS	S-ASE	2						Date:	38 18	/11/2003	
Reason for change	Detail be for	F (corr A (corr B (ada C (fund D (edit led exp und in 3	ection) responds lition of fe ctional mo orial mod lanations GPP TF sential to back to by the U	odification dification) s of the ab 221.900. hat the S the HSS E (in the	ection of featone care	ature) ategorie CF store ase of a	s can	RAN	2 e) R96 R97 R98 R99 Rel-4 Rel-5 Rel-6 ND sent to izzation failed) is used b	of the for (GSI) (Reke) (Reke) (Reke) (Reke) (Reke) (Reke) (Reke) (Reke) (the UE) ure. If the	ollowing rel M Phase 2) ease 1996) ease 1997) ease 1999) ease 4) ease 5) ease 6) and pass ne RAND G-CSCF, it	es this passed
		date. indicate that sunext tile RAND replay	This storion of a abscribe me the use of syncthis is not as a second control of this is not a second control of syncthis is not a second control of synchological of syn	ed pair of synchrology way be to the synchrology with the synchrology wi	of RAN nization altered ries to n case on fail	ND and on error ed. This auther of syn ures.	AUTS In some may naticate chron	S will ome resu e to t nizati	sination and be acccel scenarios alt in a synche network on failure a S domains	oted by the seq chroniza c. The S avoids the	the HSS a quence nu ation failu S-CSCF st he possibi	as a valid mber for re the coring ility of
Summary of chang									stored by t a synchron			
Consequences if not approved:		synchi		n failures					S, it allows potential f			nial of
Clauses affected:	Ж	6.1.1	, 6.1.3									
Other specs affected:	ж	Y N X X	Test sp	core spec ecification pecification	ons	ons	*	TS 2	24.229, TS	29.228	}	
Other comments:	Ж											

6.1.1 Authentication of an IM-subscriber

Before a user can get access to the IM services at least one IMPU needs to be registered and the IMPI authenticated in the IMS at application level. In order to get registered the UE sends a SIP REGISTER message towards the SIP registrar server i.e. the S-CSCF, cf. Figure 1, which will perform the authentication of the user. The message flows are the same regardless of whether the user has an IMPU already registered or not.

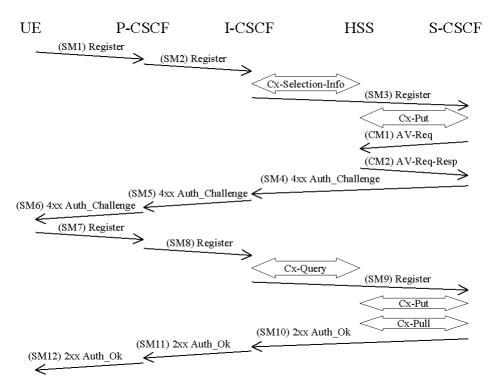


Figure 4: The IMS Authentication and Key Agreement for an unregistered IM subscriber and successful mutual authentication with no synchronization error

The detailed requirements and complete registration flows are defined in [8] and [11].

SMn stands for SIP Message n and CMm stands for Cx message m which has a relation to the authentication process:

SM1: REGISTER(IMPI, IMPU)

In SM2 and SM3 the P-CSCF and the I-CSCF respectively forwards the SIP REGISTER towards the S-CSCF.

After receiving SM3, if the IMPU is not currently registered at the S-CSCF, the S-CSCF needs to set the registration flag at the HSS to initial registration pending. This is done in order to handle mobile terminated calls while the initial registration is in progress and not successfully completed. The registration flag is stored in the HSS together with the S-CSCF name and user identity, and is used to indicate whether a particular IMPU of the user is unregistered or registered at a particular S-CSCF or if the initial registration at a particular S-CSCF is pending. The registration flag is set by the S-CSCF sending a Cx-Put to the HSS. If the IMPU is currently registered, the S-CSCF shall leave the registration flag set to *registered*. At this stage the HSS has performed a check that the IMPI and the IMPU belong to the same user.

Upon receiving the SIP REGISTER the S-CSCF CSCF shall use an Authentication Vector (AV) for authenticating and agreeing a key with the user. If the S-CSCF has no valid AV then the S-CSCF shall send a request for AV(s) to the HSS in CM1 together with the number m of AVs wanted where m is at least one.

CM1: Cx-AV-Reg(IMPI, m) Upon receipt of a request from the S-CSCF, the HSS sends an ordered array of *n* authentication vectors to the S-CSCF using CM2. The authentication vectors are ordered based on sequence number. Each authentication vector consists of the following components: a random number RAND, an expected response XRES, a cipher key CK, an integrity key IK and an authentication token AUTN. Each authentication vector is good for one authentication and key agreement between the S-CSCF and the IMS user.

CM2·

Cx-AV-Req-Resp(IMPI, RAND1||AUTN1||XRES1||CK1||IK1,....,RANDn||AUTNn||XRESn||CKn||IKn)

When the S-CSCF needs to send an authentication challenge to the user, it selects the next authentication vector from the ordered array, i.e. authentication vectors in a particular S-CSCF are used on a first-in / first-out basis.

The S-CSCF sends a SIP 4xx Auth_Challenge i.e. an authentication challenge towards the UE including the challenge RAND, the authentication token AUTN in SM4. It also includes the integrity key IK and the cipher key CK for the P-CSCF. Draft-ietf-sip-digest-aka-01 [17] specifies the fields to populate corresponding parameters of authenticate challenge. The S-CSCF also stores the RAND sent to the UE for use in case of a synchronization failure.

The verification of the SQN by the USIM and ISIM will cause the UE to reject an attempt by the S-CSCF to re-use a AV. Therefore no AV shall be sent more than once.

NOTE: This does not preclude the use of the normal SIP transaction layer re-transmission procedures.

SM4:

4xx Auth_Challenge(IMPI, RAND, AUTN, IK, CK)

When the P-CSCF receives SM5 it shall store the key(s) and remove that information and forward the rest of the message to the UE i.e.

SM6:

4xx Auth_Challenge(IMPI, RAND, AUTN)

Upon receiving the challenge, SM6, the UE takes the AUTN, which includes a MAC and the SQN. The UE calculates the XMAC and checks that XMAC=MAC and that the SQN is in the correct range as in [1]. If both these checks are successful the UE calculates the response, RES, puts it into the Authorization header and sends it back to the registrar in SM7. Draft-ietf-sip-digest-aka-01 [17] specifies the fields to populate corresponding parameters of the response. It should be noted that the UE at this stage also computes the session keys CK and IK.

SM7:

REGISTER(IMPI, RES)

The P-CSCF forwards the RES in SM8 to the I-CSCF, which queries the HSS to find the address of the S-CSCF. In SM9 the I-CSCF forwards the RES to the S-CSCF.

Upon receiving SM9 containing the response, the S-CSCF retrieves the active XRES for that user and uses this to check the response sent by the UE as described in Draft-ietf-sip-digest-aka-01 [17]. If the check is successful then the user has been authenticated and the IMPU is registered in the S-CSCF. If the IMPU was not currently registered, the S-CSCF shall send a Cx-Put to update the registration-flag to *registered*. If the IMPU was currently registered the registration-flag is not altered.

It shall be possible to implicitly register IMPU(s). The implicitly registered IMPU(s) all belong to the same Service Profile. All the IMPU(s) being implicitly registered shall be delivered by the HSS to the S-CSCF and subsequently to the P-CSCF. The S-CSCF shall regard all implicitly registered IMPU(s) as registered IMPU(s).

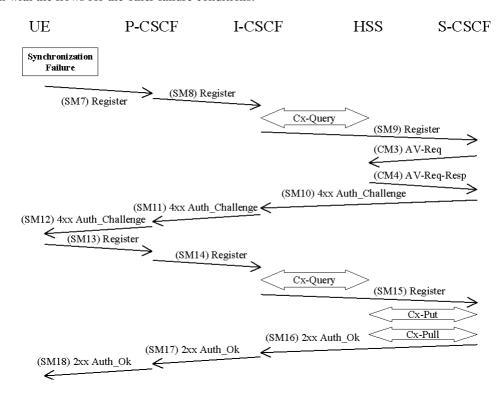
When an IMPU has been registered this registration will be valid for some period of time. Both the UE and the S-CSCF will keep track on a timer for this purpose but the expiration time in the UE is smaller than the one in the S-CSCF in order to make it possible for the UE to be registered and reachable without interruptions. A successful registration of a previously registered IMPU (including implicitly registered IMPUs) means the expiry time of the registration is refreshed.

It should be noted that the UE initiated re-registration opens up a potential denial-of-service attack. That is, an attacker could try to register an already registered IMPU and respond with the wrong RES and in order to make the HN deregister the IMPU. For this reason a subscriber should not be de-registered if it fails an authentication. It shall be defined by the policy of the operator when successfully registered IMPU(s) are to be de-registered.

The lengths of the IMS AKA parameters are specified in chapter 6.3.7 in [1].

6.1.3 Synchronization failure

In this section the case of an authenticated registration with synchronization failure is described. After resynchronization, authentication may be successfully completed, but it may also happen that in subsequent attempts other failure conditions (i.e. user authentication failure, network authentication failure) occur. In below only the case of synchronization failure with subsequent successful authentication is shown. The other cases can be derived by combination with the flows for the other failure conditions.



The flow equals the flow in 6.1.1 up to SM6. When the UE receives SM6 it detects that the SQN is out of range and sends a synchronization failure back to the S-CSCF in SM7. Draft-ietf-sip-digest-aka-01 [17] describes the fields to populate corresponding parameters of synchronization failure.

SM7: REGISTER(Failure = Synchronization Failure, AUTS, IMPI)

Upon receiving the *Synchronization Failure* and the AUTS the S-CSCF sends an Av-Req to the HSS in CM3 including the RAND stored by the S-CSCF and the required number of Avs, m.

CM3: Cx-AV-Req(IMPI, RAND,AUTS, m)

The HSS checks the AUTS as in section 6.3.5 in [1]. After potentially updating the SQN, the HSS sends new AVs to the S-CSCF in CM4.

 $CM4: \\ Cx-AV-Req-Resp(IMPI, n,RAND_1||AUTN_1||XRES_1||CK_1||IK_1,....,RAND_n||AUTN_n||XRES_n||CK_n||IK_n) \\ \\ RAND_n||AUTN_n||XRES_n||CK_n||IK_n||XRES_n||CK_n||IK_n||XRES_n||CK_n||IK_n||XRES_n||CK_n||IK_n||XRES_n||CK_n||IK_n||XRES_n||CK_n||IK_n||XRES_n||CK_n||IK_n||XRES_n||CK_n||IK_n||XRES_n||CK_n||IK_n||XRES_n||CK_n||XRES_n||CK_n||XRES_n||CK_n||XRES_n||CK_n||XRES_n||CK_n||XRES_n||CK_n||XRES_n||CK_n||XRES_n||CK_n||XRES_n||CK_n||XRES_n||CK_n||XRES_n||CK_n||XRES_n||CK_n||XRES_n||CK_n||XRES_n||CK_n||XRES_n||CK_n||XRES_n||CK_n||XRES_n||CK_n||XRES_n||CK_n||XRES_n||CK_n||XRES_n||CK_n||XRES_n||CK_n||XRES_n||CK_n||XRES_n||CK_n||XRES_n||CK_n||XRES_n||CK_n||XRES_n||CK_n||XRES_n||CK_n||XRES_n||CK_n||XRES_n||CK_n||XRES_n||CK_n||XRES_n||CK_n||XRES_n||CK_n||XRES_n||CK_n||XRES_n||CK_n||XRES_n||CK_n||XRES_n||CK_n||XRES_n||CK_n||XRES_n||CK_n||XRES_n||CK_n||XRES_n||CK_n||XRES_n||CK_n||XRES_n||CK_n||XRES_n||CK_n||XRES_n||CK_n||XRES_n||CK_n||XRES_n||CK_n||XRES_n||CK_n||XRES_n||CK_n||XRES_n||CK_n||XRES_n||CK_n||XRES_n||CK_n||XRES_n||CK_n||XRES_n||CK_n||XRES_n||CK_n||XRES_n||CK_n||XRES_n||CK_n||XRES_n||CK_n||XRES_n||CK_n||XRES_n||CK_n||XRES_n||CK_n||XRES_n||XRES_n||XRES_n||XRES_n||XRES_n||XRES_n||XRES_n||XRES_n||XRES_n||XRES_n||XRES_n||XRES_n||XRES_n||XRES_n||XRES_n||XRES_n||XRES_n||XRES_n||XRES_n||XRES_n||XRES_n||XRES_n||XRES_n||XRES_n||XRES_n||XRES_n||XRES_n||XRES_n||XRES_n||XRES_n||XRES_n||XRES_n||XRES_n||XRES_n||XRES_n||XRES_n||XRES_n||XRES_n||XRES_n||XRES_n||XRES_n||XRES_n||XRES_n||XRES_n||XRES_n||XRES_n||XRES_n||XRES_n||XRES_n||XRES_n||XRES_n||XRES_n||XRES_n||XRES_n||XRES_n||XRES_n||XRES_n||XRES_n||XRES_n||XRES_n||XRES_n||XRES_n||XRES_n||XRES_n||XRES_n||XRES_n||XRES_n||XRES_n||XRES_n||XRES_n||XRES_n||XRES_n||XRES_n||XRES_n||XRES_n||XRES_n||XRES_n||XRES_n||XRES_n||XRES_n||XRES_n||XRES_n||XRES_n||XRES_n||XRES_n||XRES_n||XRES_n||XRES_n||XRES_n||XRES_n||XRES_n||XRES_n||XRES_n||XRES_n||XRES_n||XRES_n||XRES_n||XRES_n||XRES_n||XRES_n||XRES_n||XRES_n||XRES_n||XRES_n||XRES_n||XRES_n||XRES_n||XRES_n||XRES_n||XRES_n||XRES_n||XRES_n||XR$

The rest of the messages i.e. SM10-SM18 including the Cx messages are exactly the same as SM4-SM12 and the corresponding Cx messages in 6.1.1.

											CR-Form-v7
CHANGE REQUEST											
* TS	33	.203	CR C	61	жrev	-	æ	Current vers	ion:	6.0.0	*
For HELP on us	sing	this for	m, see l	oottom of th	is page o	r look	at the	e pop-up text	over	the % syr	nbols.
For <u>HELP</u> on using this form, see bottom of this page or look at the pop-up text over the % symbols.											
Proposed change affects: UICC apps# ME Radio Access Network Core Network X											
Title: ₩	En	suring t	he corr	ect RAND is	s used in	synch	roniza	ation failures			
Source: #	SA	WG3									
Work item code: ₩	IMS	S-ASE						Date: ₩	18/	11/2003	
Category: # Reason for change	Use Deta be fo	F (corr A (corr B (add C (fund D (edit iled exp pund in 3	ection) responds ition of fectional moorial moo lanation: BGPP TF	odification of diffication of the above 21.900.	ion in an e f feature) ve categor CSCF sto	es can	RAN	R97 R98 R99 Rel-4 Rel-5 Rel-6	the for (GSM (Rele- (Rele- (Rele- (Rele- (Rele- (Rele-	llowing rele 1 Phase 2) ase 1996) ase 1997) ase 1998) ase 1999) ase 4) ase 5) and passe	es this
		back be an atta date. I indicate that su time the and us synchronic Note: 1	by the Unacker to acker to ack	E (in the Distore a RA red pair of F synchroniz may be alto JE tries to a in case of on failures.	gest AKA ND and A RAND an cation err ered. Thi authentica synchron	nonce AUTS of AUTS or. In s are to t ization	e field comb S will come result he ne failu	ization failure i) is used by ination and re be acccepte scenarios the tin a synchroetwork. The S re avoids the CS domains,	the S- eplay d by the sequentization onization possi	CSCF, it them at a he HSS a uence nur on failure F storing ibility of re	allows later as a valid mber for the next RAND eplay of
Summary of chang	e: #							stored by the synchroniza			
Consequences if not approved:	*			eturned by ton failures.	the UE is	sent to	o HSS	S, it allows a	replay	y of	
Clauses affected:	Ж	6.1.1	, 6.1.3								
Other specs affected:	æ	Y N X X X	Test sp	core specifi pecifications specification	3	ж	TS 2	24.229, TS 29	9.228		
Other comments:	Ж										

6.1.1 Authentication of an IM-subscriber

Before a user can get access to the IM services at least one IMPU needs to be registered and the IMPI authenticated in the IMS at application level. In order to get registered the UE sends a SIP REGISTER message towards the SIP registrar server i.e. the S-CSCF, cf. Figure 1, which will perform the authentication of the user. The message flows are the same regardless of whether the user has an IMPU already registered or not.

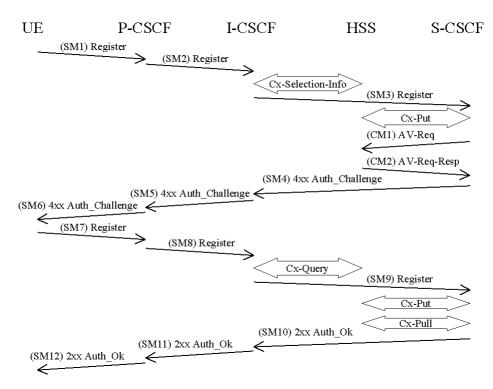


Figure 4: The IMS Authentication and Key Agreement for an unregistered IM subscriber and successful mutual authentication with no synchronization error

The detailed requirements and complete registration flows are defined in [8] and [11].

SMn stands for SIP Message n and CMm stands for Cx message m which has a relation to the authentication process:

SM1: REGISTER(IMPI, IMPU)

In SM2 and SM3 the P-CSCF and the I-CSCF respectively forwards the SIP REGISTER towards the S-CSCF.

After receiving SM3, if the IMPU is not currently registered at the S-CSCF, the S-CSCF needs to set the registration flag at the HSS to initial registration pending. This is done in order to handle mobile terminated calls while the initial registration is in progress and not successfully completed. The registration flag is stored in the HSS together with the S-CSCF name and user identity, and is used to indicate whether a particular IMPU of the user is unregistered or registered at a particular S-CSCF or if the initial registration at a particular S-CSCF is pending. The registration flag is set by the S-CSCF sending a Cx-Put to the HSS. If the IMPU is currently registered, the S-CSCF shall leave the registration flag set to *registered*. At this stage the HSS has performed a check that the IMPI and the IMPU belong to the same user.

Upon receiving the SIP REGISTER the S-CSCF CSCF shall use an Authentication Vector (AV) for authenticating and agreeing a key with the user. If the S-CSCF has no valid AV then the S-CSCF shall send a request for AV(s) to the HSS in CM1 together with the number m of AVs wanted where m is at least one.

CM1: Cx-AV-Reg(IMPI, m) Upon receipt of a request from the S-CSCF, the HSS sends an ordered array of *n* authentication vectors to the S-CSCF using CM2. The authentication vectors are ordered based on sequence number. Each authentication vector consists of the following components: a random number RAND, an expected response XRES, a cipher key CK, an integrity key IK and an authentication token AUTN. Each authentication vector is good for one authentication and key agreement between the S-CSCF and the IMS user.

CM2

Cx-AV-Req-Resp(IMPI, RAND1||AUTN1||XRES1||CK1||IK1,....,RANDn||AUTNn||XRESn||CKn||IKn)

When the S-CSCF needs to send an authentication challenge to the user, it selects the next authentication vector from the ordered array, i.e. authentication vectors in a particular S-CSCF are used on a first-in / first-out basis.

The S-CSCF sends a SIP 4xx Auth_Challenge i.e. an authentication challenge towards the UE including the challenge RAND, the authentication token AUTN in SM4. It also includes the integrity key IK and the cipher key CK for the P-CSCF. Draft-ietf-sip-digest-aka-01 [17] specifies the fields to populate corresponding parameters of authenticate challenge. The S-CSCF also stores the RAND sent to the UE for use in case of a synchronization failure.

The verification of the SQN by the USIM and ISIM will cause the UE to reject an attempt by the S-CSCF to re-use a AV. Therefore no AV shall be sent more than once.

NOTE: This does not preclude the use of the normal SIP transaction layer re-transmission procedures.

SM4:

4xx Auth_Challenge(IMPI, RAND, AUTN, IK, CK)

When the P-CSCF receives SM5 it shall store the key(s) and remove that information and forward the rest of the message to the UE i.e.

SM6:

4xx Auth_Challenge(IMPI, RAND, AUTN)

Upon receiving the challenge, SM6, the UE takes the AUTN, which includes a MAC and the SQN. The UE calculates the XMAC and checks that XMAC=MAC and that the SQN is in the correct range as in [1]. If both these checks are successful the UE calculates the response, RES, puts it into the Authorization header and sends it back to the registrar in SM7. Draft-ietf-sip-digest-aka-01 [17] specifies the fields to populate corresponding parameters of the response. It should be noted that the UE at this stage also computes the session keys CK and IK.

SM7:

REGISTER(IMPI, RES)

The P-CSCF forwards the RES in SM8 to the I-CSCF, which queries the HSS to find the address of the S-CSCF. In SM9 the I-CSCF forwards the RES to the S-CSCF.

Upon receiving SM9 containing the response, the S-CSCF retrieves the active XRES for that user and uses this to check the response sent by the UE as described in Draft-ietf-sip-digest-aka-01 [17]. If the check is successful then the user has been authenticated and the IMPU is registered in the S-CSCF. If the IMPU was not currently registered, the S-CSCF shall send a Cx-Put to update the registration-flag to *registered*. If the IMPU was currently registered the registration-flag is not altered.

It shall be possible to implicitly register IMPU(s). The implicitly registered IMPU(s) all belong to the same Service Profile. All the IMPU(s) being implicitly registered shall be delivered by the HSS to the S-CSCF and subsequently to the P-CSCF. The S-CSCF shall regard all implicitly registered IMPU(s) as registered IMPU(s).

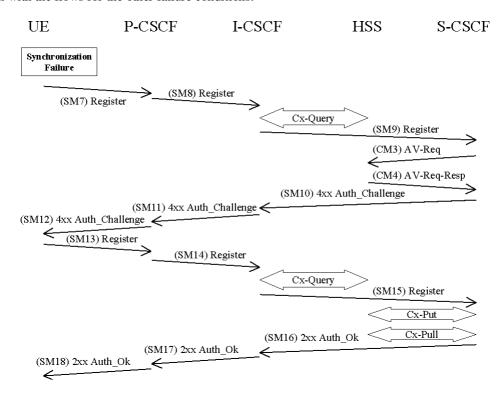
When an IMPU has been registered this registration will be valid for some period of time. Both the UE and the S-CSCF will keep track on a timer for this purpose but the expiration time in the UE is smaller than the one in the S-CSCF in order to make it possible for the UE to be registered and reachable without interruptions. A successful registration of a previously registered IMPU (including implicitly registered IMPUs) means the expiry time of the registration is refreshed.

It should be noted that the UE initiated re-registration opens up a potential denial-of-service attack. That is, an attacker could try to register an already registered IMPU and respond with the wrong RES and in order to make the HN deregister the IMPU. For this reason a subscriber should not be de-registered if it fails an authentication. It shall be defined by the policy of the operator when successfully registered IMPU(s) are to be de-registered.

The lengths of the IMS AKA parameters are specified in chapter 6.3.7 in [1].

6.1.3 Synchronization failure

In this section the case of an authenticated registration with synchronization failure is described. After resynchronization, authentication may be successfully completed, but it may also happen that in subsequent attempts other failure conditions (i.e. user authentication failure, network authentication failure) occur. In below only the case of synchronization failure with subsequent successful authentication is shown. The other cases can be derived by combination with the flows for the other failure conditions.



The flow equals the flow in 6.1.1 up to SM6. When the UE receives SM6 it detects that the SQN is out of range and sends a synchronization failure back to the S-CSCF in SM7. Draft-ietf-sip-digest-aka-01 [17] describes the fields to populate corresponding parameters of synchronization failure.

SM7: REGISTER(Failure = Synchronization Failure, AUTS, IMPI)

Upon receiving the *Synchronization Failure* and the AUTS the S-CSCF sends an Av-Req to the HSS in CM3 including the RAND stored by the S-CSCF and the required number of Avs, m.

CM3: Cx-AV-Req(IMPI, RAND,AUTS, m)

The HSS checks the AUTS as in section 6.3.5 in [1]. After potentially updating the SQN, the HSS sends new AVs to the S-CSCF in CM4.

 $CM4: \\ Cx-AV-Req-Resp(IMPI, n,RAND_1||AUTN_1||XRES_1||CK_1||IK_1,....,RAND_n||AUTN_n||XRES_n||CK_n||IK_n)$

The rest of the messages i.e. SM10-SM18 including the Cx messages are exactly the same as SM4-SM12 and the corresponding Cx messages in 6.1.1.