#### **Presentation of Specification to TSG**

Presentation to: TSG SA Meeting #22

Documents for presentation: TR 33.220, Version 1.0.0

Presented for: Information

#### **Abstract of document:**

SA WG3 is specifying three stage-2 level technical specifications and a technical report. They are:

- TR 33.919 Generic Authentication Architecture (GAA), which will describe in general level how GAA is used.
- TS 33.220 Generic Bootstrapping Architecture (GBA), which describes in stage-2 level detail Ub, Zh, and Zn interfaces.
- TS 33.221 Support for Subscriber Certificates (SSC), which describes the subscriber certificate enrolment (over Ua interface) procedure and the delivery of CA certificate to the UE.
- TS 33.222 Access to Network Application Functions using HTTPS, which describes how the bootstrapped shared secret obtained using GBA or subscriber certificate obtained using SSC, are used for authentication in HTTP based services.

**Note:** SA WG3 agreed not to send this TS for information this time, because it is not considered mature enough. For Rel-6 services, SA WG3 agreed to specify in the TS of each services so as to complete Rel-6 WI on time. Since the solution is specific to each services, it would not cause overlapping of specifications.

CN1 is specifying one stage-3 level **TS 24.xxx**, which will specify Ub interface and potentially Ua interface.

CN4 is specifying one stage-3 level **TS 29.109**, which specifies Zh and Zn interfaces.

#### **Changes since last presentation to SA Meeting:**

This TR has not been presented to SA plenary before.

#### **Outstanding Issues:**

Open issues in bootstrapping specification (TS 33.220). Note that all of the open issues are minor.

- It's FFS how to proceed in the case where profile is updated in HSS after profile is forwarded to BSF. The question is whether this profile change should be propagated to BSF.
- Key generation for NAF is FFS. Potential solutions may include: (1) separate run of HTTP Digest AKA over Ub interface for each request of key material from a NAF and

- (2) derivation of NAF-specific keys in BSF. Key derivation function needs to be developed (ETSI SAGE).
- Needed new parameters in HSS related to GAA are FFS.
- The solution for CS domain is FFS (Ub interface)
- Method for NAF to initiate bootstrapping in UE depends on a particular Ua interface and is FFS.
- Method for NAF to indicate that new bootstrapping is required for UE, is dependent on a particular Ua interface and is FFS.
- The usage of GUP in GAA is FFS.

#### **Contentious Issues:**

None.

## 3GPP TS 33.220 V1.0.0 (2003-12)

Technical Specification

3rd Generation Partnership Project; Technical Specification Group Services and System Aspects; Generic Authentication Architecture (GAA); Generic Bootstrapping Architecture (Release 6)



The present document has been developed within the 3<sup>rd</sup> Generation Partnership Project (3GPP TM) and may be further elaborated for the purposes of 3GPP.

Keywords Security, GAA

#### 3GPP

Postal address

3GPP support office address

650 Route des Lucioles - Sophia Antipolis Valbonne - FRANCE Tel.: +33 4 92 94 42 00 Fax: +33 4 93 65 47 16

Internet

http://www.3gpp.org

#### **Copyright Notification**

No part may be reproduced except as authorized by written permission. The copyright and the foregoing restriction extend to reproduction in all media.

© 2003, 3GPP Organizational Partners (ARIB, CCSA, ETSI, T1, TTA, TTC). All rights reserved.

## Contents

Foreword	4
1 Scope	5
2 References	5
3 Abbreviations	6
4 Generic Bootstrapping Architecture	6
4.1 Requirements and principles for bootstrapping	6
4.1.1 Access Independence	7
4.1.2 Authentication methods	7
4.1.3 Roaming	7
4.1.4 Requirements on Ub interface	7
4.1.5 Requirements on Zh interface	7
4.1.6 Requirements on Zn interface	8
4.2 Bootstrapping architecture	8
4.2.1 Reference model	8
4.2.2 Network elements	9
4.2.2.1 Bootstrapping server function (BSF)	9
4.2.2.2 Network application function (NAF)	
4.2.2.3 HSS	9
4.2.2.4 UE	10
4.2.3 Reference points	10
4.2.3.1 Ub interface	10
4.2.3.1.1 Functionality	10
4.2.3.1.2 Protocol	10
4.2.3.2 Ua interface	10
4.2.3.3 Zh interface	10
4.2.3.4 Zn interface	10
4.3 Procedures	10
4.3.1 Initiation of bootstrapping	10
4.3.2 Bootstrapping procedures	11
4.3.3 Procedures using bootstrapped Security Association	
Annex A (informative): Generic secure message exchange using HTTP Digest Auther	ntication15
A.1 Introduction	15
A.2 Generic protocol over Ua interface description	15
Annex B (informative): Change history	17

## Foreword

This Technical Specification has been produced by the 3<sup>rd</sup> Generation Partnership Project (3GPP).

The contents of the present document are subject to continuing work within the TSG and may change following formal TSG approval. Should the TSG modify the contents of the present document, it will be re-released by the TSG with an identifying change of release date and an increase in version number as follows:

Version x.y.z

#### where:

- x the first digit:
  - 1 presented to TSG for information;
  - 2 presented to TSG for approval;
  - 3 or greater indicates TSG approved document under change control.
- y the second digit is incremented for all changes of substance, i.e. technical enhancements, corrections, updates, etc.
- z the third digit is incremented when editorial only changes have been incorporated in the document.

## 1 Scope

The present document describes the security features and a mechanism to bootstrap authentication and key agreement for application security from the 3GPP AKA mechanism. Candidate applications to use this bootstrapping mechanism include but are not restricted to subscriber certificate distribution [5], etc. Subscriber certificates support services whose provision mobile operator assists, as well as services that mobile operator provides.

The scope of this specification includes a generic AKA bootstrapping function, an architecture overview and the detailed procedure how to bootstrap the credential.

Editor's note: The specification objects are scheduled currently in phases. For the first phase of standardisation, only the case is considered where bootstrapping server functionality and network application function are located in the same network as the HSS. In later phases, other configurations may be considered.

## 2 References

The following documents contain provisions which, through reference in this text, constitute provisions of the present document.

- References are either specific (identified by date of publication, edition number, version number, etc.) or non-specific.
- For a specific reference, subsequent revisions do not apply.
- For a non-specific reference, the latest version applies. In the case of a reference to a 3GPP document (including a GSM document), a non-specific reference implicitly refers to the latest version of that document *in the same Release as the present document*.
- [1] 3GPP TS 31.102: "3rd Generation Partnership Project; Technical Specification Group Terminals; Characteristics of the USIM application".
- [2] 3GPP TS 33.102: "3rd Generation Partnership Project; Technical Specification Group Services and System Aspects; 3G Security; Security architecture".
- [3] Franks J., et al,: "HTTP Authentication: Basic and Digest Access Authentication", RFC 2617, June 1999.
- [4] A. Niemi, et al,: "Hypertext Transfer Protocol (HTTP) Digest Authentication Using Authentication and Key Agreement (AKA)", RFC3310, September 2002.
- [5] 3GPP TS 33.221: "3rd Generation Partnership Project; Technical Specification Group Services and System Aspects; Generic Authentication Architecture (GAA); Support for Subscriber Certificates".
- [6] T. Dierks, et al,: "The TLS Protocol Version 1.0", RFC 2246, January 1999.

## 3 Abbreviations

For the purposes of the present document, the following abbreviations apply:

AK Anonymity Key

AKA Authentication and Key Agreement BSF Bootstrapping server functionality

BSF is hosted in a network element under the control of an MNO.

BSP BootStrapping Procedure CA Certificate Authority

CMP Certificate Management Protocols
GAA Generic Authentication Architecture
GBA Generic Bootstrapping Architecture

HSS Home Subscriber System

IK Integrity Key

MNO Mobile network operator

NAF Operator-controlled network application function functionality.

NAF is hosted in a network element under the control of an MNO.

PKCS Public-Key Cryptography Standards

PKI Public Key Infrastructure SCP Subscriber Certificate Procedure

UE User Equipment

## 4 Generic Bootstrapping Architecture

The 3GPP authentication infrastructure, including the 3GPP Authentication Centre (AuC), the USIM, and the 3GPP AKA protocol run between them, is a very valuable asset of 3GPP operators. It has been recognised that this infrastructure could be leveraged to enable application functions in the network and on the user side to communicate in situations where they would not be able to do so without the support of the 3GPP authentication infrastructure. Therefore, 3GPP can provide the "bootstrapping of application security" to authenticate the subscriber by defining a generic bootstrapping function based on AKA protocol.

## 4.1 Requirements and principles for bootstrapping

Editor's note: The description of AKA bootstrapping shall be added here.

- The bootstrapping function shall not depend on the particular network application function.
- The server implementing the bootstrapping function needs to be trusted by the home operator to handle authentication vectors.
- The server implementing the network application function needs only to be trusted by the home operator to handle derived key material.
- It shall be possible to support network application functions in the operator's home network.
- The architecture shall not preclude the support of network application function in the visited network, or possibly even in a third network.
- To the extent possible, existing protocols and infrastructure should be reused.
- In order to ensure wide applicability, all involved protocols are preferred to run over IP.
- It shall be prevented that a security breach in one application server using the Generic Bootstrapping Architecture can be used by an attacker to mount successful attacks to the other application servers using the Generic Bootstrapping Architecture.

#### 4.1.1 Access Independence

Bootstrapping procedure is access independent. Bootstrapping procedure requires IP connectivity from UE.

#### 4.1.2 Authentication methods

Authentication method that is used to authenticate the bootstrapping function must be dependent on cellular subscription. In other words, authentication to bootstrapping function shall not be possible without valid cellular subscription. Authentication shall be based on AKA protocol.

#### 4.1.3 Roaming

The roaming subscriber shall be able to utilize the bootstrapping function in home network.

Editor's note: For the first phase of standardisation, only the case is considered where bootstrapping server functionality and network application function are located in the same network as the HSS. In later phases, other configurations may be considered.

#### 4.1.4 Requirements on Ub interface

The requirements for Ub interface are:

- The BSF shall be able to identify the UE.
- The BSF and the UE shall be able to authenticate each other based on AKA.
- The BSF shall be able to send a transaction identifier to UE.

#### 4.1.5 Requirements on Zh interface

The requirements for Zh interface are:

- The BSF shall be able to communicate securely with the subscriber's HSS.

Editor's note: this requirement is fulfilled automatically if BSF and HSS are in same operator's network.

- The BSF shall be able to send bootstrapping information request concerning a subscriber.
- The HSS shall be able to send authentication vectors to the BSF in batches.
- The HSS shall be able to send the subscriber's GAA profiles to the BSF.

Editor's note: the intention is not to send all the application-specific profile information, but only the information needed for security purposes.

Editor's note: it's ffs how to proceed in the case where profile is updated in HSS after profile is forwarded. The question is whether this profile change should be propagated to BSF.

- No state information concerning bootstrapping shall be required in the HSS.
- All procedures over Zh interface shall be initiated by the BSF.
- It is preferred to reuse existing specifications if possible.
- The number of different interfaces to HSS should be minimized.

#### 4.1.6 Requirements on Zn interface

The requirements for Zn interface are:

- Mutual authentication, confidentiality and integrity shall be provided.
- The BSF shall verify that the NAF is authorised.
- The NAF shall be able to send a key material request to the BSF.
- The BSF shall be able to send the requested key material to the NAF.
- The NAF shall be able to get the subscriber profile from BSF.

Editor's note: The intention is not to send all the application-specific profile information, but only the information needed for security purposes.

Editor's note: In later phases there is an additional requirement that the NAF and the BSF may be in different operators' networks.

## 4.2 Bootstrapping architecture

#### 4.2.1 Reference model

Figure 1 shows a simple network model of the entities involved in the bootstrapping approach, and the protocols used among them.

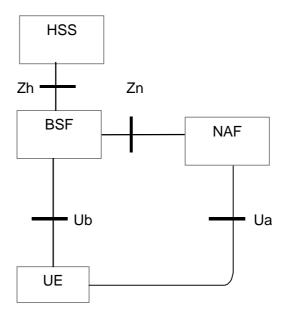


Figure 1: Simple network model for bootstrapping

Figure 2 illustrates a protocol stacks structure in network elements that are involved in bootstrapping of application security from 3G AKA and support for subscriber certificates.

Editor's note: The current protocol stack figure is placed here as a holder. The actual protocols will be defined later.

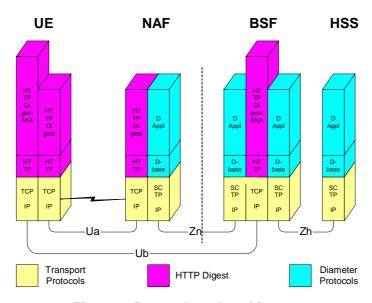


Figure 2: Protocol stack architecture

#### 4.2.2 Network elements

#### 4.2.2.1 Bootstrapping server function (BSF)

A generic bootstrapping server function (BSF) and the UE shall mutually authenticate using the AKA protocol, and agree on session keys that are afterwards applied between UE and an operator-controlled network application function (NAF). The key material must be generated specifically for each NAF independently, that is, for each key uniquely identified by a transaction identifier and that is shared between a UE and a NAF there is a new run of HTTP Digest AKA over the Ub interface. The BSF can restrict the applicability of the key material to a defined set of NAFs by using a suitable key derivation procedure.

Editor's note: Key generation for NAF is ffs. Potential solutions may include:

- Separate run of HTTP Digest AKA over Ub interface for each request of key material from a NAF
- Issues with key lifetime are ffs.

#### 4.2.2.2 Network application function (NAF)

After the bootstrapping has been completed, the UE and an operator-controlled network application function (NAF) can run some application specific protocol where the authentication of messages will be based on those session keys generated during the mutual authentication between UE and BSF.

General assumptions for the functionality of an operator-controlled network application function (NAF):

- there is no previous security association between the UE and the NAF;
- NAF shall able to locate and communicate securely with subscriber's BSF;
- NAF shall be able to acquire a shared key material established between UE and the bootstrapping server function (BSF) during running application-specific protocol.

#### 4.2.2.3 HSS

HSS shall store new parameters in subscriber profile related to the usage of bootstrapping function. Possibly also parameters related to the usage of some network application function are stored in HSS.

Editor's note: Needed new parameters are FFS.

#### 4.2.2.4 UE

The required new functionalities from UE are:

- the support of HTTP Digest AKA protocol;
- the capability to derive new key material to be used with the protocol over Ua interface from CK and IK; and
- support of NAF specific application protocol (see [5]).

#### 4.2.3 Reference points

#### 4.2.3.1 Ub interface

The reference point Ub is between the UE and the BSF. The functionality is radio access independent and can be run in both CS and PS domains.

Editor's note: The solution for CS domain is ffs.

#### 4.2.3.1.1 Functionality

Reference point Ub provides mutual authentication between the UE and the BSF entities. It allows the UE to bootstrap the session keys based on the 3G infrastructure. The session key as result of key agreement functionality, is used to support further applications e.g. certificate issuer.

#### 4.2.3.1.2 Protocol

Ub interface is in format of HTTP Digest AKA, which is specified in [4]. It is based on the 3GPP AKA [2] protocol that requires information from USIM and/or ISIM. The interface to the USIM is as specified for 3G [1].

#### 4.2.3.2 Ua interface

Ua interface is the application protocol which is secured using the keys material agreed between UE and BSF as a result of the run of HTTP Digest AKA over Ub interface. For instance, in the case of support for subscriber certificates [5], it is a protocol, which allows the user to request certificates from the NAF. In this case NAF would be the PKI portal.

#### 4.2.3.3 Zh interface

Zh interface is used between the BSF and the HSS to allow the BSF to fetch the required authentication information and subscriber profile information from the HSS. The interface to the 3G Authentication Centre is HSS-internal, and it need not be standardised as part of this architecture.

#### 4.2.3.4 Zn interface

Zn interface is used by the NAF to fetch the key material agreed during previous HTTP Digest AKA protocol run over Ub interface from the BSF. It may also be used to fetch subscriber profile information from BSF.

#### 4.3 Procedures

This chapter specifies in detail the format of the bootstrapping procedure that is further utilized by various applications. It contains the AKA authentication procedure with BSF, and latter the key material generation procedure.

#### 4.3.1 Initiation of bootstrapping

When a UE wants to interact with an NAF, but it does not know if bootstrapping procedure is required, it shall contact NAF for further instructions (see figure 3).

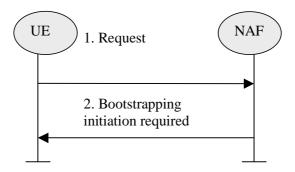


Figure 3: Initiation of bootstrapping

- 1. UE starts communication over Ua interface with the NAF without any bootstrapping related parameters.
- 2. If the NAF require bootstrapping but the request from UE does not include bootstrapping related parameters, NAF replies with a bootstrapping initiation message. The form of this indication may depend on the particular Ua interface and is ffs.

Editor's note: If the protocol over Ua interface is based on HTTP, then NAF can initiate the bootstrapping procedure by using HTTP status codes (e.g. 401 Unauthorized).

### 4.3.2 Bootstrapping procedures

When a UE wants to interact with an NAF, and it knows that bootstrapping procedure is needed, it shall first perform a bootstrapping authentication (see figure 4)

Editor's note: Zh interface related procedure will be added here in future development. It may re-use Cx interface that is specified in TS 29.228.

Otherwise, the UE shall perform a bootstrapping authentication only when it has received bootstrapping initiation required message or a key update indication from the NAF (cf. subclause 4.3.3).

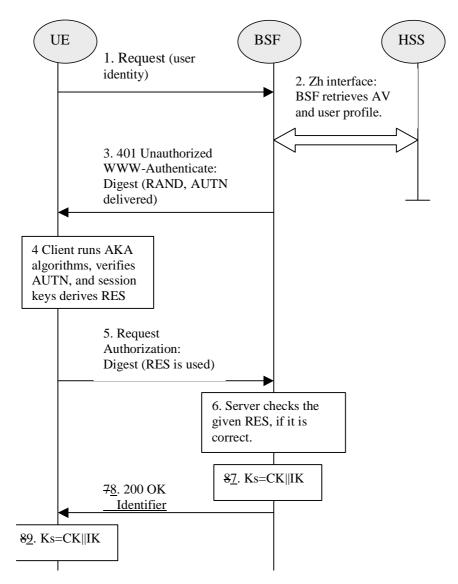


Figure 4: The bootstrapping procedure

- 1. The UE sends an HTTP request towards the BSF.
- 2. BSF retrieves the user profile and a challenge, i.e. the Authentication Vector (AV, AV = RAND||AUTN||XRES||CK||IK) over Zh interface from the HSS.
- 3. Then BSF forwards the RAND and AUTN to the UE in the 401 message (without the CK, IK and XRES). This is to demand the UE to authenticate itself.
- 4. The UE calculates the message authentication code (MAC) so as to verify the challenge from authenticated network; the UE also calculates CK, IK and RES. This will result in session keys IK and CK in both BSF and UE.
- 5. The UE sends request again, with the Digest AKA RES as the response to the BSF.
- 6. If the RES equals to the XRES that is in the AV, the UE is authenticated.
- 7. BSF generates key material Ks by concatenating CK and IK. Ks is used to derive the key material Ks\_NAF. Ks\_NAF is used for securing the Ua interface.
- 8. The BSF shall send 200 OK message and shall supply a transaction identifier to the UE to indicate the success of the authentication. The BSF may also supply the parameter *n* used to determine the NAF\_Id\_n (cf. previous bullet) to the UE over the Ub interface. If the parameter *n* is not supplied then no key derivation is performed, i.e. Ks = Ks\_NAF.

9. The key material Ks is generated in UE by concatenating CK and IK. The Ks is used to derive the key material Ks\_NAF. Ks\_NAF is used for securing the Ua interface.

Ks\_NAF is computed as Ks\_NAF = KDF (Ks, key derivation parameters), where KDF is a suitable key derivation function, and the key derivation parameters include the user's IMSI, the NAF\_Id\_n and RAND. The NAF\_Id\_n consists of the n rightmost domain labels in the DNS name of the NAF, separated by dots (n=1, ..., 7). For n=0, NAF\_Id\_n equals the full DNS name of the NAF. The next bullet specifies how the UE obtains n.

NOTE: This note gives an example how to obtain the NAF\_Id\_n: if the DNS name of the NAF is "server1.presence.bootstrap.operator.com", and n = 3, then NAF\_Id\_n = "bootstrap.operator.com".

Editor's note: The definition of the KDF and the possible inclusion of further key derivation parameters is left to ETSI SAGE.

#### 4.3.3 Procedures using bootstrapped Security Association

After UE is authenticated with the BSF, every time the UE wants to interact with an NAF the following steps are executed as depicted in figure 5.

UE starts communication over Ua interface with the NAF

- In general, UE and NAF will not yet share the key(s) required to protect Ua interface. If they already do, there is no need for NAF to retrieve the key(s) over Zn interface.
- If the NAF shares a key with the UE, but an update of that key it sends a suitable key update request to the UE and terminates the protocol used over Ua interface. The form of this indication may depend on the particular protocol used over Ua interface and is ffs.
- It is assumed that UE supplies sufficient information to NAF, e.g. a transaction identifier, to allow the NAF to retrieve specific key material from BSF.
- The UE derives the keys required to protect the protocol used over Ua interface from the key material, as specified in clause 4.3.2.

NOTE 1: The UE may adapt the key material Ks\_NAF to the specific needs of the Ua interface. This adaptation is outside the scope of this specification.

NAF starts communication over Zn interface with BSF

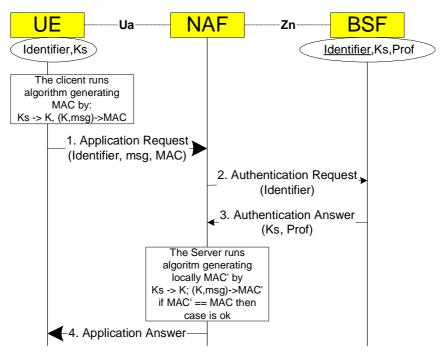
- The NAF requests key material corresponding to the information supplied by the UE to the NAF (e.g. a transaction identifier) in the start of the protocol used over Ua interface.
- The BSF derives the keys required to protect the protocol used over Ua interface from the key material and the key derivation parameters, as specified in clause 4.3.2, and supplies to NAF the requested key material. If the key identified by the transaction identifier supplied by the NAF is not available at the BSF, the BSF shall indicate this in the reply to the NAF. The NAF then indicates a key update request to the UE.

NOTE 2: The NAF may adapt the key material Ks\_NAF to the specific needs of the Ua interface in the same way as the UE did. This adaptation is outside the scope of this specification.

NAF continues with the protocol used over Ua interface with UE.

Once the run of the protocol used over Ua interface is completed the purpose of bootstrapping is fulfilled as it enabled UE and NAF to use Ua interface in a secure way.

Editor's note: Message sequence diagram presentation and its details will be finalized later.



**MAC** represents all credentials **msg** is appl. specific dataset **Prof** is application specific part of user profile

Figure 5: The bootstrapping usage procedure

## Annex A (informative): Generic secure message exchange using HTTP Digest Authentication

#### A.1 Introduction

Editor's note: This annex describes how HTTP Digest Authentication can be used between UE and any NAF where the protocol over Ua interface is based on HTTP messaging. The protocol over Ua interface may depend upon the final choice of scheme made by SA WG3 and this will need to be reviewed later by SA WG3.

HTTP Digest Authentication model can also be used as a generic authentication and integrity protection method towards any new NAF. If a new NAF uses BSF-based security association, it could use this generic method to authenticate the UE (and UE authenticate the NAF) and integrity protect any payload being transferred between NAF and UE. As a generic method, it will speed up the specification of new NAFs since the authentication and message integrity protection part of Ua interface are taken care of by HTTP Digest Authentication. It will also ease the implementation of BSF-based authentication in NAFs because there would be one well-defined way to do it.

## A.2 Generic protocol over Ua interface description

The sequence diagram in figure A.1 describes the generic secure message exchange with HTTP Digest Authentication. The conversation may take place inside a server-authenticated TLS [6] tunnel in which case TLS handshake has taken place before step 1.

In step 1, UE sends an empty HTTP request to a NAF. In step 2, NAF responds with HTTP response code 401 "Unauthorized" which contains a WWW-Authenticate header. he header instructs the UE to use HTTP Digest Authentication with a bootstrapped security association. Quality of protection (qop) attribute is set to "auth-int" meaning that the payload of the following HTTP requests and responses should integrity protected. The realm attribute contains two parts. The first part is a constant string "3GPP-bootstrapping" instructing the UE to use a bootstrapped security association. The second part is the DNS name of the NAF.

In step 3, the UE shall verify that the second part of the realm attribute does in fact correspond to the server it is talking to. In particular, if the conversation is taking place inside a server-authenticated TLS tunnel, the UE shall verify that the server name in the server's TLS certificate matches the server name in the realm attribute of the WWW-Authenticate header. The UE generates client-payload containing the message it wants to send to the server. Then it will generate the HTTP request by calculating the Authorization header values using the transaction identifier (base64 encoded) it received from the BSF as username and the session key Ks (base64 encoded) as the password, and send the request to NAF in step 4.

When NAF receives the request in step 5, it will verify the Authorization header by fetching the session key Ks from the bootstrapping server using Zn interface and the transaction identifier. After successful retrieval, NAF calculates the corresponding digest values using K, and compares the calculated values with the received values in the Authorization header. The NAF shall also verify that the DNS name in the realm attribute matches its own. If the conversation is taking place inside a server-authenticated TLS tunnel, the NAF shall also verify that this DNS name is the same as that of the TLS server. If the verification succeeds, the incoming client-payload request is taken in for further processing. Thereafter, the NAF will generate a HTTP response containing the server-payload it wants to send back to the client in step 6. The NAF may use session key Ks to integrity protect and authenticate the response.

In step 7, UE receives the response and verifies the Authentication-Info header. If the verification succeeds, the UE can accept the server-payload for further processing.

Additional messages can be exchanged using steps 3 through 7 as many times as is necessary. The following HTTP request and responses must be constructed according to [3] (e.g., nc parameter must be incremented by one with each new HTTP request made by UE).

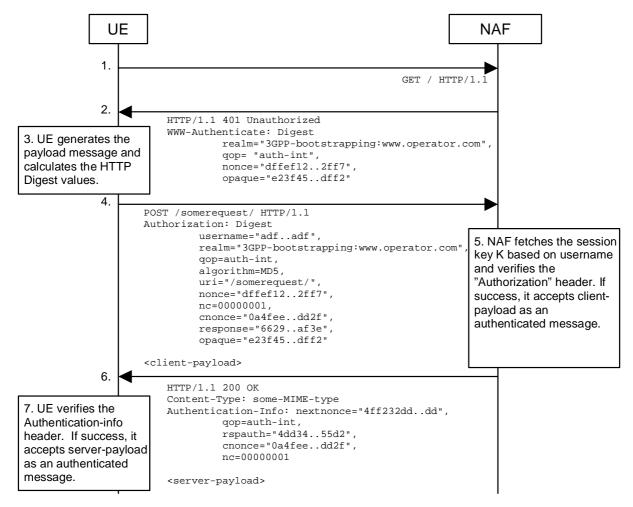


Figure A.1: Generic secure message exchange using HTTP Digest Authentication and bootstrapped security association

# Annex B (informative): Change history

Change history									
Date	TSG #	TSG Doc.	CR	Rev	Subject/Comment	Old	New		
2003-10	SA3#30				New draft TS: Generic Bootstrapping Architecture (GBA). Extracted from 33.109 clause 4 and Annex B.		0.1.0		
2003-10	SA3#30	S3-030537			New interface names.		0.1.0		
2003-10	SA3#30	S3-030538			Requirements for Ub and Zh interfaces added.	0.1.0	0.1.1		
2003-10	SA3#30	S3-030545			NAF initiated bootstrapping added	0.1.0	0.1.1		
2003-10					Imported Zn interface requirements from SSC TS.	0.1.0	0.1.1		
2003-11	SA3#31	S3-030728			Bootstrapping procedure: merging of last two messages	0.1.1	0.2.0		
2003-11	SA3#31	S3-030793			Key separation	0.1.1	0.2.0		
2003-11	SA3#31	S3-030794			Removal of application specific user profile requirements from GBA	0.1.1	0.2.0		
2003-11					Annex A: changed "session key K" to "session key Ks"	0.1.1	0.2.0		
2003-12	SP-22	SP-030583	-	-	Presentation to TSG SA#22 for Information	0.2.0	1.0.0		