Source: Editor¹

Title: Selection Qualification Rules for AMR-WB (WB-5a version

0.321)

Document for: Discussion

Agenda Item:

This document contains a preliminary draft (skeleton) for the <u>AMR-WB_selecqualification</u> rules—to follow in the <u>AMR-WB_development process</u>. It was prepared on the basis of the Selection Rules for the AMR-NB Selection Phase (AMR-NB Permanent Document 4b version 1.0, Tdoc SMG11 133/98). assuming that the <u>AMR-WB development would only involve a Selection Phase and no Qualification Phase. If a Pre-selection or Qualification Phase was also necessary, a separate Pre-Selection Rules document might be required.</u>

A number of proposals and annexes already included in the AMR-NB Selection Rules were also included in this document to serve as a reference and a <u>starting pointpreliminary proposal</u> for the final AMR-WB <u>selection qualification</u> rules. The final rules will need to be updated according to the final content of the AMR-WB <u>Selection Test Plan.</u>

The following section lists the set of rules. The selection-qualification procedure is described in section 2.

1. Selection Qualification Rules:

Three basic rules are defined for the selectiongualification phase. The first two rules are eliminating rules intended to exclude all candidates failing to demonstrate full compliance with the AMR-WB Design Constraints defined in WB-43 or presenting test results too far below the expected performance level. The third rule is not exactly a rule but a primary selection of Figures of Merit according to which the candidate performances will be compared as part of the selectiongualification test results analysis. These multiple criteria are intended to provide a more complete picture of the relative performances of the proposed solutions.

Each rule is further described in the following sections:

Selection Qualification Rule 1:

Any candidate not compliant with all Design Constraints defined in WB-4 (latest version approved by $\underline{\mathsf{TSG-S4/SMG11}}$) will be excluded.

Selection Qualification Rule 2a:

Any candidate failing 50% or more of the test conditions contained in any of the following test sets will be excluded. A test is failed if the codec performance (measured MOS score <u>or PoW</u>) does not meet the requirement specification at the 95% confidence level.

List of test sets for Rule 2a:

Set #1: all conditions (39)To be defined

Set #2: all clean conditions (13)To be_defined

Set #3: <u>all background noise conditions (26)To be defined</u>
Set #4: <u>all conditions of application A (15)To be defined</u>
Set #5: <u>all conditions of application B (12)To be defined</u>

Set #6: all conditions of application C, D, E (12)To be defined

The 50% threshold should be computed for each test set across the conditions tested by all listening laboratories performing an experiment included in this test set.

1 Alain Ohana

GSM North America Alliance Mailing Address: PO Box 868075, Plano, TX 75086-8075, USA Tel: 1 972 517 0709 Fax: 1 972 517 0709

Email: alain.ohana@pcs.bls.com

Selection Rule 2b:

Any candidate failing any single test condition in any experiment by more than 6 dBq will be excluded.

Any candidate failing severly in more than 10% of the test conditions contained in any of the following test sets will be excluded.

List of test sets for Rule 2b:
Set #1: all conditions (39)
Set #2: all clean conditions (13)
Set #3: all background noise conditions (26)
Set #4: all conditions of application A (15)
Set #5: all conditions of application B (12)
Set #6: all conditions of application C, D, E (12)

The 10% threshold should be computed for each test set across the conditions tested by all listening laboratories performing an experiment included in this test set.

A severe failure is defined by more than 6dBq MOS score difference or $\Delta PoW > 15\%$ if applicable.

This criteria will only apply if either the equivalent Q value of the codec under test or the equivalent Q value of the reference codec is in the linear region of the MNRU curve and thee test results inwith:

- ∆MOS<-0.5 for any ACR test
- _____ΔMOS <-1 for any DCR test based on MOS
- Δ MOS <-1 as well as Δ PoW > 15% for any DCR test based on PoW
- (ΔMOS = Codec MOS Reference Codec MOS)

In addition, if the equivalent Q value of the reference codec is in the high Q saturation region, the 6 dBq threshold must be computed against the lower limit of the high Q saturation region. Likewise, if the equivalent Q value of the codec under test is in the low Q saturation region, the 6 dBq threshold must be computed against the higher limit of the low Q saturation region.

The saturation regions must be computed as the area of the MNRU curve where the slope is lower than 0.15/3=0.05 (corresponding to the points of the curve where a 3dBq step results in a MOS increase lower than 0.15).

Finally the rule will only apply if the test is consistently failed in the previously defined condition (6dBq and more than 0.5 or 1 Δ MOS) for a majority (>50%) of the listening laboratories performing the test (or failed for $\frac{2 \text{ labs out of } 2}{2 \text{ labs out of } 2}$ labs out of $\frac{3}{2}$, or $\frac{3}{2}$ labs out of $\frac{4}{2}$).

Examples for the application of rule 2b are provided in Annex A.

Definition of $\triangle PoW$ is given in Annex C.

Selection Qualification Rule 3: Figures of Merit:

A number of Figures of Merit will be used to analyze and compare the performance of the candidates. Corresponding rankings will be prepared and provided for information only. None of the Figures of Merit listed below is intended to serve as single selection criteria. SQ is entitled to define a preferred criteria for the quality assessment of the candidates.

The candidates will be ranked according to the following metrics:

- Number of majority Failures (2 failures out of 3 tests)
- Weighted and Unweighted-ΔMOS (ΔMOS = Codec MOS Reference MOS)
- Weighted and Unweighted y∆dBq (∆dBq = Codec dBq Reference dBq)
- Unweighted ΔPoW percentages (for the relevant conditions)

(Note that for both the \triangle MOS and \triangle dBq, the MOS or dBq value of the reference must be used rather that the MOS or dBq value of the requirement, unless it is for the purpose of a Figure of Merit restricted to the test failures. In the latter case, the MOS or dBq value of the requirement must be used instead, except for the cases when the requirement is defined in terms of PoW).

AMR-WB5a: AMR Wideband Speech Codec Development - Qualification Rules v0.24

The following table lists the selected Figure of Merits and any limitation identified for this criteria:

Metric	Ranking Provided	Limitations
Weighted ∆dBq	Per experiment and across all experiments Per lab and across labs Full set of test results (Preferred FoM) and restricted to the failed tests only (ΔdBq computed with reference to the requirement in this case)	Arbitrary rule for evaluation of the dBq in the saturation region of the MNRU curve. For the FoM restricted to the failures only, the smaller the number of failures, the larger the uncertainty of the metric
Weighted ΔMOS	Per Experiment and Per lab (cannot be computed across labs and experiments) Total computed with and without Exp. 4a Full set of test results and restricted to failed tests	Possible influence of Experiment 4a if compiled with other experiments because of the large expected gain compared to EFR. The MOS rating is a non-linear function that will distort the full picture. The smaller the number of failures, the larger the uncertainty of the metric.
Number of majority Failures (2 failures out of 3 tests) Number of Failures	Per Experiment and across all experiments Per lab and aAcross labs	Fails to demonstrate degree of failure
- Unweighted ΔPoW percentages (for the relevant conditions)	Per Experiment and across all relevant experiments	tbd

Table 1: List of criteria selected for the evaluation of the test results

For the computation of the ΔdBq , the following rule will apply. If either the dBq value of the codec under test or the dBq value of the reference codec are in either saturation region of the MNRU curve as defined for Rule 2b, then the ΔdBq will be computed by replacing the saturation region of the MNRU curve by a linear approximation with slope 0.05 originated at Qmax, or Qmin. (See examples provided in Annex B).

For the rankings using a weighted metric, each test condition will carry a weight as defined in the following table. The table also provides a summary of the relative magnitude of each major test condition (Clean Speech and Background Noise, and Dynamie). The different Balance Factors may be are-used to even up the relative weights of the different conditions or applications GSM Full Rate, GSM Half Rate, GSM EDGE and 3G (?) test conditions-for each experiment.

When computing a weighted Figure of Merit, the weights should be applied to each test result in each experiment. When combining the results across all listening laboratories, a second balance factor will be applied to take into account how many times the experiment has been performed. The values of these factors should be 1 for all experiments performed twice 2/3 for all experiments performed three times and ½ for experiments performed four times.

The test conditions with weight 0 should not be taken into account in either the weighted or unweighted Figures of Merit.

Conditions Application		Requirement	Weight
No Errors	Α	Bet. Than G.722 48k	1,0
13 dB C/I	Α	G.722 48k	1,0
10 dB C/I	Α	EFR Degradation	1,0
7 dB C/I	Α	EFR Degradation	1,0
4 dB C/I	Α	EFR Degradation	1,0
No Errors	В	G.722 56k	1,0
19 dB C/I	В	G.722 56k	1,0
16 dB C/I	В	G.722 48k	1,0
13 dB C/I	В	G.722 48k	1,0
No Errors	C/D/E	G.722 64k	1,0
0.5%,0.0%	E	G.722 56k	1,0
1.0%,0.1% UL	E	G.722 48k	1,0
1.0%, 0.1% DL	E	G.722 48k	1,0
1.0%, 0.1% UL	Е	-	0,0
		Total	42.0

Total: 13,0 Exp. Balance Factor: 1,0

Experiment 2: Performances in Background Noise conditions (DCR)

		_			
		Experiment 2a / Car Noise		Experiment 2b / Street Noise	
Conditions	Application	Requirement	Weight	Requirement	Weight
No Errors	Α	G.722 48k 10% PoW	1,0	G.722 48k 10% PoW	1,0
13 dB C/I	Α	G.722 48k 10% PoW	1,0	G.722 48k 10% PoW	1,0
10 dB C/I	Α	EFR Degradation	1,0	EFR Degradation	1,0
7 dB C/I	Α	EFR Degradation	1,0	EFR Degradation	1,0
4 dB C/I	Α	EFR Degradation	1,0	EFR Degradation	1,0
No Errors	В	G.722 56k 10% PoW	1,0	G.722 56k 10% PoW	1,0
19 dB C/I	В	G.722 48k 10% PoW	1,0	G.722 48k 10% PoW	1,0
16 dB C/I	В	G.722 48k 10% PoW	1,0	G.722 48k 10% PoW	1,0
13 dB C/I	В	G.722 48k 10% PoW	1,0	G.722 48k 10% PoW	1,0
No Errors	C/D/E	G.722 64k	1,0	G.722 64k	1,0
0.5%,0.0%	E	G.722 56k	1,0	G.722 56k	1,0
1.0%,0.1% UL	E	G.722 48k	1,0	G.722 48k	1,0
1.0%, 0.1% DL	E	G.722 48k	1,0	G.722 48k	1,0
1.0%, 0.1% UL	E	-	0,0	-	0,0
	•	Total:	13,0	Total:	13,0
		Exp. Balance Factor:	0,5	Exp. Balance Factor:	0,5

Total weight Clean speech: 13,0

Total weight Background Noise: 13,0

Total weight: 26,0

Total weight for Application A: 10 Total weight for Application B: 8

Total weight for Application E: 8

Table 2: Weighting table for the Qualification rule 3

<u>Proposal for integrating the conditions for which the requirements are expressed in Quality Degradation compared to EFR or PoW:</u>

The MOS or dBq value of the reference codec should be used to compute the Δ MOS of Δ dBq when the requirement is expressed in PoW.

The equivalent MOS or dBq value of the transposed reference should be used to compute the Δ MOS of Δ dBq when the requirement is expressed in quality degradation compared to EFR. For example, if the quality degradation measured for EFR between 13 dB C/I and 10 dB C/I corresponds to a 0.2 MOS, then the reference for the test condition 10 dB C/I should be set to 0.2 MOS below the score obtained the AMR-WB codec under test at 13 dB C/I.

2. Selection-Procedure:

The selection procedure will consist ofin the following steps:

- The <u>selectionQualification</u> test results will be presented and analyzed while keeping secret
 the identity of the candidates. Each candidate will be informed of the code used for its own
 solution and its solution only. The <u>Qualificationselection</u> rules 2a, 2b and 3 defined in the
 previous section will be applied at this stage.
- 2. After the review and discussion of the test results (as specified for rule 3), <u>TSG-</u>S4/SMG11 will try to reach a consensus on a quality ranking of the candidates.

AMR-WB5a: AMR Wideband Speech Codec Development - Qualification Rules v0.24

- 3. Each candidate will then present its solution and show the compliance with the design constraints. All candidates not compliant with all design constraints will be excluded according to the selection Qualification rule 1.
- 4. The test results obtained by each candidate will then be revealed.
- 5. A final discussion and review of the solution characteristics and test results will take place.
- 6. S4/SMG11 will then try to reach a consensus on a <u>list of candidates</u> to be selected<u>keep</u> for the Selection PhaseAMR standardization.

3. References:

- [1]: AMR-WB3: Adaptive Multi-Rate Wideband Speech Codec; Performance Requirements Last version: 1.2 in S4-00090
- [2]: AMR-WB4: Adaptive Multi-Rate Wideband Speech Codec; Design Constraints
 Last version: 1.0 in Tdoc. S4-00087

Annex A: Examples for applicability of Rule 2b

Example 1:

ACR test where:

Lower limit of the linear region: Qmin = 3.0Higher limit of the linear region: Qmax = 32.0Reference Codec MOS score: Yref = 4.3Codec under test MOS score: Ytest = 3.75

Reference Codec equi. Q Value: Qref = 31.0 (<Qmax, >Qmin)Codec under test equi. Q Value: Qtest = 23.1 (<Qmax, >Qmin)relevant delta Q: $-\Delta dBq = 31.0 - 23.1 = 7.9 \text{ (>6 dBq)}$ delta MOS: $-\Delta mos = 4.3 - 3.75 = 0.55 \text{ (>0.5)}$

<u>Conclusion</u>: both Qref and Qtest are in the linear region, the codec fails the requirement by more than 6 dBq and 0.5 MOS, rule 2b applies and the codec is excluded. the codec is judged to have a severe failure for this condition.

Example 2:

ACR test where:

Lower limit of the linear region: Qmin = 3.0 Higher limit of the linear region: Qmax = 28.0 Reference Codec MOS score: Yref = 4.3 Codec under test MOS score: Ytest = 3.75

Reference Codec equi. Q Value: Qref = 31.0 (>Qmax)

Codec under test equi. Q Value: Qtest = 23.1 (>Qmax, >Qmin) relevant delta Q: $-\Delta dBq = 28.0 - 23.1 = 4.9$ (<6 dBq) delta MOS: $-\Delta MOS = 4.3 - 3.75 = 0.55$ (>0.5)

<u>Conclusion</u>: Qref is in the saturation region, Qtest is in the linear region, the codec fails the requirement by more than 0.5 MOS but is not at 6 dBq from the relevant Q reference (Qmax), rule 2b applies and the codec is not excluded. the codec is judged not to have a severe failure for this condition.

Example 3:

ACR test where:

Lower limit of the linear region: Qmin = 3.0Higher limit of the linear region: Qmax = 28.0Reference Codec MOS score: Yref = 4.55Codec under test MOS score: Ytest = 4.0

Reference Codec equi. Q Value: Qref = 36.4 (>Qmax)

Codec under test equi. Q Value: Qtest = $30.\underline{3}$ 5 (>Qmax, >Qmin) relevant delta Q: $-\Delta dBq = 36.4 - 30.3 = 6.1$ (>6 dBq) delta MOS: $-\Delta MOS = 4.55 - 4.0 = 0..55$ (> 0.5)

<u>Conclusion</u>: Qref and Qtest are in the saturation region, rule 2b does not apply and the codec is <u>judged not to have a severe failure for this condition not excluded</u> (even if $-\Delta dBq > 6 dBq$, and $-\Delta MOS > 0.5$)

Example 4:

DCR test where:

Lower limit of the linear region:	Qmin = 3.0	
Higher limit of the linear region:	Qmax = 32.0	
Reference Codec MOS score:	Yref = 4.6	

AMR-WB5a: AMR Wideband Speech Codec Development - Qualification Rules v0.24

Codec under test MOS score:	Ytest = 3.5
Reference Codec equi. Q Value:	Qref = 31.0 (<qmax,>Qmin)</qmax,>
Codec under test equi. Q Value:	Qtest = 22.5 (<qmax,>Qmin)</qmax,>
Reference Codec PoW perc.	PoWref = 1 %
Codec under test PoW perc.	PoWtest= 17%
relevant delta Q:	$-\Delta dBq = 31.0 - 22.5 = 8.5 (>6 dBq)$
delta MOS:	$-\Delta MOS = 4.6 - 3.5 = 1.1 (>1.0)$
Relevant ∆PoW value	$-\Delta PoW = 17 - 1 = 16 \% (>15\%)$

<u>Conclusion</u>: both Qref and Qtest are in the linear region, the codec fails the requirement by more than 6 dBq , 1.0 MOS, and 15 % PoW, rule 2b applies and the codec is judged to have a severe failure for this condition.

Example of Computation of the saturation region of the MNRU curve

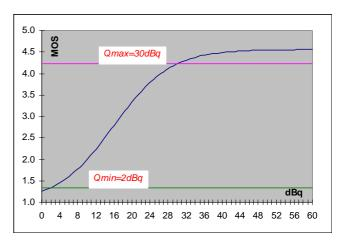
GBQ MOS Slope Region 60 4.56 0.00050 Saturation 58 4.56 0.00068 Saturation 57 4.55 0.00094 Saturation 56 4.55 0.00110 Saturation 54 4.55 0.00129 Saturation 53 4.55 0.00178 Saturation 51 4.55 0.00208 Saturation 50 4.54 0.00244 Saturation 49 4.54 0.00286 Saturation 49 4.54 0.00335 Saturation 48 4.54 0.00335 Saturation 48 4.54 0.00333 Saturation 45 4.53 0.00629 Saturation 45 4.53 0.00460 Saturation 45 4.53 0.00629 Saturation 40 4.51 0.00629 Saturation 41 4.50 0.0103 Saturation			-	
59 4.56 0.00058 Saturation 58 4.56 0.00068 Saturation 57 4.55 0.00094 Saturation 56 4.55 0.00110 Saturation 55 4.55 0.00129 Saturation 53 4.55 0.00178 Saturation 51 4.55 0.00208 Saturation 50 4.54 0.00244 Saturation 49 4.54 0.00286 Saturation 49 4.54 0.00393 Saturation 48 4.54 0.00393 Saturation 45 4.53 0.00460 Saturation 45 4.53 0.00538 Saturation 44 4.52 0.00629 Saturation 44 4.52 0.00629 Saturation 42 4.51 0.00736 Saturation 38 4.46 0.01363 Saturation 38 4.47 0.01363 Saturation	dBQ	MOS	Slope	Region
58 4.56 0.00068 Saturation 57 4.55 0.00094 Saturation 56 4.55 0.00110 Saturation 55 4.55 0.00129 Saturation 53 4.55 0.00178 Saturation 51 4.55 0.00208 Saturation 50 4.54 0.00244 Saturation 49 4.54 0.00286 Saturation 48 4.54 0.00393 Saturation 48 4.54 0.00393 Saturation 46 4.53 0.00460 Saturation 45 4.53 0.00629 Saturation 44 4.52 0.00629 Saturation 42 4.51 0.00859 Saturation 43 4.51 0.00859 Saturation 44 4.50 0.01363 Saturation 38 4.46 0.01586 Saturation 38 4.47 0.01363 Saturation				
57 4.55 0.00080 Saturation 56 4.55 0.00094 Saturation 55 4.55 0.00110 Saturation 54 4.55 0.00152 Saturation 53 4.55 0.00178 Saturation 51 4.55 0.00208 Saturation 50 4.54 0.00286 Saturation 49 4.54 0.00286 Saturation 48 4.54 0.00335 Saturation 48 4.54 0.00393 Saturation 46 4.53 0.00460 Saturation 45 4.53 0.00538 Saturation 44 4.52 0.00629 Saturation 42 4.51 0.00859 Saturation 43 4.51 0.00736 Saturation 34 4.51 0.00859 Saturation 38 4.46 0.01586 Saturation 38 4.47 0.01363 Saturation				
56 4.55 0.00094 Saturation 55 4.55 0.00110 Saturation 54 4.55 0.00129 Saturation 53 4.55 0.00178 Saturation 51 4.55 0.00208 Saturation 50 4.54 0.00286 Saturation 49 4.54 0.00335 Saturation 48 4.54 0.00335 Saturation 47 4.54 0.00335 Saturation 46 4.53 0.00460 Saturation 45 4.53 0.00629 Saturation 45 4.53 0.00629 Saturation 42 4.51 0.00859 Saturation 42 4.51 0.00859 Saturation 38 4.46 0.01586 Saturation 38 4.46 0.01586 Saturation 38 4.46 0.01586 Saturation 36 4.42 0.02174 Saturation				
55 4.55 0.00110 Saturation 54 4.55 0.00129 Saturation 53 4.55 0.00152 Saturation 52 4.55 0.00208 Saturation 50 4.54 0.00244 Saturation 49 4.54 0.00286 Saturation 49 4.54 0.00335 Saturation 48 4.54 0.00335 Saturation 46 4.53 0.00460 Saturation 45 4.53 0.00629 Saturation 45 4.53 0.00629 Saturation 42 4.51 0.00736 Saturation 42 4.51 0.00859 Saturation 41 4.50 0.01003 Saturation 38 4.46 0.01586 Saturation 38 4.46 0.01586 Saturation 38 4.46 0.01586 Saturation 34 4.37 0.02858 Saturation				
54 4.55 0.00129 Saturation 53 4.55 0.00152 Saturation 52 4.55 0.00178 Saturation 51 4.55 0.00208 Saturation 50 4.54 0.00244 Saturation 49 4.54 0.00393 Saturation 48 4.54 0.00393 Saturation 48 4.54 0.00393 Saturation 46 4.53 0.00460 Saturation 45 4.53 0.00629 Saturation 45 4.53 0.00629 Saturation 42 4.51 0.00859 Saturation 42 4.51 0.00859 Saturation 38 4.46 0.01586 Saturation 38 4.46 0.01586 Saturation 38 4.46 0.01586 Saturation 34 4.37 0.02858 Saturation 34 4.37 0.02858 Saturation				
53 4.55 0.00152 Saturation 52 4.55 0.00178 Saturation 51 4.55 0.00208 Saturation 50 4.54 0.00244 Saturation 49 4.54 0.00335 Saturation 48 4.54 0.00335 Saturation 47 4.54 0.00333 Saturation 46 4.53 0.00460 Saturation 45 4.53 0.00629 Saturation 44 4.52 0.00629 Saturation 42 4.51 0.00859 Saturation 41 4.50 0.01003 Saturation 40 4.49 0.01170 Saturation 38 4.46 0.01586 Saturation 37 4.44 0.01842 Saturation 38 4.46 0.01586 Saturation 34 4.37 0.02858 Saturation 33 4.34 0.03294 Saturation				
52 4.55 0.00178 Saturation 51 4.55 0.00208 Saturation 50 4.54 0.00244 Saturation 49 4.54 0.00335 Saturation 48 4.54 0.00335 Saturation 47 4.54 0.00335 Saturation 46 4.53 0.00460 Saturation 45 4.53 0.00538 Saturation 43 4.51 0.00629 Saturation 42 4.51 0.00859 Saturation 40 4.49 0.01170 Saturation 40 4.49 0.01170 Saturation 38 4.46 0.01586 Saturation 38 4.46 0.01586 Saturation 37 4.44 0.01842 Saturation 38 4.46 0.02474 Saturation 34 4.37 0.02858 Saturation 32 4.31 0.03784 Saturation				
51 4.55 0.00208 Saturation 50 4.54 0.00244 Saturation 49 4.54 0.00335 Saturation 48 4.54 0.00393 Saturation 47 4.54 0.00393 Saturation 46 4.53 0.00460 Saturation 45 4.53 0.00538 Saturation 44 4.52 0.00629 Saturation 42 4.51 0.00736 Saturation 41 4.50 0.01003 Saturation 40 4.49 0.01170 Saturation 39 4.47 0.01863 Saturation 38 4.46 0.01586 Saturation 37 4.44 0.01842 Saturation 36 4.42 0.02137 Saturation 33 4.34 0.03294 Saturation 34 4.37 0.02858 Saturation 31 4.26 0.04332 Saturation				
50 4.54 0.00244 Saturation 49 4.54 0.00335 Saturation 48 4.54 0.00335 Saturation 47 4.54 0.00393 Saturation 46 4.53 0.00460 Saturation 45 4.53 0.00629 Saturation 44 4.52 0.00629 Saturation 42 4.51 0.00736 Saturation 40 4.49 0.01170 Saturation 39 4.47 0.01363 Saturation 38 4.46 0.01586 Saturation 38 4.46 0.01842 Saturation 36 4.42 0.02137 Saturation 36 4.42 0.02474 Saturation 31 4.36 0.02474 Saturation 32 4.31 0.03784 Saturation 33 4.34 0.03294 Saturation 34 4.37 0.02858 Saturation				
49 4.54 0.00286 Saturation 48 4.54 0.00335 Saturation 47 4.54 0.00393 Saturation 46 4.53 0.00460 Saturation 45 4.53 0.00629 Saturation 44 4.52 0.00629 Saturation 42 4.51 0.00859 Saturation 40 4.49 0.01170 Saturation 39 4.47 0.01363 Saturation 38 4.46 0.01586 Saturation 38 4.46 0.01586 Saturation 36 4.42 0.02137 Saturation 36 4.42 0.02474 Saturation 36 4.42 0.02474 Saturation 37 4.40 0.02474 Saturation 38 4.40 0.02474 Saturation 31 4.26 0.04322 Saturation 32 4.31 0.03784 Saturation				
48 4.54 0.00335 Saturation 47 4.54 0.00393 Saturation 46 4.53 0.00460 Saturation 45 4.53 0.00629 Saturation 44 4.52 0.00629 Saturation 43 4.51 0.00736 Saturation 40 4.49 0.01170 Saturation 39 4.47 0.01363 Saturation 38 4.46 0.01586 Saturation 37 4.44 0.01842 Saturation 36 4.42 0.02137 Saturation 36 4.42 0.02474 Saturation 36 4.42 0.02474 Saturation 36 4.42 0.02474 Saturation 37 4.40 0.02474 Saturation 38 4.31 0.03784 Saturation 31 4.26 0.04332 Saturation 32 4.31 0.05609 Linear </td <td></td> <td></td> <td></td> <td></td>				
47 4.54 0.00393 Saturation 46 4.53 0.00460 Saturation 45 4.53 0.00629 Saturation 44 4.52 0.00629 Saturation 43 4.51 0.00859 Saturation 40 4.49 0.01170 Saturation 39 4.47 0.01363 Saturation 38 4.46 0.01586 Saturation 37 4.44 0.01842 Saturation 36 4.42 0.02137 Saturation 36 4.42 0.02137 Saturation 34 4.37 0.02858 Saturation 32 4.31 0.03784 Saturation 31 4.26 0.04332 Saturation 32 4.31 0.03784 Saturation 33 4.22 0.04940 Saturation 34 4.26 0.04332 Saturation 34 4.26 0.04332 Saturation				
46 4.53 0.00460 Saturation 45 4.53 0.00538 Saturation 44 4.52 0.00629 Saturation 43 4.51 0.00736 Saturation 41 4.50 0.01003 Saturation 40 4.49 0.01170 Saturation 38 4.46 0.01586 Saturation 38 4.46 0.01842 Saturation 36 4.42 0.02137 Saturation 36 4.42 0.02137 Saturation 36 4.42 0.02137 Saturation 34 4.37 0.02858 Saturation 32 4.31 0.03784 Saturation 31 4.26 0.04332 Saturation 30 4.22 0.04940 Saturation 31 4.26 0.04332 Saturation 32 4.31 0.06337 Linear 4.17 0.05609 Linear <td< td=""><td></td><td></td><td></td><td></td></td<>				
45 4.53 0.00538 Saturation 44 4.52 0.00629 Saturation 43 4.51 0.00736 Saturation 42 4.51 0.00859 Saturation 40 4.49 0.01003 Saturation 39 4.47 0.01368 Saturation 38 4.46 0.01586 Saturation 36 4.42 0.02137 Saturation 36 4.42 0.02137 Saturation 34 4.37 0.02858 Saturation 34 4.37 0.02858 Saturation 32 4.31 0.03784 Saturation 33 4.26 0.04332 Saturation 30 4.22 0.04940 Saturation 30 4.22 0.04940 Saturation 30 4.22 0.04940 Saturation 30 4.22 0.04940 Saturation 4 1.1 0.06337 Linear <td></td> <td></td> <td></td> <td></td>				
44 4.52 0.00629 Saturation 43 4.51 0.00736 Saturation 42 4.51 0.00859 Saturation 40 4.49 0.01170 Saturation 39 4.47 0.01363 Saturation 38 4.46 0.01586 Saturation 36 4.42 0.02137 Saturation 36 4.42 0.02474 Saturation 34 4.37 0.02858 Saturation 32 4.31 0.03784 Saturation 32 4.31 0.03784 Saturation 31 4.26 0.04332 Saturation 30 4.22 0.04940 Saturation 31 4.26 0.04332 Saturation 30 4.22 0.04940 Saturation 31 4.26 0.04332 Saturation 32 4.17 0.05609 Linear 25 3.88 0.08803 Linear				
43 4.51 0.00736 Saturation 42 4.51 0.00859 Saturation 41 4.50 0.01003 Saturation 39 4.47 0.01363 Saturation 38 4.46 0.01586 Saturation 36 4.42 0.02177 Saturation 36 4.42 0.02474 Saturation 34 4.37 0.02858 Saturation 34 4.37 0.02858 Saturation 32 4.31 0.03784 Saturation 31 4.26 0.04332 Saturation 30 4.22 0.04940 Saturation 30 4.22 0.04940 Saturation 30 4.22 0.04940 Saturation 30 4.22 0.04940 Saturation 4.17 0.05609 Linear 28 4.11 0.06337 Linear 26 3.96 0.07944 Linear 25<				
42 4.51 0.00859 Saturation 41 4.50 0.01003 Saturation 39 4.47 0.01363 Saturation 38 4.46 0.01586 Saturation 37 4.44 0.01842 Saturation 36 4.42 0.02174 Saturation 35 4.40 0.02474 Saturation 34 4.37 0.02858 Saturation 32 4.31 0.03784 Saturation 31 4.26 0.04332 Saturation 30 4.22 0.04940 Saturation 29 4.17 0.05609 Linear </td <td></td> <td></td> <td></td> <td></td>				
41 4.50 0.01003 Saturation 40 4.49 0.01170 Saturation 39 4.47 0.01363 Saturation 38 4.46 0.01586 Saturation 37 4.44 0.01842 Saturation 35 4.40 0.02474 Saturation 34 4.37 0.02858 Saturation 32 4.31 0.03294 Saturation 31 4.26 0.04332 Saturation 30 4.22 0.04940 Saturation 4 1.0 0.079784 Linear <td></td> <td></td> <td></td> <td></td>				
40 4.49 0.01170 Saturation 39 4.47 0.01363 Saturation 38 4.46 0.01586 Saturation 37 4.44 0.01842 Saturation 36 4.42 0.02137 Saturation 35 4.40 0.02474 Saturation 34 4.37 0.02858 Saturation 33 4.34 0.03294 Saturation 31 4.26 0.04332 Saturation 32 4.31 0.03784 Saturation 33 4.26 0.04332 Saturation 30 4.22 0.04940 Saturation 29 4.17 0.05609 Linear 28 4.11 0.06337 Linear 27 4.04 0.07118 Linear 26 3.96 0.07944 Linear 25 3.88 0.08803 Linear 24 3.79 0.09678 Linear 23 3.69 0.10548 Linear 24 3.79 0.09678 Linear 23 3.69 0.1388 Linear 21 3.46 0.12169 Linear 20 3.33 0.12863 Linear 19 3.20 0.13440 Linear 18 3.07 0.13875 Linear 17 2.92 0.14146 Linear 16 2.78 0.14240 Linear 16 2.78 0.14240 Linear 17 2.92 0.14145 Linear 18 2.36 0.13889 Linear 19 2.23 0.12889 Linear 11 2.11 0.12199 Linear 11 2.11 0.12199 Linear 12 1.23 0.12889 Linear 13 2.36 0.13460 Linear 14 2.50 0.13889 Linear 15 2.64 0.14153 Linear 16 2.78 0.14240 Linear 17 1.99 0.11421 Linear 18 0.10583 Linear 19 1.88 0.10583 Linear 11 2.11 0.12199 Linear				
39 4.47 0.01363 Saturation 38 4.46 0.01586 Saturation 37 4.44 0.01842 Saturation 36 4.42 0.02137 Saturation 35 4.40 0.02474 Saturation 34 4.37 0.02858 Saturation 32 4.31 0.03784 Saturation 31 4.26 0.04332 Saturation 30 4.22 0.04940 Saturation 29 4.17 0.05609 Linear 28 4.11 0.06337 Linear 28 4.11 0.06337 Linear 26 3.96 0.07944 Linear 25 3.88 0.08803 Linear 23 3.69 0.10548 Linear 23 3.69 0.10548 Linear 20 3.33 0.1283 Linear 20 3.33 0.12863 Linear 17				
38 4.46 0.01586 Saturation 37 4.44 0.01842 Saturation 36 4.42 0.02137 Saturation 35 4.40 0.02474 Saturation 34 4.37 0.02858 Saturation 32 4.31 0.03784 Saturation 31 4.26 0.04332 Saturation 30 4.22 0.04940 Saturation 29 4.17 0.05609 Linear 28 4.11 0.06337 Linear 28 4.11 0.06337 Linear 26 3.96 0.07944 Linear 25 3.88 0.08803 Linear 23 3.69 0.10548 Linear 23 3.69 0.10548 Linear 20 3.33 0.12863 Linear 20 3.33 0.12863 Linear 17 2.92 0.14146 Linear 16	-			
37 4.44 0.01842 Saturation 36 4.42 0.02137 Saturation 35 4.40 0.02474 Saturation 34 4.37 0.02858 Saturation 32 4.31 0.03784 Saturation 31 4.26 0.04332 Saturation 30 4.22 0.04940 Saturation 29 4.17 0.05609 Linear 28 4.11 0.06337 Linear 26 3.96 0.07944 Linear 26 3.96 0.07944 Linear 25 3.88 0.08803 Linear 23 3.69 0.10548 Linear 23 3.69 0.10548 Linear 21 3.46 0.12169 Linear 23 3.69 0.13880 Linear 21 3.46 0.12169 Linear 22 3.58 0.13840 Linear 3	39	4.47		
36 4.42 0.02137 Saturation 35 4.40 0.02474 Saturation 34 4.37 0.02858 Saturation 33 4.34 0.03294 Saturation 32 4.31 0.03784 Saturation 31 4.26 0.04332 Saturation 30 4.22 0.04940 Saturation 29 4.17 0.05609 Linear 28 4.11 0.06337 Linear 27 4.04 0.07118 Linear 26 3.96 0.07944 Linear 25 3.88 0.08803 Linear 24 3.79 0.09678 Linear 23 3.69 0.10548 Linear 22 3.58 0.11388 Linear 21 3.46 0.12169 Linear 20 3.33 0.12863 Linear 21 3.46 0.12169 Linear 21 3.46 0.13875 Linear 21 3.46 0.13875 Linear 21 3.46 0.13875 Linear 21 3.46 0.13889 Linear 21 3.20 0.13440 Linear 21 3.20 0.13440 Linear 22 0.14146 Linear 23 0.12889 Linear 29 0.14240 Linear 29 0.14240 Linear 20 0.13889 Linear 20 0.13889 Linear 20 0.12899 Linear 20 0.1289 Linear 21 1.68 0.08838 Linear 21 1.68 0.09713 Linear 21 1.68 0.08838 Linear 22 1.68 0.09737 Linear 23 1.40 0.05637 Linear 24 1.46 0.06367 Linear 25 1.52 0.07150 Linear 26 1.60 0.07978 Linear 27 1.68 0.08637 Linear 28 1.34 0.04966 Saturation 29 1.34 0.04966 Saturation 20 0.04355 Saturation	38		0.01586	
35 4.40 0.02474 Saturation 34 4.37 0.02858 Saturation 33 4.34 0.03294 Saturation 31 4.26 0.04332 Saturation 30 4.22 0.04940 Saturation 29 4.17 0.05609 Linear 28 4.11 0.06337 Linear 27 4.04 0.07118 Linear 26 3.96 0.07944 Linear 25 3.88 0.08803 Linear 25 3.89 0.10548 Linear 23 3.69 0.10548 Linear 21 3.46 0.12169 Linear 20 3.33 0.12863 Linear 21 3.46 0.12169 Linear 20 3.33 0.12863 Linear 17 2.92 0.14146 Linear 16 2.78 0.14240 Linear 15 2.6			0.01842	
34 4.37 0.02858 Saturation 33 4.34 0.03294 Saturation 31 4.26 0.04332 Saturation 30 4.22 0.04940 Saturation 29 4.17 0.05609 Linear 28 4.11 0.06337 Linear 26 3.96 0.07944 Linear 26 3.96 0.07944 Linear 25 3.88 0.08803 Linear 23 3.69 0.09678 Linear 23 3.69 0.10548 Linear 23 3.69 0.11388 Linear 21 3.46 0.12169 Linear 20 3.33 0.12863 Linear 19 3.20 0.13440 Linear 16 2.78 0.14240 Linear 15 2.64 0.14153 Linear 13 2.36 0.13889 Linear 14 2.50 <td>36</td> <td>4.42</td> <td>0.02137</td> <td>Saturation</td>	36	4.42	0.02137	Saturation
33 4.34 0.03294 Saturation 32 4.31 0.03784 Saturation 31 4.26 0.04332 Saturation 30 4.22 0.04940 Saturation 29 4.17 0.05609 Linear 28 4.11 0.06337 Linear 27 4.04 0.07118 Linear 26 3.96 0.07944 Linear 25 3.88 0.08803 Linear 24 3.79 0.09678 Linear 23 3.69 0.10548 Linear 24 3.79 0.13848 Linear 29 3.58 0.11388 Linear 20 3.33 0.12863 Linear 20 3.33 0.12863 Linear 21 3.46 0.12169 Linear 20 3.33 0.12863 Linear 21 3.20 0.13440 Linear 21 3.20 0.13440 Linear 21 3.20 0.13440 Linear 21 3.20 0.13490 Linear 22 0.14146 Linear 23 0.12889 Linear 24 2.50 0.13889 Linear 25 1.32 0.12889 Linear 27 1.68 0.14240 Linear 28 0.14240 Linear 29 0.14240 Linear 29 0.14153 Linear 29 0.13889 Linear 20 0.13889 Linear 20 0.13889 Linear 20 0.13889 Linear 21 0.1219 Linear 21 0.1219 Linear 22 0.1421 Linear 23 0.1888 Linear 24 1.46 0.06367 Linear 25 1.52 0.07150 Linear 26 1.60 0.07978 Linear 27 1.68 0.08637 Linear 28 1.34 0.04966 Saturation 29 Linear 20 0.04355 Saturation 20 0.04355 Saturation	35	4.40	0.02474	Saturation
32 4.31 0.03784 Saturation 31 4.26 0.04332 Saturation 30 4.22 0.04940 Saturation 29 4.17 0.05609 Linear 28 4.11 0.06337 Linear 27 4.04 0.07118 Linear 26 3.96 0.07944 Linear 25 3.88 0.08803 Linear 24 3.79 0.09678 Linear 23 3.69 0.10548 Linear 24 3.79 0.1388 Linear 29 3.38 0.12863 Linear 20 3.33 0.12863 Linear 20 3.33 0.12863 Linear 20 3.33 0.12863 Linear 21 3.46 0.12169 Linear 20 3.33 0.12863 Linear 21 3.20 0.13440 Linear 21 3.20 0.13440 Linear 21 3.20 0.13440 Linear 22 0.14146 Linear 23 0.12889 Linear 29 0.14153 Linear 29 0.13889 Linear 20 0.13889 Linear 29 0.13889 Linear 20 0.13889 Linear 20 0.13889 Linear 20 0.1421 Linear 20 0.1421 Linear 20 0.1421 Linear 20 0.1421 Linear 21 0.12199 Linear 22 0.1488 Linear 23 0.12889 Linear 24 0.09713 Linear 25 1.68 0.08838 Linear 26 1.60 0.07978 Linear 27 1.68 0.08838 Linear 28 1.78 0.09713 Linear 29 1.34 0.04966 Saturation 29 1.34 0.04966 Saturation 20 0.04355 Saturation	34	4.37	0.02858	Saturation
31 4.26 0.04332 Saturation 30 4.22 0.04940 Saturation 29 4.17 0.05609 Linear 28 4.11 0.06337 Linear 27 4.04 0.07118 Linear 26 3.96 0.07944 Linear 25 3.88 0.08803 Linear 23 3.69 0.10548 Linear 23 3.69 0.11388 Linear 22 3.58 0.11388 Linear 20 3.346 0.12169 Linear 20 3.33 0.12863 Linear 19 3.20 0.13440 Linear 17 2.92 0.14146 Linear 15 2.64 0.14240 Linear 15 2.64 0.14153 Linear 12 2.23 0.12889 Linear 12 2.23 0.12889 Linear 11 2.11	33	4.34	0.03294	Saturation
30 4.22 0.04940 Saturation 29 4.17 0.05609 Linear 28 4.11 0.06337 Linear 27 4.04 0.07118 Linear 26 3.96 0.07944 Linear 25 3.88 0.08803 Linear 24 3.79 0.09678 Linear 23 3.69 0.10548 Linear 24 3.78 0.1388 Linear 25 3.88 0.1388 Linear 26 3.96 0.10548 Linear 27 3.69 0.10548 Linear 28 3.69 0.10548 Linear 29 3.58 0.11388 Linear 20 3.33 0.12863 Linear 20 3.33 0.12863 Linear 20 3.30 0.12863 Linear 20 3.30 0.13440 Linear 20 3.30 0.13470 Linear 21 2.92 0.14146 Linear 22 0.14146 Linear 23 0.14240 Linear 24 2.50 0.13889 Linear 25 0.13460 Linear 26 0.13460 Linear 27 0.1421 Linear 28 0.14240 Linear 29 0.14240 Linear 29 0.14240 Linear 20 0.13889 Linear 21 0.1299 Linear 21 0.199 0.11421 Linear 21 0.199 0.11421 Linear 21 0.199 0.11421 Linear 21 0.09713 Linear 21 0.09713 Linear 21 0.07978 Linear 21 0.07978 Linear 21 1.40 0.05637 Linear 21 1.34 0.04966 Saturation 28 3140 0.04355 Saturation 28 4.146 0.04355 Saturation	32	4.31	0.03784	Saturation
29 4.17 0.05609 Linear 28 4.11 0.06337 Linear 27 4.04 0.07118 Linear 26 3.96 0.07944 Linear 25 3.88 0.08803 Linear 24 3.79 0.09678 Linear 23 3.69 0.10548 Linear 22 3.58 0.11388 Linear 21 3.46 0.12169 Linear 20 3.33 0.12863 Linear 19 3.20 0.13440 Linear 18 3.07 0.13875 Linear 17 2.92 0.14146 Linear 16 2.78 0.14240 Linear 15 2.64 0.14153 Linear 13 2.36 0.13889 Linear 12 2.23 0.12889 Linear 11 2.11 0.12199 Linear 10 1.99 0	31	4.26	0.04332	Saturation
28 4.11 0.06337 Linear 27 4.04 0.07118 Linear 26 3.96 0.07944 Linear 25 3.88 0.08803 Linear 24 3.79 0.09678 Linear 23 3.69 0.10548 Linear 21 3.46 0.12169 Linear 20 3.33 0.12863 Linear 19 3.20 0.13440 Linear 18 3.07 0.13875 Linear 17 2.92 0.14146 Linear 16 2.78 0.14240 Linear 15 2.64 0.14153 Linear 14 2.50 0.13889 Linear 13 2.36 0.13460 Linear 12 2.23 0.12889 Linear 11 2.11 0.12199 Linear 10 1.99 0.11421 Linear 10 1.99 0	30		0.04940	Saturation
27 4.04 0.07118 Linear 26 3.96 0.07944 Linear 25 3.88 0.08803 Linear 24 3.79 0.09678 Linear 23 3.69 0.10548 Linear 22 3.58 0.11388 Linear 21 3.46 0.12169 Linear 20 3.33 0.12863 Linear 19 3.20 0.13440 Linear 18 3.07 0.13875 Linear 17 2.92 0.14146 Linear 16 2.78 0.14240 Linear 15 2.64 0.14153 Linear 14 2.50 0.13889 Linear 13 2.36 0.13460 Linear 12 2.23 0.12889 Linear 11 2.11 0.12199 Linear 10 1.99 0.11421 Linear 10 1.99 0	29	4.17	0.05609	Linear
26 3.96 0.07944 Linear 25 3.88 0.08803 Linear 24 3.79 0.09678 Linear 23 3.69 0.10548 Linear 22 3.58 0.11388 Linear 21 3.46 0.12169 Linear 20 3.33 0.12863 Linear 19 3.20 0.13440 Linear 18 3.07 0.13875 Linear 17 2.92 0.14146 Linear 16 2.78 0.14240 Linear 15 2.64 0.14153 Linear 14 2.50 0.13889 Linear 14 2.50 0.13889 Linear 12 2.23 0.12889 Linear 11 2.11 0.12199 Linear 10 1.99 0.11421 Linear 10 1.99 0.11421 Linear 11 2.11 0.012199 Linear 10 1.99 0.11421 Linear 10 1.99 0.11421 Linear 10 1.99 0.11421 Linear 10 1.98 0.09713 Linear 10 1.99 0.10583 Linear 11 2.11 0.09713 Linear 11 2.11 0.09713 Linear 11 2.11 0.09715 Linear 11 2.11 0.09715 Linear 11 2.11 0.09715 Linear 11 2.11 0.05637 Linear 11 2.11 0.05637 Linear 11 2.13 0.04966 Saturation 11 1.30 0.04355 Saturation	28	4.11	0.06337	Linear
25 3.88 0.08803 Linear 24 3.79 0.09678 Linear 23 3.69 0.10548 Linear 22 3.58 0.11388 Linear 21 3.46 0.12169 Linear 20 3.33 0.12863 Linear 19 3.20 0.13440 Linear 18 3.07 0.13875 Linear 17 2.92 0.14146 Linear 16 2.78 0.14240 Linear 15 2.64 0.14153 Linear 14 2.50 0.13889 Linear 14 2.50 0.13889 Linear 12 2.23 0.12889 Linear 11 2.11 0.12199 Linear 10 1.99 0.11421 Linear 11 2.11 0.12199 Linear 10 1.99 0.11421 Linear 11 2.11 0.0583 Linear 11 2.11 0.07978 Linear 1 1.68 0.0838 Linear 1 1.69 0.07978 Linear 1 1.69 0.07978 Linear 1 1.40 0.05637 Linear 2 1.34 0.04966 Saturation 1 1.30 0.04355 Saturation	27	4.04	0.07118	Linear
24 3.79 0.09678 Linear 23 3.69 0.10548 Linear 22 3.58 0.11388 Linear 21 3.46 0.12169 Linear 20 3.33 0.12863 Linear 19 3.20 0.13440 Linear 18 3.07 0.13875 Linear 17 2.92 0.14146 Linear 16 2.78 0.14240 Linear 15 2.64 0.14153 Linear 14 2.50 0.13889 Linear 13 2.36 0.13889 Linear 12 2.23 0.12889 Linear 10 1.99 0.11421 Linear 10 1.99 0.11421 Linear 1 1.88 0.05838 Linear 1 1.68 0.08838 Linear 1 1.52 0.07150 Linear 1 1.52 0.071	26	3.96	0.07944	Linear
23 3.69 0.10548 Linear 22 3.58 0.11388 Linear 21 3.46 0.12169 Linear 20 3.33 0.12863 Linear 19 3.20 0.13440 Linear 18 3.07 0.13875 Linear 17 2.92 0.14146 Linear 16 2.78 0.14240 Linear 15 2.64 0.14153 Linear 14 2.50 0.13889 Linear 13 2.36 0.13480 Linear 12 2.23 0.12889 Linear 10 1.99 0.11421 Linear 10 1.99 0.11421 Linear 1 1.88 0.10583 Linear 1 1.68 0.08838 Linear 1 1.60 0.07978 Linear 1 1.52 0.07150 Linear 1 1.46 0.0636	25	3.88	0.08803	Linear
22 3.58 0.11388 Linear 21 3.46 0.12169 Linear 20 3.33 0.12863 Linear 19 3.20 0.13440 Linear 18 3.07 0.13875 Linear 17 2.92 0.14146 Linear 16 2.78 0.14240 Linear 15 2.64 0.14153 Linear 14 2.50 0.13889 Linear 13 2.36 0.13460 Linear 12 2.23 0.12889 Linear 10 1.99 0.1421 Linear 10 1.99 0.11421 Linear 1 1.88 0.05583 Linear 1 1.68 0.08838 Linear 1 1.69 0.07978 Linear 1 1.46 0.06367 Linear 1 1.40 0.05637 Linear 1 1.34 0.04966<	24	3.79	0.09678	
21 3.46 0.12169 Linear 20 3.33 0.12863 Linear 19 3.20 0.13440 Linear 18 3.07 0.13875 Linear 17 2.92 0.14146 Linear 16 2.78 0.14240 Linear 15 2.64 0.14153 Linear 14 2.50 0.13889 Linear 13 2.36 0.13460 Linear 12 2.23 0.12899 Linear 11 2.11 0.12199 Linear 10 1.99 0.11421 Linear 10 1.99 0.11421 Linear 10 1.99 0.1583 Linear 10 1.68 0.08838 Linear 10 1.69 0.07978 Linear 10 1.09 1.00 Linear 10 1.00 1.00 Linear 10 1.00 1.00 <td>23</td> <td>3.69</td> <td>0.10548</td> <td>Linear</td>	23	3.69	0.10548	Linear
20 3.33 0.12863 Linear 19 3.20 0.13440 Linear 18 3.07 0.13875 Linear 17 2.92 0.14146 Linear 16 2.78 0.14240 Linear 15 2.64 0.14153 Linear 14 2.50 0.13889 Linear 13 2.36 0.13460 Linear 12 2.23 0.12889 Linear 11 2.11 0.12199 Linear 10 1.99 0.11421 Linear 10 1.99 0.11421 Linear 11 1.88 0.10583 Linear 1 1.68 0.09713 Linear 1 1.68 0.09713 Linear 1 1.68 0.097150 Linear 1 1.40 0.05637 Linear 2 1.34 0.04966 Saturation 1 1.30 0.04355 Saturation	22	3.58	0.11388	Linear
19 3.20 0.13440 Linear 18 3.07 0.13875 Linear 17 2.92 0.14146 Linear 16 2.78 0.14240 Linear 15 2.64 0.14153 Linear 14 2.50 0.13889 Linear 13 2.36 0.13460 Linear 12 2.23 0.12889 Linear 11 2.11 0.12199 Linear 10 1.99 0.11421 Linear 10 1.99 0.11421 Linear 10 1.99 0.10583 Linear 1 1.68 0.09713 Linear 1 1.68 0.08838 Linear 1 1.68 0.09715 Linear 1 1.69 0.07978 Linear 1 1.40 0.05637 Linear 2 1.34 0.04966 Saturation 1 1.30 0.04355 Saturation	21	3.46	0.12169	Linear
18 3.07 0.13875 Linear 17 2.92 0.14146 Linear 16 2.78 0.14240 Linear 15 2.64 0.14153 Linear 14 2.50 0.13889 Linear 13 2.36 0.13460 Linear 12 2.23 0.12889 Linear 10 1.99 0.11421 Linear 10 1.99 0.11421 Linear 1 1.88 0.10583 Linear 1 1.68 0.09713 Linear 1 1.68 0.08838 Linear 5 1.52 0.07150 Linear 4 1.46 0.06367 Linear 3 1.40 0.05637 Linear 2 1.34 0.04966 Saturation 1 1.30 0.04355 Saturation	20	3.33	0.12863	Linear
17 2.92 0.14146 Linear 16 2.78 0.14240 Linear 15 2.64 0.14153 Linear 14 2.50 0.13889 Linear 13 2.36 0.13460 Linear 12 2.23 0.12889 Linear 10 1.99 0.1421 Linear 10 1.99 0.1421 Linear 9 1.88 0.10583 Linear 1 1.68 0.09713 Linear 1 1.68 0.08838 Linear 5 1.52 0.07150 Linear 4 1.46 0.06367 Linear 3 1.40 0.05637 Linear 2 1.34 0.04966 Saturation 1 1.30 0.04355 Saturation	19	3.20	0.13440	Linear
16 2.78 0.14240 Linear 15 2.64 0.14153 Linear 14 2.50 0.13889 Linear 13 2.36 0.13460 Linear 12 2.23 0.12889 Linear 11 2.11 0.12199 Linear 10 1.99 0.11421 Linear 9 1.88 0.10583 Linear 8 1.78 0.09713 Linear 7 1.68 0.08838 Linear 6 1.60 0.07978 Linear 5 1.52 0.07150 Linear 4 1.46 0.06367 Linear 3 1.40 0.05637 Linear 2 1.34 0.04966 Saturation 1 1.30 0.04355 Saturation				
15 2.64 0.14153 Linear 14 2.50 0.13889 Linear 13 2.36 0.13460 Linear 12 2.23 0.12889 Linear 11 2.11 0.12199 Linear 10 1.99 0.11421 Linear 9 1.88 0.10583 Linear 8 1.78 0.09713 Linear 7 1.68 0.0838 Linear 6 1.60 0.07978 Linear 5 1.52 0.07150 Linear 4 1.46 0.06367 Linear 3 1.40 0.05637 Linear 2 1.34 0.04966 Saturation 1 1.30 0.04355 Saturation		-		
14 2.50 0.13889 Linear 13 2.36 0.13460 Linear 12 2.23 0.12889 Linear 11 2.11 0.12199 Linear 10 1.99 0.11421 Linear 9 1.88 0.10583 Linear 8 1.78 0.09713 Linear 7 1.68 0.08838 Linear 5 1.52 0.07978 Linear 5 1.52 0.07150 Linear 4 1.46 0.06367 Linear 3 1.40 0.05637 Linear 2 1.34 0.04966 Saturation 1 1.30 0.04355 Saturation		2.78	011 12 10	
13 2.36	15	2.64		
12 2.23 0.12889 Linear 11 2.11 0.12199 Linear 10 1.99 0.11421 Linear 9 1.88 0.10583 Linear 8 1.78 0.09713 Linear 7 1.68 0.08838 Linear 6 1.60 0.07978 Linear 5 1.52 0.07150 Linear 4 1.46 0.06367 Linear 3 1.40 0.05637 Linear 2 1.34 0.04966 Saturation 1 1.30 0.04355 Saturation				
11 2.11 0.12199 Linear 10 1.99 0.11421 Linear 9 1.88 0.10583 Linear 8 1.78 0.09713 Linear 7 1.68 0.08838 Linear 6 1.60 0.07978 Linear 5 1.52 0.07150 Linear 4 1.46 0.06367 Linear 3 1.40 0.05637 Linear 2 1.34 0.04966 Saturation 1 1.30 0.04355 Saturation				
10 1.99 0.11421 Linear 9 1.88 0.10583 Linear 8 1.78 0.09713 Linear 7 1.68 0.08838 Linear 6 1.60 0.07978 Linear 5 1.52 0.07150 Linear 4 1.46 0.06367 Linear 3 1.40 0.05637 Linear 2 1.34 0.04966 Saturation 1 1.30 0.04355 Saturation				
9 1.88 0.10583 Linear 8 1.78 0.09713 Linear 7 1.68 0.08838 Linear 6 1.60 0.07978 Linear 5 1.52 0.07150 Linear 4 1.46 0.06367 Linear 3 1.40 0.05637 Linear 2 1.34 0.04966 Saturation 1 1.30 0.04355 Saturation				
8 1.78 0.09713 Linear 7 1.68 0.08838 Linear 6 1.60 0.07978 Linear 5 1.52 0.07150 Linear 4 1.46 0.06367 Linear 3 1.40 0.05637 Linear 2 1.34 0.04966 Saturation 1 1.30 0.04355 Saturation				Linear
7 1.68 0.08838 Linear 6 1.60 0.07978 Linear 5 1.52 0.07150 Linear 4 1.46 0.06367 Linear 3 1.40 0.05637 Linear 2 1.34 0.04966 Saturation 1 1.30 0.04355 Saturation	9			
6 1.60 0.07978 Linear 5 1.52 0.07150 Linear 4 1.46 0.06367 Linear 3 1.40 0.05637 Linear 2 1.34 0.04966 Saturation 1 1.30 0.04355 Saturation			0.09713	
5 1.52 0.07150 Linear 4 1.46 0.06367 Linear 3 1.40 0.05637 Linear 2 1.34 0.04966 Saturation 1 1.30 0.04355 Saturation				
4 1.46 0.06367 Linear 3 1.40 0.05637 Linear 2 1.34 0.04966 Saturation 1 1.30 0.04355 Saturation				
3 1.40 0.05637 Linear 2 1.34 0.04966 Saturation 1 1.30 0.04355 Saturation		1.52	0.07150	
2 1.34 0.04966 Saturation 1 1.30 0.04355 Saturation				
1 1.30 0.04355 Saturation				Linear
				Saturation
0 1.26 0.03804 Saturation				Saturation
	0	1.26	0.03804	Saturation

The table besides presents for a typical experiment the correspondence between MOS scores and equivalent dBq.

The third column provides the value of the slope for each dBq value.

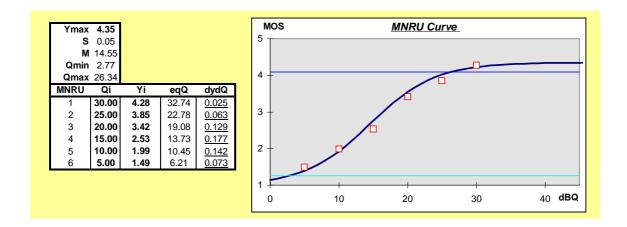
The last column identifies the saturation areas as the dBq values for which the slope is lower than 0.15 / 3 = 0.05.

The following figure shows the position of the saturation regions thresholds (Qmin and Qmax).



Annex B: Example of computation of the ∆dBq for rule 3

The following two examples are based on an hypothetical ACR for which the key parameters of the MNRU curve are reported in the figure below:



<u>Example 1:</u> The MOS and Q Value of the reference codec and codec under test are reported below and in the following figure:

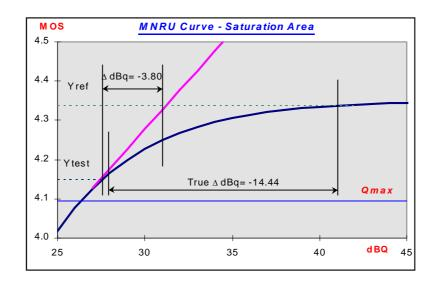
Reference Codec MOS score: Yref = 4.34 Codec under test MOS score: Ytest = 4.15

Comparison based on MNRU Curve:

Reference Codec equi. Q Value: Qref = 42.03 (>Qmax) Codec under test equi. Q Value: Qtest = 27.59 (>Qmax) delta Q Value: $\Delta dBq = 27.59$ ñ 42.03 = -14.44

Comparison based on Linearized saturation:

Reference Codec equi. Q Value: Qref = 31.26 (>Qmax) Codec under test equi. Q Value: Qtest = 27.46 (>Qmax) Relevant delta Q Value for Rule 3: $\Delta dBq = 27.46$ ñ 31.26 = -3.80



Page: 10/12121

<u>Example 2:</u> The MOS and Q Value of the reference codec and codec under test are reported below and in the following figure:

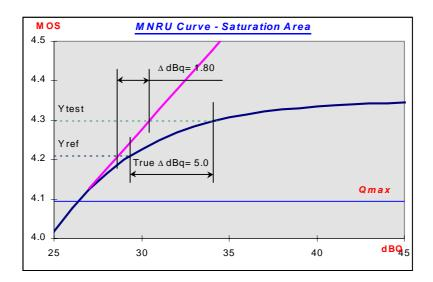
Reference Codec MOS score: Yref = 4.21 Codec under test MOS score: Ytest = 4.30

Comparison based on MNRU Curve:

Reference Codec equi. Q Value: Qref = 29.36 (>Qmax)
Codec under test equi. Q Value: Qtest = 34.36 (>Qmax)
delta Q Value: ΔdBq = 34.36 ñ 29.36 = 5.00

Comparison based on Linearized saturation:

Reference Codec equi. Q Value: Qref = 28.66 (>Qmax)Codec under test equi. Q Value: Qtest = 30.46 (>Qmax)Relevant delta Q Value for Rule 3: $\Delta dBq = 30.46 \text{ ñ } 28.66 \text{ = } 1.80$



Page: 11/12121

Annex C: Definition of ∆PoW

The "PoW"-votes are the votes where listeners rated the signal as MOS=2 ("poor") and MOS=1 ("bad"). In each specific condition under consideration, we characterise the result of the listening test in the following way:

- In a given condition, r % of all votes (i.e. a number of R votes out of a total of N votes; r = 100 * R/N) have rated the reference codec (Ref) being "poor" or "bad".
- In the same condition, c % of all votes (i.e. a number of C votes out of a total of N votes; c = 100 * C/N) have rated the codec under test (CuT) being "poor" or "bad".

 Δ PoW is intended to be a relative measure for the number of votes that did prefer the Reference codec to the CuT.

Definition: In the situation described above, ΔPoW is defined to be

$$\triangle PoW = (c - r) \%$$
, if $c - r > 0$, $\triangle PoW = 0 \%$ otherwise

Application of this definition

Ideally for a good CuT, c - r should be as small as possible and can be even negative. However, the PoW criterion is passed for c < r by definition. Therefore, only the positive values of Δ PoW should be used, as stated in this definition.

The smaller the resulting figure of merit, the better is the performance of the codec with respect to it's reference codec (as used in each of the conditions considered for the calculation of the figure of merit, respectively).

End of Document

Page: 12/12121