3GPP TSG SA WG3 Security — S3#21

S3-010647

27-30 November, 2001

Sophia Antipolis, France

Source: S3

To: T3, SA2, SA1, CN1, T2

Cc: EP SCP

Title: Response LS on IMS identifiers and ISIM and USIM

Contact: valtteri.niemi@nokia.com

Attachments: S3-010584; S3-010580

SA3 and T3 had a joint ad hoc meeting on ISIM issues 26th November 2001. During the meeting the following LSs were discussed:

S2-013067 on IMS identifiers and ISIM and USIM;

N1-011768 on IMS identifiers;

T3-010730 on the same subject also.

Some of the conclusions of the joint meeting are listed in the following (I - VI).

I. Related to S3-010584: The document presented T3 working assumptions on ISIM. Different use cases were identified:

..

Use case 1a - R'99 USIM - No IMS data stored on the card. All IMS information is derived by the terminal from existing information stored on the card. IMS security parameters obtained with existing R'99 AKA sequence.

Use case 1b - R'5 USIM - IMS data stored on the card. IMS security parameters obtained with existing R'99 AKA sequence.

Use case 2 - USIM+ISIM - All IMS subscription is held in the ISIM application. Data can be shared between applications, but this is up to the operator to specify.

Use case 3 - ISIM only - For IMS only providers. As a result there is no need for them to provision the USIM.

"

Use Cases 2 and 3 were agreed as necessary. These two cases are also equivalent from a T WG3 (or UICC specification) viewpoint. In both cases, USIM/ISIM are located inside UICC. Use Case 1b was considered by T WG3 viewpoint to be very close to Use Case 2.

During the discussion a "Middle case" using OTA to update (any release) UICCs was mentioned.

It was concluded that either Use Case 1a OR the "Middle Case", or neither of these two, should be supported. Some of CN WG1 assumptions listed in N1-011768 need to be removed if Use Case 1a is adopted.

II. Several open questions were raised in S3-010580 as follows. The conclusions of the joint meeting are in bold-face.

"

1 In TS 33.203 the ISIM is responsible for handling the keys etc. tailored to the IM CN SS. In TS 23.228 and TS 24.228 however, the USIM seems to be given this role. In S2, there are discussions going on about access independence for IMS and thus defining an ISIM independent from the USIM.

It is most likely that this latter option will be chosen.

The meeting agreed that this should be ISIM - i.e. 23.228 and 24.228 should be updated.

- 2 A Service profile is attached to one or more public ID's and to one Private ID. In the case of access independence, i.e. obtaining access to the same service via different terminals, each with an ISIM, these ISIMs should bear the same private Identity. Is this allowed? The meeting agreed that this should not be allowed; for each Private Identity there should be only one ISIM.
- 3 It is not defined yet if the algorithms and keys used for IMS are different than the ones defined in the USIM
 - There is no requirement that the algorithms and master keys shall be different. On the other hand, there is no requirement that they shall be the same. The matter is up to the operator. If the Keys are the same, SA WG3 recognise that the other Security Parameters need to be carefully chosen, which would need further study by SA WG3.
- 4 Are there other functions that can be allocated to the ISIM, like phonebook, 'call control', operator preferences, ISIM Application Toolkit, generation of Call-ID, etc.?

 From the SA WG3 point of view, there is no position on this. This should be raised in other groups to see if there are any requirements for this.

"

III Related to the use case 1a (see above) there was a discussion about the IMS data derived in the terminal. It was concluded:

User should not be able to modify/enter the IMPI (i.e. Private ID) or Home Network Domain name due to issues around "Loss of Service" due to incorrectly entered Private IDs.

Action to SA WG1: To study the issues around User-Friendliness and possibility of erroneous entry of IDs from the service point of view.

IV The joint meeting discussed parameters that SHALL be included in the ISIM application because of security reasons and those which may be best included in the ISIM application for other reasons. The meeting concluded that:

ISIM application SHALL include (at least) the following: IMPI; Home Network Domain Name; Support for SQNs used in the context of IMS domain; Algorithms and Authentication Key (K).

FOR FURTHER STUDY (Depends on the final decision on the mechanisms for protecting SIP signalling): Security Keys (CK, IK); data equivalent to the Key Set Identifier; data equivalent to the START parameter; AMF related data.

V The meeting discussed issues with Use Case 1a. The identified issues are listed in the following. Some initial solutions were also proposed and discussed.

Potentially increased signalling load due to re-synchronisations of SQNs;

Derivation of Private user ID (IMPI) from the IMSI;

Protection of IMSI from eavesdropping (user identity confidentiality);

Derivation of Public User Identity (IMPU) - MSISDN is not compulsory in the USIM; so cannot always derive IMPU from it.

VI Some NON-security related issues were also identified during the meeting:

With Use case 1a: "plastic" roaming, i.e. support for changing the terminal; restrictions implied on further developments of IMS Security Architecture and IMS in general

With all Use cases: Cost issues, including cost of supported features in terminals, cost of OTA provisioning, Cost of re-issuing of cards and management of card distribution;

With all Use cases Number of options to be supported in general.

ACTIONS:

SA2 and CN1: To update specs 23.228 and 24.228 according to the findings in II.

CN1: To study the effects of I on working assumptions of CN1

SA1: To study the issues around User-Friendliness and possibility of erroneous entry of IDs from the service point of view.

All groups: To study non-security related issues referred to in II and VI.

3GPP TSG SA WG3 Security — S3#20

S3-010580

27 - 30 November, 2001

Sophia Antipolis, France

Source: Gemplus

Subject: ISIM Application

The following document is a draft TS describing the ISIM characteristics. It was proposed as a framework for discussion in the T3 meeting in Kyoto, 5-7 november 2001 and should form the basis of the specification of the ISIM. The version presented here is slightly modified, taking into account some preliminary remarks.

There are still some open issues to be solved, before the ISIM can be clearly specified, amongst which:

- In TS 33.203 the ISIM is responsible for handling the keys etc. tailored to the IM CN SS. In TS 23.228 and TS 24.228 however, the USIM seems to be given this role. In S2, there are discussions going on about access independence for IMS and thus defining an ISIM independent from the USIM. It is most likely that this latter option will be chosen.
- A Service profile is attached to one or more public ID's and to one Private ID. In the case of access independence, i.e. obtaining access to the same service via different terminals, each with an ISIM, these ISIMs should bare the same private Identity. Is this allowed?
- It is not defined yet if the algorithms and keys used for IMS are different than the ones defined in the USIM
- Are there other functions that can be allocated to the ISIM, like phonebook, 'call control', operator preferences, ISIM Application Toolkit, generation of Call-ID, etc.?

In any case, this document can be discussed and serve as a basis for the R5 specification of the ISIM.

3GPP TS xx.xxx V0.0.0 (2001-06)

Technical Specification

3rd Generation Partnership Project; Technical Specification Group Terminals; Characteristics of the ISIM Application (Release 5)



The present document has been developed within the 3rd Generation Partnership Project (3GPP TM) and may be further elaborated for the purposes of 3GPP.

Keywords UMTS, ISIM

3GPP

Postal address

3GPP support office address

650 Route des Lucioles - Sophia Antipolis Valbonne - FRANCE Tel.: +33 4 92 94 42 00 Fax: +33 4 93 65 47 16

Internet

http://www.3gpp.org

Copyright Notification

No part may be reproduced except as authorized by written permission. The copyright and the foregoing restriction extend to reproduction in all media.

© 2001, 3GPP Organizational Partners (ARIB, CWTS, ETSI, T1, TTA,TTC). All rights reserved.

Contents

Forev	word	6
Introd	duction	6
1	Scope	7
2	References	
3	Definitions symbols abbreviations and adding conventions	O
	Definitions, symbols, abbreviations and coding conventions	
3.1 3.2	Definitions	
	Symbols	
3.3 3.4	Abbreviations	
3.4	Coding Conventions	9
4	Contents of the Files.	10
4.1	Contents of the EFs at the MF level	10
4.1.1	EF _{DIR}	10
4.1.2	EF _{ICCID} (ICC Identity)	10
4.1.3	EF _{ARR} (Access Rule Reference)	10
4.2	Contents of files at the ISIM ADF (Application DF) level	10
4.2.1	EF _{IMS-ST} (IMS Service table)	11
4.2.2	EF _{KevsIMS} (Ciphering and Integrity Keys for IP Multimedia System)	11
4.2.3	EF _{IMPI} (IMS PRIVATE IDENTIFIER)	12
4.2.4	EF _{DOMAIN} (SIP DOMAIN URI)	12
4.2.5	EF _{IMPU} (IMS PUBLIC IDENTIFIER OF USER)	12
4.2.51	EF _{START-HFN} (Initialisation values for Hyperframe number)	13
4.2.52	2 EF _{THRESHOLD} (Maximum value of START)	13
4.7	Files of ISIM	14
5	Application protocol	1.4
5.1 5.1.1	ISIM management procedures	
3.1.1 5.1.1.1		
5.1.1.2 5.1.1.2	11	
5.1.1.2 5.1.2	Session termination	
5.1.2 5.1.2.1		
5.1.2.1 5.1.3	ISIM application closure	
5.1.9	UICC presence detection	
5.1.9	ISIM security related procedures	
5.2.1	Authentication algorithms computation	
5.2.1	IMS UserIdentifiers request	
5.2.6	Cipher and Integrity key	
3.2.0		
6	Security features	
6.1	Authentication and key agreement procedure	
6.2	Cryptographic Functions	
6.4	User verification and file access conditions	16
7	ISIM Commands	17
7.1	AUTHENTICATE	
7.1.1	Command description	
7.1.1 7.1.1.1	±	
7.1.1.1 7.1.2	Command parameters and data	
7.1.2 7.2	VoidVoid	
7.2	Status Conditions Returned by the UICC	
7.3 7.3.1	Security management	
7.3.1	Status Words of the Commands	
7.3.2 7.4	VERIFY command	
	1	

8	UICC Characteristics	21
8.1	Voltage classes	21
8.2	File Control Parameters (FCP)	21
8.2.1	Minimum application clock frequency	
Anne	ex A (informative): Tags defined in XX.XXX	22
Anne	ex B (informative): Suggested contents of the EFs at pre-personalization	23
Anne	ex C (normative): List of SFI Values	24
C.1	List of SFI Values at the ISIM ADF Level	2
Anne	ex D (informative): ISIM Application Session Activation / Termination	25
Anne	ex E (informative): Change history	26

Foreword

This Technical Specification (TS) has been produced by the 3rd Generation Partnership Project (3GPP). The contents of the present document are subject to continuing work within the TSG and may change following formal TSG approval. Should the TSG modify the contents of the present document, it will be re-released by the TSG with an identifying change of release date and an increase in version number as follows:

Version x.y.z

where:

- x the first digit:
 - 1 presented to TSG for information;
 - 2 presented to TSG for approval;
 - 3 or greater indicates TSG approved document under change control.
- y the second digit is incremented for all changes of substance, i.e. technical enhancements, corrections, updates, etc.
- z the third digit is incremented when editorial only changes have been incorporated in the document.

Introduction

The present document defines the IM Services Identity Module (ISIM) application. This application resides on the UICC, an IC card specified in 3G TS 31.101 [3]. In particular, 3G TS 31.101 [3] specifies the application independent properties of the UICC/terminal interface such as the physical characteristics and the logical structure.

1 Scope

The present document defines the ISIM application for 3G telecom network operation.

The present document specifies:

- specific command parameters;
- file structures;
- contents of EFs (Elementary Files);
- security functions;
- application protocol to be used on the interface between UICC (ISIM) and ME.

This is to ensure interoperability between an ISIM and an ME independently of the respective manufacturer, card issuer or operator.

The present document does not define any aspects related to the administrative management phase of the ISIM. Any internal technical realisation of either the ISIM or the ME is only specified where these are reflected over the interface. The present document does not specify any of the security algorithms which may be used.

[Editor's note: a better terminology should be used for ME, as the ISIM can be used in either the mobile equipment or any other terminal equipment connecting to the IMS]

2 References

[10]

[11]

The following documents contain provisions which, through reference in this text, constitute provisions of the present document.

- References are either specific (identified by date of publication, edition number, version number, etc.) or non-specific.
- For a specific reference, subsequent revisions do not apply.

Interindustry data elements".

- For a non-specific reference, the latest version applies. In the case of a reference to a 3GPP document (including a GSM document), a non-specific reference implicitly refers to the latest version of that document *in the same Release as the present document*.
- [1] 3GPP TS 21.111: "USIM and IC Card Requirements". [2] 3GPP TS 31.102: " Characteristics of the USIM Application ". 3GPP TS 31.101: "UICC-Terminal Interface, Physical and Logical Characteristics". [3] 3GPP TS 33.102: "3G Security Architecture". [4] [5] 3GPP TS 33.103: "3G Security; Integration Guidelines". [6] ISO/IEC 7816-4 (1995): "Identification cards - Integrated circuit(s) cards with contacts, Part 4: Interindustry commands for interchange". ISO/IEC 7816-5 (1994): "Identification cards - Integrated circuit(s) cards with contacts, [7] Part 5: Numbering system and registration procedure for application identifiers". [8] ITU-T Recommendation T.50: "International Alphabet No. 5". (ISO 646 (1983): "Information processing - ISO 7-bits coded characters set for information interchange"). [9] 3GPP TS 23.003: "Numbering, Addressing and Identification".

Part 9: Additional Interindustry commands and security attributes".

ISO/IEC FCD 7816-9 (1999): "Identification cards - Integrated circuit(s) cards with contacts,

ISO/IEC 7816-6 (1996): "Identification cards -- Integrated circuit(s) cards with contacts -- Part 6:

[12]	3GPP TS 25.101: "UE Radio Transmission and Reception (FDD)"
[13]	TS 23.228: "IP Multimedia (IM) Subsystem – Stage 2".
[14]	TS 33.203: "Access security for IP-based services"
[15]	3GPP TS 24.228: "Signalling flows for the IP multimedia call control based on SIP and SDP"
[16]	IETF 2543bis2: "SIP: Session Initiation Protocol" (ietf-sip-rfc2543bis-02.txt)
[17]	3GPP TS 23.038: "Alphabets and language".
[18]	ISO 639 (1988): "Code for the representation of names of languages".
[19]	3GPP TS 51.011: "Specification of the Subscriber Identity Module – Mobile Equipment (SIM – ME) interface".
[20]	ISO/IEC 8825(1990): "Specification of Basic Encoding Rules for Abstract Syntax Notation One" Second Edition.

3 Definitions, symbols, abbreviations and coding conventions

3.1 **Definitions**

For the purposes of the present document, the following and definition applies. **ADM**: access condition to an EF which is under the control of the authority which creates this file

3.2 Symbols

For the purposes of the present document, the following symbols apply:

II	Concatenation
\oplus	Exclusive or
f1	Message authentication function used to compute MAC
f1*	A message authentication code (MAC) function with the property that no valuable information can
	be inferred from the function values of f1* about those of f1,, f5 and vice versa
f2	Message authentication function used to compute RES and XRES
f3	Key generating function used to compute CK
f4	Key generating function used to compute IK
f5	Key generating function used to compute AK

3.3 **Abbreviations**

For the purposes of the present document, the following abbreviations apply:

3rd Generation Partnership Project 3GPP AAA **Authentication Authorisation Accounting** AC Access Condition **ADF** Application Dedicated File AID Application IDentifier ΑK Anonymity key Authentication and key agreement **AKA** ALW **ALWays AMF** Authentication Management Field Abstract Syntax Notation One ASN.1 AuC **Authentication Centre AUTN** Authentication token

Basic Encoding Rule - TLV

Cipher key CK

BER-TLV

Call State Control Function **CSCF**

DF Dedicated File EF Elementary File
FFS For Further Study
HE Home Environment
HN Home Network

HSS Home Subscriber Server ICC Integrated Circuit Card

ID IDentifier
IK Integrity key
IM IP Multimedia
IMPI IM Private Identity
IMPU IM Public Identity

IMS IP Multimedia Subsystem

IMSI International Mobile Subscriber Identity

ISIM IM Services Identity Module

K ISIM Individual key
KSI Key Set Identifier
LI Language Indication
LSB Least Significant Bit
MAC Message authenticatio

MAC Message authentication code MAC Message Authentication Code

MAC-A MAC used for authentication and key agreement MAC-I MAC used for data integrity of signalling messages

MCC Mobile Country Code
ME Mobile Equipment
MF Master File

MMI Man Machine Interface MSB Most Significant Bit

NEV NEVer

PIN Personal Identification Number

PL Preferred Languages
PS Packet Switched
PS_DO PIN Status Data Object
RAND Random challenge

 $RAND_{MS}$ Random challenge stored in the ISIM

RES User response

RFU Reserved for Future Use

RST Reset

SA Security Association

SDP Session Description Protocol
SE Security Environment
SEG Security Gateway
SFI Short EF Identifier

SGSN Serving GPRS Support Node SGSN Serving GPRS Support Node SIP Session Initiation Protocol

SN Serving Network SQN Sequence number

SRES Signed RESponse calculated by an ISIM

SW Status Word
TLV Tag Length Value
UA User Agent
UAC UA Client
UAS UA Server
UE User Equipment
UICC UMTS IC Card

ISIM Universal Subscriber Identity Module

XRES Expected user RESponse

3.4 Coding Conventions

The following coding conventions apply to the present document.

All lengths are presented in bytes, unless otherwise stated. Each byte is represented by bits b8 to b1, where b8 is the most significant bit (MSB) and b1 is the least significant bit (LSB). In each representation, the leftmost bit is the MSB. The coding of Data Objects in the present document is according to ISO/IEC 7816-6 [3].

XX:

Single quotes indicate hexadecimal values. Valid elements for hexadecimal values are the numbers '0' to '9' and 'A' to 'F'.

Contents of the Files 4

This clause specifies the EFs for the 3G session defining access conditions, data items and coding. A data item is a part of an EF which represents a complete logical entity, e.g. the alpha tag in an EF_{ADN} record.

EFs or data items having an unassigned value, or, which during the 3G session, are cleared by the ME, shall have their bytes set to 'FF'. After the administrative phase all data items shall have a defined value or have their bytes set to 'FF'. If a data item is 'deleted' during a 3G session by the allocation of a value specified in another 3G TS, then this value shall be used and the data item is not unassigned.

EFs are mandatory (M) or optional (O). The file size of an optional EF may be zero. All implemented EFs with a file size greater than zero shall contain all mandatory data items. Optional data items may either be filled with 'F', or, if located at the end of an EF, need not exist.

When the coding is according to ITU-T Recommendation T.50 [8], bit 8 of every byte shall be set to 0.

For an overview containing all files see figures 4.1 and 4.2.

4.1 Contents of the EFs at the MF level

There are four EFs at the Master File (MF) level. These EFs are specified in 3G TS 31.101 [3].

4.1.1 **EFDIR**

This EF contains the Application Identifier (AID) and the Application Label as mandatory elements.

The ISIM application can only be selected by means of the AID selection. The EF_{DIR} entry shall not contain a path object for application selection.

It is recommended that the application label does not contain more than 32 bytes.

Contents:

according to 3G TS 31.101 [3].

Coding:

according to 3G TS 31.101 [3].

4.1.2 EF_{ICCID} (ICC Identity)

This EF provides a unique identification number for the ICC.

Contents:

according to 3G TS 31.101 [3].

Coding:

according to 3G TS 31.101 [3].

EF_{ARR} (Access Rule Reference)

This EF contains the access rules for access to the EFs under the master file including this EF. This file is mandatory for the ISIM application.

Contents:

according to 3G TS 31.101 [3].

Coding:

according to 3G TS 31.101 [3].

Contents of files at the ISIM ADF (Application DF) level 4.2

The EFs in the ISIM ADF contain service and network related information and are required for UE to operate in an IP Multimedia Subsystem.

4.2.1 EF_{IMS-ST} (IMS Service table)

This EF indicates which IMS services are available. If a service is not indicated as available in the USIM, the ME shall not select this service.

Identif	ier: 'xxxx'	Str	ucture: transparent		Conditional (see Note)
File	size: X bytes, X	1	Update a	ctivity	r: low
Access Condit READ UPDA DEAC ACTIV	TE TIVATE	PIN ADM ADM ADM			
Bytes		Descriptio	n N	Λ/O	Length
1	Services n°1 to	nº8		М	1 byte
2	Services n°9 to	n°16		0	1 byte
etc.					
X	Services (8X-7)	to (8X)		0	1 byte
NOTE: This fi	le is mandatory if	and only if I	OF _{IMS} is present.		

-Services

Contents: Service n°1: SIP domain URI

Coding:

the coding rules of the USIM Service Table apply to this table.

4.2.2 EF_{KeysIMS} (Ciphering and Integrity Keys for IP Multimedia System)

This EF contains the ciphering key CKIMS, the integrity key IKIMS and the key set identifier KSIIMS for the IP Multimedia Subsystem.

Identifi	er: 'xxxx'	Str	ucture: transparent		Mandatory
	SFI: 'yy'				
Fi	ile size: 33 bytes		Update	activity	: high
Access Condit READ UPDA ⁻ DEAC ⁻ ACTIV	ΓΕ ΓΙVATE	PIN PIN ADM ADM			
Bytes		Descriptio	n	M/O	Length
1	Key set identifier KSIIMS			М	1 byte
2 to 17	Ciphering key CKIMS			М	16 bytes
18 to 33	Integrity key IKI	Integrity key IKIMS			16 bytes

- Key Set Identifier KSIIMS.

Coding:



Ciphering key CKIMS.

Coding:

- the least significant bit of CKIMS is the least significant bit of the 17th byte. The most significant bit of CKIMS is the most significant bit of the 2nd byte.
- Integrity key IKIMS.

Coding:

- the least significant bit of IKIMS is the least significant bit of the 33rd byte. The most significant bit of IKIMS is the most significant bit of the 18th byte.

4.2.3 EF_{IMPI} (IMS PRIVATE IDENTIFIER)

This EF contains the private SIP Identity (SIP URI) of the user.

Identifier: 'xxx	xx'	Str	ucture: transparent		Conditional (see Note)
	SFI: 'yy'				
F	ile size: X bytes		Update	e activity	: low
Access Conditions: READ PIN UPDATE ADM DEACTIVATE ADM ACTIVATE ADM					
Bytes		Descriptio	n	M/O	Length
1 to X	URI N			М	X bytes
NOTE: This file is mandatory if and only if DF_{IMS} is present.					

- URI

Contents:

- Private SIP URI of the user.

Coding:

according to RFC 2543 [16]. Unused bytes shall be set to 'FF'.

4.2.4 EF_{DOMAIN} (SIP DOMAIN URI)

This EF contains the SIP entry point in the home operator's network, if different from the host part of the private SIP URI of the user from file EF_{IMPI} .

Identifier: 'xxx	xx'	Structure: transparent			Optional
	SFI: 'yy'				
F	ile size: X bytes		Update	activity	: low
Access Condit READ UPDAT DEACT ACTIVA	ΓΕ ΓΙVATE	PIN ADM ADM ADM			
Bytes		Descriptio	n	M/O	Length
1 to X	URI			М	X bytes

- URI

Contents:

- Request-URI.

Coding:

- according to RFC 2543 [16] . Unused bytes shall be set to 'FF'.

4.2.5 EF_{IMPU} (IMS PUBLIC IDENTIFIER OF USER)

This EF contains one or more public SIP Identities (SIP URI) of the user.

Identifier: 'xxxx'	Structure: linear fixed	Conditional
		(see note)

	SFI: 'yy'				
Rec	ord length: X bytes		Update	activity	: low
Access Condit READ UPDAT DEACT	ΓΕ ΓΙVATE	PIN PIN/A (fixed ADM ADM	ADM I during administrative	manag	ement)
Bytes	De	escriptio	n	M/O	Length
1 to X	URI			М	X bytes
NOTE: This fil	NOTE: This file is mandatory if and only if DF _{IMS} is present.				

- URI

Contents:

- SIP URI by which other parties know the subscriber.

Coding:

- according to RFC 2543 [16]. Unused bytes shall be set to 'FF'.

4.2.51 EF_{START-HFN} (Initialisation values for Hyperframe number)

This EF contains the values of $START_{IMS}$ and $START_{IMS}$ of the bearers that were protected by the keys in $EF_{KEYSIMS}$ at release of the last IMS session. These values are used to control the lifetime of the keys (see 3G TS 33.102 [3]).

<u>Identifie</u>	er: 'XXXX'	Structure: transparent			<u>Mandatory</u>
	SFI: 'yy'				
<u> </u>	ile size: 3 bytes		<u>Update</u>	activity	: high
Access Condit READ UPDAT DEACT ACTIVA	ΓΕ ΓΙVATE	PIN PIN ADM ADM			
<u>Bytes</u>		Description	<u>n</u>	M/O	<u>Length</u>
<u>1 to 3</u>	<u>START_{IMS}</u>			<u>M</u>	3 bytes

- START_{IMS}

<u>Contents:</u> <u>Initialisation value for Hyperframe number – IMS domain.</u>

Coding: The LSB of START_{IMS} is stored in bit 1 of byte 3. Unused nibbles are set to 'F'.

4.2.52 EF_{THRESHOLD} (Maximum value of START)

This EF contains the maximum value of START_{IMS}. This value is used to control the lifetime of the keys (see 3G TS 33.102 [3]).

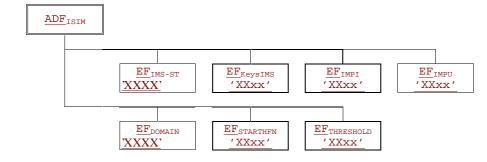
<u>Identifie</u>	er: 'XXXX'	Structure: transparent			<u>Mandatory</u>
	SFI: 'yy'				
<u>F</u>	ile size: 3 bytes		<u>Update</u>	activity	<u>r: low</u>
Access Conditions: READ UPDATE DEACTIVATE ACTIVATE		PIN ADM ADM ADM			
<u>Bytes</u>	Bytes Description		<u>n</u>	M/O	<u>Length</u>
1 to 3 Maximum value of START ₁			<u>i</u>	<u>M</u>	3 bytes

- Maximum value of START_{IMS}.

Coding: As for EF_{START-IMS}.

4.7 Files of ISIM

This subclause contains a figure depicting the file structure of the ADF_{ISIM} . ADF_{ISIM} shall be selected using the AID and information in EF_{DIR} .



_Figure 4.2: File identifiers and directory structures of ISIM

5 Application protocol

When involved in 3G administrative management operations, the ISIM interfaces with appropriate equipment. These operations are outside the scope of this standard.

When involved in 3G network operations the ISIM interfaces with an ME with which messages are exchanged. A message can be a command or a response.

[Editor's note: a better terminology should be used for ME, as the ISIM can be used in either the mobile equipment or any other terminal equipment connecting to the IMS]

- An ISIM Application command/response pair is a sequence consisting of a command and the associated response.
- An ISIM Application procedure consists of one or more ISIM Application command/response pairs which are used to perform all or part of an application-oriented task. A procedure shall be considered as a whole, that is to say that the corresponding task is achieved if and only if the procedure is completed. The ME shall ensure that, when operated according to the manufacturer's manual, any unspecified interruption of the sequence of command/response pairs which realise the procedure, leads to the abortion of the procedure itself.
- An IMS session of the ISIM in the IMS application is the interval of time starting at the completion of the ISIM initialisation procedure and ending either with the start of the 3G session termination procedure, or at the first instant the link between the UICC and the ME is interrupted.

During the 3G network operation phase, the ME plays the role of the master and the ISIM plays the role of the slave. The ISIM shall execute all 3G commands or procedures in such a way as not to jeopardise, or cause suspension, of service provisioning to the user. This could occur if, for example, execution of the AUTHENTICATE is delayed in such a way which would result in the network denying or suspending service to the user.

The procedures listed in subclause "ISIM management procedures" are required for execution of the procedures in the subsequent subclauses "ISIM security related procedures" and "Subscription related procedures". The procedures listed in subclauses "ISIM security related procedures" are mandatory. The procedures listed in "Subscription related procedures" are only executable if the associated services, which are optional, are provided in the ISIM. However, if the procedures are implemented, it shall be in accordance with subclause "Subscription related procedures".

5.1 ISIM management procedures

5.1.1 Initialisation

5.1.1.1 ISIM application selection

After UICC activation (see 3G TS 31.101 [3]), the ME selects a USIM application. If no EF_{DIR} file is found or no USIM applications are listed in the EF_{DIR} file, the ME then tries to select the GSM application as specified in TS 51.011 [19].

If neither USIM nor GSM application is present on the UICC, or only after having selected either one, the ME shall select an ISIM application, if an ISIM application is listed in the EF_{DIR} file.

After a successful ISIM application selection, the selected ISIM (AID) is stored on the UICC. This application is referred to as the last selected application. The last selected application shall be available on the UICC after a deactivation followed by an activation of the UICC.

If an ISIM application is selected using partial DF name, the partial DF name supplied in the command shall uniquely identify an ISIM application. Furthermore if an ISIM application is selected using a partial DF name as specified in 3G TS 31.101 [3] indicating in the SELECT command the last occurrence the UICC shall select the ISIM application stored as the last application. If, in the SELECT command, the options first, next/previous are indicated, they have no meaning if an application has not been previously selected in the same session and shall return an appropriate error code.

5.1.1.2 ISIM initialisation

The ME runs the user verification procedure. If the procedure is not performed successfully, the ISIM initialisation stops.

The ME performs the administrative information request.

If all these procedures have been performed successfully then an IMS session can start. In all other cases IMS session shall not start.

Afterwards, the ME runs the following procedures if the ME supports the related feature:

- Cipher key and integrity key request for CS- and/or PS-mode.
- Depending on the further services that are supported by both the ME and the ISIM the corresponding EFs have to be read.

After the ISIM initialisation has been completed successfully, the ME is ready for an IMS session and shall indicate this to the ISIM by sending a particular STATUS command.

5.1.2 Session termination

5.1.2.1 IMS session termination

NOTE 1: This procedure is not to be confused with the deactivation procedure in 3G TS 31.101 [3].

The 3G session is terminated by the ME as follows.

The ME shall indicate to the ISIM by sending a particular STATUS command that the termination procedure is starting. The ME then runs all the procedures which are necessary to transfer the following subscriber related information to the ISIM:

- Cipher Key and Integrity Key update.

Finally, the ME deletes all these subscriber related information elements from its memory.

NOTE 2: If the ME has already updated any of the subscriber related information during the IMS session, and the value has not changed until IMS session termination, the ME may omit the respective update procedure.

To actually terminate the session, the ME shall then use one of the mechanisms described in 3G TS 31.101 [3].

5.1.3 ISIM application closure

After termination of the IMS session as defined in 5.1.2 the ISIM application may be closed by closing the logical channels that are used to communicate with this particular ISIM application.

5.1.9 UICC presence detection

The ME checks for the presence of the UICC according to 3G TS 31.101 [3].

5.2 ISIM security related procedures

5.2.1 Authentication algorithms computation

The ME selects an ISIM application and uses the AUTHENTICATE command (see 7.1.1). The response is sent to the ME (in case of the T=0 protocol when requested by a subsequent GET RESPONSE command).

After a Successful AUTHENTICATE command, the ME shall perform Cipher and Integrity key update procedure.

5.2.2 IMS UserIdentifiers request

The ME performs the reading procedure with EF_{IMPI} , EF_{IMPU} and the EF_{IMS-ST} . Depending if Service n°1 is present, the ME continues the readin procedure with EF_{DOMAIN} .

5.2.6 Cipher and Integrity key

Request: The ME performs the reading procedure with $EF_{KevsIMS}$.

Update: The ME performs the updating procedure with $EF_{KevsIMS}$.

6 Security features

The security aspects of IMS are specified in 3G TS 33.203 [14]. This clause gives information related to security features supported by the ISIM to enable the following:

- authentication of the ISIM to the network;
- authentication of the network to the ISIM;
- authentication of the user to the ISIM;

6.1 Authentication and key agreement procedure

This subclause gives an overview of the authentication mechanism and cipher and integrity key generation which are invoked by the network. For the specification of the corresponding procedures across the ISIM/ME interface see clause 5

The mechanism achieves mutual authentication by the user and the network showing knowledge of a secret key K which is shared between and available only to the ISIM and the HSS in the user's HN. In addition, the ISIM and the HN keep track of counters SQN_{ISIM} and SQN_{HSS} respectively to support network authentication. SQN_{HSS} is a counter in the HSS, individual for each user and SQN_{ISIM} denotes the highest sequence number the ISIM has ever accepted. When the SN/P-CSCSF initiates an authentication and key agreement, it selects the next authentication vector and sends the parameters RAND and AUTN (authentication token) to the user. Each authentication token consists of the following components: a sequence number SQN, an Authentication Management Field (AMF) and a message authentication code MAC over the RAND, SQN and SQN

The ISIM checks whether AUTN can be accepted and, if so, produces a response RES which is sent back to the SN/ P-CSCSF. The SN/ P-CSCSF compares the received RES with XRES. If they match the SN/ P-CSCSF considers the authentication and key agreement exchange to be successfully completed. The ISIM also computes CK and IK. The established keys CK and IK will be used by the ME to perform ciphering and integrity functions.

A permanent secret key K is used in this procedure. This key K has a length of 128 bits and is stored within the ISIM

A permanent secret key K is used in this procedure. This key K has a length of 128 bits and is stored within the ISIM for use in the algorithms described below. Also more than one secret key K can be stored in the ISIM. The active key to be used by the algorithms is signalled within the AMF field in the AUTN.

6.2 Cryptographic Functions

The names and parameters of the cryptographic functions supported by the ISIM are defined in 3G TS 33.102 [4]. These are:

- f1: a message authentication function for network authentication used to compute XMAC;
- f1*: a message authentication function for support to re-synchronisation with the property that no valuable information can be inferred from the function values of f1* about those of f1, ..., f5, f5* and vice versa;
- f2: a message authentication function for user authentication used to compute SRES;
- f3: a key generating function to compute the cipher key CK;
- f4: a key generating function to compute the integrity key IK;
- f5: a key generating function to compute the anonymity key AK (optional);
- f5*: a key generating function to compute AK in re-synchronisation procedures with the property that no valuable information can be inferred from the function values of f5* about those of f1, f1*, f2, ..., f5 and vice versa.

These cryptographic functions may exist either discretely or combined within the ISIM.

6.4 User verification and file access conditions

The ISIM application uses 2 PINs for user verification, PIN and PIN2. PIN2 is used only in the ADF. The PIN and PIN2 are mapped into key references as defined in 3G TS 31.101 [3]. Each key reference is associated with a usage qualifier as defined in ISO/IEC7816-9 [10]. The PIN status indicated in the PS_DO, which is part of the FCP response when an ADF/DF is selected. The coding of the PS_DO is defined in 3G TS 31.101 [3]. PIN and PIN2 are coded on 8 bytes. Only (decimal) digits (0-9) shall be used, coded in CCITT T.50 [8] with bit 8 set to zero. The minimum number of digits is 4. If the number of digits presented by the user is less than 8 then the ME shall pad the presented PIN with FF' before sending it to the ISIM.

The coding of the UNBLOCK PINs is identical to the coding of the PINs. However, the number of (decimal) digits is always 8.

The security architecture as defined in 3G TS 31.101 [3] applies to the ISIM application with the following definitions and additions.

- The ISIM application shall use key reference '01' as PIN and key reference '81' as PIN2. For access to DFTelecom the PIN shall be verified. Access with PIN2 is limited to the ISIM application.
- The only valid usage qualifier is '08' which means user authentication knowledge based (PIN) as defined in ISO/IEC 7816-9 [10]. The terminal shall support the multi-application capabilities as defined in 31.101 [3].
- Every file in the ISIM application shall have a reference to an access rule stored in EF_{ARR}.
- A multi-application capability UICC (from the security context point of view) shall support the referenced format using SEID as defined in 3G TS 31.101 [3].
- A multi-application capability UICC (from the security context point of view) shall support the replacement of an ISIM application PIN with the Universal PIN, key reference '01', as defined in 3G TS 31.101 [3]. Only the Universal PIN is allowed as a replacement.
- A terminal shall support the use of level 1 and level 2 user verification requirements as defined in 3G TS 31.101 [3].
- A terminal shall support the replacement of an ISIM application PIN with the Universal PIN, key reference '01', as defined in 3G TS 31.101 [3].
- A terminal shall support the security attributes defined using tag's '8C', 'AB' and '8B' as defined in 3G TS 31.101 [3]. In addition both the referencing methods indicated by tag '8B' shall be supported as defined in 3G TS 31.101 [3].

Disabling of PIN2 is allowed. This is, however, not the case if PIN2 is mapped to the CHV2 of a GSM application.

The access rule is referenced in the FCP using tag '8B'. The TLV object contains the file ID (the file ID of EF_{ARR}) and record number, or file ID (the file ID of EF_{ARR}), SEID and record number, pointer to the record in EF_{ARR} where the access rule is stored. Each SEID refers to a record number in EF_{ARR} . EFs having the same access rule use the same record reference in EF_{ARR} . For a example EF_{ARR} , see 3G TS 31.101 [3].

7 ISIM Commands

7.1 AUTHENTICATE

7.1.1 Command description

The function is used during the procedure for authenticating the ISIM to its HN and vice versa. In addition, a cipher key and an integrity key are calculated. For the execution of the command the ISIM uses the subscriber authentication key K, which is stored in the ISIM.

The function is related to a particular ISIM and shall not be executable unless the ISIM application has been selected and activated, and the current directory is the ISIM ADF or any subdirectory under this ADF and a successful PIN verification procedure has been performed (see clause 5).

The function shall be used in the IMS context:

- a 3G security context_context, when 3G-IMS authentication vectors (RAND, CK, IK, AUTN) are available:
- Either, the IMS client is connected to the IMS via a 3G network-(i.e. the UE is located in the UTRAN), or-via any other means (PSTN, WLAN...) supporting the connection to the IMS.in a GSM radio access network which is connected to a 3G or 3G capable VLR/SGSN), or

7.1.1.1 3G security context

The ISIM first computes the anonymity key $AK = f5_K$ (RAND) and retrieves the sequence number $SQN = (SQN \oplus AK) \oplus AK$.

Then the ISIM computes XMAC = $f1_K$ (SQN || RAND || AMF) and compares this with the MAC which is included in AUTN. If they are different, the ISIM abandons the function.

Next the ISIM verifies that the received sequence number SQN is previously unused. If it is unused and its value is lower than SQN_{MS} , it shall still be accepted if it is among the last 32 sequence numbers generated. A possible verification method is described in TS 33.102 [4].

NOTE: This implies that the ISIM has to keep a list of the last used sequence numbers and the length of the list is at least 32 entries.

If the ISIM detects the sequence numbers to be invalid, this is considered as a synchronisation failure and the ISIM abandons the function. In this case the command response is AUTS, where:

 $AUTS = Conc(SQN_{MS}) \parallel MACS;$

 $Conc(SQN_{MS}) = SQN_{MS} \oplus f5*_{K}(RAND)$ is the concealed value of the counter SQN_{MS} in the ISIM; and.

 $MACS = f1 *_{K}(SQN_{MS} // RAND // AMF)$ where:

RAND is the random value received in the current user authentication request;

the AMF assumes a dummy value of all zeroes so that it does not need to be transmitted in clear in the resynchronisation message.

If the sequence number is considered in the correct range, the ISIM computes RES = $f2_K$ (RAND), the cipher key $CK = f3_K$ (RAND) and the integrity key $IK = f4_K$ (RAND) and includes these in the command response. Note that if this is more efficient, RES, CK and IK could also be computed earlier at any time after receiving RAND.

The use of AMF is HN specific and while processing the command, the content of the AMF has to be interpreted in the appropriate manner. The AMF may e.g. be used for support of multiple algorithms or keys or for changing the size of lists, see 3G TS 33.102 [4].

7.1.2 Command parameters and data

Code	Value
CLA	As specified in 3G TS 31.101
INS	'88'
P1	'00'
P2	See table below
Lc	See below
Data	See below
Le	'00', or maximum length of data expected in
	response

Parameter P2 specifies the authentication context as follows:

Coding of the reference control P2

Coding b8-b1	Meaning
'1'	Specific reference data (e.g. DF specific/application dependant key)
′ -XXXXXX <mark>-</mark> <u>x</u> ′	'000000 <u>0</u> '

All other codings are RFU.

Command parameters/data:

Byte(s)	Description	Length
1	Length of RAND (L1)	1
2 to (L1+1)	RAND	L1
(L1+2)	Length of AUTN (L2)	1
(L1+3) to (L1+L2+2)	AUTN	L2

The coding of AUTN is described in 3G TS 33.102 [4]. The most significant bit of RAND is coded on bit 8 of byte 2. The most significant bit of AUTN is coded on bit 8 of byte (L1+3).

Response parameters/data, case 1, , command successful:

Byte(s)	Description	Length
1	"Successful 3G authentication" tag = 'DB'	1
2	Length of RES (L3)	1
3 to (L3+2)	RES	L3
(L3+3)	Length of CK (L4)	1
(L3+4) to (L3+L4+3)	CK	L4
(L3+L4+4)	Length of IK (L5)	1
(L3+L4+5) to (L3+L4+L5+4)	IK	L5

The most significant bit of RES is coded on bit 8 of byte 3. The most significant bit of CK is coded on bit 8 of byte (L3+4). The most significant bit of IK is coded on bit 8 of byte (L3+L4+5).

Response parameters/data, case 2, , synchronization failure:

Byte(s)	Description	Length
1	"Synchronisation failure" tag = 'DC'	1
2	Length of AUTS (L1)	1
3 to (L1+2)	AUTS	L1

The coding of AUTS is described in 3G TS 33.102 [4]. The most significant bit of AUTS is coded on bit 8 of byte 3.

7.2 Void

7.3 Status Conditions Returned by the UICC

Status of the card after processing of the command is coded in the status bytes SW1 and SW2. This subclause specifies coding of the status bytes in the following tables.

7.3.1 Security management

SW1	SW2	Error description
'98'	'62'	- Authentication error, incorrect MAC

7.3.2 Status Words of the Commands

The following table shows for each command the possible status conditions returned (marked by an asterisk *).

Commands and status words

Status Words	AUTHENTICATE
90 00	*
91 XX	*
93 00	
98 50	
98 62	*
98 64	*
62 00	*
62 81	
62 82	
62 83	
63 CX	
64 00	*
65 00	*
65 81	*
67 00	*
67 XX – (see note)	*
68 00	*
68 81	*
68 82	*
69 81	
69 82	*
69 83	
69 84	*
69 85	*
69 86	
6A 80	
6A 81	*
6A 82	
6A 83	
6A 86	*
6A 87	
6A 88	*
6B 00	*
6E 00	*
6F 00	*
6F XX – (see note)	*
NOTE: Except SW2	2 =

7.4 VERIFY command

The VERIFY command is used to verify the user as defined in 3G TS 31.101 [3]. For the ISIM application during a 3G session the parameter P2 is restricted to the following values.

- '01' indicating verification of the PIN;
- '81' indicating verification of PIN2.

NOTE For administrative purposes any level 5 or level 6 value as specified in 3G TS 31.101 [3] may be used.

After 3 unsuccessful verification attempts, not necessarily in the same session the PINs blocked. The blocked status is indicated in the response to the VERIFY command (0 attempts left) see 3G TS 31.101 [3].

8 UICC Characteristics

8.1 Voltage classes

A UICC holding an ISIM application shall support at least two consecutive voltage classes as defined in 3G TS 31.101 [3], e.g. AB or BC. If the UICC supports more than two classes, they shall all be consecutive, e.g. ABC.

8.2 File Control Parameters (FCP)

This subclause defines the contents of the data objects which are part of the FCP information where there is a difference compared to the values as specified in 3G TS 31.101 [3]. This section also specifies values for data objects in the FCP information where there is no exact value given in TS 31.101 [3] and there is a need for such from the ISIM application point of view.

8.2.1 Minimum application clock frequency

This data object is indicated by tag '82' in the proprietary constructed data object in the FCP information, identified by tag 'A5', as defined in 3G TS 31.101 [3]. This data object specifies the minimum clock frequency to be provided by the terminal during the ISIM session. The value indicated in this data object shall not exceed 3 MHz, corresponding to '1E'. The terminal shall use a clock frequency between the value specified by this data object and the maximum clock frequency for the UICC as defined in 3G TS 31.101 [3]. If this data object is not present in the FCP response or the value is 'FF' then the terminal shall assume that the minimum clock frequency is 1 MHz.

Annex A (informative): Tags defined in XX.XXX

Tag	Name of Data Element	Usage
'DB'	Successful 3G authentication	Response to AUTHENTICATE
'DC'	Synchronisation failure	Response to AUTHENTICATE

NOTE: the value 'FF' is an invalid tag value. For ASN.1 tag assignment rules see ISO/IEC 8825 [20]

Annex B (informative): Suggested contents of the EFs at pre-personalization

If EFs have an unassigned value, it may not be clear from the main text what this value should be. This annex suggests values in these cases.

draes in these cases.		
File Identification	Description	Value
'XXXX'	Ciphering and integrity keys for packet switched domain	'07FFFF'
'XXXX'	SIP Domain URI	'00FFFF'
'XXXX'	SIP Private Identifier	'00FFFF'
'XXXX'	SIP Public Identifier	'00FFFF'

Annex C (normative): List of SFI Values

This annex lists SFI values assigned in this specification.

C.1 List of SFI Values at the ISIM ADF Level

File Identification	SFI	Description		
'XXXX'	'yy'	Cyphering and Integrity keys for IMS		
'XXXX'	'yy'	IS Service table		
'XXXX'	'yy'	P Domain URI		
'XXXX'	'yy'	SIP Private Identifier		
'XXXX'	'VV'	SIP Public Identifier		

All other SFI values are reserved for future use.

Annex D (informative): ISIM Application Session Activation / Termination

The purpose of this annex is to illustrate the different Application Session procedures.

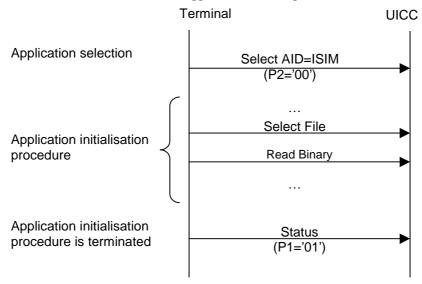


Figure I.1 ISIM Application Session Activation procedure

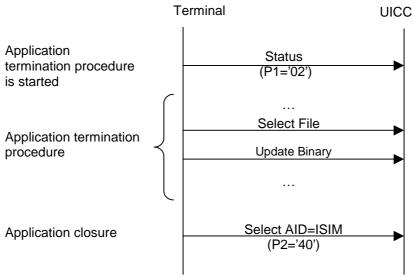


Figure I.2 ISIM Application Session Termination procedure

Annex E (informative): Change history

The table below indicates all CRs that have been incorporated into the present document since it was initially approved.

	Change history								
Date	TSG #	TSG Doc.	CR	Rev	Cat	Subject/Comment		Old	New

3GPP TSG SA WG3 Security — S3#20

S3-010584

27 - 30 November, 2001

Sophia Antipolis, France

From: Jeremy Norris (Vodafone Ltd) USIM rapporteur

Subject: T3 ISIM working assumptions

T3 has made the attached document on the its working assumptions on the subscription for the IMS subscription.



3GPP-T WG3: IMS working assumptions

Rapporteur: Jeremy M Norris

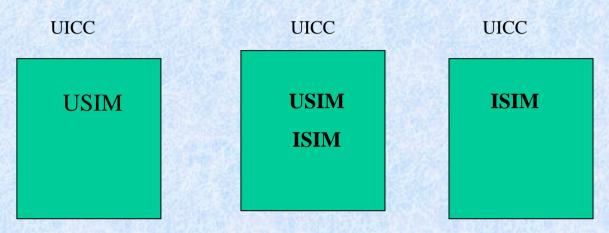
AIM:

The aim of this presentation is to describe T3's working assumptions when designing the subscriber identity module for support of IMS.

This information is based on the input received from S3, S1 and S2 on the subject.

The aim of this document is to present T3's assumptions to the respective workgroups so a common understanding exists, and to ensure all the requirements are taken into account.

UICC Architecture Alternatives



- •Use case 1a R'99 USIM No IMS data stored on the card. All IMS information is derived by the terminal from existing information stored on the card. IMS security parameters obtained with existing R'99 AKA sequence.
- •Use case 1b R'5 USIM IMS data stored on the card. IMS security parameters obtained with existing R'99 AKA sequence.
- •Use case 2 USIM+ISIM All IMS subscription is held in the ISIM application. Data can be shared between applications, but this is up to the operator to specify.
- •Use case 3 ISIM only For IMS only providers. As a result there is no need for them to provision the USIM.

Use case 1a: R'99 USIM

AIM: To allow existing 3G cards to be reused. Avoids different card types in the supply chain.

Advantages:

- USIM cards can be used for access to IMS without re-issuing the cards. Easier for the terminal manufacturers to provide support for IMS for initial releases of IMS capable terminals.
- Time to market reduced due to reduced cost and minimising of the changes to the network.
- Avoids IOT problems caused by "ISIMs" having to be rolled out long before IMS capable terminals are available.

Disadvantages

- Subscription not logically separate.

- Lifetime of the integrity/ciphering keys for the IMS subscription i.e the hyper-frame number is used in 3G what will be used in IMS to control the lifetime of the keys?
- Interleaving of the Sequence numbers.
- Formulation of the private identity and home domain name from the IMSI. Formulation of the public identity from the MSISDN

Use case 1b: Release 5 USIM

AIM: Minimise existing changes to tested/debugged USIMs. Avoid shortage of logical channels on terminal to card interface.

Advantages:

- USIM cards can be used for access to IMS without re-issuing the cards. Easier for the terminal manufacturers to provide support for IMS for initial releases of IMS capable terminals.
- Time to market reduced due to reduced cost and minimising of the changes to the network.
- Private identity, home domain name and public identity stored on USIM.

Disadvantages

- subscription not logically separate.

- Lifetime of the integrity/ciphering keys for the IMS subscription (as case 1a)
- Interleaving of the Sequence numbers.
- New IMS fields on USIM might be provided by OTA.

Use case 2: UICC with USIM and ISIM

AIM: New cards with revised AuC and HLR.

Advantages:

- Logically separate subscription.
- No reliance on the mobile to store the information meaning the data is interchangeable due to the UICC being removable. All subscription related information stored on the card and no need to derive the information from the USIM subscription.

Disadvantages:

- Use of a logical channel and use of a resource whilst the subscription is active.
- Additional memory usage of the card. This may be an issue for an operator who already has multiple applications on the card.
- ISIM application [cannot] be reliably provided by OTA.

- Lifetime of the integrity/ciphering keys for the IMS subscription (as case 1)
- The terminal will need to start the card's IMS application even if there is no IMS service available.
- Authentication algorithm parameters and sequence numbers might be shared.

Use case 3: ISIM only

Aim: Separate subscription from the RAT? E.g. connection to a wireless LAN.

Advantages:

- Logically separate subscription.
- Independent of the RAT bearer.
- Disadvantages:
- Subscription for RAT held elsewhere.
- Dual slot terminals may be required, as the bearer subscription may be held elsewhere.
- Customer confusion (e.g. how can a user tell the difference between an UICC holding an ISIM application and an UICC holding an USIM application?).

- Lifetime of the integrity/ciphering keys for the IMS subscription (as case 1)
- Can the IMS architecture support ISIM and USIM from different HSSs/PLMNs (e.g. in different countries?).

3GPP WG3 T3 specifications

Proposed WI output.

- ISIM specification TR 3X.XXX, much like TR 31.900 "SIM/USIM Internal and External Interworking Aspects".
- Inter-working document for subscription for IMS access.
 - Consideration of dual application card holding an ISIM and USIM with respect to authentication parameter sharing.
 - Consideration of a R'99 subscription holding an USIM application.