3G TS 25.222 version 3.0.0

3GPP TSG RAN WG1 Meeting #9DocumentR1-99J28Dresden, Germany, 30 Nov - 3 Dec 1999e.g. for 3GPP use the format TP-9 or for SMG, use the format P-9 or for SMG, use the format P-9								P-99xxx			
			CHAN	IGE R	EQU	JEST				file at the bottom of t to fill in this form co	
			25	.222	CR	008r	ev1	Current	t Versi	on: <u>3.0.0</u>	
GSM (AA.BB) or	3G (/	AA.BBB) specific	ation number 1			↑ (CR number a	as allocated	by MCC	support team	
For submissio	l mee			for app for inforn	nation	X	form is quait		strate -strate	- ·	nly)
Proposed cha (at least one should b	nge	e affects:	(U)SI		ME		UTRAN		X	Core Network	
Source:		Siemens							Date:	1999-11-25	
Subject:		TFCI codin	g in TDD								
Work item:											
Category: (only one category shall be marked with an X)	F A B C D	Correction Correspond Addition of Functional Editorial m	feature modificati	on of fea		rlier relea		K Rele	ease:	Phase 2 Release 96 Release 97 Release 98 Release 99 Release 00	X
<u>Reason for</u> <u>change:</u>											
Clauses affect	ed:	<mark>4.2.13</mark>	<mark>, 4.3.1, 4.</mark> 3	8 <mark>.1.1, 4.3</mark>	.1.2						
Other specs affected:	C M B	Other 3G col Other GSM of specificat IS test species SS test species O&M specific	core tions cifications ecifications		 	 List of List of List of List of List of List of 	f CRs: f CRs: f CRs:				
<u>Other</u> comments:	C	ue to a limi	tation of N	IS-Word	the orig	inal 4.3	.1-1 can	not be d	eleted	in markup mo	de.

4.2.13 Transport format detection

Transport format detection can be performed both with and without Transport Format Combination Indicator (TFCI). If a TFCI is transmitted, the receiver detects the transport format combination from the TFCI. When no TFCI is transmitted, so called blind transport format detection <u>may beis</u> used, i.e. the receiver side uses the possible transport format combinations as a priori information.

4.2.13.1 Blind transport format detection

Blind transport format detection may be performed in the receiver by trying all possible combinations of the transport format.

4.2.13.2 Explicit transport format detection based on TFCI

4.2.13.2.1 Transport Format Combination Indicator (TFCI)

The Transport Format Combination Indicator (TFCI) informs the receiver of the transport format combination of the CCTrCHs. As soon as the TFCI is detected, the transport format combination, and hence the individual transport channels' transport formats are known, and decoding of the transport channels can be performed.

4.3 Coding for layer 1 control

4.3.1 Coding of transport format combination indicator (TFCI)

The number of TFCI bits is variable and is set at the beginning of the call via higher layer signalling. Encoding of the TFCI bits depends on the number of them. If there are 6-10 bits of TFCI the channel encoding is done as described in section 4.3.1.1. Also specific coding of less than 6 bits is possible as explained in section 4.3.1.2.3.- For improved TFCI detection reliability repetition is used to increase the number of TFCI bits. Additionally, with any TFCI coding scheme it is assumed that in the receiver <u>C</u>eombining of two successive TFCI words <u>shallwill</u> be performed if the shortest transmission time interval of any <u>constituent</u> TrCH is at least 20 ms.

4.3.1.1 Default TFCI wordCoding of long TFCI lengths

The TFCI bits are encoded using a (32, 10) sub-code of the second order Reed-Muller code. The coding procedure is as shown in figure 4.3.3.1-1.

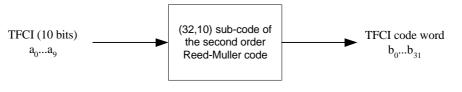


Figure 4.3.3.1-1: Channel coding of TFCI bits

TFCI is encoded by the (32,10) sub-code of second order Reed-Muller code. The code words of the (32,10) sub-code of second order Reed-Muller code are linear combination of some among 10 basis sequences: all 1's, 5 OVSF codes ($C_{s}(1), C_{s}(2), C_{s}(4), C_{s}(8), C_{s}(16)$), and 4 masks (Mask1, Mask2, Mask3, Mask4). The <u>basis4 mask</u> sequences are as follows in table 4.3.1-1.

<u>i</u>	<u>M_{i,0}</u>	<u>M_{i,1}</u>	<u>M_{I,2}</u>	<u>M_{i,2}</u>	<u>M_{i,4}</u>	<u>M_{i,5}</u>	<u>M_{i,6}</u>	<u>M_{i,7}</u>	<u>M_{i,8}</u>	<u>M_{i,9}</u>
<u>0</u>	<u>1</u>	<u>0</u>								
<u>1</u>	<u>1</u>	<u>0</u>	<u>0</u>	<u>0</u>	<u>0</u>	<u>1</u>	<u>0</u>	<u>0</u>	<u>0</u>	<u>0</u>
2	<u>1</u>	<u>0</u>	<u>0</u>	<u>0</u>	<u>1</u>	<u>0</u>	<u>1</u>	<u>0</u>	<u>0</u>	<u>0</u>
<u>3</u>	1	<u>0</u>	<u>0</u>	<u>0</u>	<u>1</u>	<u>1</u>	<u>0</u>	<u>0</u>	<u>0</u>	<u>1</u>
4	1	<u>0</u>	<u>0</u>	1	<u>0</u>	<u>0</u>	1	<u>0</u>	<u>1</u>	<u>1</u>
<u>5</u>	<u>1</u>	<u>0</u>	<u>0</u>	<u>1</u>	<u>0</u>	<u>1</u>	<u>0</u>	<u>0</u>	<u>0</u>	<u>1</u>
<u>6</u>	<u>1</u>	<u>0</u>	<u>0</u>	1	<u>1</u>	<u>0</u>	<u>0</u>	<u>0</u>	<u>1</u>	<u>0</u>
<u>7</u>	1	<u>0</u>	<u>0</u>	1	1	1	<u>0</u>	<u>1</u>	<u>0</u>	<u>0</u>
<u>8</u>	<u>1</u>	<u>0</u>	<u>1</u>	<u>0</u>	<u>0</u>	<u>0</u>	<u>0</u>	<u>1</u>	<u>1</u>	<u>0</u>
<u>9</u>	<u>1</u>	<u>0</u>	<u>1</u>	<u>0</u>	<u>0</u>	<u>1</u>	<u>1</u>	<u>1</u>	1	<u>0</u>
<u>10</u>	<u>1</u>	<u>0</u>	<u>1</u>	<u>0</u>	1	<u>0</u>	1	<u>0</u>	1	1
<u>11</u>	<u>1</u>	<u>0</u>	<u>1</u>	<u>0</u>	<u>1</u>	<u>1</u>	<u>0</u>	<u>0</u>	<u>1</u>	<u>1</u>
12	<u>1</u>	<u>0</u>	<u>1</u>	1	<u>0</u>	<u>0</u>	<u>0</u>	1	1	<u>0</u>
13	1	<u>0</u>	1	1	<u>0</u>	1	<u>0</u>	1	<u>0</u>	1
14	<u>1</u>	<u>0</u>	<u>1</u>	1	<u>1</u>	<u>0</u>	<u>1</u>	<u>0</u>	<u>0</u>	<u>1</u>
15	<u>1</u>	<u>0</u>	<u>1</u>							
<u>16</u>	1	1	<u>0</u>	<u>0</u>	<u>0</u>	<u>0</u>	1	<u>0</u>	<u>0</u>	<u>0</u>
17	1	1	<u>0</u>	<u>0</u>	<u>0</u>	1	1	1	<u>0</u>	<u>0</u>
18	<u>1</u>	1	<u>0</u>	<u>0</u>	1	<u>0</u>	1	1	<u>0</u>	1
<u>19</u>	1	1	<u>0</u>	<u>0</u>	1	1	1	<u>0</u>	<u>1</u>	<u>0</u>
20	1	1	<u>0</u>	1	<u>0</u>	<u>0</u>	<u>0</u>	1	1	1
21	<u>1</u>	1	<u>0</u>	1	<u>0</u>	1	<u>0</u>	1	<u>0</u>	1
22	1	<u>1</u>	<u>0</u>	1	1	<u>0</u>	<u>0</u>	<u>0</u>	1	1
<u>23</u>	1	1	<u>0</u>	1	1	1	<u>0</u>	<u>1</u>	<u>1</u>	<u>1</u>
24	<u>1</u>	1	<u>1</u>	<u>0</u>	<u>0</u>	<u>0</u>	<u>0</u>	1	<u>0</u>	<u>0</u>
<u>25</u>	<u>1</u>	1	<u>1</u>	<u>0</u>	<u>0</u>	<u>1</u>	<u>1</u>	<u>1</u>	<u>0</u>	<u>1</u>
<u>26</u>	1	1	1	<u>0</u>	1	<u>0</u>	1	<u>0</u>	<u>1</u>	<u>0</u>
<u>27</u>	<u>1</u>	1	<u>1</u>	<u>0</u>	1	<u>1</u>	<u>1</u>	<u>0</u>	<u>0</u>	<u>1</u>
<u>28</u>	<u>1</u>	1	<u>1</u>	1	<u>0</u>	<u>0</u>	<u>0</u>	<u>0</u>	1	<u>0</u>
<u>29</u>	<u>1</u>	1	1	1	<u>0</u>	1	1	1	<u>0</u>	<u>0</u>
<u>30</u>	<u>1</u>	1	<u>1</u>	1	1	<u>0</u>	1	1	1	<u>0</u>
31	1	1	1	1	1	1	1	1	1	1

Table 4.3.1-1: BasisMask sequences for (32,10) TFCI code

3

Mask 1	00101000011000111111000001110111
Mask 2	000000111001101011011011000111
Mask 3	00001010111110010001101100101011
Mask 4	00011100001101110010111101010001

For <u>TFCI</u>information bits a_0 , a_1 , a_2 , a_3 , a_4 , a_5 , a_6 , a_7 , a_8 , a_9 (a_0 is LSB and a_9 is MSB), the encoder structure is as follows in figure 4 7.output code word bits b_i are given by:

$$b_i = \sum_{n=0}^{9} (a_n \times M_{i,n}) \operatorname{mod} 2$$

where i=0...31.

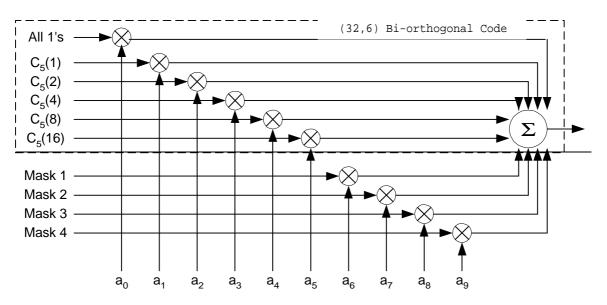


Figure 4-7: Encoder structure for (32,10) sub-code of second order Reed-Muller code

4.3.1.2 Coding of short TFCI lengths

4.3.1.2.1 Coding very short TFCIs by repetition

If the number of TFCI bits is 1 or 2, then repetition will be used for coding. In this case each bit is repeated to a total of 43 times giving 4-bit transmission for a single TFCI bit and 8-bit transmission for 2 TFCI bits.

4.3.1.2.2 Coding short TFCIs using bi-orthogonal codes

If the number of TFCI bits is in the range of 3 to 5, then one word of the biorthogonal (16,5) block code will be used.

The code words of the biorthogonal (16, 5) code are from two mutually biorthogonal sets, $S_{C_4} = \{C_4(0), C_4(1), ..., C_4(15)\}$ and its binary complement, $\overline{S}_{C_4} = \{\overline{C}_4(0), \overline{C}_4(1), ..., \overline{C}_4(15)\}$. Words of set S_{C_4} are from the level 4 of the code three, which is generated, using the short code generation method defined in TS 25.223. The mapping of information bits to code words is shown in the table 4.3.1-2.

Table 4.3.1-2: Mapping of information bits to code words for biorthogonal (16, 5) code

Information bits	Code word
00000	$-C_4(0)$
00001	$\overline{C_4(0)}$
00010	$C_4(1)$
	
11101	$\overline{C_4(14)}$
11110	$-C_4(15)$
11111	$\overline{C_4(15)}$

If the number of TFCI bits is in the range 3 to 5 the TFCI bits are encoded using a (16, 5) bi-orthogonal (or first order Reed-Muller) code. The coding procedure is as shown in figure 4-8.

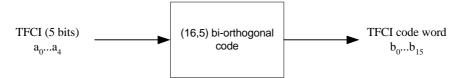


Figure 4-8: Channel coding of short length TFCI bits

The code words of the (16,5) bi-orthogonal code are linear combinations of 5 basis sequences as defined in table 4.3.1-<u>2 below.</u>

Table 4.3.1-2: Basis sequences for (16,5) TFCI code

<u>i</u>	$\underline{M}_{\underline{i},0}$	$\underline{M}_{\underline{i},\underline{1}}$	<u>M_{i,2}</u>	<u>M_{i,3}</u>	$\underline{M}_{\underline{i},\underline{4}}$
<u>0</u>	<u>1</u>	<u>0</u>	<u>0</u>	<u>0</u>	<u>0</u>
<u>1</u>	<u>1</u>	<u>0</u>	<u>0</u>	<u>0</u>	<u>1</u>
2	<u>1</u>	<u>0</u>	<u>0</u>	<u>1</u>	<u>0</u>
<u>3</u>	<u>1</u>	<u>0</u>	<u>0</u>	<u>1</u>	<u>1</u>
<u>4</u>	<u>1</u>	<u>0</u>	<u>1</u>	<u>0</u>	<u>0</u>
<u>5</u>	<u>1</u>	<u>0</u>	<u>1</u>	<u>0</u>	<u>1</u>
<u>6</u>	<u>1</u>	<u>0</u>	<u>1</u>	<u>1</u>	<u>0</u>
<u>7</u>	<u>1</u>	<u>0</u>	<u>1</u>	<u>1</u>	<u>1</u>
<u>8</u>	<u>1</u>	<u>1</u>	<u>0</u>	<u>0</u>	<u>0</u>
<u>9</u>	<u>1</u>	<u>1</u>	<u>0</u>	<u>0</u>	<u>1</u>
<u>10</u>	<u>1</u>	<u>1</u>	<u>0</u>	<u>1</u>	<u>0</u>
<u>11</u>	<u>1</u>	<u>1</u>	<u>0</u>	<u>1</u>	<u>1</u>
<u>12</u>	<u>1</u>	<u>1</u>	<u>1</u>	<u>0</u>	<u>0</u>
<u>13</u>	<u>1</u>	<u>1</u>	<u>1</u>	<u>0</u>	<u>1</u>
<u>14</u>	<u>1</u>	<u>1</u>	<u>1</u>	<u>1</u>	<u>0</u>
<u>15</u>	<u>1</u>	<u>1</u>	<u>1</u>	<u>1</u>	<u>1</u>

For TFCI information bits a_0 , a_1 , a_2 , a_3 , a_4 (a_0 is LSB and a_4 is MSB), the), the output code word bits b_j are given by:

$$b_i = \sum_{n=0}^{4} (a_n \times M_{i,n}) \mod 2$$

where i=0...15 (i =15 corresponds to the MSB).