# TSG-RAN Meeting #17 Biarritz, France, 3 - 6 September 2002

Title: Agreed CRs (Release '99 and Rel-4/Rel-5 category A) to TS 25.322

Source: TSG-RAN WG2

Agenda item: 7.2.3

Doc-1st-	Status-	Spec	CR	Rev	Phase	Subject	Cat	Versio	Versio
R2-022354	agreed	25.322	196		R99	Timer_MRW during the SDU discard with explicit signalling procedure		3.11.0	3.12.0
R2-022355	agreed	25.322	197		Rel-4 Correction to the behaviour after expiration of Timer_MRW during the SDU discard with explicit signalling procedure		Α	4.5.0	4.6.0
R2-022356	agreed	25.322	198		Rel-5	Rel-5 Correction to the behaviour after expiration of Timer_MRW during the SDU discard with explicit signalling procedure		5.1.0	5.2.0
R2-022357	agreed	25.322	199		R99	Corrections of RLC re-transmissions	F	3.11.0	3.12.0
R2-022358	agreed	25.322	200		Rel-4	Rel-4 Corrections of RLC re-transmissions		4.5.0	4.6.0
R2-022359	agreed	25.322	201		Rel-5	Corrections of RLC re-transmissions	Α	5.1.0	5.2.0
R2-022360	agreed	25.322	202		R99	Corrections to RLC RESET procedure	F	3.11.0	3.12.0
R2-022361	agreed	25.322	203		Rel-4	Corrections to RLC RESET procedure	Α	4.5.0	4.6.0
R2-022362	agreed	25.322	204		Rel-5	Corrections to RLC RESET procedure	Α	5.1.0	5.2.0
R2-022363	agreed	25.322	205		R99	Corrections on handling of timers during a RLC reset or re-establishment		3.11.0	3.12.0
R2-022364	agreed	25.322	206		Rel-4	Corrections on handling of timers during a RLC reset or re-establishment		4.5.0	4.6.0
R2-022365	agreed	25.322	207		Rel-5	Corrections on handling of timers during a RLC reset or re-establishment		5.1.0	5.2.0

# 3GPP TSG-RAN WG2 #31 Arlanda, Sweden, 19-23 August 2002

		CHAN	GE REQ	UEST		CR-Form-v7
×	25.322 C	R <mark>196</mark>	жrev	<b>-</b> *	Current version: 3.11.0	ж

*	25	.322	CR	196	жre	ev.	-	¥	Curr	ent ve	rsio	n: <b>3.11.0</b>	#
For <b>HELP</b> on u	sing	this for	m, see	bottom of th	is page	e or l	ook a	at the	э рор	-up tex	xt o	ver the 🛱 sym	bols.
Proposed change affects: UICC apps# ME X Radio Access Network X Core Network													
Title: #				e behaviour a alling proced		pirati	on o	f Tim	ner_M	IRW d	urin	g the SDU dis	card
Source: #	TS	G-RAN	I WG2										
Work item code: ₩	TE	l							ı	Date: 8	Ħ 📗	19/08/2002	
Category:	Deta	F (corr A (corr B (add C (fund D (edit iled exp	rection) respond lition of ctional i torial mo	owing categorieds to a correctifeature), modification of odification of the abover 21.900.	on in ai	e)		lease	Us	ease: 8 e <u>one</u> 6 2 R96 R97 R98 R99 Rel-4 Rel-5	of the (G (F (F (F (F (F	R99 e following releases 1996) Release 1997) Release 1998) Release 1998) Release 1999) Release 4) Release 5) Release 6)	ases:
Reason for change	e: #	sched (CR 1	luled to	be transmitted	1. In 25	.322	v3.11	.0, a	error	was int	trod	an MRW SUFluced in section mented by 1 and	11.6.5
Summary of chang	<b>уе:</b> Ж	Impact Correct assume - If the specific RLC for the trigger	t analy ted func- tion to es that t CR is a cation i ailure ir gered b	esis: etionality: AM a function whe he clarification not implement may lead to ud a case SDU dis efore).	SDU I ere the ns are i ted in U desirable scard w	Discar specifuline or unecesting the unecesting the second with expectation in the second the secon	rd with with UTR covra	th expon was RAN: AN: I ble extended to sign	plicit : as con I2 ass Erron rror o nalling	signalli ttaining umptio eous in f the R g is con	ing. g sor ons: aterp LC offigu	me contradiction of the centities and positred (no RESET assumptions, the	current sibly would
Consequences if not approved:	*	UE aı										nat would prohi ith explicit sign	
Clauses affected:	ж	11.6.	5										

YN

Other specs affected:	>	Other core specifications Test specifications O&M Specifications	*		
Other comments:	ж				

#### How to create CRs using this form:

- 1) Fill out the above form. The symbols above marked # contain pop-up help information about the field that they are closest to.
- 2) Obtain the latest version for the release of the specification to which the change is proposed. Use the MS Word "revision marks" feature (also known as "track changes") when making the changes. All 3GPP specifications can be downloaded from the 3GPP server under <a href="ftp://ftp.3gpp.org/specs/">ftp://ftp.3gpp.org/specs/</a> For the latest version, look for the directory name with the latest date e.g. 2001-03 contains the specifications resulting from the March 2001 TSG meetings.
- 3) With "track changes" disabled, paste the entire CR form (use CTRL-A to select it) into the specification just in front of the clause containing the first piece of changed text. Delete those parts of the specification which are not relevant to the change request.

## 11.6.5 Expiration of timer Timer\_MRW

If Timer\_MRW expires before the discard procedure is terminated, the Sender shall:

- increment VT(RSTMRW) by one;
- if VT(MRW)<MaxMRW:
  - set the MRW SUFI as previously transmitted (even if additional SDUs were discarded in the mean-time);
  - include the MRW SUFI in a new status report (if other SUFIs are included, their contents shall be updated);
  - transmit the status report by either including it in a STATUS PDU or piggybacked in an AMD PDU;
  - restart Timer\_MRW for this discard procedure.
- else (if VT(MRW) = MaxMRW):
  - perform the actions specified in subclause 11.6.4a.

# 3GPP TSG-RAN WG2 #31 Arlanda, Sweden, 19-23 August 2002

	(	CHANGE	REQ	UE	ST	-		CR-Form-v7
*	25.322 CR	197	жrev	-	¥	Current version:	4.5.0	æ

For <b>HELP</b> on	using	this form, see bottom of this pag	ge or look at the po	op-up text	over the # symbols.				
Proposed change	e affe	cts: UICC apps% N	ME X Radio Acce	ess Networ	k X Core Network				
Title:		orrection to the behaviour after e	xpiration of Timer	_MRW dui	ring the SDU discard				
Source:	ж тs	G-RAN WG2							
Work item code:	ж TE	:1		Date: ₩	19/08/2002				
Category:	Deta	one of the following categories:  F (correction)  A (corresponds to a correction in a B (addition of feature),  C (functional modification of feature)  D (editorial modification)  ailed explanations of the above categories	an earlier release) re)	2 R96 R97 R98 R99 Rel-4	Rel-4 the following releases: (GSM Phase 2) (Release 1996) (Release 1997) (Release 1998) (Release 1999) (Release 4) (Release 5) (Release 6)				
				rter-o	(Nelease o)				
Reason for chang	ge: ೫	Shadow CR The state variable VT(MRW) sh scheduled to be transmitted. In 2 (CR 190r1) where is is wrongly VT(MRW).	5.322 v3.11.0, a erro	or was intro	oduced in section 11.6.5				
Summary of chair	nge: #	The state variable VT(RST) is con	rected to be VT(MF	RW) in sect	ion 11.6.5.				
		Impact analysis: Impacted functionality: AM SDU Correction to a function where the assumes that the clarifications are	e specification was c	containing s	some contradictions. It is				
- If the CR is not implemented in UE or UTRAN: Erroneous interpretation of specification may lead to udesirable unecovrable error of the RLC entities at RLC failure in case SDU discard with explicit signalling is configured (no be triggered before).									
		- If UE and UTRAN is implement no impact.	ed according to cur	rent RAN2	assumptions, the CR has				
Consequences it not approved:	<b>f</b> ₩	Contradictions in specification. I UE and UTRAN to exchange int configured.							

Clauses affected:	ж	11.0.5
Į.		

Other specs affected:	*	Y	N X X	Other core specifications Test specifications O&M Specifications	¥	
Other comments:	¥					

#### How to create CRs using this form:

- 1) Fill out the above form. The symbols above marked # contain pop-up help information about the field that they are closest to.
- 2) Obtain the latest version for the release of the specification to which the change is proposed. Use the MS Word "revision marks" feature (also known as "track changes") when making the changes. All 3GPP specifications can be downloaded from the 3GPP server under <a href="ftp://ftp.3gpp.org/specs/">ftp://ftp.3gpp.org/specs/</a> For the latest version, look for the directory name with the latest date e.g. 2001-03 contains the specifications resulting from the March 2001 TSG meetings.
- 3) With "track changes" disabled, paste the entire CR form (use CTRL-A to select it) into the specification just in front of the clause containing the first piece of changed text. Delete those parts of the specification which are not relevant to the change request.

## 11.6.5 Expiration of timer Timer\_MRW

If Timer\_MRW expires before the discard procedure is terminated, the Sender shall:

- increment VT(RSTMRW) by one;
- if VT(MRW)<MaxMRW:
  - set the MRW SUFI as previously transmitted (even if additional SDUs were discarded in the mean-time);
  - include the MRW SUFI in a new status report (if other SUFIs are included, their contents shall be updated);
  - transmit the status report by either including it in a STATUS PDU or piggybacked in an AMD PDU;
  - restart Timer\_MRW for this discard procedure.
- else (if VT(MRW) = MaxMRW):
  - perform the actions specified in subclause 11.6.4a.

# 3GPP TSG-RAN WG2 #31 Arlanda, Sweden, 19-23 August 2002

	(	CHAN	GE REQ	UES1			CR-Form-v7
ж	25.322 CR	198	жrev	<b>-</b> #	Current version:	5.1.0	æ
For <b>HFI F</b>	on using this form, see	e hottom o	f this nage or l	look at th	ne non-un text ove	r the ₩ svi	mhols

For <u><b>HELP</b></u> on usi	ng this form, see bottom of this page or look at the	pop-up text over the <b>%</b> symbols.						
Proposed change at	<b>fects:</b> UICC apps業 ME X Radio Ac	ccess Network X Core Network						
	Correction to the behaviour after expiration of Timwith explicit signalling procedure.	er_MRW during the SDU discard						
Source: #	TSG-RAN WG2							
Work item code: ₩	TEI	<i>Date:</i> # 19/08/2002						
E t	A  Jse one of the following categories:  F (correction)  A (corresponds to a correction in an earlier release)  B (addition of feature),  C (functional modification of feature)  D (editorial modification)  Detailed explanations of the above categories can e found in 3GPP TR 21.900.	Release: # Rel-5  Use one of the following releases: 2 (GSM Phase 2)  ) R96 (Release 1996)  R97 (Release 1997)  R98 (Release 1998)  R99 (Release 1999)  Rel-4 (Release 4)  Rel-5 (Release 5)  Rel-6 (Release 6)						
Reason for change:								
	The state variable VT(MRW) should incremented by 1 each time an MRW SUFI is scheduled to be transmitted. In 25.322 v3.11.0, a error was introduced in section 11.6.5 (CR 190r1) where is is wrongly said that VT(RST) shall be incremented by 1 and not VT(MRW).							
Summary of change	The state variable VT(RST) is corrected to be VT(	MRW) in section 11.6.5.						
	Correction to a function where the specification was assumes that the clarifications are inline with RAN  - If the CR is not implemented in UE or UTRAN: If specification may lead to udesirable unecovrable en	Impact analysis: Impacted functionality: AM SDU Discard with explicit signalling. Correction to a function where the specification was containing some contradictions. It is assumes that the clarifications are inline with RAN2 assumptions:  - If the CR is not implemented in UE or UTRAN: Erroneous interpretation of the current specification may lead to udesirable unecovrable error of the RLC entities and possibly						
	be triggered before).	RLC failure in case SDU discard with explicit signalling is configured (no RESET would be triggered before).  - If UE and UTRAN is implemented according to current RAN2 assumptions, the CR has						
	no impuet.							
Consequences if not approved:	Contradictions in specification. Risk for udesirable UE and UTRAN to exchange information in case configured.							

Clauses affected:	Ж	11.6.5

Other specs affected:	*	Y	N X X	Other core specifications Test specifications O&M Specifications	¥	
Other comments:	¥					

#### How to create CRs using this form:

- 1) Fill out the above form. The symbols above marked # contain pop-up help information about the field that they are closest to.
- 2) Obtain the latest version for the release of the specification to which the change is proposed. Use the MS Word "revision marks" feature (also known as "track changes") when making the changes. All 3GPP specifications can be downloaded from the 3GPP server under <a href="ftp://ftp.3gpp.org/specs/">ftp://ftp.3gpp.org/specs/</a> For the latest version, look for the directory name with the latest date e.g. 2001-03 contains the specifications resulting from the March 2001 TSG meetings.
- 3) With "track changes" disabled, paste the entire CR form (use CTRL-A to select it) into the specification just in front of the clause containing the first piece of changed text. Delete those parts of the specification which are not relevant to the change request.

## 11.6.5 Expiration of timer Timer\_MRW

If Timer\_MRW expires before the discard procedure is terminated, the Sender shall:

- increment VT(RSTMRW) by one;
- if VT(MRW)<MaxMRW:
  - set the MRW SUFI as previously transmitted (even if additional SDUs were discarded in the mean-time);
  - include the MRW SUFI in a new status report (if other SUFIs are included, their contents shall be updated);
  - transmit the status report by either including it in a STATUS PDU or piggybacked in an AMD PDU;
  - restart Timer\_MRW for this discard procedure.
- else (if VT(MRW) = MaxMRW):
  - perform the actions specified in subclause 11.6.4a.

## 3GPP TSG-RAN2 Meeting #31 Arlanda, Sweden, 19<sup>th</sup>-23<sup>rd</sup> August 2002

## Tdoc # R2-022357

	·	CHANGE	KEQ	UE	51			
¥ 25	.322 CR	199	жrev	-	¥	Current version:	3.b.0	*

For <u>HELP</u> on using this form, see bottom of this page or look at the pop-up text over the **%** symbols.

Proposed chang	ge a	affects:	UICC apps#	M	E 🔀 Radio Ac	cess Networ	k X Core Net	work
Title:	ж	Correct	ions to RLC retransm	issions	3			
Source:	$\mathfrak{R}$	TSG-R	AN WG2					
Work item code	£:#	TEI				Date: ℜ	2002-08-22	
Category:	$\mathfrak{R}$	F				Release: ₩	R99	
		Use <u>one</u>	of the following categori	es:		Use <u>one</u> of	the following relea	ases:
		<b>F</b> (c	correction)			2	(GSM Phase 2)	
		<b>A</b> (c	corresponds to a correct	ion in a	n earlier release)	R96	(Release 1996)	
		<b>B</b> (8	addition of feature),			R97	(Release 1997)	
		<b>C</b> (f	unctional modification of	f featur	e)	R98	(Release 1998)	
		<b>D</b> (6	editorial modification)			R99	(Release 1999)	
		Detailed 6	explanations of the abov	e cate	gories can	Rel-4	(Release 4)	
		be found	in 3GPP TR 21.900.		-	Rel-5	(Release 5)	

Reason for change: # In the RLC specification retransmissions of AMD PDUs are mandated in two cases:

1) one ore more PDUs are negatively acknowledged by a STATUS PDU

2) one of the polling mechanisms "timer based" or "timer poll" triggers a poll to be transmitted and the only way to transmit the poll is to perform a retransmission (i.e. no new PDUs available to carry te poll).

Rel-6

(Release 6)

However, according to the specification the UE is also allowed to spontaneously perform retransmissions even of the retransmission is not caused by any of the mechanisms mentioned above. This flexibility causes some problems:

A UE implementation may perform retransmissions of each PDU a large number of times causing excessive interference in the system and degrade the system performance.

Since the described freedom also does not bring any clear benefit it is proposed to remove it.

### Summary of change: ₩

The possibility to perform retransmissions of AMD PDUs is limited to the cases where the retransmissions are caused by negative acknowledgements or the expiery of poll timers.

If the CR is implemented only in the UE, the system works and the excessive interference is avoided in uplink.

If the CR is implemented only in UTRAN, the system works and the excessive interference is avoided in downlink.

	If the CR is implemented both in the UE and in UTRAN, the system works and the excessive interference is avoided in downlink
Consequences if not approved:	<ul> <li>         ₩ Potential excessive interference caused by unwanted spontaneous retransmissions.     </li> <li>         Impacts on T1 test specifications: If the CR is not agreed, RLC test cases in T1 needs to be redesigned.     </li> </ul>

Clauses affected:	第 <mark>11.3.2</mark>
Other specs affected:	Y N  X Other core specifications Test specifications O&M Specifications  T affected if the CR is not approved  T1 affected if the CR is not approved
Other comments:	# T1 specifications are affected in the sense that RLC tests needs to be redesigned if the CR is not agreed.

#### How to create CRs using this form:

- 1) Fill out the above form. The symbols above marked \$\mathbb{X}\$ contain pop-up help information about the field that they are closest to.
- 2) Obtain the latest version for the release of the specification to which the change is proposed. Use the MS Word "revision marks" feature (also known as "track changes") when making the changes. All 3GPP specifications can be downloaded from the 3GPP server under <a href="ftp://ftp.3gpp.org/specs/">ftp://ftp.3gpp.org/specs/</a> For the latest version, look for the directory name with the latest date e.g. 2001-03 contains the specifications resulting from the March 2001 TSG meetings.
- 3) With "track changes" disabled, paste the entire CR form (use CTRL-A to select it) into the specification just in front of the clause containing the first piece of changed text. Delete those parts of the specification which are not relevant to the change request.

### 11.3.2 Transmission of AMD PDU

Upon a request of acknowledged mode data transfer from upper layers or upon retransmission of AMD PDUs, the Sender shall:

- when RLC SDUs are received from upper layers:
  - segment the RLC SDUs into AMD PDUs where the fixed PDU size is configured by upper layer;
  - set a "Length Indicator" field for each SDU that ends in the AMD PDU according to subclause 9.2.2.8;
  - if "Timer based SDU Discard with explicit signalling" is configured:
    - start a timer Timer\_Discard for each SDU received from upper layer (see subclause 9.7.3);
  - schedule the AMD PDUs for transmission;
- if one or several AMD PDUs have been negatively acknowledged (see subclause 11.5.3):
  - schedule the AMD PDUs that were negatively acknowledged for retransmission;
- if a poll has been triggered by either the poll triggers "Poll timer" or "Timer based" (see subclause 9.7.1); and
- if polling is not prohibited (see subclause 9.5); and
- if no AMD PDU is scheduled for transmission or retransmission:
  - if the value of "Configured\_Tx\_Window\_Size" is larger than or equal to "2048":
    - select the AMD PDU with "Sequence Number" equal to VT(S)-1.
  - otherwise if the "Configured\_Tx\_Window\_Size" is less than "2048";
    - select the AMD PDU with "Sequence Number" equal to VT(S)-1; or
    - select an AMD PDU that has not yet been acknowledged by the peer entity;
  - schedule the selected AMD PDU for retransmission (in order to transmit a poll).

The Sender may also schedule an AMD PDU for retransmission even if none of the criteria above is fulfilled. In this case, the Sender may:

```
— if the value of "Configured_Tx_Window_Size" is larger than or equal to "2048":
```

- select the AMD PDU with "Sequence Number" equal to VT(S) 1.
- otherwise if the "Configured\_Tx\_Window\_Size" is less than "2048":
  - select the AMD PDU with "Sequence Number" equal to VT(S) 1; or
  - select an AMD PDU that has not yet been acknowledged by the peer entity;
- schedule the selected AMD PDU for retransmission.

Each time an AMD PDU is scheduled for transmission or retransmission, the Sender shall:

- increment the value of the corresponding VT(DAT);
- if VT(DAT) = MaxDAT:
  - perform the actions specified in subclause 11.3.3a;
- e1se:
  - notify the lower layer that data is available for transmission;
  - perform the actions specified in subclause 11.3.2.2.

In AM, a PDU shall be considered to be a padding PDU if it is:

- an AMD PDU consisting only of an RLC Header with one "Length Indicator" (indicating that the rest of the PDU is padding) and padding; or
- a STATUS PDU consisting only of a NO\_MORE SUFI.

## 3GPP TSG-RAN2 Meeting #31 Arlanda, Sweden, 19th-23rd August 2002

## Tdoc # R2-022358

		CHANG	E REQ	UE	ST	-		CR-Form-v7
ж	25.322	CR <mark>200</mark>	жrev	-	¥	Current version:	4.5.0	ж
For H	FIP on using this for	m and battam of th	io pogo or	look	04 4h	o non un tout aug	the 9P our	mholo

For **HELP** on using this form, see bottom of this page or look at the pop-up text over the **X** symbols.

Proposed change affects: UICC apps# ME X Radio Access Network Core Network								
Title:	$\mathfrak{H}$	Correct	ions to RLC retransm	issions				
Source:	$\mathfrak{R}$	TSG-R	AN WG2					
Work item code	:₩	TEI				Date: ₩	2002-08-22	
Category:	$\mathfrak{R}$	Α			F	Release: ₩		
		Use <u>one</u>	of the following categori	es:		Use <u>one</u> of	the following releases:	
		<b>F</b> (0	correction)			2	(GSM Phase 2)	
		<b>A</b> (0	corresponds to a correct	ion in an	earlier release)	R96	(Release 1996)	
		<b>B</b> (8	addition of feature),			R97	(Release 1997)	
		<b>C</b> (f	unctional modification of	f feature)		R98	(Release 1998)	
		<b>D</b> (6	editorial modification)			R99	(Release 1999)	
		Detailed of	explanations of the above	e catego	ries can	Rel-4	(Release 4)	
		he found	in 3GPP TR 21 900			Rel-5	(Release 5)	

Reason for change: # In the RLC specification retransmissions of AMD PDUs are mandated in two cases:

1) one ore more PDUs are negatively acknowledged by a STATUS PDU

2) one of the polling mechanisms "timer based" or "timer poll" triggers a poll to be transmitted and the only way to transmit the poll is to perform a retransmission (i.e. no new PDUs available to carry te poll).

Rel-6

(Release 6)

However, according to the specification the UE is also allowed to spontaneously perform retransmissions even of the retransmission is not caused by any of the mechanisms mentioned above. This flexibility causes some problems:

A UE implementation may perform retransmissions of each PDU a large number of times causing excessive interference in the system and degrade the system performance.

Since the described freedom also does not bring any clear benefit it is proposed to remove it.

Summary of change: ₩

The possibility to perform retransmissions of AMD PDUs is limited to the cases where the retransmissions are caused by negative acknowledgements or the expiery of poll timers.

If the CR is implemented only in the UE, the system works and the excessive interference is avoided in uplink.

If the CR is implemented only in UTRAN, the system works and the excessive interference is avoided in downlink.

	If the CR is implemented both in the UE and in UTRAN, the system works and the excessive interference is avoided in downlink
Consequences if # not approved:	Potential excessive interference caused by unwanted spontaneous retransmissions.  Impacts on T1 test specifications: If the CR is not agreed, RLC test cases in T1 needs to be redesigned.

Clauses affected:	第 11.3.2
Other specs	Y N  X Other core specifications %
affected:	X Test specifications  X O&M Specifications  T1 affected if the CR is <i>not</i> approved
Other comments:	* T1 specifications are affected in the sense that RLC tests needs to be redesigned if the CR is not agreed.

#### How to create CRs using this form:

- 1) Fill out the above form. The symbols above marked \$\mathbb{X}\$ contain pop-up help information about the field that they are closest to.
- 2) Obtain the latest version for the release of the specification to which the change is proposed. Use the MS Word "revision marks" feature (also known as "track changes") when making the changes. All 3GPP specifications can be downloaded from the 3GPP server under <a href="ftp://ftp.3gpp.org/specs/">ftp://ftp.3gpp.org/specs/</a> For the latest version, look for the directory name with the latest date e.g. 2001-03 contains the specifications resulting from the March 2001 TSG meetings.
- 3) With "track changes" disabled, paste the entire CR form (use CTRL-A to select it) into the specification just in front of the clause containing the first piece of changed text. Delete those parts of the specification which are not relevant to the change request.

### 11.3.2 Transmission of AMD PDU

Upon a request of acknowledged mode data transfer from upper layers or upon retransmission of AMD PDUs, the Sender shall:

- when RLC SDUs are received from upper layers:
  - segment the RLC SDUs into AMD PDUs where the fixed PDU size is configured by upper layer;
  - set a "Length Indicator" field for each SDU that ends in the AMD PDU according to subclause 9.2.2.8;
  - if "Timer based SDU Discard with explicit signalling" is configured:
    - start a timer Timer\_Discard for each SDU received from upper layer (see subclause 9.7.3);
  - schedule the AMD PDUs for transmission;
- if one or several AMD PDUs have been negatively acknowledged (see subclause 11.5.3):
  - schedule the AMD PDUs that were negatively acknowledged for retransmission;
- if a poll has been triggered by either the poll triggers "Poll timer" or "Timer based" (see subclause 9.7.1); and
- if polling is not prohibited (see subclause 9.5); and
- if no AMD PDU is scheduled for transmission or retransmission:
  - if the value of "Configured\_Tx\_Window\_Size" is larger than or equal to "2048":
    - select the AMD PDU with "Sequence Number" equal to VT(S)-1.
  - otherwise if the "Configured\_Tx\_Window\_Size" is less than "2048";
    - select the AMD PDU with "Sequence Number" equal to VT(S)-1; or
    - select an AMD PDU that has not yet been acknowledged by the peer entity;
  - schedule the selected AMD PDU for retransmission (in order to transmit a poll).

The Sender may also schedule an AMD PDU for retransmission even if none of the criteria above is fulfilled. In this case, the Sender may:

```
— if the value of "Configured_Tx_Window_Size" is larger than or equal to "2048":
```

- select the AMD PDU with "Sequence Number" equal to VT(S) 1.
- otherwise if the "Configured\_Tx\_Window\_Size" is less than "2048":
  - select the AMD PDU with "Sequence Number" equal to VT(S) 1; or
  - select an AMD PDU that has not yet been acknowledged by the peer entity;
- schedule the selected AMD PDU for retransmission.

Each time an AMD PDU is scheduled for transmission or retransmission, the Sender shall:

- increment the value of the corresponding VT(DAT);
- if VT(DAT) = MaxDAT:
  - perform the actions specified in subclause 11.3.3a;
- e1se:
  - notify the lower layer that data is available for transmission;
  - perform the actions specified in subclause 11.3.2.2.

In AM, a PDU shall be considered to be a padding PDU if it is:

- an AMD PDU consisting only of an RLC Header with one "Length Indicator" (indicating that the rest of the PDU is padding) and padding; or
- a STATUS PDU consisting only of a NO\_MORE SUFI.

(Release 6)

Rel-6

## 3GPP TSG-RAN2 Meeting #31 Arlanda, Sweden, 19<sup>th</sup>-23<sup>rd</sup> August 2002

## Tdoc # R2-022359

	(	CHAN	GE REQ	UE	ST	-		CR-Form-v7
×	25.322 CR	201	жrev	-	¥	Current version:	5.1.0	æ
- 11515	The state of the territories							

For <u>HELP</u> on using this form, see bottom of this page or look at the pop-up text over the **%** symbols.

Proposed chang	ge a	affects:	UICC apps#	M	E X Radio Ac	cess Netwoi	k X Core N	Network
Title:	ж	Correct	tions to RLC retrar	nsmission	3			
Source:	¥	TSG-R	AN WG2					
Work item code	. 9P	TEI				Data: 4	2002-08-22	
Work item code	. თ	161				Date. 6	2002-00-22	-
Category:	$\mathfrak{R}$	Α				Release: ₩	Rel-5	
		Use <u>one</u>	of the following cate	gories:		Use <u>one</u> of	the following re	eleases:
		<b>F</b> (0	correction)			2	(GSM Phase 2	2)
		<b>A</b> (0	corresponds to a cor	rection in a	n earlier release)	) R96	(Release 1996	S)
		<b>B</b> (8	addition of feature),			R97	(Release 1997	7)
		<b>C</b> (f	functional modification	on of featur	e)	R98	(Release 1998	3)
		<b>D</b> (6	editorial modification	)		R99	(Release 1999	9)
		Detailed of	explanations of the a	above cate	gories can	Rel-4	(Release 4)	-
		be found	in 3GPP TR 21.900		-	Rel-5	(Release 5)	

Reason for change: # In the RLC specification retransmissions of AMD PDUs are mandated in two cases:

1) one ore more PDUs are negatively acknowledged by a STATUS PDU

2) one of the polling mechanisms "timer based" or "timer poll" triggers a poll to be transmitted and the only way to transmit the poll is to perform a retransmission (i.e. no new PDUs available to carry te poll).

However, according to the specification the UE is also allowed to spontaneously perform retransmissions even of the retransmission is not caused by any of the mechanisms mentioned above. This flexibility causes some problems:

A UE implementation may perform retransmissions of each PDU a large number of times causing excessive interference in the system and degrade the system performance.

Since the described freedom also does not bring any clear benefit it is proposed to remove it.

Summary of change: ₩

The possibility to perform retransmissions of AMD PDUs is limited to the cases where the retransmissions are caused by negative acknowledgements or the expiery of poll timers.

If the CR is implemented only in the UE, the system works and the excessive interference is avoided in uplink.

If the CR is implemented only in UTRAN, the system works and the excessive interference is avoided in downlink.

	If the CR is implemented both in the UE and in UTRAN, the system works and the excessive interference is avoided in downlink
Consequences if # not approved:	Potential excessive interference caused by unwanted spontaneous retransmissions.  Impacts on T1 test specifications: If the CR is not agreed, RLC test cases in T1 needs to be redesigned.

Clauses affected:	第 11.3.2
Other specs	Y N  X Other core specifications %
affected:	X Test specifications  X O&M Specifications  T1 affected if the CR is <i>not</i> approved
Other comments:	* T1 specifications are affected in the sense that RLC tests needs to be redesigned if the CR is not agreed.

#### How to create CRs using this form:

- 1) Fill out the above form. The symbols above marked \$\mathbb{X}\$ contain pop-up help information about the field that they are closest to.
- 2) Obtain the latest version for the release of the specification to which the change is proposed. Use the MS Word "revision marks" feature (also known as "track changes") when making the changes. All 3GPP specifications can be downloaded from the 3GPP server under <a href="ftp://ftp.3gpp.org/specs/">ftp://ftp.3gpp.org/specs/</a> For the latest version, look for the directory name with the latest date e.g. 2001-03 contains the specifications resulting from the March 2001 TSG meetings.
- 3) With "track changes" disabled, paste the entire CR form (use CTRL-A to select it) into the specification just in front of the clause containing the first piece of changed text. Delete those parts of the specification which are not relevant to the change request.

### 11.3.2 Transmission of AMD PDU

Upon a request of acknowledged mode data transfer from upper layers or upon retransmission of AMD PDUs, the Sender shall:

- when RLC SDUs are received from upper layers:
  - segment the RLC SDUs into AMD PDUs where the fixed PDU size is configured by upper layer;
  - set a "Length Indicator" field for each SDU that ends in the AMD PDU according to subclause 9.2.2.8;
  - if "Timer based SDU Discard with explicit signalling" is configured:
    - start a timer Timer\_Discard for each SDU received from upper layer (see subclause 9.7.3);
  - schedule the AMD PDUs for transmission;
- if one or several AMD PDUs have been negatively acknowledged (see subclause 11.5.3):
  - schedule the AMD PDUs that were negatively acknowledged for retransmission;
- if a poll has been triggered by either the poll triggers "Poll timer" or "Timer based" (see subclause 9.7.1); and
- if polling is not prohibited (see subclause 9.5); and
- if no AMD PDU is scheduled for transmission or retransmission:
  - if the value of "Configured\_Tx\_Window\_Size" is larger than or equal to "2048":
    - select the AMD PDU with "Sequence Number" equal to VT(S)-1.
  - otherwise if the "Configured\_Tx\_Window\_Size" is less than "2048";
    - select the AMD PDU with "Sequence Number" equal to VT(S)-1; or
    - select an AMD PDU that has not yet been acknowledged by the peer entity;
  - schedule the selected AMD PDU for retransmission (in order to transmit a poll).

The Sender may also schedule an AMD PDU for retransmission even if none of the criteria above is fulfilled. In this case, the Sender may:

```
— if the value of "Configured_Tx_Window_Size" is larger than or equal to "2048":
```

- select the AMD PDU with "Sequence Number" equal to VT(S) 1.
- otherwise if the "Configured\_Tx\_Window\_Size" is less than "2048":
  - select the AMD PDU with "Sequence Number" equal to VT(S) 1; or
  - select an AMD PDU that has not yet been acknowledged by the peer entity;
- schedule the selected AMD PDU for retransmission.

Each time an AMD PDU is scheduled for transmission or retransmission, the Sender shall:

- increment the value of the corresponding VT(DAT);
- if VT(DAT) = MaxDAT:
  - perform the actions specified in subclause 11.3.3a;
- e1se:
  - notify the lower layer that data is available for transmission;
  - perform the actions specified in subclause 11.3.2.2.

In AM, a PDU shall be considered to be a padding PDU if it is:

- an AMD PDU consisting only of an RLC Header with one "Length Indicator" (indicating that the rest of the PDU is padding) and padding; or
- a STATUS PDU consisting only of a NO\_MORE SUFI.

# 3GPP TSG-RAN WG2 #31 Stockholm, Sweden, 19th – 23rd August 2002

CHANGE REQUEST						
¥ 25	5.322 CR 202 #rev - # C	Current version: 3.b.0 **				
For <u>HELP</u> on using this form, see bottom of this page or look at the pop-up text over the <b>%</b> symbols.						
Proposed change affec	<i>cts:</i> UICC apps <b>業</b> ME <mark>X</mark> Radio Acc	cess Network X Core Network				
Title:	orrections to RLC RESET procedure					
Source: # TS	SG-RAN WG2.					
Work item code:	<b>≣</b> I	Date: ₩ 21/08/2002				
Det	e one of the following categories:  F (correction)  A (corresponds to a correction in an earlier release)  B (addition of feature),  C (functional modification of feature)  D (editorial modification)  ailed explanations of the above categories can found in 3GPP TR 21.900.  The current RLC RESET procedure causes HI simultaneous RESET procedure occurs.  When the Sender of the RESET PDU receives peer before receving its corresponding RESET setting the HFN equal to the HFNI field in the rincrease the HFN values.  Impact analysis:	s another RESET PDU sent by its Γ ACK PDU, the Sender, after received RESET PDU, shall not				
	Impact is isolated to the simultaneous RLC RESET procedure. The change is essential, but can be seen as a correction to an earlier CR producing error. If UE or UTRAN does not follow this change, the HFNs will be out-of-sync after the simultaneous RLC RESET procedure					
Consequences if # not approved:	HFN values will still be out-of-sync after the sir	multaneous RESET procedure.				
Clauses affected: अ	11.4.5.3					
Other specs # affected:	Y N  X Other core specifications X Test specifications O&M Specifications					
Other comments:	<b>B</b>					

**How to create CRs using this form:** 

- 1) Fill out the above form. The symbols above marked # contain pop-up help information about the field that they are closest to.
- 2) Obtain the latest version for the release of the specification to which the change is proposed. Use the MS Word "revision marks" feature (also known as "track changes") when making the changes. All 3GPP specifications can be downloaded from the 3GPP server under <a href="ftp://ftp.3gpp.org/specs/">ftp://ftp.3gpp.org/specs/</a> For the latest version, look for the directory name with the latest date e.g. 2001-03 contains the specifications resulting from the March 2001 TSG meetings.
- 3) With "track changes" disabled, paste the entire CR form (use CTRL-A to select it) into the specification just in front of the clause containing the first piece of changed text. Delete those parts of the specification which are not relevant to the change request.

## 11.4 RLC reset procedure

### 11.4.1 General

The RLC reset procedure is used to reset two RLC peer entities, which are operating in acknowledged mode. Figure 11.4 below illustrates the elementary procedure for an RLC reset. During the reset procedure the hyper frame numbers (HFN) in UTRAN and UE are synchronised. Two HFNs used for ciphering needs to be synchronised, DL HFN in downlink and UL HFN in uplink. In the reset procedure, the highest UL HFN and DL HFN used by the RLC entity in the transmitting sides, i.e. the HFNs associated with AMD PDUs of "Sequence Number"=VT(S)-1 if at least one AMD PDU had been transmitted or of "Sequence Number"=0 if no AMD PDU had been transmitted, are exchanged between UE and UTRAN.

The RESET PDUs and the RESET ACK PDUs have higher priority than AMD PDUs.




Figure 11.4: RLC reset procedure

#### 11.4.2 Initiation

The Sender shall:

- if one of the following triggers is detected:
- 1) "No\_Discard after MaxDAT number of retransmissions" is configured and VT(DAT) equals the value MaxDAT (see subclause 9.7.3.4);
- 2) VT(MRW) equals the value MaxMRW;
- 3) A STATUS PDU including "erroneous Sequence Number" is received (see clause 10);
  - stop transmitting any AMD PDU or STATUS PDU;
  - increment VT(RST) by 1;
  - if VT(RST) = MaxRST:
    - perform the actions specified in subclause 11.4.4a.
  - else (if VT(RST) < MaxRST):
    - submit a RESET PDU to the lower layer;
    - start the timer Timer\_RST.

NOTE: If the TFC selection exchange has been initiated by sending the RLC Entity Info parameter to MAC, the RLC entity may delay the RLC reset procedure until the end of the next TTI.

When a reset procedure has been initiated it can only be ended upon reception of a RESET ACK PDU with the same RSN value as in the corresponding RESET PDU, or upon request of re-establishment or release from upper layer, a reset procedure is not interrupted by the reception of a RESET PDU from the peer entity.

#### 11.4.2.1 RESET PDU contents to set

The Sender shall:

- set the HFNI field to the currently highest used HFN (DL HFN when the RESET PDU is sent by UTRAN or UL HFN when the RESET PDU is sent by the UE);
- set the RSN field to the sequence number of the RESET PDU. The sequence number of the first RESET PDU after the AM entity is established or re-established shall be "0". This sequence number is incremented every time a new RESET PDU is transmitted, but not when a RESET PDU is retransmitted.

## 11.4.3 Reception of the RESET PDU by the Receiver

Upon reception of a RESET PDU the Receiver shall:

- if the RSN value in the RESET PDU is the same as the RSN value in the last received RESET PDU:
  - only submit a RESET ACK PDU to the lower layer with the contents set exactly as in the last transmitted RESET ACK PDU (i.e., in this case the RLC entity is not reset).
- if the RESET PDU is the first RESET PDU received since the entity was (re-)established or the RSN value is different from the RSN value in the last received RESET PDU:
  - submit a RESET ACK PDU to the lower layer with the content set as specified in subclause 11.4.3.1;
  - reset the state variables described in subclause 9.4 except VT(RST) to their initial values;
  - stop all the timers described in subclause 9.5 except Timer\_RST;
  - reset configurable parameters to their configured values;
  - discard all RLC PDUs in the receiving side of the AM RLC entity;
  - discard all RLC SDUs that were transmitted before the reset in the transmitting side of the AM RLC entity;
  - set the HFN (DL HFN when the RESET PDU is received in UE or UL HFN when the RESET PDU is received in UTRAN) equal to the HFNI field in the received RESET PDU;
  - increase with one the UL HFN and DL HFN, and the updated HFN values shall be used for the first transmitted and received AMD PDUs after the reset procedure.

NOTE: If the TFC selection exchange has been initiated by sending the RLC Entity Info parameter to MAC, the RLC entity may delay the RLC SDUs discard in the transmitting side of the AM RLC entity until the end of the next TTI.

### 11.4.3.1 RESET ACK PDU contents to set

The Receiver shall:

- set the hyper frame number indicator field (HFNI) to the currently highest used HFN (DL HFN when the RESET ACK PDU is sent by UTRAN or UL HFN when the RESET ACK PDU is sent by the UE);
- set the RSN field to the same value as in the corresponding received RESET PDU.

# 11.4.4 Reception of the RESET ACK PDU by the Sender

Upon reception of a RESET ACK PDU, the Sender shall:

- if the Sender has already transmitted a RESET PDU which has not been yet acknowledged by a RESET ACK PDU:
  - if the received RSN value is the same as the one in the corresponding RESET PDU:
    - set the HFN value (DL HFN when the RESET ACK PDU is received in UE or UL HFN when the RESET ACK PDU is received in UTRAN) to the HFNI field of the received RESET ACK PDU;

- reset the state variables described in subclause 9.4 to their initial values;
- stop all the timers described in subclause 9.5;
- reset configurable parameters to their configured values;
- discard all RLC PDUs in the receiving side of the AM RLC entity;
- discard all RLC SDUs that were transmitted before the reset in the transmitting side of the AM RLC entity;
- increase with one the UL HFN and DL HFN, and the updated HFN values shall be used for the first transmitted and received AMD PDUs after the reset procedure;
- otherwise (if the received RSN value is not the same as the one in the corresponding RESET PDU):
  - discard the RESET ACK PDU;
- otherwise (if the Sender has not transmitted a RESET PDU which has not been yet acknowledged by a RESET ACK PDU):
  - discard the RESET ACK PDU.

NOTE: If the TFC selection exchange has been initiated by sending the RLC Entity Info parameter to MAC, the RLC entity may delay the RLC SDUs discard in the transmitting side until the end of the next TTI.

## 11.4.4a Reached maximum number of attempts

If VT(RST) = MaxRST, the Sender shall:

- terminate the ongoing RLC RESET procedure;
- stop the timer Timer\_RST if it was started;
- indicate unrecoverable error to upper layer.

### 11.4.5 Abnormal cases

### 11.4.5.1 Timer\_RST timeout

If Timer\_RST expires before the reset procedure is terminated, the Sender shall:

- increment VT(RST) by one;
- if VT(RST)<MaxRST:
  - set the RESET PDU as previously transmitted (even if additional SDUs were discarded in the mean-time);
  - transmit the RESET PDU;
  - restart Timer\_RST.
- else (if VT(RST) = MaxRST):
  - perform the actions specified in subclause 11.4.4a.

#### 11.4.5.2 Void

### 11.4.5.3 Reception of the RESET PDU by the Sender

Upon reception of a RESET PDU, the Sender shall:

- submit a RESET ACK PDU to the lower layer with the content set as specified in subclause 11.4.3.1;
- reset the state variables described in subclause 9.4 except VT(RST) to their initial values;
- stop all the timers described in subclause 9.5 except Timer\_RST;
- reset configurable parameters to their configured values;
- discard all RLC PDUs in the receiving side of the AM RLC entity;
- discard all RLC SDUs that were transmitted before the reset in the transmitting side of the AM RLC entity;
- set the HFN (DL HFN when the RESET PDU is received in UE or UL HFN when the RESET PDU is received in UTRAN) equal to the HFNI field in the received RESET PDU;
- increase with one the UL HFN and DL HFN, and the updated HFN values shall be used for the first transmitted and received AMD PDUs after the reset procedure.

NOTE: If the TFC selection exchange has been initiated by sending the RLC Entity Info parameter to MAC, the RLC entity may delay the RLC SDUs discard in the transmitting side until the end of the next TTI.

# 3GPP TSG-RAN WG2 #31 Stockholm, Sweden, 19th – 23rd August 2002

CHANGE REQUEST						CR-Form-v7	
*	25.	.322 CR 203	<b>≋ rev</b>	<b>-</b> #	Current vers	ion: <b>4.5.0</b>	æ
For <u>HELP</u> on us	sing t	his form, see bottom	of this page or	look at the	e pop-up text	over the ¥ syr	nbols.
Proposed change affects: UICC apps# ME X Radio Access Network X Core Network							
Title: ♯	Cor	rections to RLC RES	SET procedure				
Source: #	TS	G-RAN WG2.					
Work item code: ₩	TEI				Date: ₩	21/08/2002	
Category: 第	Detai	one of the following cat  F (correction)  A (corresponds to a co  B (addition of feature),  C (functional modification  iled explanations of the  und in 3GPP TR 21.900	orrection in an ear ion of feature) n) above categories		2 R96 R97 R98 R99 Rel-4 Rel-5	Rel-4 the following rele (GSM Phase 2) (Release 1996) (Release 1997) (Release 1998) (Release 1999) (Release 4) (Release 5) (Release 6)	eases:
Reason for change	: X	The current RLC RI simultaneous RESE			HFN out-of-sy	nc problem wh	nen
Summary of chang	when the Sender of the RESET PDU receives another RESET PDD peer before receving its corresponding RESET ACK PDU, the Sensetting the HFN equal to the HFNI field in the received RESET PDI increase the HFN values.  Impact analysis: Impact is isolated to the simultaneous RLC RESET procedure. The essential, but can be seen as a correction to an earlier CR producing or UTRAN does not follow this change, the HFNs will be out-of-synsimultaneous RLC RESET procedure			, the Sender, a SET PDU, sha dure. The chan R producing err	fter ill not age is or. If UE		
Consequences if not approved:	Ж	HFN values will still	be out-of-sync	after the s	simultaneous	RESET proced	dure.
Clauses affected:	ж	11.4.5.3					
Other specs affected:	¥	Y N X Other core sp X Test specifica X O&M Specific	ations	*			
Other comments:	$\mathfrak{H}$						

**How to create CRs using this form:** 

- 1) Fill out the above form. The symbols above marked # contain pop-up help information about the field that they are closest to.
- 2) Obtain the latest version for the release of the specification to which the change is proposed. Use the MS Word "revision marks" feature (also known as "track changes") when making the changes. All 3GPP specifications can be downloaded from the 3GPP server under <a href="ftp://ftp.3gpp.org/specs/">ftp://ftp.3gpp.org/specs/</a> For the latest version, look for the directory name with the latest date e.g. 2001-03 contains the specifications resulting from the March 2001 TSG meetings.
- 3) With "track changes" disabled, paste the entire CR form (use CTRL-A to select it) into the specification just in front of the clause containing the first piece of changed text. Delete those parts of the specification which are not relevant to the change request.

## 11.4 RLC reset procedure

### 11.4.1 General

The RLC reset procedure is used to reset two RLC peer entities, which are operating in acknowledged mode. Figure 11.4 below illustrates the elementary procedure for an RLC reset. During the reset procedure the hyper frame numbers (HFN) in UTRAN and UE are synchronised. Two HFNs used for ciphering needs to be synchronised, DL HFN in downlink and UL HFN in uplink. In the reset procedure, the highest UL HFN and DL HFN used by the RLC entity in the transmitting sides, i.e. the HFNs associated with AMD PDUs of "Sequence Number"=VT(S)-1 if at least one AMD PDU had been transmitted or of "Sequence Number"=0 if no AMD PDU had been transmitted, are exchanged between UE and UTRAN.

The RESET PDUs and the RESET ACK PDUs have higher priority than AMD PDUs.




Figure 11.4: RLC reset procedure

#### 11.4.2 Initiation

The Sender shall:

- if one of the following triggers is detected:
- 1) "No\_Discard after MaxDAT number of retransmissions" is configured and VT(DAT) equals the value MaxDAT (see subclause 9.7.3.4);
- 2) VT(MRW) equals the value MaxMRW;
- 3) A STATUS PDU including "erroneous Sequence Number" is received (see clause 10);
  - stop transmitting any AMD PDU or STATUS PDU;
  - increment VT(RST) by 1;
  - if VT(RST) = MaxRST:
    - perform the actions specified in subclause 11.4.4a.
  - else (if VT(RST) < MaxRST):
    - submit a RESET PDU to the lower layer;
    - start the timer Timer\_RST.

NOTE: If the TFC selection exchange has been initiated by sending the RLC Entity Info parameter to MAC, the RLC entity may delay the RLC reset procedure until the end of the next TTI.

When a reset procedure has been initiated it can only be ended upon reception of a RESET ACK PDU with the same RSN value as in the corresponding RESET PDU, or upon request of re-establishment or release from upper layer, a reset procedure is not interrupted by the reception of a RESET PDU from the peer entity.

#### 11.4.2.1 RESET PDU contents to set

The Sender shall:

- set the HFNI field to the currently highest used HFN (DL HFN when the RESET PDU is sent by UTRAN or UL HFN when the RESET PDU is sent by the UE);
- set the RSN field to the sequence number of the RESET PDU. The sequence number of the first RESET PDU after the AM entity is established or re-established shall be "0". This sequence number is incremented every time a new RESET PDU is transmitted, but not when a RESET PDU is retransmitted.

## 11.4.3 Reception of the RESET PDU by the Receiver

Upon reception of a RESET PDU the Receiver shall:

- if the RSN value in the RESET PDU is the same as the RSN value in the last received RESET PDU:
  - only submit a RESET ACK PDU to the lower layer with the contents set exactly as in the last transmitted RESET ACK PDU (i.e., in this case the RLC entity is not reset).
- if the RESET PDU is the first RESET PDU received since the entity was (re-)established or the RSN value is different from the RSN value in the last received RESET PDU:
  - submit a RESET ACK PDU to the lower layer with the content set as specified in subclause 11.4.3.1;
  - reset the state variables described in subclause 9.4 except VT(RST) to their initial values;
  - stop all the timers described in subclause 9.5 except Timer\_RST;
  - reset configurable parameters to their configured values;
  - discard all RLC PDUs in the receiving side of the AM RLC entity;
  - discard all RLC SDUs that were transmitted before the reset in the transmitting side of the AM RLC entity;
  - set the HFN (DL HFN when the RESET PDU is received in UE or UL HFN when the RESET PDU is received in UTRAN) equal to the HFNI field in the received RESET PDU;
  - increase with one the UL HFN and DL HFN, and the updated HFN values shall be used for the first transmitted and received AMD PDUs after the reset procedure.

NOTE: If the TFC selection exchange has been initiated by sending the RLC Entity Info parameter to MAC, the RLC entity may delay the RLC SDUs discard in the transmitting side of the AM RLC entity until the end of the next TTI.

### 11.4.3.1 RESET ACK PDU contents to set

The Receiver shall:

- set the hyper frame number indicator field (HFNI) to the currently highest used HFN (DL HFN when the RESET ACK PDU is sent by UTRAN or UL HFN when the RESET ACK PDU is sent by the UE);
- set the RSN field to the same value as in the corresponding received RESET PDU.

# 11.4.4 Reception of the RESET ACK PDU by the Sender

Upon reception of a RESET ACK PDU, the Sender shall:

- if the Sender has already transmitted a RESET PDU which has not been yet acknowledged by a RESET ACK PDU:
  - if the received RSN value is the same as the one in the corresponding RESET PDU:
    - set the HFN value (DL HFN when the RESET ACK PDU is received in UE or UL HFN when the RESET ACK PDU is received in UTRAN) to the HFNI field of the received RESET ACK PDU;

- reset the state variables described in subclause 9.4 to their initial values;
- stop all the timers described in subclause 9.5;
- reset configurable parameters to their configured values;
- discard all RLC PDUs in the receiving side of the AM RLC entity;
- discard all RLC SDUs that were transmitted before the reset in the transmitting side of the AM RLC entity;
- increase with one the UL HFN and DL HFN, and the updated HFN values shall be used for the first transmitted and received AMD PDUs after the reset procedure;
- otherwise (if the received RSN value is not the same as the one in the corresponding RESET PDU):
  - discard the RESET ACK PDU;
- otherwise (if the Sender has not transmitted a RESET PDU which has not been yet acknowledged by a RESET ACK PDU):
  - discard the RESET ACK PDU.

NOTE: If the TFC selection exchange has been initiated by sending the RLC Entity Info parameter to MAC, the RLC entity may delay the RLC SDUs discard in the transmitting side until the end of the next TTI.

## 11.4.4a Reached maximum number of attempts

If VT(RST) = MaxRST, the Sender shall:

- terminate the ongoing RLC RESET procedure;
- stop the timer Timer\_RST if it was started;
- indicate unrecoverable error to upper layer.

### 11.4.5 Abnormal cases

### 11.4.5.1 Timer\_RST timeout

If Timer\_RST expires before the reset procedure is terminated, the Sender shall:

- increment VT(RST) by one;
- if VT(RST)<MaxRST:
  - set the RESET PDU as previously transmitted (even if additional SDUs were discarded in the mean-time);
  - transmit the RESET PDU;
  - restart Timer\_RST.
- else (if VT(RST) = MaxRST):
  - perform the actions specified in subclause 11.4.4a.

#### 11.4.5.2 Void

### 11.4.5.3 Reception of the RESET PDU by the Sender

Upon reception of a RESET PDU, the Sender shall:

- submit a RESET ACK PDU to the lower layer with the content set as specified in subclause 11.4.3.1;
- reset the state variables described in subclause 9.4 except VT(RST) to their initial values;
- stop all the timers described in subclause 9.5 except Timer\_RST;
- reset configurable parameters to their configured values;
- discard all RLC PDUs in the receiving side of the AM RLC entity;
- discard all RLC SDUs that were transmitted before the reset in the transmitting side of the AM RLC entity;
- set the HFN (DL HFN when the RESET PDU is received in UE or UL HFN when the RESET PDU is received in UTRAN) equal to the HFNI field in the received RESET PDU;
- increase with one the UL HFN and DL HFN, and the updated HFN values shall be used for the first transmitted and received AMD PDUs after the reset procedure.

NOTE: If the TFC selection exchange has been initiated by sending the RLC Entity Info parameter to MAC, the RLC entity may delay the RLC SDUs discard in the transmitting side until the end of the next TTI.

# 3GPP TSG-RAN WG2 #31 Stockholm, Sweden, 19th – 23rd August 2002

CHANGE REQUEST						CR-Form-v7	
*	2 <mark>5.322</mark> CR	204	жrev	<b>-</b> #	Current vers	5.1.0	¥
For <u>HELP</u> on us	ng this form, se	e bottom of this	s page or l	ook at the	e pop-up text	over the 光 syi	mbols.
Proposed change a	ects: UICC	appsЖ	ME X	Radio Ad	ccess Networ	rk X Core Ne	etwork
Title: #	Corrections to	RLC RESET pr	ocedure				
Source: #	TSG-RAN WG	2.					
Work item code: ₩	ΤΕΙ				<i>Date:</i> ♯	21/08/2002	
Category: 第	se one of the fole  F (correction  A (correspon  B (addition of  C (functional  D (editorial)	nds to a correction of feature), I modification of the modification of the above	on in an earl feature)		2	Rel-5 the following relations (GSM Phase 2) (Release 1996) (Release 1997) (Release 1998) (Release 1999) (Release 4) (Release 5) (Release 6)	
Reason for change		nt RLC RESET ous RESET pro			HFN out-of-sy	ync problem w	hen
Summary of chang	when the Sender of the RESET PDU receives another RESET PDD peer before receving its corresponding RESET ACK PDU, the Sensetting the HFN equal to the HFNI field in the received RESET PDU increase the HFN values.  Impact analysis: Impact is isolated to the simultaneous RLC RESET procedure. The essential, but can be seen as a correction to an earlier CR producing or UTRAN does not follow this change, the HFNs will be out-of-synsimultaneous RLC RESET procedure			, the Sender, a ESET PDU, sha dure. The char R producing eri	after all not age is or. If UE		
Consequences if not approved:	₩ HFN value	es will still be ou	ut-of-sync	after the s	simultaneous	RESET proce	dure.
Clauses affected:	第 11.4.5.3						
Other specs affected:	X Test	er core specifications  ### Specifications		*			
Other comments:	<b></b>						

**How to create CRs using this form:** 

- 1) Fill out the above form. The symbols above marked # contain pop-up help information about the field that they are closest to.
- 2) Obtain the latest version for the release of the specification to which the change is proposed. Use the MS Word "revision marks" feature (also known as "track changes") when making the changes. All 3GPP specifications can be downloaded from the 3GPP server under <a href="ftp://ftp.3gpp.org/specs/">ftp://ftp.3gpp.org/specs/</a> For the latest version, look for the directory name with the latest date e.g. 2001-03 contains the specifications resulting from the March 2001 TSG meetings.
- 3) With "track changes" disabled, paste the entire CR form (use CTRL-A to select it) into the specification just in front of the clause containing the first piece of changed text. Delete those parts of the specification which are not relevant to the change request.

# 11.4 RLC reset procedure

## 11.4.1 General

The RLC reset procedure is used to reset two RLC peer entities, which are operating in acknowledged mode. Figure 11.4 below illustrates the elementary procedure for an RLC reset. During the reset procedure the hyper frame numbers (HFN) in UTRAN and UE are synchronised. Two HFNs used for ciphering needs to be synchronised, DL HFN in downlink and UL HFN in uplink. In the reset procedure, the highest UL HFN and DL HFN used by the RLC entity in the transmitting sides, i.e. the HFNs associated with AMD PDUs of "Sequence Number"=VT(S)-1 if at least one AMD PDU had been transmitted or of "Sequence Number"=0 if no AMD PDU had been transmitted, are exchanged between UE and UTRAN.

The RESET PDUs and the RESET ACK PDUs have higher priority than AMD PDUs.




Figure 11.4: RLC reset procedure

### 11.4.2 Initiation

The Sender shall:

- if one of the following triggers is detected:
- 1) "No\_Discard after MaxDAT number of retransmissions" is configured and VT(DAT) equals the value MaxDAT (see subclause 9.7.3.4);
- 2) VT(MRW) equals the value MaxMRW;
- 3) A STATUS PDU including "erroneous Sequence Number" is received (see clause 10);
  - stop transmitting any AMD PDU or STATUS PDU;
  - increment VT(RST) by 1;
  - if VT(RST) = MaxRST:
    - perform the actions specified in subclause 11.4.4a.
  - else (if VT(RST) < MaxRST):
    - submit a RESET PDU to the lower layer;
    - start the timer Timer\_RST.

NOTE: If the TFC selection exchange has been initiated by sending the RLC Entity Info parameter to MAC, the RLC entity may delay the RLC reset procedure until the end of the next TTI.

When a reset procedure has been initiated it can only be ended upon reception of a RESET ACK PDU with the same RSN value as in the corresponding RESET PDU, or upon request of re-establishment or release from upper layer, a reset procedure is not interrupted by the reception of a RESET PDU from the peer entity.

### 11.4.2.1 RESET PDU contents to set

The Sender shall:

- set the HFNI field to the currently highest used HFN (DL HFN when the RESET PDU is sent by UTRAN or UL HFN when the RESET PDU is sent by the UE);
- set the RSN field to the sequence number of the RESET PDU. The sequence number of the first RESET PDU after the AM entity is established or re-established shall be "0". This sequence number is incremented every time a new RESET PDU is transmitted, but not when a RESET PDU is retransmitted.

# 11.4.3 Reception of the RESET PDU by the Receiver

Upon reception of a RESET PDU the Receiver shall:

- if the RSN value in the RESET PDU is the same as the RSN value in the last received RESET PDU:
  - only submit a RESET ACK PDU to the lower layer with the contents set exactly as in the last transmitted RESET ACK PDU (i.e., in this case the RLC entity is not reset).
- if the RESET PDU is the first RESET PDU received since the entity was (re-)established or the RSN value is different from the RSN value in the last received RESET PDU:
  - submit a RESET ACK PDU to the lower layer with the content set as specified in subclause 11.4.3.1;
  - reset the state variables described in subclause 9.4 except VT(RST) to their initial values;
  - stop all the timers described in subclause 9.5 except Timer\_RST;
  - reset configurable parameters to their configured values;
  - discard all RLC PDUs in the receiving side of the AM RLC entity;
  - discard all RLC SDUs that were transmitted before the reset in the transmitting side of the AM RLC entity;
  - set the HFN (DL HFN when the RESET PDU is received in UE or UL HFN when the RESET PDU is received in UTRAN) equal to the HFNI field in the received RESET PDU;
  - increase with one the UL HFN and DL HFN, and the updated HFN values shall be used for the first transmitted and received AMD PDUs after the reset procedure.

NOTE: If the TFC selection exchange has been initiated by sending the RLC Entity Info parameter to MAC, the RLC entity may delay the RLC SDUs discard in the transmitting side of the AM RLC entity until the end of the next TTI.

## 11.4.3.1 RESET ACK PDU contents to set

The Receiver shall:

- set the hyper frame number indicator field (HFNI) to the currently highest used HFN (DL HFN when the RESET ACK PDU is sent by UTRAN or UL HFN when the RESET ACK PDU is sent by the UE);
- set the RSN field to the same value as in the corresponding received RESET PDU.

# 11.4.4 Reception of the RESET ACK PDU by the Sender

Upon reception of a RESET ACK PDU, the Sender shall:

- if the Sender has already transmitted a RESET PDU which has not been yet acknowledged by a RESET ACK PDU:
  - if the received RSN value is the same as the one in the corresponding RESET PDU:
    - set the HFN value (DL HFN when the RESET ACK PDU is received in UE or UL HFN when the RESET ACK PDU is received in UTRAN) to the HFNI field of the received RESET ACK PDU;

- reset the state variables described in subclause 9.4 to their initial values;
- stop all the timers described in subclause 9.5;
- reset configurable parameters to their configured values;
- discard all RLC PDUs in the receiving side of the AM RLC entity;
- discard all RLC SDUs that were transmitted before the reset in the transmitting side of the AM RLC entity;
- increase with one the UL HFN and DL HFN, and the updated HFN values shall be used for the first transmitted and received AMD PDUs after the reset procedure;
- otherwise (if the received RSN value is not the same as the one in the corresponding RESET PDU):
  - discard the RESET ACK PDU;
- otherwise (if the Sender has not transmitted a RESET PDU which has not been yet acknowledged by a RESET ACK PDU):
  - discard the RESET ACK PDU.

# 11.4.4a Reached maximum number of attempts

If VT(RST) = MaxRST, the Sender shall:

- terminate the ongoing RLC RESET procedure;
- stop the timer Timer\_RST if it was started;
- indicate unrecoverable error to upper layer.

## 11.4.5 Abnormal cases

## 11.4.5.1 Timer\_RST timeout

If Timer\_RST expires before the reset procedure is terminated, the Sender shall:

- increment VT(RST) by one;
- if VT(RST)<MaxRST:
  - set the RESET PDU as previously transmitted (even if additional SDUs were discarded in the mean-time);
  - transmit the RESET PDU;
  - restart Timer\_RST.
- else (if VT(RST) = MaxRST):
  - perform the actions specified in subclause 11.4.4a.

### 11.4.5.2 Void

## 11.4.5.3 Reception of the RESET PDU by the Sender

Upon reception of a RESET PDU, the Sender shall:

- submit a RESET ACK PDU to the lower layer with the content set as specified in subclause 11.4.3.1;
- reset the state variables described in subclause 9.4 except VT(RST) to their initial values;
- stop all the timers described in subclause 9.5 except Timer\_RST;
- reset configurable parameters to their configured values;
- discard all RLC PDUs in the receiving side of the AM RLC entity;
- discard all RLC SDUs that were transmitted before the reset in the transmitting side of the AM RLC entity;
- set the HFN (DL HFN when the RESET PDU is received in UE or UL HFN when the RESET PDU is received in UTRAN) equal to the HFNI field in the received RESET PDU;
- increase with one the UL HFN and DL HFN, and the updated HFN values shall be used for the first transmitted and received AMD PDUs after the reset procedure.

# 3GPP TSG-RAN WG2 Meeting #31 Stockholm, Sweden, 19th – 23rd August, 2002

CHANGE REQUEST										
×	25.322 CR	205	жrev	-	¥	Current version:	3.11.0	æ		
- 450										

For <u>HELP</u> o	using thi	s form, see bottom of th	is page or look at	the pop-up tex	t over the ₩ symbols.
Proposed chan	e affects	: UICC appsЖ <mark></mark>	ME X Radio	Access Netwo	ork X Core Network
Title:	₩ Corre	ections on handling of tir	ners during a RLC	reset or re-es	tablishment
		-	-		
Source:	₩ TSG-F	RAN WG2			
Work item code	ж TEI			Date: #	22/08/2002
Category:	ж <mark>F</mark>			Release: #	R99
		<u>ne</u> of the following categori	es:		f the following releases:
		(correction)		2	(GSM Phase 2)
		(corresponds to a correct	on in an earlier relea	,	(Release 1996)
		(addition of feature),	footure)	R97	(Release 1997)
		(functional modification of	reature)	R98 R99	(Release 1998)
		(editorial modification) d explanations of the above	e categories can	Rel-4	(Release 1999) (Release 4)
		nd in 3GPP TR 21.900.	e categories carr	Rel-5	(Release 5)
	50 1001	10 11 000 1 11 11 11 11 11 11 11 11 11 1		Rel-6	(Release 6)

# Reason for change: #

- 1. Handling of timers during a RLC re-establishment is not specified in subclause 9.7.7.
- 2. By the current specification, all the timers except Timer RST shall be stoped during a RLC reset. This behaviour might lead to deadlock for cases that not all the polling functions and STATUS transmission triggers are configured.
- 3. For SDUs that are not discarded during reset, the corresponding Timer\_Discard is stopped by the current specification. This will change the QoS requirement of the SDUs.

#### Summary of change: ₩

- 1. When a RLC UM entity is re-established, the RLC UM entity shall not stop Timer Discard if the RLC SDU is not discarded.
- 4.2. When a RLC AM entity is re-established, the RLC AM entity shall stop all timers described in subclause 9.5 and startexcept Timer\_Poll\_Periodic and Timer Status Periodic.
- 2.3. Upon reception of a RESET PDU or a RESET ACK PDU, the RLC entity shall stop all the timers described in subclause 9.5 except Timer\_RST, Timer\_Discard, Timer\_Poll\_Periodic, and Timer\_Status\_Periodic.

# **Impact Analysis:**

- 1. The affected functionalities are isolated in timer handling during RLC reset and reconfiguration.
- Since the corrected behaviours do not affect the peer entity, there are no foreseen backward compatibility problems.

Consequences if not approved:

# Deadlock probably occurs after a RLC reset or a RLC re-establishment.

Clauses affected: **8** 9.7.7, 11.4.3, 11.4.4, 11.4.5.3.

Other specs affected:	¥	Y N X X	Other core specifications Test specifications O&M Specifications	¥	
Other comments:	æ				

### **How to create CRs using this form:**

Comprehensive information and tips about how to create CRs can be found at <a href="http://www.3gpp.org/specs/CR.htm">http://www.3gpp.org/specs/CR.htm</a>. Below is a brief summary:

- 1) Fill out the above form. The symbols above marked # contain pop-up help information about the field that they are closest to.
- 2) Obtain the latest version for the release of the specification to which the change is proposed. Use the MS Word "revision marks" feature (also known as "track changes") when making the changes. All 3GPP specifications can be downloaded from the 3GPP server under <a href="ftp://ftp.3gpp.org/specs/">ftp://ftp.3gpp.org/specs/</a> For the latest version, look for the directory name with the latest date e.g. 2001-03 contains the specifications resulting from the March 2001 TSG meetings.
- 3) With "track changes" disabled, paste the entire CR form (use CTRL-A to select it) into the specification just in front of the clause containing the first piece of changed text. Delete those parts of the specification which are not relevant to the change request.

# 9.7.7 RLC re-establishment function for acknowledged and unacknowledged mode

The upper layers may re-establish an RLC entity.

The RLC re-establishment function is applicable for AM and UM and is used when upper layers request an RLC entity to be re-established.

When an RLC entity is re-established by upper layers, the RLC entity shall:

- reset the state variables to their initial value;
- set the configurable parameters to their configured value;
- set the hyper frame number (HFN) in UL and DL to the value configured by upper layers;
- if the RLC entity is operating in unacknowledged mode:
  - if it is a receiving UM RLC entity:
    - discard all UMD PDUs;
  - if it is a transmitting UM RLC entity:
    - discard the RLC SDUs for which one or more segments have been submitted to a lower layer;
    - not stop Timer\_Discard if the RLC SDU is not discarded;
- otherwise if the RLC entity is operating in acknowledged mode:
  - discard all AMD PDUs and control PDUs in both the receiving side and the transmitting side of the RLC entity;
  - stop all timers described in subclause 9.5 except Timer Discard, Timer Poll Periodic and Timer Status Periodic.
  - start Timer\_Poll\_Periodic and Timer\_Status\_Periodic if they are configured.

NOTE: If the TFC selection exchange has been initiated by sending the RLC Entity Info parameter to MAC, the RLC entity may delay the re-establishment function until the end of the next TTI.

# 11.4 RLC reset procedure

## 11.4.1 General

The RLC reset procedure is used to reset two RLC peer entities, which are operating in acknowledged mode. Figure 11.4 below illustrates the elementary procedure for an RLC reset. During the reset procedure the hyper frame numbers (HFN) in UTRAN and UE are synchronised. Two HFNs used for ciphering needs to be synchronised, DL HFN in downlink and UL HFN in uplink. In the reset procedure, the highest UL HFN and DL HFN used by the RLC entity in the transmitting sides, i.e. the HFNs associated with AMD PDUs of "Sequence Number"=VT(S)-1 if at least one AMD PDU had been transmitted or of "Sequence Number"=0 if no AMD PDU had been transmitted, are exchanged between UE and UTRAN.

The RESET PDUs and the RESET ACK PDUs have higher priority than AMD PDUs.

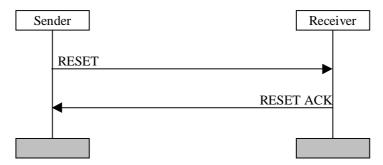


Figure 11.4: RLC reset procedure

## 11.4.2 Initiation

The Sender shall:

- if one of the following triggers is detected:
- 1) "No\_Discard after MaxDAT number of retransmissions" is configured and VT(DAT) equals the value MaxDAT (see subclause 9.7.3.4);
- 2) VT(MRW) equals the value MaxMRW;
- 3) A STATUS PDU including "erroneous Sequence Number" is received (see clause 10);
  - stop transmitting any AMD PDU or STATUS PDU;
  - increment VT(RST) by 1;
  - if VT(RST) = MaxRST:
    - the Sender may submit to the lower layer a RESET PDU;
    - perform the actions specified in subclause 11.4.4a.
  - else (if VT(RST) < MaxRST):
    - submit a RESET PDU to the lower layer;
    - start the timer Timer\_RST.

NOTE: If the TFC selection exchange has been initiated by sending the RLC Entity Info parameter to MAC, the RLC entity may delay the RLC reset procedure until the end of the next TTI.

When a reset procedure has been initiated it can only be ended upon reception of a RESET ACK PDU with the same RSN value as in the corresponding RESET PDU, or upon request of re-establishment or release from upper layer, a reset procedure is not interrupted by the reception of a RESET PDU from the peer entity.

### 11.4.2.1 RESET PDU contents to set

The Sender shall:

- set the HFNI field to the currently highest used HFN (DL HFN when the RESET PDU is sent by UTRAN or UL HFN when the RESET PDU is sent by the UE);
- set the RSN field to the sequence number of the RESET PDU. The sequence number of the first RESET PDU after the AM entity is established or re-established shall be "0". This sequence number is incremented every time a new RESET PDU is transmitted, but not when a RESET PDU is retransmitted.

# 11.4.3 Reception of the RESET PDU by the Receiver

Upon reception of a RESET PDU the Receiver shall:

- if the RSN value in the RESET PDU is the same as the RSN value in the last received RESET PDU:
  - either only submit a RESET ACK PDU to the lower layer with the contents set exactly as in the last transmitted RESET ACK PDU (i.e., in this case the RLC entity is not reset); or
  - perform the actions specified below as if the RSN value was different from the RSN value in the last received RESET PDU.
- otherwise, if the RESET PDU is the first RESET PDU received since the entity was (re-)established or the RSN value is different from the RSN value in the last received RESET PDU:
  - submit a RESET ACK PDU to the lower layer with the content set as specified in subclause 11.4.3.1;
  - reset the state variables described in subclause 9.4 except VT(RST) to their initial values;
  - stop all the timers described in subclause 9.5 except Timer\_RST, <u>Timer\_Discard</u>, <u>Timer\_Poll\_Periodic</u>, and <u>Timer\_Status\_Periodic</u>;
  - reset configurable parameters to their configured values;
  - discard all RLC PDUs in the receiving side of the AM RLC entity;
  - discard all RLC SDUs that were transmitted before the reset in the transmitting side of the AM RLC entity;
  - set the HFN (DL HFN when the RESET PDU is received in UE or UL HFN when the RESET PDU is received in UTRAN) equal to the HFNI field in the received RESET PDU;
  - increase with one the UL HFN and DL HFN, and the updated HFN values shall be used for the first transmitted and received AMD PDUs after the reset procedure.

### 11.4.3.1 RESET ACK PDU contents to set

The Receiver shall:

- set the hyper frame number indicator field (HFNI) to the currently highest used HFN (DL HFN when the RESET ACK PDU is sent by UTRAN or UL HFN when the RESET ACK PDU is sent by the UE);
- set the RSN field to the same value as in the corresponding received RESET PDU.

# 11.4.4 Reception of the RESET ACK PDU by the Sender

Upon reception of a RESET ACK PDU, the Sender shall:

- if the Sender has already transmitted a RESET PDU which has not been yet acknowledged by a RESET ACK PDU:
  - if the received RSN value is the same as the one in the corresponding RESET PDU:
    - set the HFN value (DL HFN when the RESET ACK PDU is received in UE or UL HFN when the RESET ACK PDU is received in UTRAN) to the HFNI field of the received RESET ACK PDU;
    - reset the state variables described in subclause 9.4 to their initial values;
    - stop all the timers described in subclause 9.5 <u>except Timer\_Discard, Timer\_Poll\_Periodic, and Timer\_Status\_Periodic;</u>
    - reset configurable parameters to their configured values;
    - discard all RLC PDUs in the receiving side of the AM RLC entity;
    - discard all RLC SDUs that were transmitted before the reset in the transmitting side of the AM RLC entity;

- increase with one the UL HFN and DL HFN, and the updated HFN values shall be used for the first transmitted and received AMD PDUs after the reset procedure;
- otherwise (if the received RSN value is not the same as the one in the corresponding RESET PDU):
  - discard the RESET ACK PDU;
- otherwise (if the Sender has not transmitted a RESET PDU which has not been yet acknowledged by a RESET ACK PDU):
  - discard the RESET ACK PDU.

# 11.4.4a Reached maximum number of attempts

If VT(RST) = MaxRST, the Sender shall:

- terminate the ongoing RLC RESET procedure;
- stop the timer Timer\_RST if it was started;
- indicate unrecoverable error to upper layer.

# 11.4.5 Abnormal cases

## 11.4.5.1 Timer\_RST timeout

If Timer\_RST expires before the reset procedure is terminated, the Sender shall:

- increment VT(RST) by one;
- if VT(RST)<MaxRST:
  - set the RESET PDU as previously transmitted (even if additional SDUs were discarded in the mean-time);
  - transmit the RESET PDU;
  - restart Timer\_RST.
- else (if VT(RST) = MaxRST):
  - perform the actions specified in subclause 11.4.4a.

### 11.4.5.2 Void

# 11.4.5.3 Reception of the RESET PDU by the Sender

Upon reception of a RESET PDU, the Sender shall:

- submit a RESET ACK PDU to the lower layer with the content set as specified in subclause 11.4.3.1;
- reset the state variables described in subclause 9.4 except VT(RST) to their initial values;
- stop all the timers described in subclause 9.5 except Timer\_RST, <u>Timer\_Discard</u>, <u>Timer\_Poll\_Periodic</u>, and <u>Timer\_Status\_Periodic</u>;
- reset configurable parameters to their configured values;
- discard all RLC PDUs in the receiving side of the AM RLC entity;

- discard all RLC SDUs that were transmitted before the reset in the transmitting side of the AM RLC entity;
- set the HFN (DL HFN when the RESET PDU is received in UE or UL HFN when the RESET PDU is received in UTRAN) equal to the HFNI field in the received RESET PDU;
- increase with one the UL HFN and DL HFN, and the updated HFN values shall be used for the first transmitted and received AMD PDUs after the reset procedure.

# 3GPP TSG-RAN WG2 Meeting #31 Stockholm, Sweden, 19th – 23rd August, 2002

Stockholm, Sweden, 19th – 23rd August, 2002													
			C	HAN	GE	REQ	UE	ST					CR-Form-v7
*	25.	322	CR	206	9	∉ rev	-	ж	Current	t vers	ion:	4.5.0	¥
For <u>HELP</u> on u	ısing tl	his for	m, see	bottom o	f this p	page or	look	at the	e pop-up	text	over	the # sy	mbols.
Proposed change	affect	s: l	JICC ap	ps# 🔃		ME X	Ra	dio A	ccess N	etwoi	rk X	Core N	etwork
Title: Ж	Cor	rection	ns on h	andling of	f timer	s during	g a R	LC re	eset or re	e-est	ablish	nment	
Source: #			I WG2	J									
		) IVAI	1 11 02						<b>5</b>	4 - 00	00/	00/0000	
Work item code: ₩										te: ₩		08/2002	
Category: 第	H H ( L Detail	F (corr A (corr B (add C (fund D (edit led exp	rection) respond lition of to ctional no torial mo blanatior	wing categ s to a correfeature), nodification dification) as of the al R 21.900.	rection n of fea	ature)			2	n <u>e</u> of 16 17 18 19 11-4 11-5	(GSM (Rele (Rele (Rele (Rele (Rele	I-4 Illowing rei Illowing rei Illowing rei Illowing rei Illowing 1996, Illowing 1998, Illowing 1999, Illowing 1	) ) )
Reason for change	a. Ж	1. H	Handlin	g of timer	s durii	ng a RI	C re-	estal	olishmer	nt is r	not sn	ecified in	
· ·		2. E 0 2. E 3. F	Subclauding the color of the co	se 9.7.7. urrent sp RLC res olling fund Js that are piscard is quirement	ecifica et. Th ctions e not o stopp t of the	ation, all is beha and ST discarde ed by the SDUs	I the viour ATU ed du ne cu	timer migh S tra uring u	s except at lead to nsmission reset, the specific	t Time deacon trige e cor	er_RS dlock ggers respo . This	ST shall be for cases are confing swill char	oe stoped s that not igured.
Summary of chang	ge: #	4.2. ti 2.3.	imer [ _When imers d imer_S _Upon shall sto	RLC UM Discard if a RLC Al escribed Status_Pereception op all the to Discard, T	the RI M enti in sub eriodic of a F timers	C SDU ty is re- clause RESET describ	estal 9.5 a PDU ped ir	ot dis blishe and st or a n sub	carded. ed, the R artexcer RESET clause 9	RLC A ot Tin ACK 0.5 ex	M enner_F	tity shall Poll_Perion, the RLC Timer_R	stop all dic and
Consequences if not approved:	¥	Dead	dlock pr	obably o	ccurs a	after a F	RLC i	reset	or a RL(	C re-	estab	lishment.	
Clauses affected:	*	9.7.7	, 11.4.3	3, 11.4.4,	11.4.5	5.3.							
Other specs affected:	æ	Y N X X	Test s	core spec pecification	ons	ons	ж						

Other comments:

#### How to create CRs using this form:

 $\mathfrak{R}$ 

Comprehensive information and tips about how to create CRs can be found at <a href="http://www.3gpp.org/specs/CR.htm">http://www.3gpp.org/specs/CR.htm</a>. Below is a brief summary:

- 1) Fill out the above form. The symbols above marked \$\mathbb{X}\$ contain pop-up help information about the field that they are closest to.
- 2) Obtain the latest version for the release of the specification to which the change is proposed. Use the MS Word "revision marks" feature (also known as "track changes") when making the changes. All 3GPP specifications can be downloaded from the 3GPP server under <a href="ftp://ftp.3gpp.org/specs/">ftp://ftp.3gpp.org/specs/</a> For the latest version, look for the directory name with the latest date e.g. 2001-03 contains the specifications resulting from the March 2001 TSG meetings.
- 3) With "track changes" disabled, paste the entire CR form (use CTRL-A to select it) into the specification just in front of the clause containing the first piece of changed text. Delete those parts of the specification which are not relevant to the change request.

# 9.7.7 RLC re-establishment function for acknowledged and unacknowledged mode

The upper layers may re-establish an RLC entity.

The RLC re-establishment function is applicable for AM and UM and is used when upper layers request an RLC entity to be re-established.

When an RLC entity is re-established by upper layers, the RLC entity shall:

- reset the state variables to their initial value;
- set the configurable parameters to their configured value;
- set the hyper frame number (HFN) in UL and DL to the value configured by upper layers;
- if the RLC entity is operating in unacknowledged mode:
  - if it is a receiving UM RLC entity:
    - discard all UMD PDUs;
  - if it is a transmitting UM RLC entity:
    - discard the RLC SDUs for which one or more segments have been submitted to a lower layer;
    - not stop Timer\_Discard if the RLC SDU is not discarded;
- otherwise if the RLC entity is operating in acknowledged mode:
  - discard all AMD PDUs and control PDUs in both the receiving side and the transmitting side of the RLC entity;
  - stop all timers described in subclause 9.5 except Timer Poll Periodic and Timer Status Periodic.
  - start Timer Poll Periodic and Timer Status Periodic if they are configured.

NOTE: If the TFC selection exchange has been initiated by sending the RLC Entity Info parameter to MAC, the RLC entity may delay the re-establishment function until the end of the next TTI.

# 11.4 RLC reset procedure

# 11.4.1 General

The RLC reset procedure is used to reset two RLC peer entities, which are operating in acknowledged mode. Figure 11.4 below illustrates the elementary procedure for an RLC reset. During the reset procedure the hyper frame numbers (HFN) in UTRAN and UE are synchronised. Two HFNs used for ciphering needs to be synchronised, DL HFN in downlink and UL HFN in uplink. In the reset procedure, the highest UL HFN and DL HFN used by the RLC entity in the transmitting sides, i.e. the HFNs associated with AMD PDUs of "Sequence Number"=VT(S)-1 if at least one AMD PDU had been transmitted or of "Sequence Number"=0 if no AMD PDU had been transmitted, are exchanged between UE and UTRAN.

The RESET PDUs and the RESET ACK PDUs have higher priority than AMD PDUs.

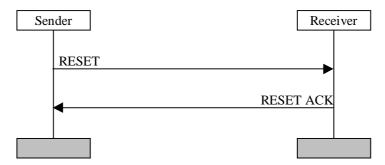


Figure 11.4: RLC reset procedure

## 11.4.2 Initiation

The Sender shall:

- if one of the following triggers is detected:
- 1) "No\_Discard after MaxDAT number of retransmissions" is configured and VT(DAT) equals the value MaxDAT (see subclause 9.7.3.4);
- 2) VT(MRW) equals the value MaxMRW;
- 3) A STATUS PDU including "erroneous Sequence Number" is received (see clause 10);
  - stop transmitting any AMD PDU or STATUS PDU;
  - increment VT(RST) by 1;
  - if VT(RST) = MaxRST:
    - perform the actions specified in subclause 11.4.4a.
  - else (if VT(RST) < MaxRST):
    - submit a RESET PDU to the lower layer;
    - start the timer Timer RST.

NOTE: If the TFC selection exchange has been initiated by sending the RLC Entity Info parameter to MAC, the RLC entity may delay the RLC reset procedure until the end of the next TTI.

When a reset procedure has been initiated it can only be ended upon reception of a RESET ACK PDU with the same RSN value as in the corresponding RESET PDU, or upon request of re-establishment or release from upper layer, a reset procedure is not interrupted by the reception of a RESET PDU from the peer entity.

# 11.4.2.1 RESET PDU contents to set

The Sender shall:

- set the HFNI field to the currently highest used HFN (DL HFN when the RESET PDU is sent by UTRAN or UL HFN when the RESET PDU is sent by the UE);
- set the RSN field to the sequence number of the RESET PDU. The sequence number of the first RESET PDU after the AM entity is established or re-established shall be "0". This sequence number is incremented every time a new RESET PDU is transmitted, but not when a RESET PDU is retransmitted.

# 11.4.3 Reception of the RESET PDU by the Receiver

Upon reception of a RESET PDU the Receiver shall:

- if the RSN value in the RESET PDU is the same as the RSN value in the last received RESET PDU:

- only submit a RESET ACK PDU to the lower layer with the contents set exactly as in the last transmitted RESET ACK PDU (i.e., in this case the RLC entity is not reset).
- if the RESET PDU is the first RESET PDU received since the entity was (re-)established or the RSN value is different from the RSN value in the last received RESET PDU:
  - submit a RESET ACK PDU to the lower layer with the content set as specified in subclause 11.4.3.1;
  - reset the state variables described in subclause 9.4 except VT(RST) to their initial values;
  - stop all the timers described in subclause 9.5 except Timer\_RST, <u>Timer\_Discard</u>, <u>Timer\_Poll\_Periodic</u>, and <u>Timer\_Status\_Periodic</u>;
  - reset configurable parameters to their configured values;
  - discard all RLC PDUs in the receiving side of the AM RLC entity;
  - discard all RLC SDUs that were transmitted before the reset in the transmitting side of the AM RLC entity;
  - set the HFN (DL HFN when the RESET PDU is received in UE or UL HFN when the RESET PDU is received in UTRAN) equal to the HFNI field in the received RESET PDU;
  - increase with one the UL HFN and DL HFN, and the updated HFN values shall be used for the first transmitted and received AMD PDUs after the reset procedure.

### 11.4.3.1 RESET ACK PDU contents to set

The Receiver shall:

- set the hyper frame number indicator field (HFNI) to the currently highest used HFN (DL HFN when the RESET ACK PDU is sent by UTRAN or UL HFN when the RESET ACK PDU is sent by the UE);
- set the RSN field to the same value as in the corresponding received RESET PDU.

# 11.4.4 Reception of the RESET ACK PDU by the Sender

Upon reception of a RESET ACK PDU, the Sender shall:

- if the Sender has already transmitted a RESET PDU which has not been yet acknowledged by a RESET ACK PDU:
  - if the received RSN value is the same as the one in the corresponding RESET PDU:
    - set the HFN value (DL HFN when the RESET ACK PDU is received in UE or UL HFN when the RESET ACK PDU is received in UTRAN) to the HFNI field of the received RESET ACK PDU;
    - reset the state variables described in subclause 9.4 to their initial values:
    - stop all the timers described in subclause 9.5 <u>except Timer Discard, Timer Poll Periodic, and Timer Status Periodic;</u>
    - reset configurable parameters to their configured values;
    - discard all RLC PDUs in the receiving side of the AM RLC entity;
    - discard all RLC SDUs that were transmitted before the reset in the transmitting side of the AM RLC entity;
    - increase with one the UL HFN and DL HFN, and the updated HFN values shall be used for the first transmitted and received AMD PDUs after the reset procedure;
  - otherwise (if the received RSN value is not the same as the one in the corresponding RESET PDU):

- discard the RESET ACK PDU;
- otherwise (if the Sender has not transmitted a RESET PDU which has not been yet acknowledged by a RESET ACK PDU):
  - discard the RESET ACK PDU.

# 11.4.4a Reached maximum number of attempts

If VT(RST) = MaxRST, the Sender shall:

- terminate the ongoing RLC RESET procedure;
- stop the timer Timer\_RST if it was started;
- indicate unrecoverable error to upper layer.

# 11.4.5 Abnormal cases

## 11.4.5.1 Timer\_RST timeout

If Timer\_RST expires before the reset procedure is terminated, the Sender shall:

- increment VT(RST) by one;
- if VT(RST)<MaxRST:
  - set the RESET PDU as previously transmitted (even if additional SDUs were discarded in the mean-time);
  - transmit the RESET PDU;
  - restart Timer\_RST.
- else (if VT(RST) = MaxRST):
  - perform the actions specified in subclause 11.4.4a.

### 11.4.5.2 Void

### 11.4.5.3 Reception of the RESET PDU by the Sender

Upon reception of a RESET PDU, the Sender shall:

- submit a RESET ACK PDU to the lower layer with the content set as specified in subclause 11.4.3.1;
- reset the state variables described in subclause 9.4 except VT(RST) to their initial values;
- stop all the timers described in subclause 9.5 except Timer\_RST, <u>Timer\_Discard</u>, <u>Timer\_Poll\_Periodic</u>, and <u>Timer\_Status\_Periodic</u>;
- reset configurable parameters to their configured values;
- discard all RLC PDUs in the receiving side of the AM RLC entity;
- discard all RLC SDUs that were transmitted before the reset in the transmitting side of the AM RLC entity;
- set the HFN (DL HFN when the RESET PDU is received in UE or UL HFN when the RESET PDU is received in UTRAN) equal to the HFNI field in the received RESET PDU;

- increase with one the UL HFN and DL HFN, and the updated HFN values shall be used for the first transmitted and received AMD PDUs after the reset procedure.

NOTE: If the TFC selection exchange has been initiated by sending the RLC Entity Info parameter to MAC, the RLC entity may delay the RLC SDUs discard in the transmitting side until the end of the next TTI.

# 3GPP TSG-RAN WG2 Meeting #31 Stockholm, Sweden, 19th – 23rd August, 2002

,	,								CR-Form-v7
CHANGE REQUEST									
¥ 2	5.322 CI	<b>207</b>	жrev	<b>-</b> 3	⊯ Curi	rent versi	ion:	5.1.0	ж
For <u>HELP</u> on usin	g this form, s	see bottom of thi	s page or	look at	t the pop	o-up text	over th	ne Ж syri	mbols.
Proposed change affe		C apps <b></b>				s Networ			twork
Title: # C	Corrections o	n handling of tim	ners during	a RLC	C reset of	or re-esta	ablishm	nent	
Source: # T	SG-RAN W	G2							
Work item code: ₩ ा	El					Date: ♯	22/08	3/2002	
De	se one of the f F (correction A (corresp B (addition C (function D (editoria	onds to a correction of feature), which is the seature), which is the modification of the modifications of the above	on in an ear feature)		Us	R96 R97 R98 R99 Rel-4 Rel-5	the follo (GSM I (Releas (Releas (Releas	owing rele Phase 2) se 1996) se 1997) se 1998) se 1999) se 4)	eases:
Reason for change:	¥ 1 Hand	dling of timers di	ıring a RI	C re-es	stahlishr	ment is n	ot spec	cified in	
Reason for change.	<ol> <li>Handling of timers during a RLC re-establishment is not specified in subclause 9.7.7.</li> <li>By the current specification, all the timers except Timer_RST shall be stoped during a RLC reset. This behaviour might lead to deadlock for cases that not all the polling functions and STATUS transmission triggers are configured.</li> <li>For SDUs that are not discarded during reset, the corresponding Timer_Discard is stopped by the current specification. This will change the QoS requirement of the SDUs.</li> </ol>								that not gured.
Summary of change:	Time 4.2. WI time Time 2.3. Up	n a RLC UM enter Discard if the enter a RLC AM enter a RLC AM enter described in start and the enter a RLC and enter a RLC um enter a	RLC SDU ntity is re- subclause 9 dic. a RESET lers describ	is not establis 9.5 and PDU or ed in s	discardeshed, the distanteshed starteshed range	ed. ne RLC A ccept Tim SET ACK se 9.5 exc	M entit ner_Po PDU, t cept Ti	ty shall s II_Period the RLC mer_RS	top all dic and entity
Consequences if not approved:	# Deadloc	c probably occur	s after a R	RLC res	set or a	RLC re-e	establis	shment.	
Clauses affected:	第 <mark>9.7.7, 11</mark>	.4.3, 11.4.4, 11.	4.5.3.						
Other specs affected:	X Te	ner core specific st specifications		*					

#### How to create CRs using this form:

Comprehensive information and tips about how to create CRs can be found at <a href="http://www.3gpp.org/specs/CR.htm">http://www.3gpp.org/specs/CR.htm</a>. Below is a brief summary:

- 1) Fill out the above form. The symbols above marked \$\mathbb{X}\$ contain pop-up help information about the field that they are closest to.
- 2) Obtain the latest version for the release of the specification to which the change is proposed. Use the MS Word "revision marks" feature (also known as "track changes") when making the changes. All 3GPP specifications can be downloaded from the 3GPP server under <a href="ftp://ftp.3gpp.org/specs/">ftp://ftp.3gpp.org/specs/</a> For the latest version, look for the directory name with the latest date e.g. 2001-03 contains the specifications resulting from the March 2001 TSG meetings.
- 3) With "track changes" disabled, paste the entire CR form (use CTRL-A to select it) into the specification just in front of the clause containing the first piece of changed text. Delete those parts of the specification which are not relevant to the change request.

# 9.7.7 RLC re-establishment function for acknowledged and unacknowledged mode

The upper layers may re-establish an RLC entity.

The RLC re-establishment function is applicable for AM and UM and is used when upper layers request an RLC entity to be re-established.

When an RLC entity is re-established by upper layers, the RLC entity shall:

- reset the state variables to their initial value;
- set the configurable parameters to their configured value;
- set the hyper frame number (HFN) in UL and DL to the value configured by upper layers;
- if the RLC entity is operating in unacknowledged mode:
  - if it is a receiving UM RLC entity:
    - discard all UMD PDUs;
  - if it is a transmitting UM RLC entity:
    - discard the RLC SDUs for which one or more segments have been submitted to a lower layer;
    - not stop Timer\_Discard if the RLC SDU is not discarded;
- otherwise if the RLC entity is operating in acknowledged mode:
  - discard all AMD PDUs and control PDUs in both the receiving side and the transmitting side of the RLC entity;
  - stop all timers described in subclause 9.5 except Timer Poll Periodic and Timer Status Periodic.
  - start Timer Poll Periodic and Timer Status Periodic if they are configured.

NOTE: If the TFC selection exchange has been initiated by sending the RLC Entity Info parameter to MAC, the RLC entity may delay the re-establishment function until the end of the next TTI.

# 11.4 RLC reset procedure

## 11.4.1 General

The RLC reset procedure is used to reset two RLC peer entities, which are operating in acknowledged mode. Figure 11.4 below illustrates the elementary procedure for an RLC reset. During the reset procedure the hyper frame numbers (HFN) in UTRAN and UE are synchronised. Two HFNs used for ciphering needs to be synchronised, DL HFN in downlink and UL HFN in uplink. In the reset procedure, the highest UL HFN and DL HFN used by the RLC entity in the transmitting sides, i.e. the HFNs associated with AMD PDUs of "Sequence Number"=VT(S)-1 if at least one AMD PDU had been transmitted or of "Sequence Number"=0 if no AMD PDU had been transmitted, are exchanged between UE and UTRAN.

The RESET PDUs and the RESET ACK PDUs have higher priority than AMD PDUs.




Figure 11.4: RLC reset procedure

## 11.4.2 Initiation

The Sender shall:

- if one of the following triggers is detected:
- 1) "No\_Discard after MaxDAT number of retransmissions" is configured and VT(DAT) equals the value MaxDAT (see subclause 9.7.3.4);
- 2) VT(MRW) equals the value MaxMRW;
- 3) A STATUS PDU including "erroneous Sequence Number" is received (see clause 10);
  - stop transmitting any AMD PDU or STATUS PDU;
  - increment VT(RST) by 1;
  - if VT(RST) = MaxRST:
    - perform the actions specified in subclause 11.4.4a.
  - else (if VT(RST) < MaxRST):
    - submit a RESET PDU to the lower layer;
    - start the timer Timer RST.

NOTE: If the TFC selection exchange has been initiated by sending the RLC Entity Info parameter to MAC, the RLC entity may delay the RLC reset procedure until the end of the next TTI.

When a reset procedure has been initiated it can only be ended upon reception of a RESET ACK PDU with the same RSN value as in the corresponding RESET PDU, or upon request of re-establishment or release from upper layer, a reset procedure is not interrupted by the reception of a RESET PDU from the peer entity.

### 11.4.2.1 RESET PDU contents to set

The Sender shall:

- set the HFNI field to the currently highest used HFN (DL HFN when the RESET PDU is sent by UTRAN or UL HFN when the RESET PDU is sent by the UE);
- set the RSN field to the sequence number of the RESET PDU. The sequence number of the first RESET PDU after the AM entity is established or re-established shall be "0". This sequence number is incremented every time a new RESET PDU is transmitted, but not when a RESET PDU is retransmitted.

# 11.4.3 Reception of the RESET PDU by the Receiver

Upon reception of a RESET PDU the Receiver shall:

- if the RSN value in the RESET PDU is the same as the RSN value in the last received RESET PDU:

- only submit a RESET ACK PDU to the lower layer with the contents set exactly as in the last transmitted RESET ACK PDU (i.e., in this case the RLC entity is not reset).
- if the RESET PDU is the first RESET PDU received since the entity was (re-)established or the RSN value is different from the RSN value in the last received RESET PDU:
  - submit a RESET ACK PDU to the lower layer with the content set as specified in subclause 11.4.3.1;
  - reset the state variables described in subclause 9.4 except VT(RST) to their initial values;
  - stop all the timers described in subclause 9.5 except Timer\_RST, <u>Timer\_Discard</u>, <u>Timer\_Poll\_Periodic</u>, and <u>Timer\_Status\_Periodic</u>;
  - reset configurable parameters to their configured values;
  - discard all RLC PDUs in the receiving side of the AM RLC entity;
  - discard all RLC SDUs that were transmitted before the reset in the transmitting side of the AM RLC entity;
  - set the HFN (DL HFN when the RESET PDU is received in UE or UL HFN when the RESET PDU is received in UTRAN) equal to the HFNI field in the received RESET PDU;
  - increase with one the UL HFN and DL HFN, and the updated HFN values shall be used for the first transmitted and received AMD PDUs after the reset procedure.

### 11.4.3.1 RESET ACK PDU contents to set

The Receiver shall:

- set the hyper frame number indicator field (HFNI) to the currently highest used HFN (DL HFN when the RESET ACK PDU is sent by UTRAN or UL HFN when the RESET ACK PDU is sent by the UE);
- set the RSN field to the same value as in the corresponding received RESET PDU.

# 11.4.4 Reception of the RESET ACK PDU by the Sender

Upon reception of a RESET ACK PDU, the Sender shall:

- if the Sender has already transmitted a RESET PDU which has not been yet acknowledged by a RESET ACK PDU:
  - if the received RSN value is the same as the one in the corresponding RESET PDU:
    - set the HFN value (DL HFN when the RESET ACK PDU is received in UE or UL HFN when the RESET ACK PDU is received in UTRAN) to the HFNI field of the received RESET ACK PDU;
    - reset the state variables described in subclause 9.4 to their initial values;
    - stop all the timers described in subclause 9.5 <u>except Timer Discard, Timer Poll Periodic, and Timer Status Periodic;</u>
    - reset configurable parameters to their configured values;
    - discard all RLC PDUs in the receiving side of the AM RLC entity;
    - discard all RLC SDUs that were transmitted before the reset in the transmitting side of the AM RLC entity;
    - increase with one the UL HFN and DL HFN, and the updated HFN values shall be used for the first transmitted and received AMD PDUs after the reset procedure;
  - otherwise (if the received RSN value is not the same as the one in the corresponding RESET PDU):

- discard the RESET ACK PDU;
- otherwise (if the Sender has not transmitted a RESET PDU which has not been yet acknowledged by a RESET ACK PDU):
  - discard the RESET ACK PDU.

# 11.4.4a Reached maximum number of attempts

If VT(RST) = MaxRST, the Sender shall:

- terminate the ongoing RLC RESET procedure;
- stop the timer Timer\_RST if it was started;
- indicate unrecoverable error to upper layer.

# 11.4.5 Abnormal cases

## 11.4.5.1 Timer\_RST timeout

If Timer\_RST expires before the reset procedure is terminated, the Sender shall:

- increment VT(RST) by one;
- if VT(RST)<MaxRST:
  - set the RESET PDU as previously transmitted (even if additional SDUs were discarded in the mean-time);
  - transmit the RESET PDU;
  - restart Timer\_RST.
- else (if VT(RST) = MaxRST):
  - perform the actions specified in subclause 11.4.4a.

### 11.4.5.2 Void

### 11.4.5.3 Reception of the RESET PDU by the Sender

Upon reception of a RESET PDU, the Sender shall:

- submit a RESET ACK PDU to the lower layer with the content set as specified in subclause 11.4.3.1;
- reset the state variables described in subclause 9.4 except VT(RST) to their initial values;
- stop all the timers described in subclause 9.5 except Timer\_RST, <u>Timer\_Discard</u>, <u>Timer\_Poll\_Periodic</u>, and <u>Timer\_Status\_Periodic</u>;
- reset configurable parameters to their configured values;
- discard all RLC PDUs in the receiving side of the AM RLC entity;
- discard all RLC SDUs that were transmitted before the reset in the transmitting side of the AM RLC entity;
- set the HFN (DL HFN when the RESET PDU is received in UE or UL HFN when the RESET PDU is received in UTRAN) equal to the HFNI field in the received RESET PDU;

- increase with one the UL HFN and DL HFN, and the updated HFN values shall be used for the first transmitted and received AMD PDUs after the reset procedure.

NOTE: If the TFC selection exchange has been initiated by sending the RLC Entity Info parameter to MAC, the RLC entity may delay the RLC SDUs discard in the transmitting side until the end of the next TTI.