## 3GPP TSG-RAN WG2 meeting #7

help.doc

# Document R2-99a67

Malmoe, Sweden, 20-24 September 1999

|   | 3G CI  | HANGE I                           | REQI      | JEST                 | Please see embedded help f<br>page for instructions on how |                                 |  |  |  |  |
|---|--|-----------------------------------|-----------|----------------------|--|---------------------------------|--|--|--|--|
|   | 26 specification   |                                   | CR        | 003r1                | Current Versi  |                                 |  |  |  |  |
| 3G specification number $\uparrow$ $\uparrow$ CR number as allocated by 3G support team   |  |                                   |           |                      |  |                                 |  |  |  |  |
| For submision to TSG       for approval       X       (only one box should         list TSG meeting no. here ↑       for information       be marked with an X) |  |                                   |           |                      |  |                                 |  |  |  |  |
|   | Form: 3G CF  | cover sheet, version 1.           | .0 The la | test version of this | form is available from: ftp://ftp.3gp                      | op.org/Information/3GCRF-xx.rtf |  |  |  |  |
| Proposed chang<br>(at least one should be m   |  |                                   |           | MEX                  | UTRAN X  | Core Network                    |  |  |  |  |
| Source:   | Siemens AG / I   | nterdigital                       |           |                      | Date:  | 24/08/99                        |  |  |  |  |
| <u>Subject:</u>   | RACH/FACH M<br>Identification ar   |                                   | hannel    | Type and M           | AC Signalling in TDI                                       | D for USCH/DSCH                 |  |  |  |  |
| <u>3G Work item:</u>  |  |                                   |           |                      |  |                                 |  |  |  |  |
| Category:FA(only one categoryshall be markedCwith an X)   | Correction<br>Corresponds to<br>Addition of fea<br>Functional mod<br>Editorial modifi              | ture<br>dification of fea         |           | specificatior        |  |                                 |  |  |  |  |
| <u>Reason for</u><br>change:  | Inclusion of neo<br>introduction of<br>RNC and UE.   |                                   |           |                      | DSCH<br>communication betw                                 | veen RRC in C-                  |  |  |  |  |
| Clauses affected  | l: 3.2, 4.2.3,<br>Annex C  | 4.2.4, 4.3.3, 6                   | .2.1, 6.2 | 2, 9.1.1, 9.         | 2.1, 9.2.1.1, 9.2.1.2,                                     | 9.2.1.3, 9.2.1.4,               |  |  |  |  |
| affected:   | Other 3G core sp<br>Other 2G core sp<br>MS test specifica<br>BSS test specific<br>O&M specificatio | pecifications<br>ations<br>ations | -         |                      | Rs:<br>Rs:<br>Rs:  |                                 |  |  |  |  |
| <u>Other</u><br>comments:   |  |                                   |           |                      |  |                                 |  |  |  |  |
|   |  |                                   |           |                      |  |                                 |  |  |  |  |

<----- double-click here for help and instructions on how to create a CR.

# 3. Definitions, abbreviations and symbols

# 3.1 Definitions

See [9] for a definition of fundamental concepts and vocabulary.

# 3.2 Abbreviations

| ASCAccess Service ClassBCCHBroadcast Control ChannelBCHBroadcast ChannelC-Control-CCCall ControlCCCHCommon Control ChannelCPCHCommon Packet Channel (UL)CNCore NetworkCRCCyclic Redundancy CheckDCDedicated Control (SAP)DCADynamic Channel AllocationDCCHDedicated Control ChannelDCHDedicated Control ChannelDCHDedicated Control ChannelDCHDedicated Control ChannelDCHDedicated ChannelDLDownlinkDRNCDrift Radio Network ControllerDSSCHDownlink Shared ChannelDTCHDedicated Traffic ChannelFACHForward Link Access ChannelFACHFast Uplink Signalling ChannelFCSFrame Check SequenceFDDFrequency Division DuplexGCGeneral Control (SAP)HOHandoverITUInternational Telecommunication Unionkbpskilo-bits per secondL1Layer 1 (physical layer)L3Layer 2 (data link layer)L3Layer 3 (network layer)LACLink Access ControlMMMobility ManagementNtNotification (SAP)OCCCHODMA Common Control ChannelODCHODMA Dedicated ChannelODCHODMA Dedicated ChannelODCHODMA Common Control ChannelODCHODMA Common Control Channel<  | ARQ   | Automatic Repeat Request                |
|--|-------|---|
| BCHBroadcast ChannelC-Control-CCCall ControlCCHCommon Control ChannelCCTrCHCoded Composite Transport ChannelCPCHCommon Packet Channel (UL)CNCore NetworkCRCCyclic Redundancy CheckDCDedicated Control (SAP)DCADynamic Channel AllocationDCHDedicated Control ChannelDCHDedicated Control ChannelDCHDedicated ChannelDLDownlinkDRNCDrift Radio Network ControllerDSCHDownlink Shared ChannelDTCHDedicated Traffic ChannelFACHForward Link Access ChannelFAUSCHFast Uplink Signalling ChannelFCSFrame Check SequenceFDDFrequency Division DuplexGCGeneral Control (SAP)HOHandoverITUInternational Telecommunication Unionkbpskilo-bits per secondL1Layer 1 (physical layer)L2Layer 2 (data link layer)L3Layer 3 (network layer)L4Location Area IdentityMACMedium Access ControlMMMobility ManagementNtNotification (SAP)OCCCHODMA Dedicated ChannelODCHODMA Dedicated ChannelODCHODMA Dedicated ChannelODCHODMA Dedicated ChannelODCHODMA Dedicated Traffic ChannelPCHPaging ChannelPCHPaging ChannelPCHPa   | -     |   |
| C-Control-CCCall ControlCCCHCommon Control ChannelCCTrCHCoded Composite Transport ChannelCPCHCormon Packet Channel (UL)CNCore NetworkCRCCyclic Redundancy CheckDCDedicated Control (SAP)DCADynamic Channel AllocationDCHDedicated Control ChannelDCHDedicated ChannelDCHDedicated ChannelDLDownlinkDRNCDrift Radio Network ControllerDSCHDedicated Traffic ChannelFACHForward Link Access ChannelFACHFarst Uplink Signalling ChannelFACHFarst Uplink Signalling ChannelFCSFrame Check SequenceFDDFrequency Division DuplexGCGeneral Control (SAP)HOHandoverITUInternational Telecommunication Unionkbpskilo-bits per secondL1Layer 1 (physical layer)L3Layer 3 (network layer)LACLink Access ControlMACMedium Access ControlMMMobility ManagementNtNotification (SAP)OCCCHODMA Dedicated Control ChannelODCHODMA Dedicated Control ChannelODCHODMA Dedicated Control ChannelODCHODMA Dedicated Control ChannelODCHODMA Dedicated Traffic ChannelPDCProtocol Data UnitPHYPhysical layerPhyCHPhysical Layer 3 (hannelsRACHRandom Acce  | BCCH  | Broadcast Control Channel               |
| CCCall ControlCCCHCommon Control ChannelCCTrCHCoded Composite Transport ChannelCPCHCormon Packet Channel (UL)CNCore NetworkCRCCyclic Redundancy CheckDCDedicated Control (SAP)DCADynamic Channel AllocationDCHDedicated Control ChannelDCHDedicated ChannelDLDownlinkDRNCDrift Radio Network ControllerDSCHDedicated Traffic ChannelTCHDedicated Traffic ChannelFACHForward Link Access ChannelFACHForward Link Signalling ChannelFCSFrame Check SequenceFDDFrequency Division DuplexGCGeneral Control (SAP)HOHandoverTTUInternational Telecommunication Unionkbpskilo-bits per secondL1Layer 1 (physical layer)L2Layer 2 (data link layer)L3Layer 3 (network layer)LACLink Access ControlLAILocation Area IdentityMACMedium Access Control ChannelODCCHODMA Dedicated Control ChannelODCHODMA Dedicated Control ChannelODCHODMA Common Control ChannelPDHProtocol DAA Common Control ChannelPDHPortunity Driven Multiple AccessORAOpportunity Driven Multiple AccessORAOpportunity Driven Multiple AccessORAODMA Dedicated Traffic ChannelPDCHPaging Control ChannelOD              | BCH   | Broadcast Channel                       |
| CCCHCommon Control ChannelCCTrCHCoded Composite Transport ChannelCPCHCommon Packet Channel (UL)CNCore NetworkCRCCyclic Redundancy CheckDCDedicated Control (SAP)DCADynamic Channel AllocationDCHDedicated ChannelDCHDedicated ChannelDCHDedicated ChannelDCHDedicated ChannelDCHDedicated ChannelDCHDownlinkDRNCDrift Radio Network ControllerDSCHDownlink Shared ChannelDTCHDedicated Traffic ChannelFACHForward Link Access ChannelFACHForward Link Access ChannelFCSFrame Check SequenceFDDFrequency Division DuplexGCGeneral Control (SAP)HOHandoverITUInternational Telecommunication Unionkbpskilo-bits per secondL1Layer 1 (physical layer)L2Layer 3 (network layer)L3Layer 3 (network layer)LACLink Access ControlLAILocation Area IdentityMACMedium Access Control ChannelODCCHODMA Common Control ChannelODCCHODMA Dedicated ChannelODCCHODMA Dedicated ChannelODCHODMA Dedicated Traffic Channel<                                 | C-    | Control-                                |
| CCTrCHCoded Composite Transport ChannelCPCHCommon Packet Channel (UL)CNCore NetworkCRCCyclic Redundancy CheckDCDedicated Control (SAP)DCADynamic Channel AllocationDCHDedicated Control ChannelDCHDedicated Control ChannelDCHDedicated ChannelDLDownlinkDRNCDrift Radio Network ControllerDSCHDedicated Traffic ChannelFACHForward Link Access ChannelFACHForward Link Access ChannelFACHFast Uplink Signalling ChannelFCSFrame Check SequenceFDDFrequency Division DuplexGCGeneral Control (SAP)HOHandoverITUInternational Telecommunication Unionkbpskilo-bits per secondL1Layer 1 (physical layer)L2Layer 2 (data link layer)L3Layer 3 (network layer)L4CLink Access ControlMMMobility ManagementNtNotification (SAP)OCCCHODMA Common Control ChannelODCHODMA Dedicated ChannelODCHODMA Dedicated ChannelODCHODMA Dedicated Traffic ChannelPCHPaging Control ChannelPCHPa  | CC    | Call Control                            |
| CCTrCHCoded Composite Transport ChannelCPCHCommon Packet Channel (UL)CNCore NetworkCRCCyclic Redundancy CheckDCDedicated Control (SAP)DCADynamic Channel AllocationDCHDedicated Control ChannelDCHDedicated Control ChannelDCHDedicated ChannelDLDownlinkDRNCDrift Radio Network ControllerDSCHDedicated Traffic ChannelFACHForward Link Access ChannelFACHForward Link Access ChannelFACHFast Uplink Signalling ChannelFCSFrame Check SequenceFDDFrequency Division DuplexGCGeneral Control (SAP)HOHandoverITUInternational Telecommunication Unionkbpskilo-bits per secondL1Layer 1 (physical layer)L2Layer 2 (data link layer)L3Layer 3 (network layer)L4CLink Access ControlMMMobility ManagementNtNotification (SAP)OCCCHODMA Common Control ChannelODCHODMA Dedicated ChannelODCHODMA Dedicated ChannelODCHODMA Dedicated Traffic ChannelPCHPaging Control ChannelPCHPa  |       |   |
| CPCHCommon Packet Channel (UL)CNCore NetworkCRCCyclic Redundancy CheckDCDedicated Control (SAP)DCADynamic Channel AllocationDCHDedicated Control ChannelDCHDedicated ChannelDCHDedicated ChannelDLDownlinkDRNCDrift Radio Network ControllerDSCHDedicated Traffic ChannelTCHDedicated Traffic ChannelFACHForward Link Access ChannelFACHFast Uplink Signalling ChannelFCSFrame Check SequenceFDDFrequency Division DuplexGCGeneral Control (SAP)HOHandoverITUInternational Telecommunication Unionkbpskilo-bits per secondL1Layer 1 (physical layer)L2Layer 3 (network layer)L3Layer 3 (network layer)L4CLink Access ControlLAILocation Area IdentityMACMedium Access ControlMMMobility ManagementNtNotification (SAP)OCCCHODMA Dedicated ChannelODCHODMA Dedicated ChannelODCHODMA Dedicated Traffic ChannelPCHPaging Control Channel <t< td=""><td></td><td></td></t<> |       |   |
| CNCore NetworkCRCCyclic Redundancy CheckDCDedicated Control (SAP)DCADynamic Channel AllocationDCCHDedicated Control ChannelDCHDedicated ChannelDLDownlinkDRNCDrift Radio Network ControllerDSCHDownlink Shared ChannelDTCHDedicated Traffic ChannelFACHForward Link Access ChannelFACHFast Uplink Signalling ChannelFCSFrame Check SequenceFDDFrequency Division DuplexGCGeneral Control (SAP)HOHandoverITUInternational Telecommunication Unionkbpskilo-bits per secondL1Layer 1 (physical layer)L3Layer 3 (network layer)LACLink Access ControlLAILocation Area IdentityMACMedium Access Control ChannelODCHODMA Common Control ChannelODCHODMA Dedicated ChannelODCHODMA Dedicated ChannelODCHODMA Dedicated ChannelODCHODMA Dedicated ChannelODCHODMA Dedicated Traffic ChannelODCHODMA Dedicated Traffic ChannelODCHODMA Common Control ChannelODCHODMA Dedicated Traffic ChannelPDUProtocol Data UnitPHYPhysical layerPhyCHPhysical ChannelsRACHRandom Access Channel  |       |   |
| CRCCyclic Redundancy CheckDCDedicated Control (SAP)DCADynamic Channel AllocationDCHDedicated Control ChannelDCHDedicated Control ChannelDLDownlinkDRNCDrift Radio Network ControllerDSCHDownlink Shared ChannelDTCHDedicated Traffic ChannelFACHForward Link Access ChannelFACHFast Uplink Signalling ChannelFCSFrame Check SequenceFDDFrequency Division DuplexGCGeneral Control (SAP)HOHandoverITUInternational Telecommunication Unionkbpskilo-bits per secondL1Layer 1 (physical layer)L2Layer 2 (data link layer)L3Layer 3 (network layer)LACLink Access ControlLAILocation Area IdentityMACMedium Access ControlMMMobility ManagementNtNotification (SAP)OCCHODMA Common Control ChannelODCHODMA Dedicated ChannelODCHODMA Dedicated ChannelODCHODMA Dedicated Traffic ChannelODCHODMA Dedicated Traffic ChannelPCHPaging Control ChannelPCHPaging Control ChannelPDUProtocol Data UnitPHYPhysical layerPhyCHPhysical ChannelsRACHRandom Access Channel  |       |   |
| DCDedicated Control (SAP)DCADynamic Channel AllocationDCCHDedicated Control ChannelDCHDedicated ChannelDLDownlinkDRNCDrift Radio Network ControllerDSCHDownlink Shared ChannelDTCHDedicated Traffic ChannelFACHForward Link Access ChannelFACHFast Uplink Signalling ChannelFCSFrame Check SequenceFDDFrequency Division DuplexGCGeneral Control (SAP)HOHandoverITUInternational Telecommunication Unionkbpskilo-bits per secondL1Layer 1 (physical layer)L2Layer 2 (data link layer)L3Layer 3 (network layer)LACLink Access ControlLAILocation Area IdentityMACMedium Access ControlMMMobility ManagementNtNotification (SAP)OCCCHODMA Common Control ChannelODCHODMA Dedicated Control ChannelODCHODMA Dedicated Control ChannelODCHODMA Dedicated ChannelODCHODMA Dedicated Traffic ChannelPCHPaging Control ChannelPCHPaging Control ChannelPCHPaging Control ChannelPDUProtocol Data UnitPHYPhysical layerPhyCHPhysical ChannelsRACHRandom Access Channel   |       |   |
| DCADynamic Channel AllocationDCCHDedicated Control ChannelDCHDedicated ChannelDLDownlinkDRNCDrift Radio Network ControllerDSCHDownlink Shared ChannelDTCHDedicated Traffic ChannelFACHForward Link Access ChannelFAUSCHFast Uplink Signalling ChannelFCSFrame Check SequenceFDDFrequency Division DuplexGCGeneral Control (SAP)HOHandoverITUInternational Telecommunication Unionkbpskilo-bits per secondL1Layer 1 (physical layer)L2Layer 2 (data link layer)L3Layer 3 (network layer)LACLink Access ControlLAILocation Area IdentityMACMedium Access ControlMMMobility ManagementNtNotification (SAP)OCCCHODMA Common Control ChannelODCHODMA Dedicated Control ChannelODCHODMA Dedicated Traffic ChannelODCHODMA Dedicated Traffic ChannelODCHODMA Dedicated Traffic ChannelPCHPaging Control ChannelPCHPaging Control ChannelPDUProtocol Data UnitPHYPhysical layerPhyCHPhysical ChannelsRACHRandom Access Channel   |       |   |
| DCCHDedicated Control ChannelDCHDedicated ChannelDLDownlinkDRNCDrift Radio Network ControllerDSCHDownlink Shared ChannelDTCHDedicated Traffic ChannelFACHForward Link Access ChannelFACHFast Uplink Signalling ChannelFCSFrame Check SequenceGCGeneral Control (SAP)HOHandoverITUInternational Telecommunication Unionkbpskilo-bits per secondL1Layer 1 (physical layer)L2Layer 2 (data link layer)L3Layer 3 (network layer)LACLink Access ControlMMMobility ManagementNtNotification (SAP)OCCCHODMA Common Control ChannelODCHODMA Dedicated Control ChannelODCHODMA Dedicated ChannelODCHODMA Dedicated ChannelODCHODMA Dedicated Traffic ChannelPCHPaging ChannelPDUProtocol Data UnitPHYPhysical layerPhyCHPhysical ChannelsRACHRandom Access Channel  |       |   |
| DCHDedicated ChannelDLDownlinkDRNCDrift Radio Network ControllerDSCHDownlink Shared ChannelDTCHDedicated Traffic ChannelFACHForward Link Access ChannelFAUSCHFast Uplink Signalling ChannelFCSFrame Check SequenceFDDFrequency Division DuplexGCGeneral Control (SAP)HOHandoverITUInternational Telecommunication Unionkbpskilo-bits per secondL1Layer 1 (physical layer)L2Layer 2 (data link layer)L3Layer 3 (network layer)LACLink Access ControlLAILocation Area IdentityMACMedium Access ControlMMMobility ManagementNtNotification (SAP)OCCCHODMA Common Control ChannelODCCHODMA Dedicated Control ChannelODCHODMA Dedicated ChannelODCHODMA Dedicated Traffic ChannelPCHPaging Control ChannelPCHPaging Control ChannelPCHPaging Control ChannelPCHPhysical layerPhyCHPhysical ChannelsRACHRandom Access Channel  |       |   |
| DLDownlinkDRNCDrift Radio Network ControllerDSCHDownlink Shared ChannelDTCHDedicated Traffic ChannelFACHForward Link Access ChannelFAUSCHFast Uplink Signalling ChannelFCSFrame Check SequenceFDDFrequency Division DuplexGCGeneral Control (SAP)HOHandoverITUInternational Telecommunication Unionkbpskilo-bits per secondL1Layer 1 (physical layer)L2Layer 3 (network layer)L3Layer 3 (network layer)LACLink Access ControlLAILocation Area IdentityMACMedium Access ControlMMMobility ManagementNtNotification (SAP)OCCCHODMA Common Control ChannelODCCHODMA Dedicated Control ChannelODCCHODMA Dedicated Control ChannelODCCHODMA Dedicated ChannelODCCHODMA Pedicated ChannelODCCHODMA Common Control ChannelODCCHODMA Dedicated ChannelODCCHODMA Dedicated ChannelODCCHODMA Dedicated Traffic ChannelPDUProtocol Data UnitPHYPhysical layerPhyCHPhysical layerPhyCHRandom Access Channel  |       |   |
| DRNCDrift Radio Network ControllerDSCHDownlink Shared ChannelDTCHDedicated Traffic ChannelFACHForward Link Access ChannelFAUSCHFast Uplink Signalling ChannelFCSFrame Check SequenceFDDFrequency Division DuplexGCGeneral Control (SAP)HOHandoverITUInternational Telecommunication Unionkbpskilo-bits per secondL1Layer 1 (physical layer)L2Layer 2 (data link layer)L3Layer 3 (network layer)LACLink Access ControlLAILocation Area IdentityMACMedium Access ControlMMMobility ManagementNtNotification (SAP)OCCCHODMA Common Control ChannelODCHODMA Dedicated Control ChannelODCHODMA Dedicated Traffic ChannelODCHODMA Dedicated Traffic ChannelODCHODMA Dedicated Traffic ChannelODCHODMA Dedicated Traffic ChannelPCHPaging Control ChannelPCHPaging Control ChannelPCHPaging ChannelPDUProtocol Data UnitPHYPhysical layerPhyCHPhysical ChannelsRACHRandom Access Channel  |       |   |
| DSCHDownlink Shared ChannelDTCHDedicated Traffic ChannelFACHForward Link Access ChannelFAUSCHFast Uplink Signalling ChannelFCSFrame Check SequenceFDDFrequency Division DuplexGCGeneral Control (SAP)HOHandoverITUInternational Telecommunication Unionkbpskilo-bits per secondL1Layer 1 (physical layer)L2Layer 2 (data link layer)L3Layer 3 (network layer)LACLink Access ControlLAILocation Area IdentityMACMedium Access ControlMMMobility ManagementNtNotification (SAP)OCCCHODMA Common Control ChannelODCHODMA Dedicated Control ChannelODCHODMA Dedicated Traffic ChannelODCHODMA Dedicated Traffic ChannelPCHPaging Control ChannelPCHPaging Control ChannelPCHPaging Control ChannelPCHPaging ChannelPHYPhysical layerPhyCHPhysical ChannelsRACHRandom Access Channel  |       | _ • · · · · · · · · · · · · · · · · · · |
| DTCHDedicated Traffic ChannelFACHForward Link Access ChannelFAUSCHFast Uplink Signalling ChannelFCSFrame Check SequenceFDDFrequency Division DuplexGCGeneral Control (SAP)HOHandoverITUInternational Telecommunication Unionkbpskilo-bits per secondL1Layer 1 (physical layer)L2Layer 2 (data link layer)L3Layer 3 (network layer)LACLink Access ControlLAILocation Area IdentityMACMedium Access ControlMMMobility ManagementNtNotification (SAP)OCCCHODMA Common Control ChannelODCCHODMA Dedicated Control ChannelODCCHODMA Dedicated Control ChannelODCHODMA Dedicated ChannelODTCHODMA Dedicated Traffic ChannelPCCHPaging Control ChannelPCHPaging Control ChannelPDUProtocol Data UnitPHYPhysical layerPhyCHRandom Access ChannelRACHRandom Access Channel  |       |   |
| FACHForward Link Access ChannelFAUSCHFast Uplink Signalling ChannelFCSFrame Check SequenceFDDFrequency Division DuplexGCGeneral Control (SAP)HOHandoverITUInternational Telecommunication Unionkbpskilo-bits per secondL1Layer 1 (physical layer)L2Layer 2 (data link layer)L3Layer 3 (network layer)LACLink Access ControlLAILocation Area IdentityMACMedium Access ControlMMMobility ManagementNtNotification (SAP)OCCCHODMA Common Control ChannelODCCHODMA Dedicated Control ChannelODCHODMA Dedicated ChannelODCHODMA Dedicated Traffic ChannelODTCHODMA Dedicated Traffic ChannelPCCHPaging Control ChannelPCHPaging ChannelPDUProtocol Data UnitPHYPhysical layerPhyCHRandom Access ChannelRACHRandom Access Channel  |       |   |
| FAUSCHFast Uplink Signalling ChannelFCSFrame Check SequenceFDDFrequency Division DuplexGCGeneral Control (SAP)HOHandoverITUInternational Telecommunication Unionkbpskilo-bits per secondL1Layer 1 (physical layer)L2Layer 2 (data link layer)L3Layer 3 (network layer)LACLink Access ControlLAILocation Area IdentityMACMedium Access ControlMMMobility ManagementNtNotification (SAP)OCCCHODMA Common Control ChannelODCCHODMA Dedicated Control ChannelODCHODMA Dedicated ChannelODCHODMA Dedicated Traffic ChannelODTCHODMA Dedicated Traffic ChannelPCHPaging Control ChannelPCHPaging Control ChannelPCHPaging ChannelPDUProtocol Data UnitPHYPhysical layerPhyCHRandom Access ChannelRACHRandom Access Channel   | -     |   |
| FCSFrame Check SequenceFDDFrequency Division DuplexGCGeneral Control (SAP)HOHandoverITUInternational Telecommunication Unionkbpskilo-bits per secondL1Layer 1 (physical layer)L2Layer 2 (data link layer)L3Layer 3 (network layer)LACLink Access ControlLAILocation Area IdentityMACMedium Access ControlMMMobility ManagementNtNotification (SAP)OCCCHODMA Common Control ChannelODCCHODMA Dedicated Control ChannelODCHODMA Dedicated ChannelODCHODMA Dedicated ChannelODTCHODMA Random Access ChannelODTCHPaging Control ChannelPCHPaging Control ChannelPCHPaging ChannelPDUProtocol Data UnitPHYPhysical layerPhyCHRandom Access ChannelRACHRandom Access Channel   |       |   |
| FDDFrequency Division DuplexGCGeneral Control (SAP)HOHandoverITUInternational Telecommunication Unionkbpskilo-bits per secondL1Layer 1 (physical layer)L2Layer 2 (data link layer)L3Layer 3 (network layer)LACLink Access ControlLAILocation Area IdentityMACMedium Access ControlMMMobility ManagementNtNotification (SAP)OCCCHODMA Common Control ChannelODCHODMA Dedicated Control ChannelODCHODMA Dedicated ChannelODTCHODMA Dedicated Traffic ChannelODTCHODMA Dedicated Traffic ChannelPCHPaging Control ChannelPCHPaging ChannelPDUProtocol Data UnitPHYPhysical layerPhyCHRandom Access ChannelRACHRandom Access Channel   |       |   |
| GCGeneral Control (SAP)HOHandoverITUInternational Telecommunication Unionkbpskilo-bits per secondL1Layer 1 (physical layer)L2Layer 2 (data link layer)L3Layer 3 (network layer)LACLink Access ControlLAILocation Area IdentityMACMedium Access ControlMMMobility ManagementNtNotification (SAP)OCCCHODMA Common Control ChannelODCCHODMA Dedicated Control ChannelODCHODMA Dedicated ChannelODCHODMA Dedicated ChannelODTCHODMA Random Access ChannelODTCHODMA Dedicated Traffic ChannelPCCHPaging Control ChannelPCHPaging ChannelPDUProtocol Data UnitPHYPhysical layerPhyCHRandom Access ChannelRACHRandom Access Channel   |       | -                                       |
| HOHandoverITUInternational Telecommunication Unionkbpskilo-bits per secondL1Layer 1 (physical layer)L2Layer 2 (data link layer)L3Layer 3 (network layer)LACLink Access ControlLAILocation Area IdentityMACMedium Access ControlMMMobility ManagementNtNotification (SAP)OCCCHODMA Common Control ChannelODCCHODMA Dedicated Control ChannelODCHODMA Dedicated ChannelODCHODMA Dedicated ChannelODTCHODMA Random Access ChannelODTCHODMA Dedicated Traffic ChannelPCCHPaging Control ChannelPCHPaging ChannelPDUProtocol Data UnitPHYPhysical layerPhyCHRandom Access ChannelRACHRandom Access Channel  | GC    |   |
| kbpskilo-bits per secondL1Layer 1 (physical layer)L2Layer 2 (data link layer)L3Layer 3 (network layer)LACLink Access ControlLAILocation Area IdentityMACMedium Access ControlMMMobility ManagementNtNotification (SAP)OCCCHODMA Common Control ChannelODCCHODMA Dedicated Control ChannelODCHODMA Dedicated ChannelODCHODMA Dedicated ChannelODTCHODMA Dedicated Traffic ChannelPCCHPaging Control ChannelPCHPaging ChannelPDUProtocol Data UnitPHYPhysical layerPhyCHRandom Access ChannelsRACHRandom Access Channel  | НО    |   |
| L1Layer 1 (physical layer)L2Layer 2 (data link layer)L3Layer 3 (network layer)LACLink Access ControlLAILocation Area IdentityMACMedium Access ControlMMMobility ManagementNtNotification (SAP)OCCCHODMA Common Control ChannelODCCHODMA Dedicated Control ChannelODCCHODMA Dedicated ChannelODCHODMA Dedicated ChannelODCHODMA Dedicated Traffic ChannelODCHODMA Dedicated Traffic ChannelPCCHPaging Control ChannelPCHPaging ChannelPDUProtocol Data UnitPHYPhysical layerPhyCHRandom Access ChannelRACHRandom Access Channel   | ITU   | International Telecommunication Union   |
| L1Layer 1 (physical layer)L2Layer 2 (data link layer)L3Layer 3 (network layer)LACLink Access ControlLAILocation Area IdentityMACMedium Access ControlMMMobility ManagementNtNotification (SAP)OCCCHODMA Common Control ChannelODCCHODMA Dedicated Control ChannelODCCHODMA Dedicated ChannelODCHODMA Dedicated ChannelODCHODMA Dedicated Traffic ChannelODCHODMA Dedicated Traffic ChannelPCCHPaging Control ChannelPCHPaging ChannelPDUProtocol Data UnitPHYPhysical layerPhyCHRandom Access ChannelRACHRandom Access Channel   | kbps  | kilo-bits per second                    |
| L2Layer 2 (data link layer)L3Layer 3 (network layer)LACLink Access ControlLAILocation Area IdentityMACMedium Access ControlMMMobility ManagementNtNotification (SAP)OCCCHODMA Common Control ChannelODCHODMA Dedicated Control ChannelODCHODMA Dedicated ChannelODMAOpportunity Driven Multiple AccessORACHODMA Random Access ChannelODTCHODMA Dedicated Traffic ChannelPCCHPaging Control ChannelPCHPaging ChannelPDUProtocol Data UnitPHYPhysical layerPhyCHRandom Access ChannelRACHRandom Access Channel   | -     |   |
| L3Layer 3 (network layer)LACLink Access ControlLAILocation Area IdentityMACMedium Access ControlMMMobility ManagementNtNotification (SAP)OCCCHODMA Common Control ChannelODCCHODMA Dedicated Control ChannelODCHODMA Dedicated ChannelODCHODMA Dedicated ChannelODCHODMA Dedicated Traffic ChannelODCHODMA Random Access ChannelODTCHODMA Dedicated Traffic ChannelPCCHPaging Control ChannelPCHPaging ChannelPDUProtocol Data UnitPHYPhysical layerPhyCHRandom Access ChannelRACHRandom Access Channel  | L2    |   |
| LAILocation Area IdentityMACMedium Access ControlMMMobility ManagementNtNotification (SAP)OCCCHODMA Common Control ChannelODCCHODMA Dedicated Control ChannelODCHODMA Dedicated ChannelODCHODMA Dedicated ChannelODMAOpportunity Driven Multiple AccessORACHODMA Random Access ChannelODTCHPaging Control ChannelPCCHPaging Control ChannelPCHPaging ChannelPDUProtocol Data UnitPHYPhysical layerPhyCHRandom Access ChannelRACHRandom Access Channel  | L3    |   |
| MACMedium Access ControlMMMobility ManagementNtNotification (SAP)OCCCHODMA Common Control ChannelODCCHODMA Dedicated Control ChannelODCHODMA Dedicated ChannelODCHODMA Dedicated ChannelODMAOpportunity Driven Multiple AccessORACHODMA Dedicated Traffic ChannelODTCHODMA Dedicated Traffic ChannelPCCHPaging Control ChannelPCHPaging ChannelPDUProtocol Data UnitPHYPhysical layerPhyCHPhysical ChannelsRACHRandom Access Channel   | LAC   | Link Access Control                     |
| MMMobility ManagementNtNotification (SAP)OCCCHODMA Common Control ChannelODCCHODMA Dedicated Control ChannelODCHODMA Dedicated ChannelODCHODMA Dedicated ChannelODMAOpportunity Driven Multiple AccessORACHODMA Random Access ChannelODTCHODMA Dedicated Traffic ChannelPCCHPaging Control ChannelPCHPaging ChannelPDUProtocol Data UnitPHYPhysical layerPhyCHRandom Access ChannelsRACHRandom Access Channel  | LAI   | Location Area Identity                  |
| NtNotification (SAP)OCCCHODMA Common Control ChannelODCCHODMA Dedicated Control ChannelODCHODMA Dedicated ChannelODMAOpportunity Driven Multiple AccessORACHODMA Random Access ChannelODTCHODMA Dedicated Traffic ChannelPCCHPaging Control ChannelPCHPaging ChannelPDUProtocol Data UnitPHYPhysical layerPhyCHRandom Access ChannelRACHRandom Access Channel  | MAC   | Medium Access Control                   |
| OCCCHODMA Common Control ChannelODCCHODMA Dedicated Control ChannelODCHODMA Dedicated ChannelODMAOpportunity Driven Multiple AccessORACHODMA Random Access ChannelODTCHODMA Dedicated Traffic ChannelPCCHPaging Control ChannelPCHPaging ChannelPDUProtocol Data UnitPHYPhysical layerPhyCHRandom Access ChannelsRACHRandom Access Channel   | MM    | Mobility Management                     |
| ODCCHODMA Dedicated Control ChannelODCHODMA Dedicated ChannelODMAOpportunity Driven Multiple AccessORACHODMA Random Access ChannelODTCHODMA Dedicated Traffic ChannelPCCHPaging Control ChannelPCHPaging ChannelPDUProtocol Data UnitPHYPhysical layerPhyCHRandom Access ChannelsRACHRandom Access Channel   | Nt    | Notification (SAP)                      |
| ODCHODMA Dedicated ChannelODMAOpportunity Driven Multiple AccessORACHODMA Random Access ChannelODTCHODMA Dedicated Traffic ChannelPCCHPaging Control ChannelPCHPaging ChannelPDUProtocol Data UnitPHYPhysical layerPhyCHPhysical ChannelsRACHRandom Access Channel   | OCCCH | ODMA Common Control Channel             |
| ODMAOpportunity Driven Multiple AccessORACHODMA Random Access ChannelODTCHODMA Dedicated Traffic ChannelPCCHPaging Control ChannelPCHPaging ChannelPDUProtocol Data UnitPHYPhysical layerPhyCHPhysical ChannelsRACHRandom Access Channel   | ODCCH | ODMA Dedicated Control Channel          |
| ORACHODMA Random Access ChannelODTCHODMA Dedicated Traffic ChannelPCCHPaging Control ChannelPCHPaging ChannelPDUProtocol Data UnitPHYPhysical layerPhyCHPhysical ChannelsRACHRandom Access Channel   | ODCH  | ODMA Dedicated Channel                  |
| ODTCHODMA Dedicated Traffic ChannelPCCHPaging Control ChannelPCHPaging ChannelPDUProtocol Data UnitPHYPhysical layerPhyCHPhysical ChannelsRACHRandom Access Channel  | ODMA  | Opportunity Driven Multiple Access      |
| PCCHPaging Control ChannelPCHPaging ChannelPDUProtocol Data UnitPHYPhysical layerPhyCHPhysical ChannelsRACHRandom Access Channel   | ORACH | ODMA Random Access Channel              |
| PCHPaging ChannelPDUProtocol Data UnitPHYPhysical layerPhyCHPhysical ChannelsRACHRandom Access Channel   | ODTCH | ODMA Dedicated Traffic Channel          |
| PDUProtocol Data UnitPHYPhysical layerPhyCHPhysical ChannelsRACHRandom Access Channel  |       | Paging Control Channel                  |
| PHYPhysical layerPhyCHPhysical ChannelsRACHRandom Access Channel   | PCH   |   |
| PhyCHPhysical ChannelsRACHRandom Access Channel  |       |   |
| RACH Random Access Channel   |       |   |
|  | •     |   |
| RLC Radio Link Control   |       |   |
|  | RLC   | Radio Link Control                      |

| RNC             | Radio Network Controller                         |
|-----------------|--|
|                 |  |
| RNS             | Radio Network Subsystem                          |
| RNTI            | Radio Network Temporary Identity                 |
| RRC             | Radio Resource Control                           |
| SAP             | Service Access Point                             |
| SCCH            | Synchronization Control Channel                  |
| SCH             | Synchronization Channel                          |
| SDU             | Service Data Unit                                |
| SHCCH           | Shared Channel Control Channel                   |
| SRNC            | Serving Radio Network Controller                 |
| SRNS            | Serving Radio Network Subsystem                  |
| TDD             | Time Division Duplex                             |
| TFCI            | Transport Format Combination Indicator           |
| TFI             | Transport Format Indicator                       |
| TMSI            | Temporary Mobile Subscriber Identity             |
| TPC             | Transmit Power Control                           |
| U-              | User-  |
| UE              | User Equipment                                   |
| UE <sub>R</sub> | User Equipment with ODMA relay operation enabled |
| UL              | Uplink   |
| UMTS            | Universal Mobile Telecommunications System       |
| URA             | UTRAN Registration Area                          |
| USCH            | Uplink Shared Channel                            |
| UTRA            | UMTS Terrestrial Radio Access                    |
| UTRAN           | UMTS Terrestrial Radio Access Network            |
| UTRAN           | UNITS TETESUIAI RAUIO ACCESS INCLIVOIK           |

#### 4.2.3 Traffic Related Architecture - UE Side

Figure 4.2.3.1 illustrates the connectivity of MAC entities. The figure shows a MAC-d servicing the needs of several DTCH mapping them to a number of DCH. A MAC-sh controls access to a common transport channel. It is noted that because the MAC-sh provides additional capacity then it communicates only with the MAC-d rather than the DTCH directly. The MAC-c, which interfaces with the FACH and RACH common signalling channels, is connected with the MAC-d for transfer of data and RNTI. The MAC Control SAP is used to transfer Control information to each MAC entity. In the TDD implementation the <u>SHCCH SAP is used to transfer control information between the UE RRC and the RRC in the controlling RNC through MAC-c. The MAC-sh transfers data from the DSCH to the MAC-d and from the MAC-d to the USCH under control of the <u>FACHRRC</u>. In the FDD implementation, the MAC-c may transfer data from the MAC-d to the CPCH.</u>

4

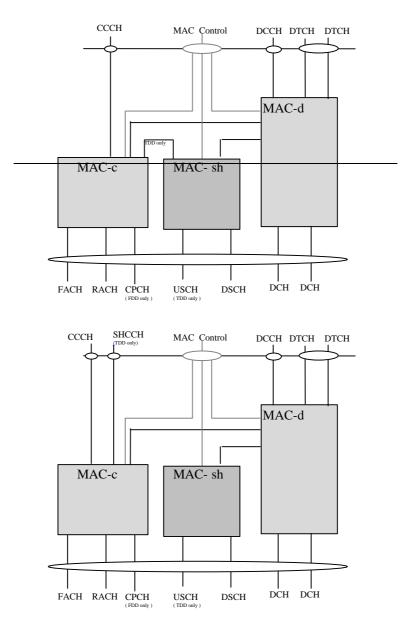
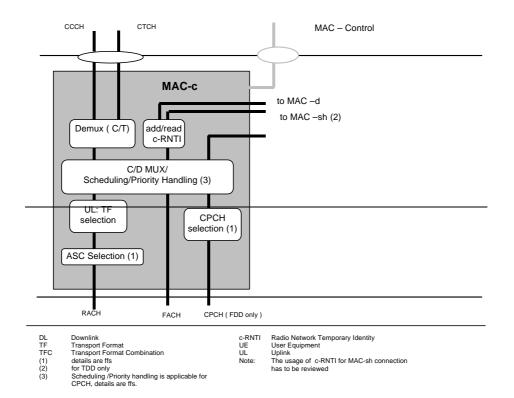


Figure 4.2.3.1 UE side MAC architecture

Figure 4.2.3.2 shows the UE side MAC-c entity. The following functionality is covered:

- The C/D MUX box represents the insertion and detection of the field in the MAC header, indicating whether a common or dedicated logical channel is used.
- The TCTF MUX box represents the insertion and detection of the TCTF field in the MAC header, indicating the common channel type or dedicated logical channel used or whether SHCCH is used.
- The c-RNTI field in the MAC header is used to distinguish between UEs.
- In the uplink, the possibility of transport format selection exists.
- Selection of Access Service Classes (ASC) for RACH, details on definition of ASC and the relation to the RACH retransmission algorithm are ffs.
- Multiplexing/scheduling /priority handling is used to transmit the received information on RACH and CPCH.
- Channel selection is used to select an appropriately sized and available CPCH for transmission.
- Demultiplexing of received information inside MAC-c to CTCH is used to support Short Message Service Cell Broadcast (SMS CB).



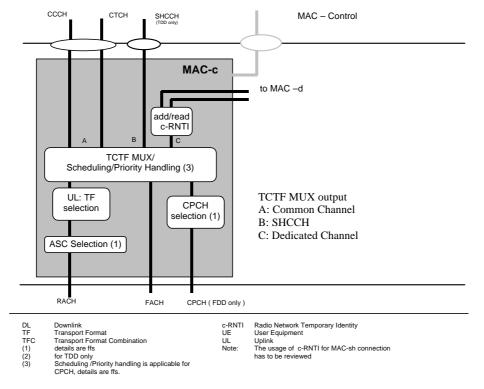


Figure 4.2.3.2. UE side MAC architecture / MAC-c details

Figure 4.2.3.3 shows the UE side MAC-d entity. The following functionality is covered:

- Dynamic transport channel type switching is performed by this entity, based on decision taken by RRC.
- The C/T MUX box is used when multiplexing of several dedicated logical channels onto one transport channel is used.
- The MAC-d entity using common channels is connected to a MAC-c entity that handles the scheduling of the common channels to which the UE is assigned.
- The MAC-d entity using downlink shared channel is connected to a MAC-sh entity that handles the reception of data received on the shared channels to which the UE is assigned.
- In the uplink, transport format combination selection (out of the RRC assigned transport format combination set) is performed to prioritise transport channels.
- FAUSCH Handling indicates the function in the MAC-d supports the FAUSCH, details are ffs
- Support of Ciphering / Deciphering for transparent RLC operation in MAC , see [2] for details on the concept.

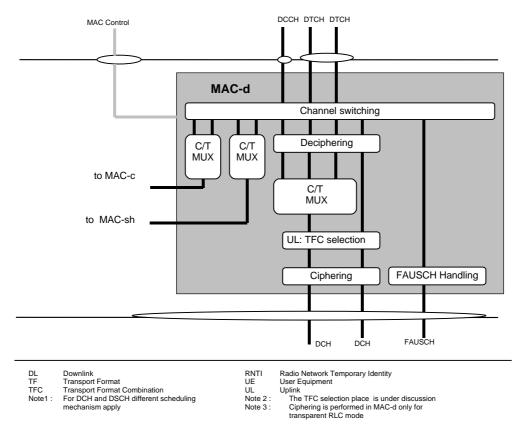


Figure 4.2.3.3. UE side MAC architecture / MAC-d details

Figure 4.2.3.4 shows the UE side MAC-sh entity. The following functionality is covered:

- RNTI is used on the DSCH Control Channel to identify the UE. Additionally, some timing / physical information is needed to tell the UE when to listen to DSCH.
- Multiplexing is used to transmit the received information on DSCH and DSCH Control Channel to the Mac-d, for TDD the multiplexing is used to transfer data from MAC-d to USCH<del>and receives control information for shared operation from MAC c</del>.

The RLC has to provide RLC-PDU's to the MAC which fits into the available transport blocks on the transport channels respectively.

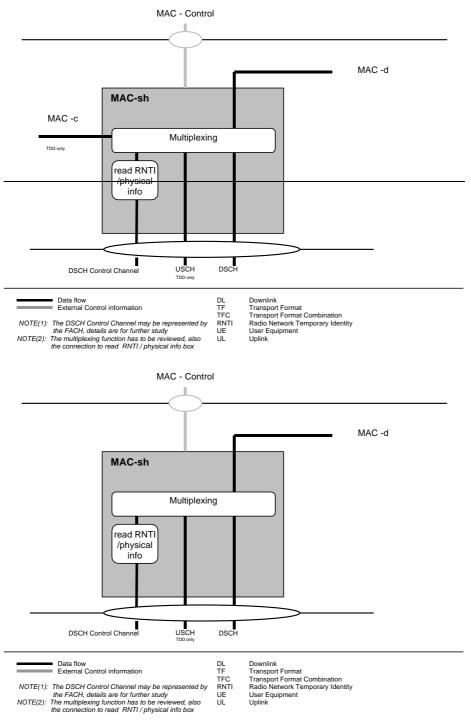


Figure 4.2.3.4. UE side MAC architecture / MAC-sh details

#### 4.2.4. Traffic Related Architecture - UTRAN Side

Figure 4.2.4.1 illustrates the connectivity between the MAC entities from the UTRAN side. It is similar to the UE case with the exception that there will be one MAC-d for each UE and each UE (MAC-d) that is associated with a particular cell may be associated with that cells MAC-sh. MAC-c receives the CPCH transport blocks. MAC-c and Mac-sh are located in the controlling RNC while MAC-d is located in the serving RNC. The MAC Control SAP is used to transfer Control information to each MAC entity belongs to one UE.

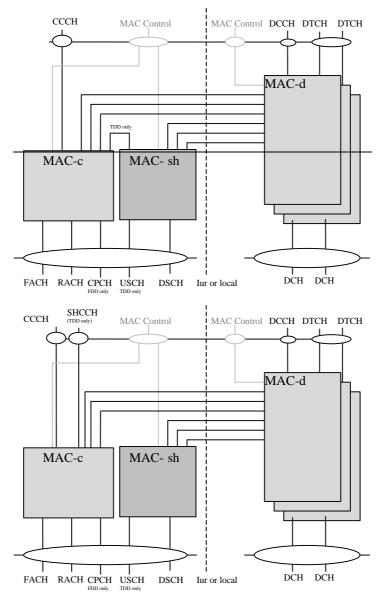


Figure 4.2.4.1: UTRAN side MAC architecture

Figure 4.2.4.2 shows the UTRAN side MAC-c entity. The following functionality is covered:

- The Scheduling Priority Handling box manages FACH resources between the UE's and between data flows according to their priority. DL flow control is also provided to MAC-d.
- The C/D box represents the insertion and detection of the field in the MAC header, indicating whether a common or dedicated logical channel is used.
- The TCTF MUX box represents the insertion and detection of the TCTF field in the MAC header, indicating the common channel type or dedicated logical channel used or whether SHCCH is used.
- For dedicated type logical channels, the c-RNTI field in the MAC header is used to distinguish between UEs.
- In the downlink, transport format selection might be done if FACH is variable rate.
- The multiplexing of CTCH information and the CB-Scheduling function inside MAC-c supports the Short Message Service Cell Broadcast (SMS CB).

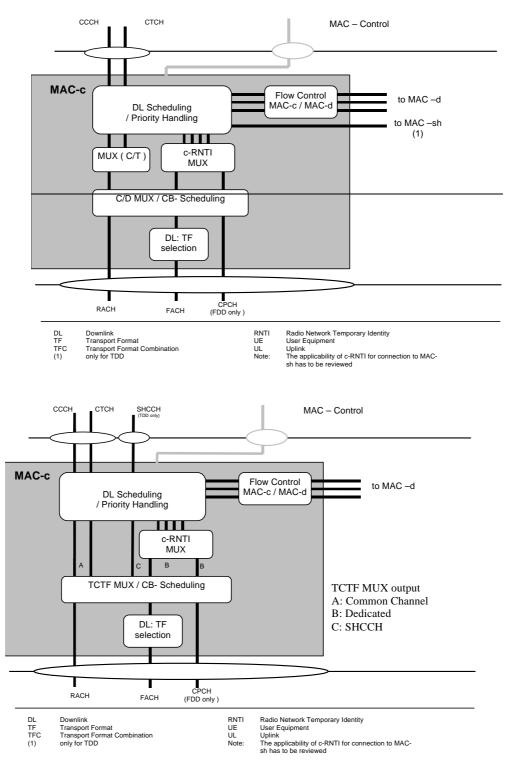


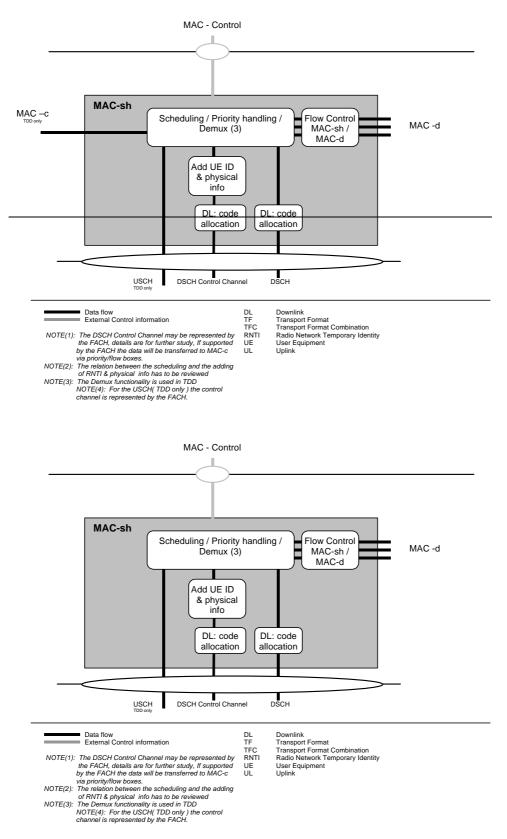
Figure 4.2.4.2 UTRAN side MAC architecture / MAC-c details

Figure 4.2.4.4 shows the UTRAN side MAC-sh entity. The following functionality is covered:

- A specific UE ID is needed when using the DSCH Control Channel to identify the UE on the DSCH. This specific UE ID may be optimised for DSCH and will be allocated when a RAB is mapped onto a DSCH. Additionally, some timing information is needed to tell the UE when to listen to DSCH.
- The scheduling /priority handling box in MAC-sh shares the DSCH resources between the UEs and between data flows according to their priority. For TDD operation the demultiplex function is used to support the USCH<u>-and the connection to the MAC c</u>.
- The scheduling/priority handling box also prioritizes between UL & DL capacity allocation indications when the FACH is used for both DSCH and USCH control channels (FACH is used for TDD FDD is FFS).
- DL code allocation is used to indicate the code used on the DSCH and the appropriate Transport format on the DSCH.
- Flow control is provided to MAC-d.

(Note: Capacity allocation synchronization related to the USCH/ DSCH transmission is ffs. )

The RLC has to provide RLC-PDU's to the MAC which fits into the available transport blocks on the transport channels respectively.



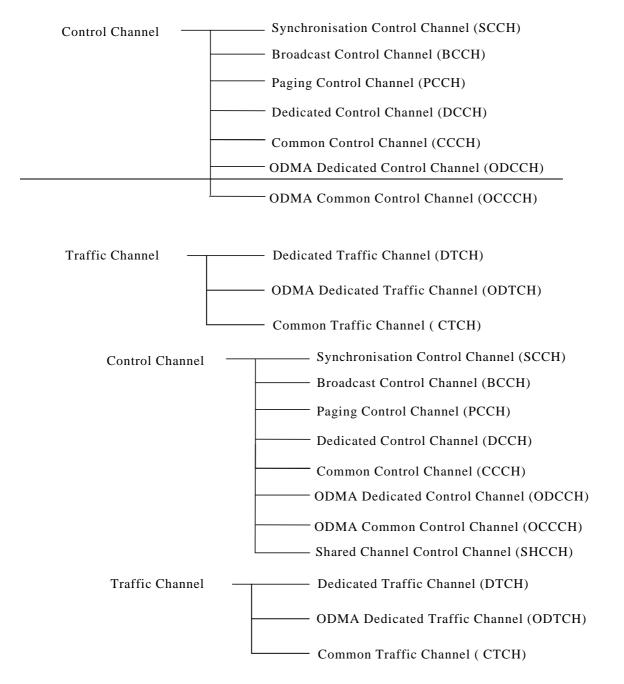


## 4.3.2 Logical Channels

The MAC layer provides data transfer services on logical channels. A set of logical channel types is defined for different kinds of data transfer services as offered by MAC. Each logical channel type is defined by what type of information is transferred.

#### 4.3.2.1 Logical channel structure

The configuration of logical channel types is depicted in Figure 4.3.2.1:





#### 4.3.2.2 Control Channels

Following control channels are used for transfer of control plane information only:

- Synchronisation Control Channel (SCCH)
- Broadcast Control Channel (BCCH)
- Paging Control Channel (PCCH)
- Common Control Channel (CCCH)
- Dedicated Control Channel (DCCH)
- ODMA Common Control Channel (OCCCH)
- ODMA Dedicated Control Channel (ODCCH)
- Shared Channel Control Channel (SHCCH)

## 4.3.3 Mapping between logical channels and transport channels

The following connections between logical channels and transport channels exist:

- SCCH is connected to SCH
- BCCH is connected to BCH
- PCCH is connected to PCH
- CCCH is connected to RACH and FACH
- DCCH and DTCH can be connected to either RACH and FACH, to CPCH and FACH, to RACH and DSCH, to DCH and DSCH, or to a DCH, the DCCH can be connected to FAUSCH.
- ODCCH, OCCCH and ODTCH can be connected to ORACH, ODCCH and ODTCH can be connected to ODCH.
- CTCH may be mapped to FACH and DSCH or BCH, the mapping is ffs
- DCCH and DTCH can be mapped to the USCH (TDD only).
- SHCCH is connected to RACH and FACH.

# 6.2 Relation between MAC Functions / Transport Channels and UE

## 6.2.1 Relation between MAC Functions and Transport Channels

| Associated<br>MAC<br>Functions | Logical<br>Ch | Transport<br>Ch | TF<br>Selection | Priority<br>handling<br>between<br>users | Priority<br>handling<br>(one user) | Scheduling | Identifica<br>tion of<br>UEs | Mux/Demu<br>x on<br>common<br>transport<br>CH | Mux/<br>Demux on<br>dedicated<br>transport<br>CH | Dynamic<br>transport<br>CH<br>switching |
|--------------------------------|---------------|-----------------|-----------------|--|------------------------------------|------------|------------------------------|---|--|---|
| Uplink<br>(Rx)                 | CCCH          | RACH            |                 |  |                                    |            |                              | Х   |  |   |
|                                | DCCH          | RACH            |                 |  |                                    |            | Х                            | Х   |  |   |
|                                | DCCH          | CPCH            |                 |  |                                    |            | Х                            | Х   |  | Х                                       |
|                                | DCCH          | DCH             |                 |  |                                    |            |                              |   | Х  |   |
|                                | DTCH          | RACH            |                 |  |                                    |            | Х                            | Х   |  |   |
|                                | DTCH          | CPCH            |                 |  |                                    |            | Х                            | Х   |  | Х                                       |
|                                | DTCH          | DCH             |                 |  |                                    |            |                              |   | Х  |   |
| Downlink<br>(Tx)               | SCCH          | SCH             |                 |  |                                    |            |                              |   |  |   |
|                                | BCCH          | BCH             |                 |  |                                    | Х          |                              |   |  |   |
|                                | PCCH          | PCH             |                 |  |                                    | Х          |                              |   |  |   |
|                                | CCCH          | FACH            |                 | Х  |                                    |            |                              | Х   |  |   |
|                                | DCCH          | FACH            |                 | Х  |                                    |            | Х                            | Х   |  |   |
|                                | DCCH          | DSCH            |                 | Х  |                                    |            |                              | Х   |  |   |
|                                | DCCH          | DCH             | Х               |  | Х                                  |            |                              |   | Х  |   |
|                                | DTCH          | FACH            | X(note1)        | Х  |                                    |            | Х                            | Х   |  | Х                                       |
|                                | DTCH          | DSCH            | X(note2)        | Х  |                                    |            |                              | Х   |  | Х                                       |
|                                | DTCH          | DCH             | Х               |  | Х                                  |            |                              |   | Х  | X                                       |
|                                | SHCCH         | <u>FACH</u>     |                 | <u>X</u>                                 |                                    |            |                              | <u>X</u>                                      |  |   |

Table 1 UTRAN MAC functions corresponding to the transport channel (note3)

(Note1) On FACH channel, the transport format set is limited. (Note2) Whether DSCH has the transport format set is under discussion. (Note3) The functions not included in the table are listed below.

- Mapping between logical channels and transport channels.
- Traffic volume monitoring
- Constrained execution of open loop power control algorithms

Further, the following additional functions are not included yet in the table :

- Routing of higher layer signalling
- Maintenance of a MAC signalling connection between peer MAC entities
- Monitoring the links of the assigned resources
- Processing of messages received at common control channels

Note ( this table has to be reviewed )

# 6.2.2 Relation of UE MAC functions corresponding to the Transport Channel MAC Functions and Transport Channels

| Functions        | Logical<br>Ch | Transport<br>Ch | TF Selection | Priority<br>handling<br>data of one<br>user | Identification | Mux/Demux on<br>common<br>transport<br>channels | Mux/Demux<br>on dedicated<br>transport<br>channels | Dynamic<br>transport<br>channel type<br>switching |
|------------------|---------------|-----------------|--------------|---|----------------|---|--|---|
| Uplink<br>(Tx)   | СССН          | RACH            |              |   |                | X   |  |   |
|                  | DCCH          | RACH            | X(note1)     |   | Х              | Х   |  |   |
|                  | DCCH          | CPCH            | Х            | Х   | Х              | Х   |  | Х   |
|                  | DCCH          | DCH             | X            | Х   |                |   | X  |   |
|                  | DTCH          | RACH            | X(note1)     |   | Х              | Х   |  | Х   |
|                  | DTCH          | CPCH            | X            | Х   | Х              | Х   |  | Х   |
|                  | DTCH          | DCH             | Х            | X   |                |   | Х  | Х   |
| Downlink<br>(Rx) | SCCH          | SCH             |              |   |                |   |  |   |
|                  | BCCH          | BCH             |              |   |                |   |  |   |
|                  | PCCH          | PCH             |              |   |                |   |  |   |
|                  | CCCH          | FACH            |              |   |                | Х   |  |   |
|                  | DCCH          | FACH            |              |   | Х              | Х   |  |   |
|                  | DCCH          | DSCH            |              |   |                | Х   |  |   |
|                  | DCCH          | DCH             |              |   |                |   | Х  |   |
|                  | DTCH          | FACH            |              |   | Х              | Х   |  |   |
|                  | DTCH          | DSCH            |              |   |                | Х   |  |   |
|                  | DTCH          | DCH             |              |   |                |   | Х  |   |
|                  | SHCCH         | FACH            |              |   |                | <u>X</u>  |  |   |

Table 2 UE MAC functions corresponding to the transport channel

(Note1) The RACH channel has the limited transport format set.

Note: This table has to be reviewed

## 9 Elements for peer-to-peer communication

## 9.1 Protocol data units

## 9.1.1 MAC Data PDU

MAC PDU consists of an optional MAC header and a MAC Service Data Unit (MAC SDU), see figure 9.1.1. Both the MAC header and the MAC SDU are of variable size.

The content and the size of the MAC header depends on the type of the logical channel, and in some cases none of the parameters in the MAC header are needed.

The size of the MAC-SDU depends on the size of the RLC-PDU, which is defined during the setup procedure.

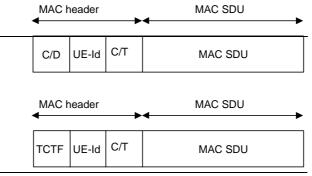


Figure 9.1.1.1 MAC data PDU

## 9.1.2 MAC Control PDU

MAC Control PDU consist elements for the control of the operation. The details are ffs.

## 9.2 Formats and parameters

### 9.2.1 MAC Data PDU: Parameters of the MAC header

The following fields are defined for the MAC header:

#### C/D field

The C/D field is a single bit flag that provides identification of the logical channel class on FACH and RACH transport channels, i.e. whether it carries CCCH or dedicated logical channel information.

| C/D field | Designation  |
|-----------|--------------|
| 4         | CCCH         |
| θ         | DCCH or DTCH |

Table 9.2.1.1: Coding of the C/D Field

<u>Target Channel Type Field</u>

The TCTF field is a triple-bit flag that provides identification of the logical channel class on FACH and RACH transport channels, i.e. whether it carries CCCH or CTCH or dedicated channel information or shared channel control information over SHCCH.

| <u>TCTF</u> | Designation              |
|-------------|--------------------------|
| <u>000</u>  | <u>CCCH</u>              |
| <u>001</u>  | <u>CTCH</u>              |
| 010         | DCCH or DTCH             |
|             | over RACH/FACH           |
| <u>011</u>  | SHCCH (TDD only);        |
|             | the usage for FDD is ffs |
| <u>100</u>  | For future use           |
| <u>101</u>  | For future use           |
| <u>110</u>  | For future use           |
| <u>111</u>  | For future use           |

Table 9.2.1.1: Coding of the Target Channel Type Field

• C/T field

The C/T field provides identification of the logical channel instance when multiple logical channels are carried on the same transport channel. The C/T field is used also to provide identification of the logical channel type on dedicated transport channels and on FACH and RACH when used for user data transmission. The size of the C/T field may be variable.

| C/T field | Designation        |
|-----------|--------------------|
| (e.g.     |                    |
| 4 bits )  |                    |
| 0000      | Logical channel 1  |
| 0001      | Logical channel 2  |
|           |                    |
| 1111      | Logical channel 16 |

Table 9.2.1.2: Structure of the C/T field

• UE-Id

The UE-Id field provides an identifier of the UE. The following types of UE-Id are currently defined:

s-RNTI, this UE Id is related to the serving RNC c-RNTI, this UE Id is related to the controlling RNC.

In addition for UE's having a RRC connection the S-RNC identifier exist.

s-RNTI together with S-RNC identifier is used for URA update RRC connection reestablishment and UTRAN originated paging messages and there associated responses.

c-RNTI is used as a UE identifier in all other DCCH/DTCH common channel messages on the air interface.

Note: Whether or not other UE-Id types are needed is ffs.

#### 9.2.1.1 MAC header for DTCH and DCCH

- a) DTCH or DCCH mapped to DCH, no multiplexing of dedicated channels on MAC: No MAC header is required.
- b) DTCH or DCCH mapped to DCH, with multiplexing of dedicated channels on MAC: C/T field is included in MAC header.
- DTCH or DCCH mapped to RACH/FACH: C/D-TCTF field and UE-Id are included in the MAC header. C/T field is included if multiplexing on MAC is applied.
- d)DTCH or DCCH mapped to RACH/FACH, where DTCH or DCCH are the only channels (ffs). UE Id field is included in MAC header. C/T field is included if multiplexing on MAC is applied.

e)<u>d)</u> DTCH or DCCH mapped to DSCH: The MAC-PDU format for DSCH is left for further study.

e) DTCH or DCCH mapped to USCH: The MAC-PDU format for USCH is left for further study.

| Case a): |     |       |         |     | MAC SDU |
|----------|-----|-------|---------|-----|---------|
| Case b): |     |       | С/Т     |     | MAC SDU |
| Case c): | C/D | UE-Id | с/т     |     | MAC SDU |
| Case d): |     | UE-ld | с/т     |     | MAC SDU |
| Case a): |     |       |         |     | MAC SDU |
| Case b): |     |       | [       | C/T | MAC SDU |
| Case c): | 1   | CTF L | JE-Id İ | C/T | MAC SDU |

#### Figure 9.2.2.1: MAC Data PDU formats for DTCH and DCCH

#### 9.2.1.2 MAC header for CCCH

Note: The concept for using UE Id on CCCH has to be reviewed

a) CCCH mapped to RACH/FACH:

<u>C/D</u>TCTF has to be included and UE-id field may be included in MAC header. Details of usage the UE-id field is ffs.

b) CCCH mapped to RACH/FACH, where CCCH is the only channel (ffs): UE-id field may be included in the MAC header.

-Note: The usage of the MAC header for BCCH and PCCH is ffs. The address used for initial addressing is ffs, a possible solution may be to use a Random or CN related Identifier.

| Case a): C/D |       | UE-Id |       |         |  |
|--------------|-------|-------|-------|---------|--|
| Case b):     | UE-ld |       | -     |         |  |
| Case a):     | TCTF  | UE-Id |       |         |  |
| Case b):     |       |       | UE-Id | MAC SDU |  |



#### 9.2.1.3 MAC Header for CTCH

#### The MAC header for CTCH mapped to FACH is as shown in figure 9.2.1.3.1

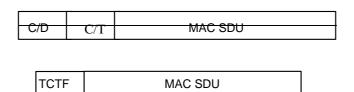


Figure 9.2.1.3.1 : MAC Data PDU format for CTCH

C/D field indicates whether data is mapped to the common or dedicated logical channel.

C/T field indicates whether it belongs to CCCH or CTCH. The TCTF field indicates whether data is mapped to common or dedicated channels and whether it belongs to CCCH or CTCH. In case of CTCH, it identifies whether the message is SMS CB message or Schedule message

#### 9.2.1.4 MAC Header for SHCCH

The MAC header for SHCCH is as shown in figure 9.2.1.3.2

- a) SHCCH mapped to RACH/FACH: TCTF has to be included.
- b) SHCCH mapped to RACH/FACH, where SHCCH is the only channel:

Case a):

MAC SDU

Case b):

MAC SDU

Figure 9.2.1.4.1 : MAC Data PDU format for SHCCH

TCTF

ANNEX C (informative): MAC peer to peer communication

## C.1 MAC messages for MAC peer to peer communication

(Note: Based on Tdoc TSGRAN WG2 285/ 99 for the use of MAC peer to peer communication WG2 has agreed to incorporate MAC messages for peer to peer communication into TS25.321, details are for further study.)

## C.2 Format of MAC messages for MAC peer to peer communication

(Note: Based on Tdoc TSGRAN WG2 285/ 99 for the use of MAC peer to peer communication WG2 has agreed to incorporate MAC messages for peer to peer communication into TS25.321, details are for further study.)