TSG-RAN Meeting #15 Jeju-do, Korea, 5 - 8 March 2002

RP-020067

Title: Agreed CRs (Release '99 and Rel-4 category A) to TS 25.321

Source: TSG-RAN WG2

Agenda item: 7.2.3

Doc-1st-	Status-	Spec	CR	Rev	Phase	Subject	Cat	Version	Versio
R2-020451	agreed	25.321	102	1	R99	Clarification on ciphering	F	3.10.0	3.11.0
R2-020452	agreed	25.321	103		Rel-4	Clarification on ciphering	Α	4.3.0	4.4.0
R2-020342	agreed	25.321	105		R99	TDD MAC Layer Subchannel Assignment	F	3.10.0	3.11.0
R2-020414	agreed	25.321	106		Rel-4	TDD MAC Layer Subchannel Assignment	A	4.3.0	4.4.0
R2-020420	agreed	25.321	109	1	R99	Missing DTCH channel type in UE-ID Type Indicator	F	3.10.0	3.11.0
R2-020449	agreed	25.321	110		Rel-4	Missing DTCH channel type in UE-ID Type Indicator	A	4.3.0	4.4.0
R2-020453	agreed	25.321	111	1	R99	Correction on UE Id for DSCH	F	3.10.0	3.11.0
R2-020454	agreed	25.321	112		Rel-4	Correction on UE Id for DSCH	А	4.3.0	4.4.0
R2-020505	agreed	25.321	113		R99	UE undefined behaviour when padding is required	F	3.10.0	3.11.0
R2-020577	agreed	25.321	114		Rel-4	UE undefined behaviour when padding is required	A	4.3.0	4.4.0

Error! No text of specified style in document. 1 Error! No text of specified style in document											
3GPP TSG-RAN2 Meeting #27 R2-020451 Orlando, USA, 18-22 of February											
CHANGE REQUEST											
<mark>5.321</mark>	CR	102		жrev	r1	ж	Curren	nt vers	sion:	<mark>3.10</mark> .	. <mark>0</mark> ^ж
For <u>HELP</u> on using this form, see bottom of this page or look at the pop-up text over the # symbols.											
ects: ¥	(U)S	SIM	ME/	UE X	Rad	lio Ac	cess N	etwor	k <mark>X</mark>	Core	Network
Clarificatio	on on c	iphering									
<mark>ISG-RAN</mark>	WG2										
ΓEI							Da	nte: ೫	200	<mark>2-02-2</mark>	1
F (corr A (corr B (ada C (fund D (edit etailed exp	ection) respond lition of ctional n orial mo lanatior	ls to a cor feature), nodification odification ns of the a	rectior on of fe) above	n in an ea eature)			Use <u>(</u> 2 e) R R R R R R	<u>one</u> of 96 97 98 99 EL-4	the fo (GSN (Rele (Rele (Rele (Rele (Rele	llowing r 1 Phase ase 199 ase 199 ase 199 ase 199 ase 4)	2) 6) 7) 8)
94 It is po	talaar	which C		upo for	ainha	ring	uban th		0000	into of C	0 4 0
 Summary of change: # 1) It is clarified that the first CFN of the TTI shall be used for ciphering in the who TTI. This is inline with Section 8.5.8 of 25.331 2) It is clarified that an activation time that is set in the middle of a TTI shall be applied at the beginning of the next TTI that is common to all the transport channels that are multiplexed onto the same CCTrCh. This is stated in 25.331 for the same CCTrCh. This is stated in 25.331 for the same CCTrCh. This is stated in 25.331 for the same CCTrCh. This is stated in 25.331 for the same CCTrCh. This is stated in 25.331 for the same CCTrCh. This is stated in 25.331 for the same CCTrCh. This is stated in 25.331 for the same CCTrCh. This is stated in 25.331 for the same CCTrCh. This is stated in 25.331 for the same CCTrCh. This is stated in 25.331 for the same CCTrCh. This is stated in 25.331 for the same CCTrCh. This is stated in 25.331 for the same CCTrCh. This is stated in 25.331 for the same CCTrCh. This is stated in 25.331 for the same CCTrCh. 						n the whole hall be					
Impa Correctingle supp If the L cipher may le cipher may le In both	cted fu ection te menta orting t JE doe ing par ead to a JTRAN ing par ead to a	nctionalii o a funct tions beh he correct s not import a lost TTI does not cameters a lost TTI a lost TTI s there is	ion wh naving cted fi may l I on T may l I on T I on T	here the like inc unctiona ent the c be appli M RBs. lement be appli M RBs. all risk t	e spec licated ality of hange ed at the ch ed at hat th	ificati d in th therw e, but differ differ differ e acti	ion was ne CR, v ise. the UT ent CFN ent CFN ivation t	RAN RAN Ns in I e UE Ns in I	does, UE ar does, UE ar does, UE ar	t impler a chan d UTR a chan d UTR	mentations ge of AN. This ge of AN. This CFN
	Weeting 22 of Fe 23 of Fe 24 of Fe Carification SG-RAN FE SG-RAN FE SG-RAN FE SG-RAN Fe (corr A (corr B (add C (func D (edit Frames # 1) It is TTI. T 2) It is applie chann DL act Impa Impa Impa Impa In both	Weeting #27 22 of Februa 23 25.321 CR ag this form, see ects: # (U)S Clarification on c SG-RAN WG2 FEI Se one of the follo F (correction) A (correspond B (addition of C (functional not clear frames. St 11 is not clear frames. # 11 it is clarifie applied at the channels tha DL activation Impact ana Implementa supporting to a suppor	Meeting #27 22 of February CHAN 25.321 CR 102 g this form, see bottom of ects: # (U)SIM Clarification on ciphering SG-RAN WG2 FEI Se one of the following cate F (correction) A (corresponds to a cor B (addition of feature), C (functional modification of editorial modification of editorial modification of this clarified that the T1. This is inline with 2) It is clarified that are multication to the beginnic channels that are multication to the beginnic Correction to a functionaling Correction to a functionaling Correction to a functionaling Correction to a function impact analysis: Impact analysis: Impact analysis: Impact analysis: Inpacted functionaling Correction to a function in both cases there is	Weeting #27 22 of February CHANGE 25.321 CR 102 Ig this form, see bottom of this gthis form, see bottom of this Ig this form, see bottom of this met SG-RAN WG2 FEI Se one of the following categories F (correction) A (corresponds to a correction B (addition of feature), C (functional modification) C (functional modification) etailed explanations of the above found in 3GPP TR 21.900. # It is clarified that the first TTI. This is inline with Sect 2) It is clarified that an activ applied at the beginning of channels that are multiplex DL activation times but not Impacted functionality: Se Correction to a function wi implementations behaving supporting the corrected f If the UE does not impleme Ciphering parameters may may lead to a lost TTI on T <th>Weeting #27 22 of February CHANGE REG 25.321 CR 102 # rev g this form, see bottom of this page of ects: # (U)SIM ME/UE X Clarification on ciphering SG-RAN WG2 TEI Se one of the following categories: F (correction) A (corresponds to a correction in an ear B (addition of feature), D (editorial modification) A (corresponds to a correction in an ear B (addition of feature), D (editorial modification) etailed explanations of the above categories f 1) It is clarified that the first CFN of TT1. This is inline with Section 8.5.3 2) It is clarified that an activation tir applied at the beginning of the next channels that are multiplexed onto DL activation times but not for UL at the applied at the beginning of the next channels that are multiplexed onto DL activation times but not for UL at the applied at the beginning of the next channels that are multiplexed onto DL activation times but not for UL at the applied at the beginning of the next channels that are multiplexed onto DL activation times but not for UL at the applied at the beginning of the next channels that are multiplexed onto DL activation times but not for UL at the provement the corrected functionality: Setting of at the UT AN does not implement the corrected functionality is the UTRAN does not implement the corphering parameters may be applimaty lead to a lost TT1 on TM RBs. If the UTRAN does not implement the ciphering parameters may be applimaty lead to a lost TT1 on TM RBs.</th> <th>Weeting #27 22 of February CHANGE REQUE 25.321 CR 102 # rev r1 g this form, see bottom of this page or look ects: # (U)SIM ME/UE X Rad Clarification on ciphering SG-RAN WG2 FEI Se one of the following categories: F (correction) A (corresponds to a correction in an earlier of 8 (addition of feature), C (functional modification) C (functional modification) etailed explanations of the above categories can a found in 3GPP TR 21.900. # 1) It is clarified that the first CFN of the T TTI. This is inline with Section 8.5.8 of 22 2) It is clarified that an activation time the applied at the beginning of the next TTI the channels that are multiplexed onto the sa DL activation times but not for UL activation Impacted functionality: Setting of activa Correction to a function where the speed implementations behaving like indicated supporting the corrected functionality of the I It is clarified that an activation time that applied at the beginning of the next TTI the channels that are multiplexed onto the sa DL activation times but not for UL activati Impacted functiona</th> <th>Meeting #27 22 of February CHANGE REQUEST 25.321 CR 102 # rev r1 * g this form, see bottom of this page or look at the ects: # (U)SIM ME/UE R adio Ad Clarification on ciphering 'SG-RAN WG2 TEI 's (correction) A (corresponds to a correction in an earlier release B (addition of feature), C (functional modification) 'stailed explanations of the above categories can effound in 3GPP TR 21.900. ** 1) It is clarified that the first CFN of the TTI sh TTI. This is inline with Section 8.5.8 of 25.331 2) It is clarified that an activation time that is s applied at the beginning of the next TTI that is channels that are multiplexed onto the same of DL activation times but not for UL activation time that is sapplied at the beginning of the next TTI that is channels that are multiplexed onto the same of DL activation times but not for UL activation time that is sapplied at the beginning of the next TTI that is channels that are multiplexed onto the same of DL activation times but not for UL activation time that is sapplied at the beginning of the next TTI that is channels that are multiplexed onto the same of DL activation times but not for UL activation time the specification implementations behaving like indicated in the supporting the corrected functionality otherw If the UE does not implement the change, but ciphering parameters may be applied at differ may lead to a lost TTI on TM RBs. If the UTRAN does not implement the change ciphering parameters may be applied at differ may</th> <th>Weeting #27 22 of February CHANGE REQUEST 25.321 CR 102 % rev r1 % Currer g this form, see bottom of this page or look at the pop-uects: % (U)SIM ME/UE X Radio Access N Carification on ciphering SG-RAN WG2 Releating Releating 'SG-RAN WG2 Se one of the following categories: Use: / 'El Definition of feature) R / 'G (diftion of feature), a (addition of feature) R / / 'G (diftion al modification) R R / 'G (diftion al modification) R R / / 'G (diftional modification) R R / / 'G (diftional modification) R R / / / 'A (corresponds to a correction time an earlier release) R / / / / 'B (addition of feature), D (editorial modification) R R / / / / / / / / / / / 'I It is clarified that</th> <th>Weeting #27 22 of February CHANGE REQUEST 25.321 CR 102 * rev r1 * Current vers g this form, see bottom of this page or look at the pop-up text ects: * (U)SIM ME/UE X Radio Access Networ Clarification on ciphering "SG-RAN WG2 "El Date: * se one of the following categories: Use one of P (corresponds to a correction in an earlier release) R96 B (addition of feature), R98 P C (functional modification) R97 C (functional modification) of feature) R98 P C (functional modification) R98 D (editorial modification) R98 P C (functional modification) R98 D (editorial modification) R98 P C (functional modification) R98 D (sclarified that the first CFN of the TTI shall be used for TTI. This is inline with Section 8.5.8 of 25.331 C) X It is clarified that an activation time that is set in the mid applied at the beginning of the next TTI that is common to channels that are multiplexed onto the same CCTrCh. This DL activation times but not for UL activation times. Impacted functionality: Setting of activation times. <t< th=""><th>Weeting #27 22 of February CHANGE REQUEST 25.321 CR 102 % rev r1 % Current version: gt bis form, see bottom of this page or look at the pop-up text over ects: % (U)SIM ME/UE X Radio Access Network X Clarification on ciphering SG-RAN WG2 El Date: % 200 F (corresponds to a correction in an earlier release) R96 (Release: % R93 Se ong of the following categories: Use ong of the following categories: Vise ong of the following categories: P36 (Release) F (correction) 2 (GME Rel-4 (Release) D (editorial modification) R198 (Release) R96 (Release) C (functional modification) R198 (Release) R96 (Release) C (functional modification) R198 (Release) R97 (Release) C (functional modification) R198 (Release) R98 (Release) 1 It is clarified that the first CFN of the TTI shall be used for ciph R11 TTI. This is inline with Section 8.5.8 of 26.331 1 <t< th=""><th>Meeting #27 22 of February CHANGE REQUEST 25.321 CR 102 * rev r1 * Current version: 3.10. g this form, see bottom of this page or look at the pop-up text over the \$ sects: ** (U)SIM ME/UE X Radio Access Network X Core clarification on ciphering SG-RAN WG2 El Date: ** 2002-02-2 Se one of the following categories: F (correction) 2 (GSM Phase A (corresponds to a correction in an earlier release) R9 (Release 199 B (addition of feature) R9 R8 (Release 199 C (ductional modification) R99 Release 199 C (ductional modification of feature) R99 (Release 199 C (ductional modification) R99 Release 199 This is inline with Section 8.5.8 of 25.331 1 1 Mapping the baye categories can REL 4 (Release 199 * 1 It is clarified that the first CFN of the TTI shall be used for ciphering in TTI. This is inline with Section 8.5.8 of 25.331 1 * 1 It is clarified that the first CFN of the true is set in the middle of a TTI is applied at the beginning of the next TTI that is common to a</th></t<></th></t<></th>	Weeting #27 22 of February CHANGE REG 25.321 CR 102 # rev g this form, see bottom of this page of ects: # (U)SIM ME/UE X Clarification on ciphering SG-RAN WG2 TEI Se one of the following categories: F (correction) A (corresponds to a correction in an ear B (addition of feature), D (editorial modification) A (corresponds to a correction in an ear B (addition of feature), D (editorial modification) etailed explanations of the above categories f 1) It is clarified that the first CFN of TT1. This is inline with Section 8.5.3 2) It is clarified that an activation tir applied at the beginning of the next channels that are multiplexed onto DL activation times but not for UL at the applied at the beginning of the next channels that are multiplexed onto DL activation times but not for UL at the applied at the beginning of the next channels that are multiplexed onto DL activation times but not for UL at the applied at the beginning of the next channels that are multiplexed onto DL activation times but not for UL at the applied at the beginning of the next channels that are multiplexed onto DL activation times but not for UL at the provement the corrected functionality: Setting of at the UT AN does not implement the corrected functionality is the UTRAN does not implement the corphering parameters may be applimaty lead to a lost TT1 on TM RBs. If the UTRAN does not implement the ciphering parameters may be applimaty lead to a lost TT1 on TM RBs.	Weeting #27 22 of February CHANGE REQUE 25.321 CR 102 # rev r1 g this form, see bottom of this page or look ects: # (U)SIM ME/UE X Rad Clarification on ciphering SG-RAN WG2 FEI Se one of the following categories: F (correction) A (corresponds to a correction in an earlier of 8 (addition of feature), C (functional modification) C (functional modification) etailed explanations of the above categories can a found in 3GPP TR 21.900. # 1) It is clarified that the first CFN of the T TTI. This is inline with Section 8.5.8 of 22 2) It is clarified that an activation time the applied at the beginning of the next TTI the channels that are multiplexed onto the sa DL activation times but not for UL activation Impacted functionality: Setting of activa Correction to a function where the speed implementations behaving like indicated supporting the corrected functionality of the I It is clarified that an activation time that applied at the beginning of the next TTI the channels that are multiplexed onto the sa DL activation times but not for UL activati Impacted functiona	Meeting #27 22 of February CHANGE REQUEST 25.321 CR 102 # rev r1 * g this form, see bottom of this page or look at the ects: # (U)SIM ME/UE R adio Ad Clarification on ciphering 'SG-RAN WG2 TEI 's (correction) A (corresponds to a correction in an earlier release B (addition of feature), C (functional modification) 'stailed explanations of the above categories can effound in 3GPP TR 21.900. ** 1) It is clarified that the first CFN of the TTI sh TTI. This is inline with Section 8.5.8 of 25.331 2) It is clarified that an activation time that is s applied at the beginning of the next TTI that is channels that are multiplexed onto the same of DL activation times but not for UL activation time that is sapplied at the beginning of the next TTI that is channels that are multiplexed onto the same of DL activation times but not for UL activation time that is sapplied at the beginning of the next TTI that is channels that are multiplexed onto the same of DL activation times but not for UL activation time that is sapplied at the beginning of the next TTI that is channels that are multiplexed onto the same of DL activation times but not for UL activation time the specification implementations behaving like indicated in the supporting the corrected functionality otherw If the UE does not implement the change, but ciphering parameters may be applied at differ may lead to a lost TTI on TM RBs. If the UTRAN does not implement the change ciphering parameters may be applied at differ may	Weeting #27 22 of February CHANGE REQUEST 25.321 CR 102 % rev r1 % Currer g this form, see bottom of this page or look at the pop-uects: % (U)SIM ME/UE X Radio Access N Carification on ciphering SG-RAN WG2 Releating Releating 'SG-RAN WG2 Se one of the following categories: Use: / 'El Definition of feature) R / 'G (diftion of feature), a (addition of feature) R / / 'G (diftion al modification) R R / 'G (diftion al modification) R R / / 'G (diftional modification) R R / / 'G (diftional modification) R R / / / 'A (corresponds to a correction time an earlier release) R / / / / 'B (addition of feature), D (editorial modification) R R / / / / / / / / / / / 'I It is clarified that	Weeting #27 22 of February CHANGE REQUEST 25.321 CR 102 * rev r1 * Current vers g this form, see bottom of this page or look at the pop-up text ects: * (U)SIM ME/UE X Radio Access Networ Clarification on ciphering "SG-RAN WG2 "El Date: * se one of the following categories: Use one of P (corresponds to a correction in an earlier release) R96 B (addition of feature), R98 P C (functional modification) R97 C (functional modification) of feature) R98 P C (functional modification) R98 D (editorial modification) R98 P C (functional modification) R98 D (editorial modification) R98 P C (functional modification) R98 D (sclarified that the first CFN of the TTI shall be used for TTI. This is inline with Section 8.5.8 of 25.331 C) X It is clarified that an activation time that is set in the mid applied at the beginning of the next TTI that is common to channels that are multiplexed onto the same CCTrCh. This DL activation times but not for UL activation times. Impacted functionality: Setting of activation times. <t< th=""><th>Weeting #27 22 of February CHANGE REQUEST 25.321 CR 102 % rev r1 % Current version: gt bis form, see bottom of this page or look at the pop-up text over ects: % (U)SIM ME/UE X Radio Access Network X Clarification on ciphering SG-RAN WG2 El Date: % 200 F (corresponds to a correction in an earlier release) R96 (Release: % R93 Se ong of the following categories: Use ong of the following categories: Vise ong of the following categories: P36 (Release) F (correction) 2 (GME Rel-4 (Release) D (editorial modification) R198 (Release) R96 (Release) C (functional modification) R198 (Release) R96 (Release) C (functional modification) R198 (Release) R97 (Release) C (functional modification) R198 (Release) R98 (Release) 1 It is clarified that the first CFN of the TTI shall be used for ciph R11 TTI. This is inline with Section 8.5.8 of 26.331 1 <t< th=""><th>Meeting #27 22 of February CHANGE REQUEST 25.321 CR 102 * rev r1 * Current version: 3.10. g this form, see bottom of this page or look at the pop-up text over the \$ sects: ** (U)SIM ME/UE X Radio Access Network X Core clarification on ciphering SG-RAN WG2 El Date: ** 2002-02-2 Se one of the following categories: F (correction) 2 (GSM Phase A (corresponds to a correction in an earlier release) R9 (Release 199 B (addition of feature) R9 R8 (Release 199 C (ductional modification) R99 Release 199 C (ductional modification of feature) R99 (Release 199 C (ductional modification) R99 Release 199 This is inline with Section 8.5.8 of 25.331 1 1 Mapping the baye categories can REL 4 (Release 199 * 1 It is clarified that the first CFN of the TTI shall be used for ciphering in TTI. This is inline with Section 8.5.8 of 25.331 1 * 1 It is clarified that the first CFN of the true is set in the middle of a TTI is applied at the beginning of the next TTI that is common to a</th></t<></th></t<>	Weeting #27 22 of February CHANGE REQUEST 25.321 CR 102 % rev r1 % Current version: gt bis form, see bottom of this page or look at the pop-up text over ects: % (U)SIM ME/UE X Radio Access Network X Clarification on ciphering SG-RAN WG2 El Date: % 200 F (corresponds to a correction in an earlier release) R96 (Release: % R93 Se ong of the following categories: Use ong of the following categories: Vise ong of the following categories: P36 (Release) F (correction) 2 (GME Rel-4 (Release) D (editorial modification) R198 (Release) R96 (Release) C (functional modification) R198 (Release) R96 (Release) C (functional modification) R198 (Release) R97 (Release) C (functional modification) R198 (Release) R98 (Release) 1 It is clarified that the first CFN of the TTI shall be used for ciph R11 TTI. This is inline with Section 8.5.8 of 26.331 1 <t< th=""><th>Meeting #27 22 of February CHANGE REQUEST 25.321 CR 102 * rev r1 * Current version: 3.10. g this form, see bottom of this page or look at the pop-up text over the \$ sects: ** (U)SIM ME/UE X Radio Access Network X Core clarification on ciphering SG-RAN WG2 El Date: ** 2002-02-2 Se one of the following categories: F (correction) 2 (GSM Phase A (corresponds to a correction in an earlier release) R9 (Release 199 B (addition of feature) R9 R8 (Release 199 C (ductional modification) R99 Release 199 C (ductional modification of feature) R99 (Release 199 C (ductional modification) R99 Release 199 This is inline with Section 8.5.8 of 25.331 1 1 Mapping the baye categories can REL 4 (Release 199 * 1 It is clarified that the first CFN of the TTI shall be used for ciphering in TTI. This is inline with Section 8.5.8 of 25.331 1 * 1 It is clarified that the first CFN of the true is set in the middle of a TTI is applied at the beginning of the next TTI that is common to a</th></t<>	Meeting #27 22 of February CHANGE REQUEST 25.321 CR 102 * rev r1 * Current version: 3.10. g this form, see bottom of this page or look at the pop-up text over the \$ sects: ** (U)SIM ME/UE X Radio Access Network X Core clarification on ciphering SG-RAN WG2 El Date: ** 2002-02-2 Se one of the following categories: F (correction) 2 (GSM Phase A (corresponds to a correction in an earlier release) R9 (Release 199 B (addition of feature) R9 R8 (Release 199 C (ductional modification) R99 Release 199 C (ductional modification of feature) R99 (Release 199 C (ductional modification) R99 Release 199 This is inline with Section 8.5.8 of 25.331 1 1 Mapping the baye categories can REL 4 (Release 199 * 1 It is clarified that the first CFN of the TTI shall be used for ciphering in TTI. This is inline with Section 8.5.8 of 25.331 1 * 1 It is clarified that the first CFN of the true is set in the middle of a TTI is applied at the beginning of the next TTI that is common to a

	and UE leading to ciphering failure.
Consequences if not approved:	Potential loss of one TTI data for TM RBs when ciphering is started/modified. In rare cases the HFN may be unsynchronised, leading to ciphering failure.
Clauses affected:	¥ 11.5
Other specs affected:	% Other core specifications % 25.321 v4.3.0, CR 103 Test specifications 0&M Specifications
Other comments:	¥

How to create CRs using this form:

- 1) Fill out the above form. The symbols above marked **#** contain pop-up help information about the field that they are closest to.
- 2) Obtain the latest version for the release of the specification to which the change is proposed. Use the MS Word "revision marks" feature (also known as "track changes") when making the changes. All 3GPP specifications can be downloaded from the 3GPP server under <u>ftp://ftp.3gpp.org/specs/</u> For the latest version, look for the directory name with the latest date e.g. 2001-03 contains the specifications resulting from the March 2001 TSG meetings.
- 3) With "track changes" disabled, paste the entire CR form (use CTRL-A to select it) into the specification just in front of the clause containing the first piece of changed text. Delete those parts of the specification which are not relevant to the change request.

11.5 Ciphering

The ciphering function is performed in MAC (i.e. only in MAC-d) if a radio bearer is using the transparent RLC mode. The data unit that is ciphered is the MAC SDU and this is shown in Figure 11.5.1 below.

3

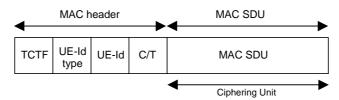


Figure 11.5.1: Ciphering unit for a MAC PDU

The ciphering algorithm and key to be used are configured by upper layers [7] and the ciphering method shall be applied as specified in [10].

The parameters that are required by MAC for ciphering are defined in [10] and are input to the ciphering algorithm. The parameters required by MAC which are provided by upper layers [7] are listed below:

- MAC-d HFN (Hyper frame number for radio bearers that are mapped onto transparent mode RLC)
- BEARER (Radio Bearer ID)
- CK (Ciphering Key)

If the TTI consists of more than one 10 ms radio frame, the CFN of the first radio frame in the TTI shall be used as input to the ciphering algorithm for all the data in the TTI. radio frames in the TTI.

If the activation time indicated by higher layers for start or stop of ciphering or change of ciphering parameters is not the first CFN in a TTI common to all the transport channels that are multiplexed onto the same CCTrCh, the activation time shall be applied at the first CFN in the following TTI common to all the transport channels that are multiplexed onto the same CCTrCh.

R2-020577

CHANGE REQUEST						
ж	25.321 CR 114 [#] ev _ [#] Current version: 4.3.0 [#]					
For <u>HELP</u> on u	sing this form, see bottom of this page or look at the pop-up text over the $#$ symbols.					
Proposed change a	affects: # (U)SIM ME/UE X Radio Access Network X Core Network					
Title: ¥	UE undefined behaviour when padding is required					
Source: ೫	TSG-RAN WG2					
Work item code: %	TEI Date: # 21/2/2002					
Category: ₩	ARelease: %REL-4Use one of the following categories:Use one of the following releases:F (correction)2A (corresponds to a correction in an earlier release)R96B (addition of feature),R97C (functional modification of feature)R98D (editorial modification)R99D tetailed explanations of the above categories canREL-4be found in 3GPP TR 21.900.REL-5					
Reason for change	2: * The procedure for generating padding at the mobile is not well defined. Therefore, specifying this as a mobile behaviour for some UTRAN defined configurations is misleading in that it legitimises these configurations.					
Summary of chang	re: # Specified that the UE behaviour is not defined when the TFCS configured by the network may require the mobile to generate padding.					
Consequences if not approved:	Hen configurations that do not comply with these guidelines are used, the TFC selection may not give a result and the behaviour of the mobile would become unpredictable.					
Clauses affected:	<mark>ቼ 11.4</mark>					
Other specs affected:	# Other core specifications # 25.321 v3.10.0, CR 113 Test specifications O&M Specifications					
Other comments:	¥					

How to create CRs using this form:

- 1) Fill out the above form. The symbols above marked # contain pop-up help information about the field that they are closest to.
- 2) Obtain the latest version for the release of the specification to which the change is proposed. Use the MS Word "revision marks" feature (also known as "track changes") when making the changes. All 3GPP specifications can be downloaded from the 3GPP server under <u>ftp://ftp.3gpp.org/specs/</u> For the latest version, look for the directory name with the latest date e.g. 2001-03 contains the specifications resulting from the March 2001 TSG meetings.

3) With "track changes" disabled, paste the entire CR form (use CTRL-A to select it) into the specification just in front of the clause containing the first piece of changed text. Delete those parts of the specification which are not relevant to the change request.

11.4 Transport format combination selection in UE

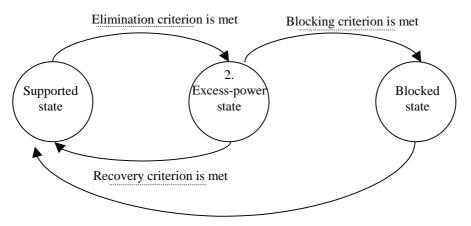
RRC can control the scheduling of uplink data by giving each logical channel a priority between 1 and 8, where 1 is the highest priority and 8 the lowest. TFC selection in the UE shall be done in accordance with the priorities indicated by RRC. Logical channels have absolute priority, i.e. the UE shall maximise the transmission of higher priority data.

If the uplink TFCS configured by UTRAN follows the guidelines described in [7] the UE shall perform the TFC selection according to the rules specified below. If these guidelines are not followed then the method by which the UE performs TFC selection is not specified.

The UE shall continuously monitor the state for each TFC based on its required transmit power versus the maximum UE transmit power. A given TFC can be in any of the following states:

- Supported state;
- Excess-power state;
- Blocked state.

The following diagram illustrates the state transitions for the state of a given TFC:



Recovery criterion is met

Figure 11.4.1: State transitions for the state of a given TFC

The state transition criteria and the associated requirements are described in [12]. The UE shall consider that the Blocking criterion is never met for TFCs included in the minimum set of TFCs (see [7]).

Every time the set of supported TFCs changes, the available bitrate shall be indicated to upper layers for each logical channel in order to facilitate the adaptation of codec data rates when codecs supporting variable-rate operation are used. The details of the computation of the available bitrate and the interaction with the application layer are not further specified.

Before selecting a TFC, i.e. at every boundary of the shortest TTI, the set of valid TFCs shall be established. All TFCs in the set of valid TFCs shall:

- 1. belong to the TFCS.
- 2. not be in the Blocked state.
- 3. be compatible with the RLC configuration.

- 4. not require RLC to produce padding PDUs (see [6] for definition).
- 5. not carry more bits than can be transmitted in a TTI (e.g. when compressed mode by higher layer scheduling is used and the presence of compressed frames reduces the number of bits that can be transmitted in a TTI using the Minimum SF configured).

The UE may remove from the set of valid TFCs, TFCs in Excess-power state in order to maintain the quality of service for sensitive applications (e.g. speech). Additionally, if compressed frames are present within the longest configured TTI to which the next transmission belongs, the UE may remove TFCs from the set of valid TFCs in order to account for the higher power requirements.

If the TFCS selected by UTRAN does not follow the guidelines specified in [7] the UE may ignore constraint number 4 mentioned above in determining the set of valid TFCs.

The chosen TFC shall be selected from within the set of valid TFCs and shall satisfy the following criteria in the order in which they are listed below:

- 1. No other TFC shall allow the transmission of more highest priority data than the chosen TFC.
- 2. No other TFC shall allow the transmission of more data from the next lower priority logical channels. Apply this criterion recursively for the remaining priority levels.
- 3. No other TFC shall have a lower bit rate than the chosen TFC.

The above rules for TFC selection in the UE shall apply to DCH, and the same rules shall apply for TF selection on RACH and CPCH.

R2-020505

	CR-Form-v4				
ж	25.321 CR 113 [#] ev - [#] Current version: 3.10.0 [#]				
For <u>HELP</u> on t	using this form, see bottom of this page or look at the pop-up text over the $#$ symbols.				
Proposed change	affects: # (U)SIM ME/UE X Radio Access Network X Core Network				
Title: #	UE undefined behaviour when padding is required				
Source: ೫	TSG-RAN WG2				
Work item code: भ	TEI Date: 第 21/2/2002				
Category: ₩	F Release: % R99 Use one of the following categories: Use one of the following releases: F (correction) 2 (GSM Phase 2) A (corresponds to a correction in an earlier release) R96 (Release 1996) B (addition of feature), R97 (Release 1997) C (functional modification of feature) R98 (Release 1998) D (editorial modification) R99 (Release 1999) Detailed explanations of the above categories can be found in 3GPP TR 21.900. REL-4 (Release 4)				
Reason for chang	e: # The procedure for generating padding at the mobile is not well defined. Therefore, specifying this as a mobile behaviour for some UTRAN defined configurations is misleading in that it legitimises these configurations.				
Summary of change: *Specified that the UE behaviour is not defined when the TFCS configured by the network may require the mobile to generate padding.Isolated impact: This CR has isolated impact to mobiles and networks when configurations incompatible with the guidelines defined in 25.331 are in use.Compatibility: Networks and mobiles with varying implementations of this change will be able to interoperate, albeit sub-optimally.					
Consequences if not approved:	When configurations that do not comply with these guidelines are used, the TFC selection may not give a result and the behaviour of the mobile would become unpredictable.				
Clauses affected:	<mark>ដ 11.4</mark>				
Other specs affected:	% Other core specifications % 25.321 v4.3.0, CR 114 Test specifications 0&M Specifications				
Other comments:	ж				

How to create CRs using this form:

- 1) Fill out the above form. The symbols above marked # contain pop-up help information about the field that they are closest to.
- 2) Obtain the latest version for the release of the specification to which the change is proposed. Use the MS Word "revision marks" feature (also known as "track changes") when making the changes. All 3GPP specifications can be downloaded from the 3GPP server under <u>ftp://ftp.3gpp.org/specs/</u> For the latest version, look for the directory name with the latest date e.g. 2001-03 contains the specifications resulting from the March 2001 TSG meetings.
- 3) With "track changes" disabled, paste the entire CR form (use CTRL-A to select it) into the specification just in front of the clause containing the first piece of changed text. Delete those parts of the specification which are not relevant to the change request.

11.4 Transport format combination selection in UE


RRC can control the scheduling of uplink data by giving each logical channel a priority between 1 and 8, where 1 is the highest priority and 8 the lowest. TFC selection in the UE shall be done in accordance with the priorities indicated by RRC. Logical channels have absolute priority, i.e. the UE shall maximise the transmission of higher priority data.

If the uplink TFCS configured by UTRAN follows the guidelines described in [7] the UE shall perform the TFC selection according to the rules specified below. If these guidelines are not followed then the method by which the UE performs TFC selection is not specified.

The UE shall continuously monitor the state for each TFC based on its required transmit power versus the maximum UE transmit power. A given TFC can be in any of the following states:

- Supported state;
- Excess-power state;
- Blocked state.

The following diagram illustrates the state transitions for the state of a given TFC:



Recovery criterion is met

Figure 11.4.1: State transitions for the state of a given TFC

The state transition criteria and the associated requirements are described in [12]. The UE shall consider that the Blocking criterion is never met for TFCs included in the minimum set of TFCs (see [7]).

Every time the set of supported TFCs changes, the available bitrate shall be indicated to upper layers for each logical channel in order to facilitate the adaptation of codec data rates when codecs supporting variable-rate operation are used. The details of the computation of the available bitrate and the interaction with the application layer are not further specified.

Before selecting a TFC, i.e. at every boundary of the shortest TTI, the set of valid TFCs shall be established. All TFCs in the set of valid TFCs shall:

- 1. belong to the TFCS.
- 2. not be in the Blocked state.
- 3. be compatible with the RLC configuration.

- 4. not require RLC to produce padding PDUs (see [6] for definition).
- 5. not carry more bits than can be transmitted in a TTI (e.g. when compressed mode by higher layer scheduling is used and the presence of compressed frames reduces the number of bits that can be transmitted in a TTI using the Minimum SF configured).

The UE may remove from the set of valid TFCs, TFCs in Excess-power state in order to maintain the quality of service for sensitive applications (e.g. speech). Additionally, if compressed frames are present within the longest configured TTI to which the next transmission belongs, the UE may remove TFCs from the set of valid TFCs in order to account for the higher power requirements.

If the TFCS selected by UTRAN does not follow the guidelines specified in [7] the UE may ignore constraint number 4 mentioned above in determining the set of valid TFCs.

The chosen TFC shall be selected from within the set of valid TFCs and shall satisfy the following criteria in the order in which they are listed below:

- 1. No other TFC shall allow the transmission of more highest priority data than the chosen TFC.
- 2. No other TFC shall allow the transmission of more data from the next lower priority logical channels. Apply this criterion recursively for the remaining priority levels.
- 3. No other TFC shall have a lower bit rate than the chosen TFC.

The above rules for TFC selection in the UE shall apply to DCH, and the same rules shall apply for TF selection on RACH and CPCH.

R2-020454

CHANGE REQUEST						
ж	25.321 CR 112 * rev _ * Current version: 4.3.0 *					
For <u>HELP</u> on u	sing this form, see bottom of this page or look at the pop-up text over the $#$ symbols.					
Proposed change	affects: 郑 (U)SIM ME/UE X Radio Access Network X Core Network					
Title: %	Correction to UE Id for DSCH					
Source: भ्र	TSG-RAN WG2					
Work item code: %	TEI Date: ₩ 18 February 02					
Category: ₩	ARelease: %REL-4Use one of the following categories:Use one of the following releases:F (correction)2A (corresponds to a correction in an earlier release)R96B (addition of feature),R97C (functional modification of feature)R98D (editorial modification)R99D tetailed explanations of the above categories canREL-4be found in 3GPP TR 21.900.REL-5					
Reason for change	As indicated in R2-020262, MAC and RRC are misaligned regarding the UE Id used in the MAC header for FDD.					
Summary of chang	ge: # A new UE Id called DSCH-RNTI is introduced for DTCH or DCCH mapped onto DSCH in FDD. Shadow CR for CR111r1.					
Consequences if not approved:	策 The DSCH will not work in FDD.					
Clauses affected:	策 <u>9.2.1, 9.2.1.1</u>					
Other specs affected:	% Other core specifications % 25.331, 25.401, 25.423 Test specifications 25.321 v3.10.0, CR 111r1 O&M Specifications 0&M Specifications					
Other comments:	¥					

How to create CRs using this form:

- 1) Fill out the above form. The symbols above marked # contain pop-up help information about the field that they are closest to.
- 2) Obtain the latest version for the release of the specification to which the change is proposed. Use the MS Word "revision marks" feature (also known as "track changes") when making the changes. All 3GPP specifications can be downloaded from the 3GPP server under <u>ftp://ftp.3gpp.org/specs/</u> For the latest version, look for the directory name with the latest date e.g. 2001-03 contains the specifications resulting from the March 2001 TSG meetings.

3) With "track changes" disabled, paste the entire CR form (use CTRL-A to select it) into the specification just in front of the clause containing the first piece of changed text. Delete those parts of the specification which are not relevant to the change request.

9.2.1 MAC Data PDU: Parameters of the MAC header

The following fields are defined for the MAC header:

- Target Channel Type Field

The TCTF field is a flag that provides identification of the logical channel class on FACH and RACH transport channels, i.e. whether it carries BCCH, CCCH, CTCH, SHCCH or dedicated logical channel information. The size and coding of TCTF for FDD and TDD are shown in tables 9.2.1.1, 9.2.1.2, 9.2.1.3, 9.2.1.4 and 9.2.1.5. Note that the size of the TCTF field of FACH for FDD is either 2 or 8 bits depending of the value of the 2 most significant bits and for TDD is either 3 or 5 bits depending on the value of the 3 most significant bits. The TCTF of the RACH for TDD is either 2 or 4 bits depending on the value of the 2 most significant bits.

Table 9.2.1.1: Coding of the Target Channel Type Field on FACH for TDD

TCTF	Designation
000	BCCH
001	CCCH
010	СТСН
01100	DCCH or DTCH
	over FACH
01101-	Reserved
01111	(PDUs with this coding
	will be discarded by this
	version of the protocol)
100	
	SHCCH
101-111	Reserved
	(PDUs with this coding
	will be discarded by this
	version of the protocol)

Table 9.2.1.2: Coding of the Target Channel Type Field on FACH for FDD

TCTF	Designation
00	BCCH
01000000	CCCH
01000001-	Reserved
01111111	(PDUs with this coding
	will be discarded by this
	version of the protocol)
1000000	СТСН
1000001-	Reserved
10111111	(PDUs with this coding
	will be discarded by this
	version of the protocol)
11	DCCH or DTCH
	over FACH

Table 9.2.1.3: Coding of the Target Channel Type Field on USCH or DSCH (TDD only)

TCTF	Designation
0	SHCCH
1	DCCH or DTCH over
	USCH or DSCH

TCTF	Designation
00	CCCH
01	DCCH or DTCH
	over RACH
10-11	Reserved
	(PDUs with this coding
	will be discarded by this
	version of the protocol)

Table 9.2.1.4: Coding of the Target Channel Type Field on RACH for FDD

Table 9.2.1.5: Coding of the Target Channel Type Field on RACH for TDD

TCTF	Designation
00	CCCH
0100	DCCH or DTCH
	Over RACH
0101-	Reserved
0111	(PDUs with this coding
	will be discarded by this
	version of the protocol)
10	SHCCH
11	Reserved
	(PDUs with this coding
	will be discarded by this
	version of the protocol)

- C/T field

The C/T field provides identification of the logical channel instance when multiple logical channels are carried on the same transport channel. The C/T field is used also to provide identification of the logical channel type on dedicated transport channels and on FACH and RACH when used for user data transmission. The size of the C/T field is fixed to 4 bits for both common transport channels and dedicated transport channels. Table 9.2.1.5a shows the 4-bit C/T field.

C/T field	Designation
0000	Logical channel 1
0001	Logical channel 2
1110	Logical channel 15
1111	Reserved
	(PDUs with this coding will be
	discarded by this version of
	the protocol)

Table 9.2.1.5a: Structure of the C/T field

- UE-Id

The UE-Id field provides an identifier of the UE on common transport channels. The following types of UE-Id used on MAC are defined:

- UTRAN Radio Network Temporary Identity (U-RNTI) may be used in the MAC header of DCCH when mapped onto common transport channels in downlink direction; the U-RNTI is never used in uplink direction;
- Cell Radio Network Temporary Identity (C-RNTI) is used on DTCH and DCCH in uplink, and may be used on DCCH in downlink and is used on DTCH in downlink when mapped onto common transport channels.
 <u>except when mapped onto DSCH transport channel</u>;
- In FDD, DSCH Radio Network Temporary Identity (DSCH-RNTI) is used on DTCH and DCCH in downlink when mapped onto DSCH transport channel;
- the UE id to be used by MAC is configured through the MAC control SAP. The lengths of the UE-id field of the MAC header are given in table 9.2.1.6.

UE Id type	Length of UE Id field
U-RNTI	32 bits
C-RNTI	16 bits
DSCH-RNTI	<u>16 bits</u>

Table 9.2.1.6: Lengths of UE Id field

- UE-Id Type

The UE-Id Type field is needed to ensure correct decoding of the UE-Id field in MAC Headers.

UE-Id Type field 2 bits	UE-Id Type
00	U-RNTI
01	C-RNTI or DSCH-RNTI
10	Reserved (PDUs with this coding will be discarded by this version of the protocol)
11	Reserved (PDUs with this coding will be discarded by this version of the protocol)

Table 9.2.1.7: UE-Id Type field definition

9.2.1.1 MAC header for DTCH and DCCH

- a) DTCH or DCCH mapped to DCH, no multiplexing of dedicated channels on MAC:
 - no MAC header is required.
- b) DTCH or DCCH mapped to DCH, with multiplexing of dedicated channels on MAC:
 - C/T field is included in MAC header.
- c) DTCH or DCCH mapped to RACH/FACH:
 - TCTF field, C/T field, UE-Id type field and UE-Id are included in the MAC header. <u>For FACH, the UE-Id</u> type field used is the C-RNTI or U-RNTI. For RACH, the UE-Id type field used is the C-RNTI.
- d) DTCH or DCCH mapped to DSCH or USCH:
 - the TCTF field is included in the MAC header for TDD only. The UE-Id type and UE-Id are included in the MAC header for FDD only. <u>The UE-Id type field used is the DSCH-RNTI.</u> The C/T field is included if multiplexing on MAC is applied.
- e) DTCH or DCCH mapped to DSCH or USCH where DTCH or DCCH are the only logical channels:
 - the UE-Id type and UE-Id are included in the MAC header for FDD only. <u>The UE-Id type field used is the</u> <u>DSCH-RNTI.</u> The C/T field is included in the MAC header if multiplexing on MAC is applied.
- f) DTCH or DCCH mapped to CPCH:
 - UE-Id type field and UE-Id are included in the MAC header. The C/T field is included in the MAC header if multiplexing on MAC is applied. <u>The UE-Id type field used is the C-RNTI.</u>

Case a):					MAC SDU
Case b):				C/T	MAC SDU
Case c and d):	TCTF	UE-Id type	UE-Id	C/T	MAC SDU
Case e and f):		UE-Id type	UE-Id	C/T	MAC SDU

Figure 9.2.1.1.1: MAC Data PDU formats for DTCH and DCCH

R2-020453

CHANGE REQUEST						CR-Form-v4						
ж	25	<mark>.321</mark>	CR 1	11	ж ₋re	∨ r	י <mark>1</mark> ^ז	⊭ Cι	urrent vers	sion:	<mark>3.10.0</mark>) ^ж
For <u>HELP</u> on t	For <u>HELP</u> on using this form, see bottom of this page or look at the pop-up text over the # symbols.							mbols.				
Proposed change	affec	ts: #	(U)SIN	1 ME	UE X	F	Radio	Acces	ss Networ	k X	Core N	etwork
Title: ೫	f Co	rrectio	n to UE Ic	for DSCH								
Source: ೫	€ <mark>TS</mark>	G-RAN	WG2									
Work item code: भ	te te	I							Date: ೫	18 F	- ebruary	02
Category: भ	Deta	F (cor A (cor B (add C (fun D (edi iiled ex	rection) responds t dition of fea ictional mo itorial modi	dification of f fication) of the above	on in an feature)			l	elease: # Use <u>one</u> of 2 R96 R97 R98 R98 R99 REL-4 REL-5	the fol (GSM (Relea (Relea (Relea	lowing re I Phase 2 ase 1996 ase 1997 ase 1998 ase 1999 ase 4))))
Reason for change: * As indicated in R2-020262, MAC and RRC are misaligned regarding the UE Id used in the MAC header for FDD.						UE Id						
Summary of change: # A new UE Id called DSCH-RNTI is introduced for DTCH or DCCH mapped onto DSCH in FDD. Impact analysis: • Impacted functionality: DSCH transport channel • Correction: Isolated impact • Correction: Isolated impact • Correction to a function where the specification was: Containing some contradictions. Would not affect implementations behaving like indicated in the CR, would affect implementations supporting the corrected functionality otherwise.												
Consequences if not approved:	ж	The	DSCH wil	l not work i	n FDD							
Clauses affected:	ж	9.2.1	l, 9.2.1.1									
Other specs affected:	ж	Т	ther core est specifi &M Speci		ins	ж			.401, 25.4 3.0, CR 1			
Other comments:	ж											

How to create CRs using this form:

Comprehensive information and tips about how to create CRs can be found at: <u>http://www.3gpp.org/3G_Specs/CRs.htm</u>. Below is a brief summary:

1) Fill out the above form. The symbols above marked # contain pop-up help information about the field that they are closest to.

- 2) Obtain the latest version for the release of the specification to which the change is proposed. Use the MS Word "revision marks" feature (also known as "track changes") when making the changes. All 3GPP specifications can be downloaded from the 3GPP server under <u>ftp://ftp.3gpp.org/specs/</u> For the latest version, look for the directory name with the latest date e.g. 2001-03 contains the specifications resulting from the March 2001 TSG meetings.
- 3) With "track changes" disabled, paste the entire CR form (use CTRL-A to select it) into the specification just in front of the clause containing the first piece of changed text. Delete those parts of the specification which are not relevant to the change request.

9.2.1 MAC Data PDU: Parameters of the MAC header

The following fields are defined for the MAC header:

- Target Channel Type Field

The TCTF field is a flag that provides identification of the logical channel class on FACH and RACH transport channels, i.e. whether it carries BCCH, CCCH, CTCH, SHCCH or dedicated logical channel information. The size and coding of TCTF for FDD and TDD are shown in tables 9.2.1.1, 9.2.1.2, 9.2.1.3, 9.2.1.4 and 9.2.1.5. Note that the size of the TCTF field of FACH for FDD is either 2 or 8 bits depending of the value of the 2 most significant bits and for TDD is either 3 or 5 bits depending on the value of the 3 most significant bits. The TCTF of the RACH for TDD is either 2 or 4 bits depending on the value of the 2 most significant bits.

Table 9.2.1.1: Coding of the Target Channel Type Field on FACH for TDD

TCTF	Designation
000	BCCH
001	CCCH
010	СТСН
01100	DCCH or DTCH
	over FACH
01101-	Reserved
01111	(PDUs with this coding
	will be discarded by this
	version of the protocol)
100	
	SHCCH
101-111	Reserved
	(PDUs with this coding
	will be discarded by this
	version of the protocol)

Table 9.2.1.2: Coding of the Target Channel Type Field on FACH for FDD

TCTF	Designation
00	BCCH
01000000	СССН
01000001-	Reserved
01111111	(PDUs with this coding
	will be discarded by this
	version of the protocol)
1000000	СТСН
1000001-	Reserved
10111111	(PDUs with this coding
	will be discarded by this
	version of the protocol)
11	DCCH or DTCH
	over FACH

Table 9.2.1.3: Coding of the Target Channel Type Field on USCH or DSCH (TDD only)

TCTF	Designation
0	SHCCH
1	DCCH or DTCH over
	USCH or DSCH

TCTF	Designation
00	CCCH
01	DCCH or DTCH
	over RACH
10-11	Reserved
	(PDUs with this coding
	will be discarded by this
	version of the protocol)

Table 9.2.1.4: Coding of the Target Channel Type Field on RACH for FDD

Table 9.2.1.5: Coding of the Target Channel Type Field on RACH for TDD

TCTF	Designation
00	CCCH
0100	DCCH or DTCH
	Over RACH
0101-	Reserved
0111	(PDUs with this coding
	will be discarded by this
	version of the protocol)
10	SHCCH
11	Reserved
	(PDUs with this coding
	will be discarded by this
	version of the protocol)

- C/T field

The C/T field provides identification of the logical channel instance when multiple logical channels are carried on the same transport channel. The C/T field is used also to provide identification of the logical channel type on dedicated transport channels and on FACH and RACH when used for user data transmission. The size of the C/T field is fixed to 4 bits for both common transport channels and dedicated transport channels. Table 9.2.1.5a shows the 4-bit C/T field.

C/T field	Designation
0000	Logical channel 1
0001	Logical channel 2
1110	Logical channel 15
1111	Reserved
	(PDUs with this coding will be
	discarded by this version of
	the protocol)

Table 9.2.1.5a: Structure of the C/T field

UE-Id

The UE-Id field provides an identifier of the UE on common transport channels. The following types of UE-Id used on MAC are defined:

- UTRAN Radio Network Temporary Identity (U-RNTI) may be used in the MAC header of DCCH when mapped onto common transport channels in downlink direction; the U-RNTI is never used in uplink direction;
- Cell Radio Network Temporary Identity (C-RNTI) is used on DTCH and DCCH in uplink, and may be used on DCCH in downlink and is used on DTCH in downlink when mapped onto common transport channels.
 <u>except when mapped onto DSCH transport channel</u>;
- In FDD, DSCH Radio Network Temporary Identity (DSCH-RNTI) is used on DTCH and DCCH in downlink when mapped onto DSCH transport channel;
- the UE id to be used by MAC is configured through the MAC control SAP. The lengths of the UE-id field of the MAC header are given in table 9.2.1.6.

UE Id type	Length of UE Id field
U-RNTI	32 bits
C-RNTI	16 bits
DSCH-RNTI	<u>16 bits</u>

Table 9.2.1.6: Lengths of UE Id field

- UE-Id Type

The UE-Id Type field is needed to ensure correct decoding of the UE-Id field in MAC Headers.

UE-Id Type field 2 bits	UE-Id Type
00	U-RNTI
01	C-RNTI or DSCH-RNTI
10	Reserved (PDUs with this coding will be discarded by this version of the protocol)
11	Reserved (PDUs with this coding will be discarded by this version of the protocol)

Table 9.2.1.7: UE-Id Type field definition

9.2.1.1 MAC header for DTCH and DCCH

- a) DTCH or DCCH mapped to DCH, no multiplexing of dedicated channels on MAC:
 - no MAC header is required.
- b) DTCH or DCCH mapped to DCH, with multiplexing of dedicated channels on MAC:
 - C/T field is included in MAC header.
- c) DTCH or DCCH mapped to RACH/FACH:
 - TCTF field, C/T field, UE-Id type field and UE-Id are included in the MAC header. TheFor FACH, the UE-Id type field used is the C-RNTI or U-RNTI. For RACH, the UE-Id type field used is the C-RNTI.
- d) DTCH or DCCH mapped to DSCH or USCH:
 - the TCTF field is included in the MAC header for TDD only. The UE-Id type and UE-Id are included in the MAC header for FDD only. <u>The UE-Id type field used is the DSCH-RNTI.</u> The C/T field is included if multiplexing on MAC is applied.
- e) DTCH or DCCH mapped to DSCH or USCH where DTCH or DCCH are the only logical channels:
 - the UE-Id type and UE-Id are included in the MAC header for FDD only. <u>The UE-Id type field used is the</u> <u>DSCH-RNTI.</u> The C/T field is included in the MAC header if multiplexing on MAC is applied.
- f) DTCH or DCCH mapped to CPCH:
 - UE-Id type field and UE-Id are included in the MAC header. The C/T field is included in the MAC header if multiplexing on MAC is applied. <u>The UE-Id type field used is the C-RNTI.</u>

Case a):					MAC SDU
Case b):				C/T	MAC SDU
Case c and d):	TCTF	UE-Id type	UE-Id	C/T	MAC SDU
Case e and f):		UE-Id type	UE-Id	C/T	MAC SDU

Figure 9.2.1.1.1: MAC Data PDU formats for DTCH and DCCH

	CR-Form-v5						
CHANGE REQUEST							
¥	25.321 CR 110 # rev - # Current version: 4.3.0 #						
For HELP on using this form, see bottom of this page or look at the pop-up text over the # symbols.							
Proposed change affects: # (U)SIM ME/UE X Radio Access Network X Core Network							
Title: ೫	Missing DTCH channel type in UE-ID Type Indicator						
Source: ೫	TSG-RAN WG2						
Work item code: %	TEI Date: # February 21, 2002						
	A Release: % REL-4 Use one of the following categories: Use one of the following releases: 2 F (correction) 2 (GSM Phase 2) A (corresponds to a correction in an earlier release) R96 (Release 1996) B (addition of feature), R97 (Release 1997) C (functional modification of feature) R98 (Release 1998) D (editorial modification) R99 (Release 1998) D (editorial modification) R99 (Release 1999) Detailed explanations of the above categories can REL-4 (Release 4) be found in 3GPP TR 21.900. REL-5 (Release 5) e: # "DTCH" channel type missing from the definition of UE-ID-Type parameter ge: # Clarification that UE-ID Type parameter is used when either or both DCCH and DTCH channels are mapped to common transport channels. "DTCH" channel type is added in the definition of UE-ID Type parameter. Isolated impact analysis: the CR has isolated impact on the inclusion of UE-ID type indicator in MAC. It would not affect implementations behaving like indicated in the CR, yet it would affect implementations supporting the corrected functionality otherwise.						
Consequences if not approved:	* This incomplete definition will bring inconsistency in the specification which leads to potential different implementation.						
Clauses affected:	¥ 8.2.2						
Other specs affected:	# Other core specifications # 25.321 v3.10.0, CR 109r1 Test specifications 0&M Specifications						
Other comments:	光 None.						

How to create CRs using this form:

- 1) Fill out the above form. The symbols above marked **#** contain pop-up help information about the field that they are closest to.
- 2) Obtain the latest version for the release of the specification to which the change is proposed. Use the MS Word "revision marks" feature (also known as "track changes") when making the changes. All 3GPP specifications can be

downloaded from the 3GPP server under <u>ftp://ftp.3gpp.org/specs/</u> For the latest version, look for the directory name with the latest date e.g. 2001-03 contains the specifications resulting from the March 2001 TSG meetings.

3) With "track changes" disabled, paste the entire CR form (use CTRL-A to select it) into the specification just in front of the clause containing the first piece of changed text. Delete those parts of the specification which are not relevant to the change request.

8.2.2 Parameters

- a) Data:
 - it contains the RLC layer messages (RLC-PDU) to be transmitted, or the RLC layer messages that have been received by the MAC sub-layer.
- b) Number of transmitted transport blocks (No_TB) :
 - indicates the number of transport blocks transmitted by the peer entity within the transmission time interval, based on the TFI value.
- c) Buffer Occupancy (BO):
 - the parameter Buffer Occupancy (BO) indicates for each logical channel the amount of data in number of bytes that is available for transmission and retransmission in RLC layer. When MAC is connected to an AM RLC entity, control PDUs to be transmitted and RLC PDUs outside the RLC Tx window shall also be included in the BO. RLC PDUs that have been transmitted but not negatively acknowledged by the peer entity shall not be included in the BO.
- d) RX Timing Deviation (TD), TDD only:
 - it contains the RX Timing Deviation as measured by the physical layer for the physical resources carrying the data of the Message Unit. This parameter is optional and only for Indication. It is needed for the transfer of the RX Timing Deviation measurement of RACH transmissions carrying CCCH data to RRC.
- e) Number of PDU (No_PDU):
 - specifies the number of PDUs that the RLC is permitted to transfer to MAC within a transmission time interval.
- f) PDU Size (PDU_Size):
 - specifies the size of PDU that can be transferred to MAC within a transmission time interval.
- g) UE-ID Type Indicator:
 - indicates the UE-ID type to be included in MAC for a DCCH <u>and DTCH</u> when <u>they areit is</u> mapped onto a common transport channel (i.e. FACH, RACH, DSCH in FDD or CPCH). On the UE side UE-ID Type Indicator shall always be set to C-RNTI.
- h) TX status:
 - when set to value "transmission unsuccessful" this parameter indicates to RLC that transmission of an RLC PDU failed in the previous Transmission Time Interval, when set to value "transmission successful" this parameter indicates to RLC that the requested RLC PDU(s) has been submitted for transmission by the physical layer.
- i) RLC Entity Info
 - indicates to MAC the configuration parameters that are critical to TFC selection depending on its mode and the amount of data that could be transmitted at the next TTI. This primitive is meant to insure that MAC can perform TFC selection (see subclause 11.4).
- j) Error indication
 - When a MAC SDU is delivered to upper layer, an error indication is given for the SDU to upper layer if an error indication for the SDU has been received from lower layer.

,	CR-Form-v5						
CHANGE REQUEST							
ж	25.321 CR 109 # rev r1 ^{# Current version: 3.10.0 [#]}						
For HELP on using this form, see bottom of this page or look at the pop-up text over the # symbols.							
Proposed change affects: # (U)SIM ME/UE X Radio Access Network X Core Network							
Title: 3	Missing DTCH channel type in UE-ID Type Indicator						
Source: ३	S TSG-RAN WG2						
Work item code: ३	f TEI Date: # February 18, 2002						
Reason for chang	F Release: # R99 Use <u>one</u> of the following categories: 2 <i>F</i> (correction) 2 (Corresponds to a correction in an earlier release) R96 <i>B</i> (addition of feature), R97 (Release 1997) Release 1997) <i>C</i> (functional modification of feature) R98 <i>D</i> (editorial modification) R99 D (editorial modification) R99 Release 1998) Release 1999) Detailed explanations of the above categories can REL-4 be found in 3GPP TR 21.900. REL-5 Release 5) Release 5)						
Consequences if not approved:	This incomplete definition will bring inconsistency in the specification which leads to potential different implementation.						
Clauses affected:	¥ 8.2.2						
Other specs affected:	% Other core specifications % 25.321 v4.3.0, CR 110 Test specifications 0&M Specifications %						
Other comments:	X None.						

How to create CRs using this form:

- 1) Fill out the above form. The symbols above marked # contain pop-up help information about the field that they are closest to.
- 2) Obtain the latest version for the release of the specification to which the change is proposed. Use the MS Word "revision marks" feature (also known as "track changes") when making the changes. All 3GPP specifications can be

downloaded from the 3GPP server under <u>ftp://ftp.3gpp.org/specs/</u> For the latest version, look for the directory name with the latest date e.g. 2001-03 contains the specifications resulting from the March 2001 TSG meetings.

3) With "track changes" disabled, paste the entire CR form (use CTRL-A to select it) into the specification just in front of the clause containing the first piece of changed text. Delete those parts of the specification which are not relevant to the change request.

8.2.2 Parameters

- a) Data:
 - it contains the RLC layer messages (RLC-PDU) to be transmitted, or the RLC layer messages that have been received by the MAC sub-layer.
- b) Number of transmitted transport blocks (No_TB) :
 - indicates the number of transport blocks transmitted by the peer entity within the transmission time interval, based on the TFI value.
- c) Buffer Occupancy (BO):
 - the parameter Buffer Occupancy (BO) indicates for each logical channel the amount of data in number of bytes that is available for transmission and retransmission in RLC layer. When MAC is connected to an AM RLC entity, control PDUs to be transmitted and RLC PDUs outside the RLC Tx window shall also be included in the BO. RLC PDUs that have been transmitted but not negatively acknowledged by the peer entity shall not be included in the BO.
- d) RX Timing Deviation (TD), TDD only:
 - it contains the RX Timing Deviation as measured by the physical layer for the physical resources carrying the data of the Message Unit. This parameter is optional and only for Indication. It is needed for the transfer of the RX Timing Deviation measurement of RACH transmissions carrying CCCH data to RRC.
- e) Number of PDU (No_PDU):
 - specifies the number of PDUs that the RLC is permitted to transfer to MAC within a transmission time interval.
- f) PDU Size (PDU_Size):
 - specifies the size of PDU that can be transferred to MAC within a transmission time interval.
- g) UE-ID Type Indicator:
 - indicates the UE-ID type to be included in MAC for a DCCH<u>and DTCH</u> when <u>they areit is</u> mapped onto a common transport channel (i.e. FACH, RACH, DSCH in FDD or CPCH). On the UE side UE-ID Type Indicator shall always be set to C-RNTI.
- h) TX status:
 - when set to value "transmission unsuccessful" this parameter indicates to RLC that transmission of an RLC PDU failed in the previous Transmission Time Interval, when set to value "transmission successful" this parameter indicates to RLC that the requested RLC PDU(s) has been submitted for transmission by the physical layer.
- i) RLC Entity Info
 - indicates to MAC the configuration parameters that are critical to TFC selection depending on its mode and the amount of data that could be transmitted at the next TTI. This primitive is meant to insure that MAC can perform TFC selection (see subclause 11.4).
- j) Error indication
 - When a MAC SDU is delivered to upper layer, an error indication is given for the SDU to upper layer if an error indication for the SDU has been received from lower layer.

TSGR2#27(02)0414

TSG-RAN Working Group 2 Meeting #27 Orlando, FL, USA, February 18th to 22nd 2002

CHANGE REQUEST						
ж 💈	25.321 CR 106 ^{# rev} - [#] Current version: 4.3.0 [#]					
For <u>HELP</u> on usir	ng this form, see bottom of this page or look at the pop-up text over the $#$ symbols.					
Proposed change af	fects: ೫ (U)SIM ME/UE X Radio Access Network Core Network					
Title: #	TDD MAC Layer Subchannel Assignment					
Source: #	TSG-RAN WG2					
Work item code: 🕷 📑	TEI Date: ೫ 02-18-2002					
D	Ise one of the following categories: Use one of the following releases: F (correction) 2 (GSM Phase 2) A (corresponds to a correction in an earlier release) R96 (Release 1996) B (addition of feature), R97 (Release 1997) C (functional modification of feature) R98 (Release 1998) D (editorial modification) R99 (Release 1999) etailed explanations of the above categories can REL-4 (Release 4) e found in 3GPP TR 21.900. REL-5 (Release 5)					
Summary of change:						
	Impacted functionality: PRACH access procedure – ASC subchannel assignment Correction to a function where the specification was found erroneous. Would not affect implementations behaving like indicated in the CR, would affect implementations supporting the corrected functionality otherwise.					
Consequences if not approved:	# Loss of sequential delivery and RACH transmissions in the UE.					
Clauses affected:	<mark>೫ 11.2.3</mark>					
Other specs Affected:	Image: State of the core specifications Image: State of the core specifications Image: State of the core specifications Image: State of the core specifications Image: State of the core specifications Image: State of the core specifications Image: State of the core specifications Image: State of the core specifications Image: State of the core specifications Image: State of the core specifications Image: State of the core specifications Image: State of the core specifications					
Other comments:	¥					

How to create CRs using this form:

- 1) Fill out the above form. The symbols above marked # contain pop-up help information about the field that they are closest to.
- 2) Obtain the latest version for the release of the specification to which the change is proposed. Use the MS Word "revision marks" feature (also known as "track changes") when making the changes. All 3GPP specifications can be downloaded from the 3GPP server under <u>ftp://ftp.3gpp.org/specs/</u> For the latest version, look for the directory name with the latest date e.g. 2001-03 contains the specifications resulting from the March 2001 TSG meetings.
- 3) With "track changes" disabled, paste the entire CR form (use CTRL-A to select it) into the specification just in front of the clause containing the first piece of changed text. Delete those parts of the specification which are not relevant to the change request.

11.2.3 Control of RACH transmissions for TDD

11.2.3.1 Control of RACH transmissions for 3.84 Mcps TDD

The RACH transmissions are performed by the UE as shown in figure 11.2.3.24.

NOTE: The figure shall illustrate the operation of the transmission control procedure as specified below. It shall not impose restrictions on implementation.

MAC receives the following RACH transmission control parameters from RRC with the CMAC-Config-REQ primitive:

- a set of Access Service Class (ASC) parameters, which includes for each ASC, i=0,...,NumASC an identification of a PRACH partition and a persistence value P_i (transmission probability).

When there is data to be transmitted, MAC selects the ASC from the available set of ASCs, which consists of an identifier i of a certain PRACH partition and an associated persistence value P_i . The procedure to be applied for ASC selection is described in subclause 11.2.1.

In order to separate different ASCs each PRACH has N sub-channels associated with it (numbered from 0 to N-1). N may be assigned the value 1,2,4, or 8 by higher layer signaling. Sub-channel i for a PRACH defined in timeslot k is defined as the k:th slot in the frames where SFN mod N = i. Therefore follows the definition:

- Sub-channel i associated to a PRACH defined in timeslot k is defined as the k:th timeslot in the frames where SFN mod N = i.

Figure 11.2.2.1 illustrates the eight possible subchannels for the case, N=8. For illustration, the figure assumes that the PRACH is assigned timeslot 3.

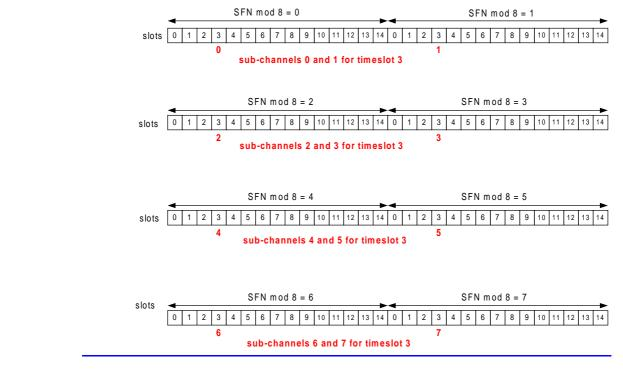
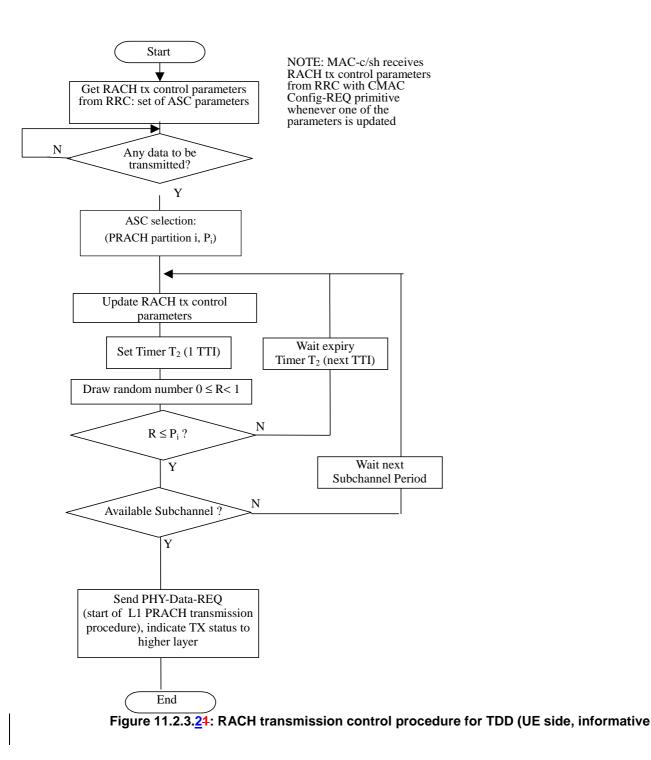


Figure 11.2.3.1 Eight sub-channels for timeslot 3

Based on the persistence value P, the UE decides whether to send the message on the RACH. If transmission is allowed, the PRACH transmission procedure is initiated by sending of a PHY Data REQ primitive. If transmission is not allowed, a new persistency check is performed in the next transmission time interval. The persistency check is repeated until transmission is permitted. If transmission is allowed, a subchannel is randomly selected from the set of available subchannels for this ASC. The random subchannel selection shall be such that each of the allowed selections is chosen with equal probability. If an available subchannel is not found, the persistency check and subchannel assignment is repeated for the next subchannel period. If an available subchannel is found the PRACH transmission procedure is initiated by sending of a PHY-Data-REQ primitive.

Successful completion (TX status) of the MAC transmission control procedure shall be indicated to higher layer individually for each logical channel of which data was included in the transport block set of that access attempt. When transparent mode RLC is employed (i.e. for CCCH), transmission status is reported to RRC with CMAC-STATUS-Ind primitive. For logical channels employing acknowledged or unacknowledged mode RLC, transmission status is reported to RLC with MAC-STATUS-Ind primitive.



<Figure updated>

TSGR2#27(02)0342

CHANGE REQUEST						
ж	25.321 CR 105 * rev - * Current version: 3.10.0 *					
For <u>HELP</u> on u	sing this form, see bottom of this page or look at the pop-up text over the 📽 symbols.					
Proposed change affects: # (U)SIM ME/UE Radio Access Network Core Network						
Title: %	TDD MAC Layer Subchannel Assignment					
Source: अ	TSG-RAN WG2					
Work item code: ℜ	TEI Date: ೫ 02-10-02					
Category: ₩	FRelease: # R99Use one of the following categories:Use one of the following releases:F (correction)2A (corresponds to a correction in an earlier release)R96B (addition of feature),R97C (functional modification of feature)R98D (editorial modification)R99Detailed explanations of the above categories canREL-4be found in 3GPP TR 21.900.REL-5					
Reason for change	TDD PRACH subchannel assignment in physical layer does not allow for proper handling of sequential delivery and subchannel assignment failure.					
Summary of chang	 Subchannel assignment logic moved from physical to MAC layer. Text 25.224 section 4.7.1 moved to 25.321 section 11.2.3 Impact analysis: Impacted functionality: PRACH access procedure – ASC subchannel assignment Correction to a function where the specification was found erroneous. Would not affect implementations behaving like indicated in the CR, would affect implementations supporting the corrected functionality otherwise. 					
Consequences if not approved:	Coss of sequential delivery and RACH transmissions in the UE.					
Clauses affected:	¥ 11.2.3					
Other specs Affected:	 Contractions Contr					

How to create CRs using this form:

ж

Other comments:

- 1) Fill out the above form. The symbols above marked # contain pop-up help information about the field that they are closest to.
- 2) Obtain the latest version for the release of the specification to which the change is proposed. Use the MS Word "revision marks" feature (also known as "track changes") when making the changes. All 3GPP specifications can be downloaded from the 3GPP server under <u>ftp://ftp.3gpp.org/specs/</u> For the latest version, look for the directory name with the latest date e.g. 2001-03 contains the specifications resulting from the March 2001 TSG meetings.
- 3) With "track changes" disabled, paste the entire CR form (use CTRL-A to select it) into the specification just in front of the clause containing the first piece of changed text. Delete those parts of the specification which are not relevant to the change request.

11.2.3 Control of RACH transmissions for TDD

The RACH transmissions are performed by the UE as shown in figure 11.2.3.24.

NOTE: The figure shall illustrate the operation of the transmission control procedure as specified below. It shall not impose restrictions on implementation.

MAC receives the following RACH transmission control parameters from RRC with the CMAC-Config-REQ primitive:

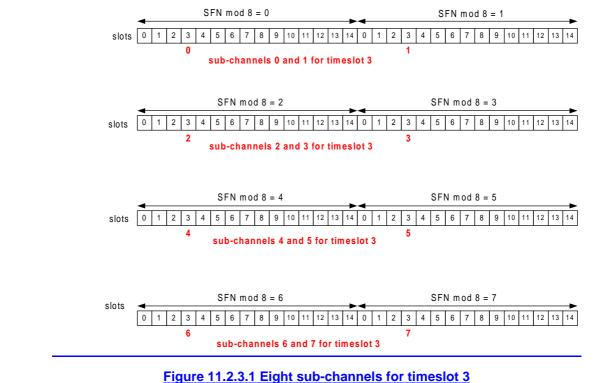
- a set of Access Service Class (ASC) parameters, which includes for each ASC, i=0,...,NumASC an identification of a PRACH partition and a persistence value P_i (transmission probability).

When there is data to be transmitted, MAC selects the ASC from the available set of ASCs, which consists of an identifier *i* of a certain PRACH partition and an associated persistence value P_i . The procedure to be applied for ASC selection is described in subclause 11.2.1.

In order to separate different ASCs each PRACH has N sub-channels associated with it (numbered from 0 to N-1). N may be assigned the value 1,2,4, or 8 by higher layer signaling. Sub-channel i for a PRACH defined in timeslot k is defined as the k:th slot in the frames where SFN mod N = i. Therefore follows the definition:

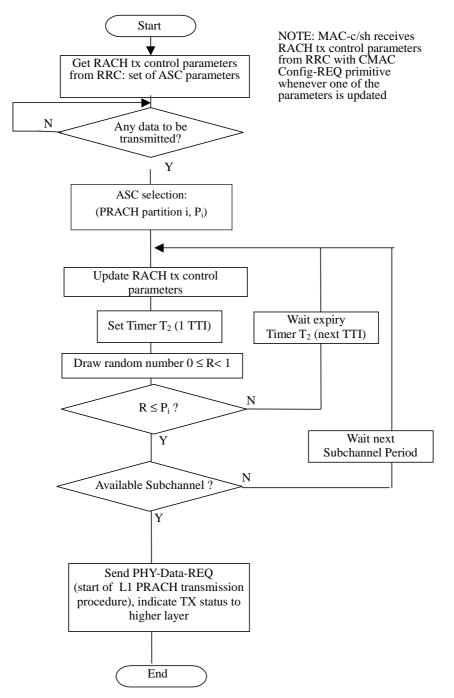
- Sub-channel i associated to a PRACH defined in timeslot k is defined as the k:th timeslot in the frames where SFN mod N = i.

Figure 11.2.2.1 illustrates the eight possible subchannels for the case, N=8. For illustration, the figure assumes that the PRACH is assigned timeslot 3.



Based on the persistence value P, the UE decides whether to send the message on the RACH. If transmission is allowed, the PRACH transmission procedure is initiated by sending of a PHY Data REQ primitive. If transmission is not allowed, a new persistency check is performed in the next transmission time interval. The persistency check is repeated until transmission is permitted. If transmission is allowed, a subchannel is randomly selected from the set of available subchannels for this ASC. The random subchannel selection shall be such that each of the allowed selections is chosen with equal probability. If an available subchannel is not found, the persistency check and subchannel assignment is repeated for the next subchannel period. If an available subchannel is found the PRACH transmission procedure is initiated by sending of a PHY-Data-REQ primitive.

Successful completion (TX status) of the MAC transmission control procedure shall be indicated to higher layer individually for each logical channel of which data was included in the transport block set of that access attempt. When transparent mode RLC is employed (i.e. for CCCH), transmission status is reported to RRC with CMAC-STATUS-Ind primitive. For logical channels employing acknowledged or unacknowledged mode RLC, transmission status is reported to RLC with MAC-STATUS-Ind primitive.





<Figure updated>

1

3GPP TSG-RAN Orlando, USA, 1			ary							R2-	020452
CHANGE REQUEST											
ж	25.32	21 CR	103		жrev	-	ж	Current ver	rsion:	4.3.0	ж
For <u>HELP</u> on u	sing this	form, see	bottom o	of this	page or	[.] look	at th	e pop-up tex	t ove	r the ¥ sy	mbols.
Proposed change	affects:		SIM	ME	/UE X	Rad	io Ac	cess Netwo	rk X	Core N	etwork
Title: ೫	Clarific	cation on o	ciphering								
Source: #	TSG-F	R <mark>AN WG2</mark>									
Work item code: %	TEI							Date: 8	€ <mark>20</mark>	02-02-21	
	<i>F</i> (<i>A</i> (<i>B</i> (<i>C</i> (<i>D</i> (Detailed	of the follo correction) correspond addition of functional editorial m explanatio	ds to a cor feature), modification odification ns of the a	rrection on of fe) above	n in an ea eature)			2	(GS (Rel (Rel (Rel (Rel (Rel	ollowing rel M Phase 2) lease 1996) lease 1997) lease 1998) lease 1999) lease 4) lease 5))
Summary of chang	Summary of change: # 1) It is clarified that the first CFN of the TTI shall be used for ciphering in the whole TTI. This is inline with Section 8.5.8 of 25.331										
	ap <mark>apatrana</mark>	plied at th	e beginni at are mu	ing of Itiplex	the next ed onto	: TTI t the sa	hat is ame	set in the mic s common to CCTrCh. Th mes.	o all th	ne transpo	rt
	In	npact ana	alysis:								
	In	npacted fu	unctionali	<u>ty</u> : Se	etting of a	activa	tion t	imes for cipl	hering	1	
	in		ations beł	naving	g like ind	icated	d in tl	ion was unc ne CR, woul ⁄ise.			
	cip		rameters	may	be appli			the UTRAN ent CFNs in			
	cip ma	hering pa ay lead to	rameters a lost TT	may I on T	be appli M RBs.	ed at	differ	e, but the UE rent CFNs in	UE a	Ind UTRAI	N. This
								ivation time y get out of s			

	and UE leading to ciphering failure.
Consequences if not approved:	Potential loss of one TTI data for TM RBs when ciphering is started/modified. In rare cases the HFN may be unsynchronised, leading to ciphering failure.
Clauses affected:	<mark>೫</mark> 11.5
Other specs affected:	% Other core specifications % 25.321 v3.10.0, CR 102r1 Test specifications O&M Specifications
Other comments:	¥

How to create CRs using this form:

- 1) Fill out the above form. The symbols above marked **#** contain pop-up help information about the field that they are closest to.
- 2) Obtain the latest version for the release of the specification to which the change is proposed. Use the MS Word "revision marks" feature (also known as "track changes") when making the changes. All 3GPP specifications can be downloaded from the 3GPP server under <u>ftp://ftp.3gpp.org/specs/</u> For the latest version, look for the directory name with the latest date e.g. 2001-03 contains the specifications resulting from the March 2001 TSG meetings.
- 3) With "track changes" disabled, paste the entire CR form (use CTRL-A to select it) into the specification just in front of the clause containing the first piece of changed text. Delete those parts of the specification which are not relevant to the change request.

11.5 Ciphering

The ciphering function is performed in MAC (i.e. only in MAC-d) if a radio bearer is using the transparent RLC mode. The data unit that is ciphered is the MAC SDU and this is shown in Figure 11.5.1 below.

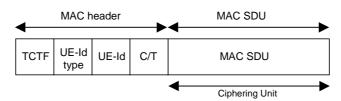


Figure 11.5.1: Ciphering unit for a MAC PDU

The ciphering algorithm and key to be used are configured by upper layers [7] and the ciphering method shall be applied as specified in [10].

The parameters that are required by MAC for ciphering are defined in [10] and are input to the ciphering algorithm. The parameters required by MAC which are provided by upper layers [7] are listed below:

- MAC-d HFN (Hyper frame number for radio bearers that are mapped onto transparent mode RLC)
- BEARER (Radio Bearer ID)
- CK (Ciphering Key)

If the TTI consists of more than one 10 ms radio frame, the CFN of the first radio frame in the TTI shall be used as input to the ciphering algorithm for all the data in the TTI. radio frames in the TTI.

If the activation time indicated by higher layers for start or stop of ciphering or change of ciphering parameters is not the first CFN in a TTI common to all the transport channels that are multiplexed onto the same CCTrCh, the activation time shall be applied at the first CFN in the following TTI common to all the transport channels that are multiplexed onto the same CCTrCh.