## 3GPP TSG CN Plenary Meeting #19 12<sup>th</sup> - 14<sup>th</sup> March 2003. Birmingham, U.K.

Source: TSG CN WG3

Title: CRs on Rel-5 Work Item E2EQoS.

Agenda item: 8.5

**Document for:** APPROVAL

#### Introduction:

This document contains **7** CRs on **Rel-5 Work Item E2EQoS**, including the corresponding mirror CRs (as required).

These CRs have been agreed by TSG CN WG3 and are forwarded to TSG CN Plenary meeting #19 for approval.

WG_tdoc	Title	Spec	CR	Rev	Cat	Rel	C_Ver
N3-030182	mapping rules for QoS authorization	29.208	019	3	F	Rel-5	5.2.0
N3-030171	Correction of a clash		021	2	F	Rel-5	5.2.0
N3-030074	Addition of the SDP directional attribute "inactive".	29.208	022		F	Rel-5	5.2.0
N3-030173	Adding of the Resume case	29.208	025	2	F	Rel-5	5.2.0
N3-030137	Clarification on PDP context modification	29.208	026	1	F	Rel-5	5.2.0
N3-030169	Correction and clarification that is needed in some cases	29.208	029	2	F	Rel-5	5.2.0
N3-030141	Corrections in the table 7.1.1.2 and in the table 7.2.2.1.	29.208	031		F	Rel-5	5.2.0

### 3GPP TSG-CN WG3 Meeting #27 Dublin, Ireland, 10<sup>rd</sup> - 14<sup>th</sup> February 2003.

Dublin, ireland,	10" - 14" February 2003.	
	CHANGE REQUEST	CR-Form-v7
×	29.208 CR 022 # rev - #	Current version: <b>5.2.0</b> **
For <u>HELP</u> on u	sing this form, see bottom of this page or look at the	e pop-up text over the % symbols.
Proposed change	affects: UICC apps₩ ME X Radio Ad	ccess Network Core Network X
Title: ж	Addition of the SDP directional attribute "inactive"	
		•
Source: #	TSG_CN WG3 [Ericsson]	
Work item code: ₩	E2EQoS	Date: 第 5/02/2003
Category: ж	F	Release: # Rel-5
	Use <u>one</u> of the following categories:  F (correction)	Use <u>one</u> of the following releases: 2 (GSM Phase 2)
	A (corresponds to a correction in an earlier release	e) R96 (Release 1996)
	<ul><li>B (addition of feature),</li><li>C (functional modification of feature)</li></ul>	R97 (Release 1997) R98 (Release 1998)
	<b>D</b> (editorial modification)	R99 (Release 1999)
	Detailed explanations of the above categories can be found in 3GPP TR 21.900.	Rel-4 (Release 4) Rel-5 (Release 5)
	100 100 11 11 100 1 1 11 11 11 11 11 11	Rel-6 (Release 6)
Peason for change	e:	ata rates/handwidth in the tables
Reason for change	7.1.1.1 and 7.2.2.1 only consider the SDP dire	
	'recvonly' and 'sendrecv' and the absence of s	
	mention the SDP directional attribute 'inactive that the offerer/answerer wish to reserve the based on the state of the st	S S S S S S S S S S S S S S S S S S S
	but initially wish to put the media stream on he	
	Offer/Answer Model with the Session Descript	
	attribute 'inactive' is used by the offerer/answer must be reserved as if the media stream is bi-	
	the attribute 'sendrecv'.	directional, i.e. in the same way as
Summary of chang	The rules for deriving maximum authorized da	
	7.1.1.1 and 7.2.2.1 are modified to also comp 'inactive'.	rise the SDP directional attribute
0		
Consequences if not approved:	# Incomplete rules for deriving maximum author     might lead to wrong interpretations and hence	
	į į	·
Clauses affected:	策 7.1.1 and 7.2.2	
	YN	
Other specs	₩ X Other core specifications ₩	
affected:	X Test specifications  X O&M Specifications	
	Odivi Specifications	
Other comments:	¥	

Comprehensive information and tips about how to create CRs can be found at <a href="http://www.3gpp.org/specs/CR.htm">http://www.3gpp.org/specs/CR.htm</a>. Below is a brief summary:

- 1) Fill out the above form. The symbols above marked \$\mathbb{X}\$ contain pop-up help information about the field that they are closest to.
- 2) Obtain the latest version for the release of the specification to which the change is proposed. Use the MS Word "revision marks" feature (also known as "track changes") when making the changes. All 3GPP specifications can be downloaded from the 3GPP server under <a href="ftp://ftp.3gpp.org/specs/">ftp://ftp.3gpp.org/specs/</a> For the latest version, look for the directory name with the latest date e.g. 2001-03 contains the specifications resulting from the March 2001 TSG meetings.
- 3) With "track changes" disabled, paste the entire CR form (use CTRL-A to select it) into the specification just in front of the clause containing the first piece of changed text. Delete those parts of the specification which are not relevant to the change request.

#### First amendment

7.1.1 SDP parameters to Authorized IP QoS parameters mapping in PDF

>>>>>>> SKIPPED TEXT <<<<<<<<

Table 7.1.1.1: Rules for derivation of the Maximum Authorized Data Rates and Maximum Authorized QoS Class per media component in the PDF

Ī	Authorized IP	Derivation from SDP Parameters
	QoS Parameter	
	per media	
ļ	component	
	Maximum	
	Authorized Data	IF a=recvonly THEN
	Rate DL	IF <sdp direction=""> = mobile originated THEN</sdp>
	(Max_DR_DL) and UL	Direction:= downlink; ELSE /* mobile teminated */
	(Max_DR_UL)	Direction:= uplink;
	per media	ENDIF;
	component	ELSE
	(see note 1)	IF a=sendonly THEN
	(,	IF <sdp direction=""> = mobile originated THEN</sdp>
		Direction: = uplink;
		ELSE /* mobile teminated */
		Direction:= downlink;
i		ENDIF;
		ELSE /*sendrecv, inactive or no direction attribute*/
		Direction:=both;
		ENDIF;
		ENDIF;
		IF b=AS: <bandwidth> is present THEN</bandwidth>
		IF Direction=downlink THEN
		IF <transport>="RTP/AVP" then</transport>
		Max_DR_UL:=0.025 * <bandwidth>;</bandwidth>
		Max_DR_DL:=1.025 * <bandwidth>;</bandwidth>
		ELSE
		Max_DR_UL:=0;
		Max_DR_DL:= <bandwidth>;</bandwidth>
		ENDIF;
		ELSE
		IF Direction=uplink THEN
		<pre>IF <transport>="RTP/AVP" then     Max_DR_UL:= 1.025 * <bandwidth>;</bandwidth></transport></pre>
		Max_DR_DL:=0.025 * <bandwidth>;</bandwidth>
		ELSE
		Max_DR_UL:= <bandwidth>;</bandwidth>
		Max_DR_DL:=0;
		ENDIF;
		ELSE /*Direction=both*/
		Max_DR_UL:= 1.025 * <bandwidth>;</bandwidth>
ļ		Max_DR_DL:= 1.025 * <bandwidth>;</bandwidth>
		ENDIF;
ļ		ENDIF;
ļ		bw:= as set by the operator;
		IF Direction=downlink THEN
		Max_DR_UL:=0;
		Max_DR_DL:=bw;
		ELSE
		IF Direction=uplink THEN
		Max_DR_UL:=bw;
		Max_DR_DL:=0;
		ELSE /*Direction=both*/
		Max_DR_UL:=bw;
		Max_DR_DL:=bw;
		ENDIF;
		ENDIF; ENDIF;
Ĺ		LINDII ,

5

Maximum Authorized QoS Class [MaxClass] per media component (see note 2)	CASE <media> OF  "audio": MaxClass:=A;  "video": MaxClass:=A;  "application": MaxClass:=A;  "data": MaxClass:=E;  "control": MaxClass:=C;  /*new media type*/</media>	/*conversational*/ /*conversational*/ /*conversational*/ /*interactive with priority 3*/ /*interactive with priority 1*/		
	OTHERWISE: MaxClass:=F; END;	/*background*/		
NOTE 1: For a RTP media component the Maximum Authorized Data Rates DL/UL are the sum of the Maximum Authorized Data Rates DL/UL for the RTP media streams and the associated RTCP IP flows DL/UL.  NOTE 2: The Maximum Authorized QoS Class for a RTCP IP flow is the same as for the corresponding RTP media				

>>>>>>> SKIPPED TEXT <<<<<<<<

#### Next amendedment

7.2.2 SDP parameters to Authorized UMTS QoS parameters mapping in UE

>>>>>>> SKIPPED TEXT <<<<<<<<

Table 7.2.2.1: Rules for derivation of the Maximum Authorized Bandwidth DL/UL and the Maximum Authorized Traffic Class per media component in the UE

Authorized UMTS QoS	Derivation from SDP Parameters
Parameter per media	
component	

```
Maximum Authorized
                            /* Check if IMS context (the criteria for this check is an UE manufactures issue ) */
Bandwidth DL
                            IF IMS context THEN
(Max_BW_DL) and UL
(Max_BW_UL) per media
                           IF a=recvonly THEN
component
                               IF <SDP direction> = mobile originated THEN
                                   Direction:= downlink;
                               ELSE /* mobile teminated */
                                   Direction:= uplink;
                               ENDIF;
                            ELSE;
                               IF a=sendonly THEN
                                   IF <SDP direction> = mobile originated THEN
                                      Direction: = uplink;
                                   ELSE /* mobile teminated */
                                      Direction:= downlink;
                                   ENDIF;
                               ELSE /*sendrecv, inactive or no direction attribute*/
                                   Direction:=both;
                               ENDIF;
                           ENDIF;
                            IF b=AS:<bandwidth> is present THEN
                               IF Direction=downlink THEN
                                  IF <transport>="RTP/AVP" then
                                     Max_BW_UL:=0.025 * <bandwidth>;
Max_BW_DL:=1.025 * <bandwidth>;
                                  ELSE
                                      Max_BW_UL:=0;
                                      Max_BW_DL:=<bandwidth>;
                                  ENDIF;
                               ELSE
                                   IF Direction=uplink THEN
                                      IF <transport>="RTP/AVP" then
                                         Max_BW_UL:= 1.025 * <bandwidth>;
                                         Max_BW_DL:=0.025 * <bandwidth>;
                                      ELSE
                                         Max_BW_UL:=<bandwidth>;
                                         Max_BW_DL:=0;
                                      ENDIF;
                                   ELSE /*Direction=both*/
                                      Max_BW_UL:= 1.025 * <bandwidth>;
                                      Max_BW_DL:= 1.025 * <bandwidth>;
                                   ENDIF;
                               ENDIF;
                            ELSE
                               bw:= as set by the UE manufacturer;
                               IF Direction=downlink THEN
                                  Max_BW_UL:=0;
                                  Max_BW_DL:= bw;
                               ELSE
                                  IF Direction=uplink THEN
                                     Max_BW_UL:= bw;
                                     Max_BW_DL:=0;
                                  ELSE /*Direction=both*/
                                      Max_BW_UL:= bw;
                                      Max_BW_DL:= bw;
                                  ENDIF;
                               ENDIF;
                            ENDIF;
                            ELSE
                              No authorization is done;
                            ENDIF;
```

Maximum Authorized	/* Check if IMS context (the criteria for this check is an UE manufactures issue ) */
Traffic Class	IF IMS context THEN
[MaxTrafficClass] per	CASE <media> OF</media>
media component	"audio": MaxTrafficClass:=conversational;
-	"video": MaxTrafficClass:=conversational;
	"application": MaxTrafficClass:=conversational;
	"data": MaxTrafficClass:=interactive with priority 3;
	"control": MaxTrafficClass:=interactive with priority 1;
	/*new media type*/
	OTHERWISE:MaxTrafficClass:=background;
	END;
	ELSE
	No authorization is done;
	ENDIF;

>>>>>>> SKIPPED TEXT <<<<<<<<

#### End of amendments

### 3GPP TSG-CN WG3 Meeting #27 Dublin, Ireland, 10<sup>th</sup> - 14<sup>th</sup> February 2003.

		CHAN	NGE REC	QUEST		С	R-Form-v7
ж <b>2</b>	9.208	CR <mark>026</mark>	<b>≋rev</b>	<b>1</b> **	Current vers	ion: <b>5.2.0</b>	₩
For <u>HELP</u> on usin	g this for	m, see bottom	of this page o	r look at the	e pop-up text	over the 光 symi	bols.
Proposed change affe	ects: L	IICC apps第 <mark></mark>	ME	Radio A	ccess Networ	k Core Net	work X
Title: 第 (	Clarification	on on PDP cor	ntext modificati	on			
Source: 第一7	SG_CN	WG3 [Nortel N	letworks]				
Work item code: ₩ E	E2EQoS				Date: ₩	10/02/2003	
De	se <u>one</u> of t  F (corr  A (corr  B (add  C (fund  D (edit  etailed exp	esponds to a co ition of feature), stional modificat orial modificatio	orrection in an eation of feature) n) above categoric		2 R96 R97 R98 R99 Rel-4	Releae 5 the following releat (GSM Phase 2) (Release 1996) (Release 1997) (Release 1998) (Release 1999) (Release 4) (Release 5) (Release 6)	ses:
Reason for change:	beha differ	viour of the P- ent interpretat	CSCF/PDF reg	garding the lke the text	policy. This i coherent with	re is no mention s clarified to avo h clause 6, wher flow diagram.	id
Summary of change:			about the beh cating PDP Co			DF when it received.	ves the
Consequences if not approved:						ot be aligned wit	
	<b>∺</b> 6.5.2					•	
	米 X X X	Other core sp Test specifica O&M Specific	ations	æ			
Other comments:	$\mathfrak{H}$						

#### How to create CRs using this form:

Comprehensive information and tips about how to create CRs can be found at <a href="http://www.3gpp.org/specs/CR.htm">http://www.3gpp.org/specs/CR.htm</a>. Below is a brief summary:

- 2) Obtain the latest version for the release of the specification to which the change is proposed. Use the MS Word "revision marks" feature (also known as "track changes") when making the changes. All 3GPP specifications can be downloaded from the 3GPP server under <a href="ftp://ftp.3gpp.org/specs/">ftp://ftp.3gpp.org/specs/</a> For the latest version, look for the directory name with the latest date e.g. 2001-03 contains the specifications resulting from the March 2001 TSG meetings.

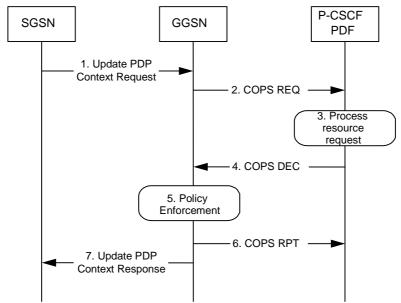
3)	3) With "track changes" disabled, paste the entire CR form (the clause containing the first piece of changed text. Delethe change request.	use CTRL-A to select it) into the specification just in front of ete those parts of the specification which are not relevant to

#### 6.5 Modification of PDP Context

The "Modification of PDP Context" procedure is used when a PDP Context is modified such that the requested QoS falls outside of the limits that were authorized at PDP context activation (or last modification) or such that the maximum bit rate (downlink and uplink) is downgraded to 0 kbit/s. In these cases, the GGSN communicates with the PDF as described below.

#### 6.5.1 Authorization of PDP Context Modification

The figure 6.5.1 presents the "Modification of PDP Context" procedure to both the Mobile Originating (MO) side and the Mobile Terminating (MT) side when the UMTS QoS which were authorized at PDP context activation (or last modification) has been changed by UE.

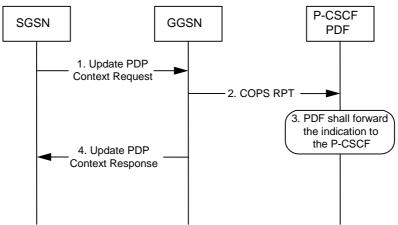


- A request to modify the PDP context related to the media component(s), of which at least one may have been modified or removed, is indicated by sending the Update PDP Context Request message to the GGSN with the changed UMTS QoS parameters.
- 2. If the GGSN supports a Local Policy Decision Point(LPDP), it can consult the local policy decision stored in the LPDP before sending the COPS REQ message to the PDF. In case the requested QoS is within the already authorized QoS and the binding information is not changed, the GGSN does not need to send an authorization request to the PDF and proceeds to step 5. Otherwise, the GGSN sends a COPS REQ message to the PDF.
- 3. The PDF receives the COPS REQ message and performs an authorization decision according to the requested modification.
- 4. The decision taken by the PDF is returned via the COPS DEC message. The DEC message includes the policy information to be used by the GGSN in order to perform the policy-based admission control.
- The GGSN enforces the policy decision based on the authorization information cached on the GGSN LPDP or received from the PDF for the media component(s) carried by the PDP context.
- 6. The GGSN sends COPS RPT message back to the PDF and reports its success or failure in carrying out the PDF decision and notifies state changes if any.
- 7. The Update PDP Context Response message is sent to the SGSN to acknowledge the PDP context modification.

Figure 6.5.1: Authorization of PDP Context Modification to both the Mobile Originating (MO) side and the Mobile Terminating (MT) side

#### 6.5.2 Indication of PDP Context Modification

The figure 6.5.2 presents the "Indication of PDP Context Modification" procedure to both the Mobile Originating (MO) side and the Mobile Terminating (MT) side when the maximum bit rate (downlink and uplink) for the PDP context is modified to and from 0 kbit/s.



- SGSN modifies the PDP context related to the media component(s) by sending the Update PDP Context Request message to the GGSN.
- 2. GGSN sends a COPS RPT message to the PDF notifying the PDP context modification.
- 3. PDF receives the COPS RPT message and forwards the indication to the P-CSCF.

  At this point the authorization may be kept or removed depending on operators policies.
- 4. GGSN sends the Update PDP Context Response message to the SGSN to acknowledge the PDP context modification.

NOTE: Step 4 may also occur at the same time or before Step 3.

Figure 6.5.2: Indication of PDP Context Modification to both the Mobile Originating (MO) side and the Mobile Terminating (MT) side

\*\*\*\*\* END OF AMENDED SECTION \*\*\*\*\*\*\*

#### 3GPP TSG-CN WG3 Meeting #27 Dublin, Ireland, 10<sup>rd</sup> - 14<sup>th</sup> February 2003.

		CHAN	GE REQ	UEST	•		CR-Form-v/
*	29.208	CR <mark>031</mark>	жrev	<b>-</b> #	Current vers	sion: <b>5.2.0</b>	ж
For <u><b>HELP</b></u> on u	sing this fo	rm, see bottom c	of this page or	look at th	e pop-up text	over the % sy	mbols.
Proposed change a	affects:	UICC appsЖ	] ME <mark>X</mark>	Radio A	ccess Netwo	rk Core No	etwork X
Title:	Correctio	ns in the table 7	.1.1.2 and in th	ne table 7	.2.2.1.		
Source: #	TSG_CN	WG3 [Ericsson]	1				
Work item code: ₩	E2EQoS				Date: ∺	12/02/2003	
Category: 岩	F (con A (con B (add C (fur D (ed. Detailed ex	the following cate rrection) rresponds to a condition of feature), actional modification itorial modification planations of the a 3GPP TR 21.900.	rection in an ear on of feature) ) above categories		2	Rel-5 the following rel (GSM Phase 2) (Release 1996) (Release 1997) (Release 1998) (Release 1999) (Release 4) (Release 5) (Release 6)	
Reason for change	A S	wo corrections. OL and UL per Bin authorized Data F econd correction to table 7.2.2.1	nding Informat Rate DL and U	ion' has b L per Clie	een changed ent Handle' in	to 'Maximum table 7.1.1.2.	The
Summary of chang		inding Information otes to table 7.2		Client Ha	ndle in table	7.1.1.2. Additio	on of two
Consequences if not approved:		ncorrect and not mplementations.	fully specified	rules which	ch might caus	se erroneous	
Clauses affected:	策 <mark>7.1.1</mark>	and 7.2.2					
Other specs affected:	Y N 器 X X	Other core spe Test specificat	ions	X			
Other comments:	H						

#### How to create CRs using this form:

Comprehensive information and tips about how to create CRs can be found at <a href="http://www.3gpp.org/specs/CR.htm">http://www.3gpp.org/specs/CR.htm</a>. Below is a brief summary:

1) Fill out the above form. The symbols above marked \$\mathbb{H}\$ contain pop-up help information about the field that they are closest to.

- 2) Obtain the latest version for the release of the specification to which the change is proposed. Use the MS Word "revision marks" feature (also known as "track changes") when making the changes. All 3GPP specifications can be downloaded from the 3GPP server under <a href="ftp://ftp.3gpp.org/specs/">ftp://ftp.3gpp.org/specs/</a> For the latest version, look for the directory name with the latest date e.g. 2001-03 contains the specifications resulting from the March 2001 TSG meetings.
- 3) With "track changes" disabled, paste the entire CR form (use CTRL-A to select it) into the specification just in front of the clause containing the first piece of changed text. Delete those parts of the specification which are not relevant to the change request.

#### First amendedment

#### 7.1.1 SDP parameters to Authorized IP QoS parameters mapping in PDF

The QoS authorization is to be based on the parameters Maximum Authorized QoS Class and Maximum Authorized Data Rate UL/DL.

The PDF shall use the mapping rules in table 7.1.1.1 to derive the Authorized IP QoS parameters Maximum Authorized Data Rate DL/UL and the Maximum Authorized QoS Class from the SDP Parameters.

In the case of forking, the various forked responses may have different QoS requirements for the same media component. Each Authorized IP QoS Parameter shall be set to the highest value requested for that media component by any of the active forked responses. These values are derived by the rules in Table 7.1.1.1

Table 7.1.1.1: Rules for derivation of the Maximum Authorized Data Rates and Maximum Authorized QoS Class per media component in the PDF

Authorized IP	Derivation from SDP Parameters
QoS Parameter	
per media	
component	
Maximum Authorized Data Rate DL (Max_DR_DL) and UL (Max_DR_UL) per media component (see note 1)	IF a=recvonly THEN IF <sdp direction=""> = mobile originated THEN Direction:= downlink; ELSE /* mobile teminated */ Direction:= uplink; ENDIF; ELSE IF a=sendonly THEN IF <sdp direction=""> = mobile originated THEN Direction: = uplink; ELSE /* mobile teminated */ Direction:= downlink; ENDIF; ELSE /*sendrecv or no direction attribute*/ Direction:=both; ENDIF; ENDIF; ENDIF;</sdp></sdp>
	IF b=AS: <bandwidth> is present THEN IF Direction=downlink THEN IF stransports="RTP/AVP" then</bandwidth>

Maximum Authorized QoS Class [MaxClass] per media component (see note 2)	CASE <media> OF  "audio": MaxClass:=A; /*conversational*/  "video": MaxClass:=A; /*conversational*/  "application": MaxClass:=A; /*conversational*/  "data": MaxClass:=E; /*interactive with priority 3*/  "control": MaxClass:=C; /*interactive with priority 1*/  /*new media type*/  OTHERWISE: MaxClass:=F; /*background*/  END:</media>			
NOTE 1: For a RTP media component the Maximum Authorized Data Rates DL/UL are the sum of the Maximum Authorized Data Rates DL/UL for the RTP media streams and the associated RTCP IP flows DL/UL.  NOTE 2: The Maximum Authorized QoS Class for a RTCP IP flow is the same as for the corresponding RTP media stream.				

The PDF shall per ongoing session store the Authorized IP QoS parameters per media component.

When the GGSN requests the Authorized UMTS QoS parameters for an activated/modified PDP Context carrying one or more media component(s), the PDF shall use the rules in table 7.1.1.2 to calculate the Authorized IP QoS parameters.

Table 7.1.1.2: Rules for calculating the Maximum Authorized Data Rates and Maximum Authorized QoS Class per Client Handle in the PDF

Authorized IP QoS Parameter	Calculation Rule
per Client	
Handle	
Maximum	Maximum Authorized Data Rate DL/UL per Client Handle is the sum of all Maximum Authorized
Authorized Data	Data Rate DL/UL per media component for all the media component s associated with that Client
Rate DL and UL	Handle.
per Binding	
Information Programme 1	IF Maximum Authorized Data Rate DL/UL per Client Handle > 2047 kbps THEN
Client Handle	Maximum Authorized Data Rate DL/UL per Client Handle = 2047 kbps /* See 3GPP TS
	23.107 [8] */
	END;
Maximum	Maximum Authorized QoS Class per Client Handle = MAX [Maximum Authorized QoS Class per
Authorized QoS	Client Handle among all the media components associated with that Client Handle.
Class per Client	
Handle	(The MAX function ranks the possible Maximum Authorized QoS Class values as follows: "EF" >
	"AF4" > "AF3" > "AF2" > "AF1" > "BE") /* See 3GPP TS 29.207 [7]) */

#### Next amendedment

### 7.2.2 SDP parameters to Authorized UMTS QoS parameters mapping in UE

If the PDP Context is activated or modified in an IMS context then the UE should use the mapping rules in table 7.2.2.1 to derive the Maximum Authorized Bandwidth UL/DL per media component.

Table 7.2.2.1 also has a mapping rule for derivation of Maximum Authorized Traffic Class per media component. In future releases this mapping rule may change. For release 5 this mapping rule is optional for the UE.

In the case of forking, the various forked responses may have different QoS requirements for the same media component. When the Authorized UMTS QoS Parameters are used by the UE, they shall be set equal to the highest values requested for that media component by any of the active forked responses. The UE should use the mapping rule in table 7.2.2.1 for each forked response.

Table 7.2.2.1: Rules for derivation of the Maximum Authorized Bandwidth DL/UL and the Maximum Authorized Traffic Class per media component in the UE

Authorized	Derivation from SDP Parameters
UMTS QoS	
Parameter per	
media	
component	

```
Maximum
                   /* Check if IMS context (the criteria for this check is an UE manufactures issue ) */
Authorized
                   IF IMS context THEN
Bandwidth DL
(Max_BW_DL)
and UL
                   IF a=recvonly THEN
(Max_BW_UL)
                     IF <SDP direction> = mobile originated THEN
per media
                       Direction:= downlink:
component
                     ELSE /* mobile teminated */
(see note 1)
                       Direction:= uplink;
                     ENDIF;
                   ELSE
                     IF a=sendonly THEN
                       IF <SDP direction> = mobile originated THEN
                          Direction: = uplink;
                       ELSE /* mobile teminated */
                          Direction:= downlink;
                       ENDIF;
                     ELSE /*sendrecv or no direction attribute*/
                        Direction:=both;
                     ENDIF;
                   ENDIF;
                   IF b=AS:<bandwidth> is present THEN
                     IF Direction=downlink THEN
                       IF <transport>="RTP/AVP" then
                          Max_BW_UL:= 0.025 * <bandwidth>;
                          Max_BW_DL:=1.025 * <bandwidth>;
                       ELSE
                       Max_BW_UL:=0;
                       Max_BW_DL:=<bandwidth>;
                       ENDIF;
                     ELSE
                       IF Direction=uplink THEN
                          IF <transport>="RTP/AVP" then
                            Max_BW_UL:= 1.025 * <bandwidth>;
                            Max_BW_DL:= 0.025 * <bandwidth>;
                          ELSE
                            Max_BW_UL:=<bandwidth>;
                            Max_BW_DL:=0;
                          ENDIF;
                       ELSE /*Direction=both*/
                          Max_BW_UL:= 1.025 * <bandwidth>;
                          Max_BW_DL:= 1.025 * <bandwidth>;
                       ENDIF;
                     ENDIF;
                   ELSE
                     bw:= as set by the UE manufacturer;
                     IF Direction=downlink THEN
                       Max_BW_UL:=0;
                       Max_BW_DL:=bw;
                     ELSE
                       IF Direction=uplink THEN
                          Max_BW_UL:=bw;
                          Max_BW_DL:=0;
                       ELSE /*Direction=both*/
                          Max_BW_UL:=bw;
                          Max_BW_DL:=bw;
                       ENDIF:
                     ENDIF;
                   ENDIF;
                   FLSE
                     No authorization is done;
                   ENDIF;
```

stream.

```
Maximum
                    /* Check if IMS context (the criteria for this check is an UE manufactures issue ) */
Authorized
                    IF IMS context THEN
Traffic Class
                       CASE < media > OF
[MaxTrafficClass
                           "audio":
                                        MaxTrafficClass:=conversational;
] per media
                           "video":
                                        MaxTrafficClass:=conversational;
component
                           "application": MaxTrafficClass:=conversational;
(see note 2)
                                        MaxTrafficClass:=interactive with priority 3;
                           "data":
                           "control":
                                        MaxTrafficClass:=interactive with priority 1;
                           /*new media type*/
                           OTHERWISE: MaxTrafficClass:=background;
                       END;
                    ELSE
                      No authorization is done;
                    ENDIF;
          For a RTP media component the Maximum Authorized Bandwidth DL/UL are the sum of the Maximum
NOTE 1:
          Authorized Bandwidths DL/UL for the RTP media streams and the associated RTCP IP flows DL/UL.
NOTE 2
          The Maximum Authorized Traffic Class for a RTCP IP flow is the same as for the corresponding RTP media
```

#### End of amendments

#### 3GPP TSG-CN WG3 Meeting #27 Dublin, Ireland, 10<sup>rd</sup> - 14<sup>th</sup> February 2003.

	CHANGE REQUEST	CR-Form-v7	
*	29.208 CR 029 # rev 2 # C	Current version: 5.2.0 #	
For <u>HELP</u> on u	sing this form, see bottom of this page or look at the p	pop-up text over the 光 symbols.	
Proposed change	<b>affects:</b> UICC appsЖ <mark></mark> ME <mark>X</mark> Radio Acc	cess Network Core Network X	
Title: ₩	Correcting and clarifying that SBLP is needed in so	ome cases.	
Source: #	TSG_CN WG3 [Ericsson]		
Work item code: ₩	E2EQoS	<i>Date</i> :	
Category: #	F Use one of the following categories: F (correction) A (corresponds to a correction in an earlier release) B (addition of feature), C (functional modification of feature) D (editorial modification) Detailed explanations of the above categories can be found in 3GPP TR 21.900.	Release: # Rel-5  Use one of the following releases: 2 (GSM Phase 2)  R96 (Release 1996)  R97 (Release 1997)  R98 (Release 1998)  R99 (Release 1999)  Rel-4 (Release 4)  Rel-5 (Release 5)  Rel-6 (Release 6)	
Reason for change:   In the current text of TS 29.208 only IMS is mentioned as a prerequisite for some events to occur and for some functions to be executed. However some of these events and functions requires that SBLP must be applied in order to occur or in order to be executed.			
Summary of chang	<b>ge:</b>	vents and for some functions.	
Consequences if not approved:	★ Incorrect specifications.		
Clauses affected:	₩ 3.2, 7.1, 7.2 and 7.2.2.		
Other specs affected:	Y N      X Other core specifications		
Other comments:	$\mathbf{x}_{\mathbf{z}}$		

#### How to create CRs using this form:

Comprehensive information and tips about how to create CRs can be found at <a href="http://www.3gpp.org/specs/CR.htm">http://www.3gpp.org/specs/CR.htm</a>. Below is a brief summary:

- 1) Fill out the above form. The symbols above marked # contain pop-up help information about the field that they are closest to.
- 2) Obtain the latest version for the release of the specification to which the change is proposed. Use the MS Word "revision marks" feature (also known as "track changes") when making the changes. All 3GPP specifications can be

- downloaded from the 3GPP server under <a href="ftp://ftp.3gpp.org/specs/">ftp://ftp.3gpp.org/specs/</a> For the latest version, look for the directory name with the latest date e.g. 2001-03 contains the specifications resulting from the March 2001 TSG meetings.
- 3) With "track changes" disabled, paste the entire CR form (use CTRL-A to select it) into the specification just in front of the clause containing the first piece of changed text. Delete those parts of the specification which are not relevant to the change request.

#### First amendedment

#### 3.2 Abbreviations

For the purposes of the present document, the abbreviations given in 3GPP TR 21.905 [1] and the following apply:

COPS	Common Open Policy Service protocol
DEC	COPS DECision message
DRQ	COPS Delete ReQuest state message
IMS	IP Multimedia CN Subsystem
PDF	Policy Decision Function
REQ	COPS REQuest message
RPT	COPS RePorT state message
SBLP	Service Based Local Policy

#### Next amendedment

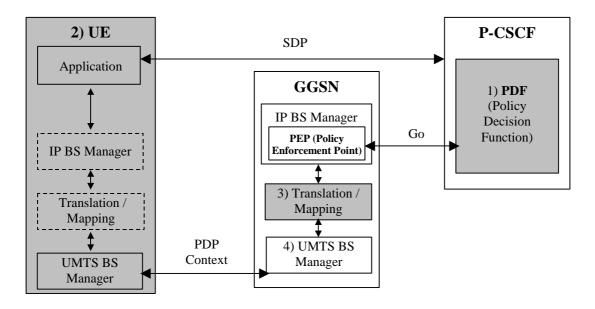
#### 7.1 QoS parameter mapping between IMS and GPRS

Within the IMS, session establishment and modification involves an end-to-end message-exchange using SIP/SDP with negotiation of media attributes (e.g. Codecs) as defined in 3GPP TS 24.229 [3] and 3GPP TS 24.228 [2]. If the IMS applies Service Based Local Policy (SBLP), as specified in 3GPP TS 29.207 [7], then the Policy Policy Policy Information to the PDF together with an indication of the originator. The PDF notes and authorises the chosen media components and their attributes by mapping from SDP parameters to Authorized IP QoS parameters for transfer to the GGSN via the Go interface. The GGSN will map from the Authorized IP QoS parameters to the Authorized UMTS QoS parameters. The SIP/SDP message will also have been passed on to the UE, where the UE will perform its own mapping from the SDP parameters and application demands to some UMTS QoS Parameters in order to populate the requested QoS field within the PDP context activation or modification. If SBLP is applied, i.e. the UE has received an authorization token, then the UE should also derive the Authorized UMTS QoS parameters from the SDP parameters. If the UE contains an IP BS manager IP QoS parameters are also generated. Upon receiving the PDP context activation or modification, the GGSN shall compare the UMTS QoS parameters against the Authorized UMTS QoS parameters. If the request lies within the limits authorised by the PDP, the PDP context activation or modification shall be accepted.

Figure 7.1 indicates the network entities where QoS mapping functionality is required. This mapping is performed by:

- 1. If SBLP is applied then the PDF maps from the SDP parameters determined from the SIP signalling to the Authorized IP QoS parameters that shall be passed to the GGSN via the Go interface. The mapping is performed for each IP flow of each media component. Upon a request from the GGSN, the PDF combines per direction the individual Authorised IP QoS parameters of the IP flows that are identified by the binding information (see clause 7.1.1).
- 2. The UE maps from the SDP parameters to IP QoS parameters (if an IP BS manager is present) and to UMTS QoS parameters. This mapping is performed for each IP flow of each media component. The IP and UMTS QoS parameters should be generated according to application demands and recommendations for conversational [6] or streaming applications [5] (see clause 7.2.1). If SBLP is applied, i.e. the UE has received an authorization token, then tThe mapping rules for the authorised QoS parameters should be taken into consideration because they define the maximum values for the different requested bit rates and traffic classes (see clause 7.2.2). In case the UE multiplexes several IP flows onto the same PDP context, it has to combine their IP and UMTS QoS parameters. If an IP BS manager is present, the Translation/Mapping function maps the IP QoS parameters to the corresponding UMTS QoS parameters.
- 3 The GGSN maps from the Authorized IP QoS parameters received from PDF to the Authorized UMTS QoS parameters (see clause 7.1.2).
- The GGSN compares then the UMTS QoS parameters of the PDP context against the Authorized UMTS QoS parameters (see clause 7.1.3).

The mapping that takes place in the UE and the network shall be compatible in order to ensure that the GGSN will be able to correctly authorise the session.



- NOTE 1: If SBLP is applied then SDP parameters to Authorized IP QoS parameters mapping.
- NOTE 2: SDP parameters to (IP QoS parameters and) requested UMTS QoS parameters mapping and, if SBLP is
  - applied, also SDP parameters to Authorized UMTS QoS parameters mapping.
- NOTE 3: Authorized IP QoS parameters to Authorized UMTS QoS parameters mapping.
- NOTE 4: UMTS QoS parameters with Authorized UMTS QoS parameters comparison.

Figure 7.1: Framework for QoS mapping between IMS and GPRS

#### Next amendedment

#### 7.2 QoS parameter mapping in the UE

Figure 7.2 indicates the entities participating in the generation of the requested QoS parameters when activate or modify a PDP Context in the UE. The steps are:

- 1. The Application provides the UMTS BS Manager, possibly via the IP BS Manager and the Translation/Mapping function, with relevant information to perform step 2 or step 4. (Not subject to standardization within 3GPP).
- 2. If needed, information from step 1 is used to access a proper set of UMTS QoS Parameters. See 3GPP TS 26.236 [6] for Conversational Codec Applications and 3GPP TS 26.234 [5] for Streaming Codec Applications.
- 3. If SDP is available then the SDP Parameters should give guidance for the UMTS BS Manager (possibly via the IP Manager and the Translation/Mapping function), according to the rules in clause 7.2.1, to set the Maximum Bitrate UL/DL and the Guaranteed Bitrate UL/DL. Furthermore if the SDP Parameters are received in an IMS context in which SBLP is applied, i.e. an authorization token has been received, the Maximum Authorized Bandwidth UL/DL and Maximum Authorised Traffic Class should be derived according to the rules in clause 7.2.2.
- 4. A set of UMTS QoS Parameters values from step 2 (or directly from step 1) is possibly merged together with the Maximum Bitrate UL/DL and the Guaranteed Bitrate UL/DL from step 3. The result should constitute the requested UMTS QoS Parameters. If the PDP Context is activated or modified in an IMS context in which SBLP is applied, the UE should check that the requested Guaranteed Bitrate UL/DL or requested Maximum Bitrate UL/DL (depending on the requested Traffic Class) does not exceed the Maximum Authorized Bandwidth UL/DL derived in step 3. Furthermore, if the UE has implemented the mapping rule for Maximum Authorized Traffic Class, as defined in clause 7.2.2, the UE should check that the requested Traffic Class does not exceed the Maximum Authorised Traffic Class derived in step 3.

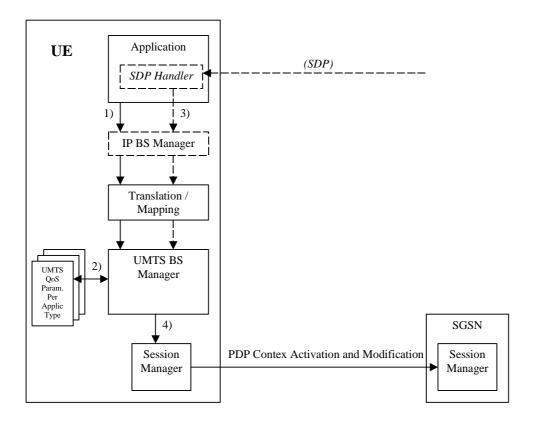


Figure 7.2: Framework for generating requested QoS parameters in the UE

#### Next amendedment

### 7.2.2 SDP parameters to Authorized UMTS QoS parameters mapping in UE

If the PDP Context is activated or modified in an IMS context <u>in which SBLP is applied, i.e. an authorization token has been received,</u> then the UE should use the mapping rules in table 7.2.2.1 to derive the Maximum Authorized Bandwidth UL/DL per media component.

Table 7.2.2.1 also has a mapping rule for derivation of Maximum Authorized Traffic Class per media component. In future releases this mapping rule may change. For release 5 this mapping rule is optional for the UE.

In the case of forking, the various forked responses may have different QoS requirements for the same media component. When the Authorized UMTS QoS Parameters are used by the UE, they shall be set equal to the highest values requested for that media component by any of the active forked responses. The UE should use the mapping rule in table 7.2.2.1 for each forked response.

Table 7.2.2.1: Rules for derivation of the Maximum Authorized Bandwidth DL/UL and the Maximum Authorized Traffic Class per media component in the UE

Authorized UMTS QoS	Derivation from SDP Parameters
Parameter per media	
component	

```
Maximum Authorized
                            /* Check if IMS context (the criteria for this check is an UE manufactures issue ) */
Bandwidth DL
                           IF IMS context SBLP is applied THEN
(Max_BW_DL) and UL
(Max_BW_UL) per media
                           IF a=recvonly THEN
component
                               IF <SDP direction> = mobile originated THEN
                                   Direction:= downlink;
                               ELSE /* mobile teminated */
                                   Direction:= uplink;
                               ENDIF;
                           ELSE;
                               IF a=sendonly THEN
                                  IF <SDP direction> = mobile originated THEN
                                      Direction: = uplink;
                                   ELSE /* mobile teminated */
                                      Direction:= downlink;
                                  ENDIF;
                               ELSE /*sendrecv or no direction attribute*/
                                   Direction:=both;
                               ENDIF;
                           ENDIF;
                           IF b=AS:<bandwidth> is present THEN
                               IF Direction=downlink THEN
                                  IF <transport>="RTP/AVP" then
                                     Max_BW_UL:=0.025 * <bandwidth>;
Max_BW_DL:=1.025 * <bandwidth>;
                                  ELSE
                                     Max_BW_UL:=0;
                                      Max_BW_DL:=<bandwidth>;
                                  ENDIF;
                               ELSE
                                  IF Direction=uplink THEN
                                     IF <transport>="RTP/AVP" then
                                         Max_BW_UL:= 1.025 * <bandwidth>;
                                         Max_BW_DL:=0.025 * <bandwidth>;
                                     ELSE
                                         Max_BW_UL:=<bandwidth>;
                                         Max_BW_DL:=0;
                                     ENDIF;
                                   ELSE /*Direction=both*/
                                      Max_BW_UL:= 1.025 * <bandwidth>;
                                     Max_BW_DL:= 1.025 * <bandwidth>;
                                  ENDIF;
                               ENDIF;
                           ELSE
                               bw:= as set by the UE manufacturer;
                               IF Direction=downlink THEN
                                  Max_BW_UL:=0;
                                  Max_BW_DL:= bw;
                               ELSE
                                  IF Direction=uplink THEN
                                     Max_BW_UL:= bw;
                                     Max_BW_DL:=0;
                                  ELSE /*Direction=both*/
                                     Max_BW_UL:= bw;
                                     Max_BW_DL:= bw;
                                  ENDIF;
                               ENDIF;
                           ENDIF;
                            ELSE
                              No authorization is done;
                            ENDIF;
```

Maximum Authorized	/* Check if IMS context (the criteria for this check is an UE manufactures issue ) */				
Traffic Class	IF IMS context SBLP is applied THEN				
[MaxTrafficClass] per	CASE <media> OF</media>				
media component	"audio": MaxTrafficClass:=conversational;				
-	"video": MaxTrafficClass:=conversational;				
	"application": MaxTrafficClass:=conversational;				
	"data": MaxTrafficClass:=interactive with priority 3;				
	"control": MaxTrafficClass:=interactive with priority 1;				
	/*new media type*/				
	OTHERWISE:MaxTrafficClass:=background;				
	END;				
	ELSE				
	No authorization is done :				
	ENDIF;				

The UE should per ongoing session store the Authorized UMTS QoS parameters per media component.

Before activate or modify a PDP context the UE should check that the requested Guaranteed Bitrate UL/DL (if the Traffic Class is Conversational or Streaming) or the requested Maximum Bitrate UL/DL (if the Traffic Class is Interactive or Background) does not exceed the Maximum Authorized Bandwidth UL/DL per PDP context (calculated according to the rule in table 7.2.2.2). Furthermore, if the rule in table 7.2.2.1 for calculating Traffic Class per media component is implemented, the UE should check that the requested UMTS QoS parameter Traffic Class does not exceed the Maximum Authorized Traffic Class per PDP context (calculated according to the rule in table 7.2.2.2).

Table 7.2.2.2: Rules for calculating the Maximum Authorized Bandwidths and Maximum Authorized Traffic Class per PDP Context in the UE

	Authorized	Calculation Rule
	UMTS QoS	
	Parameter per	
.	PDP Context	
	Maximum	/* Check if IMS context (the criteria for this check is an UE manufactures issue ) */
	Authorized	IF <del>IMS context</del> <u>SBLP is applied</u> THEN
	Bandwidth DL	
	and UL per PDP	Maximum Authorized Bandwidth DL/UL per PDP Context is the sum of all Maximum
	Context	Authorized Bandwidth DL/UL per media component for all the media component s to be carried
		by the PDP Context;
		IF Maximum Authorized Bandwidth DL/UL per PDP Context > 2047 kbps THEN
		Maximum Authorized Bandwidth DL/UL per PDP Context = 2047 kbps /* See ref [8] */
		END;
		51.05
		ELSE
		No authorization is done ;
,		ENDIF;
	Maximum	/* Check if IMS context (the criteria for this check is an UE manufactures issue ) */
	Authorized	IF IMS context SBLP is applied THEN
	Traffic Class per	Maximum Authorized Traffic Class as DDD Contest. MAY (Maximum Authorized Traffic
	PDP Context	Maximum Authorised Traffic Class per PDP Context = MAX [Maximum Authorised Traffic
		Class per media component among all the media component s to be carried by the PDP Context]
		,
		FLSE
		No authorization is done ;
		ENDIF;
		(The MAX function ranks the possible Maximum Authorised Traffic Class values as follows:
		(The MAX function ranks the possible Maximum Authorised Traffic Class values as follows:
L		Conversational > Streaming > Interactive > Background)

### End of amendments

#### 3GPP TSG-CN WG3 Meeting #27 Dublin, Ireland, 10<sup>rd</sup> - 14<sup>th</sup> February 2003.

Tdoc **#** N3-030171

		CHANG	E REQ	UE	ST	-		CR-Form-v7
ж	29.208 CF	021	<b>≋rev</b>	2	¥	Current version:	5.2.0	Ж

For **HELP** on using this form, see bottom of this page or look at the pop-up text over the **%** symbols.

Proposed change affects: UICC apps# ME X Radio Access Network Core Network X

Title: 

# Correction of a clash.

Source: # TSG\_CN WG3 [Ericsson]

Work item code: 

E2EQoS

Date: 

5/02/2003

Category: # F Release: # Rel-5

Use <u>one</u> of the following categories: Use <u>one</u> of the following releases:

F (correction)2(GSM Phase 2)A (corresponds to a correction in an earlier release)R96(Release 1996)B (addition of feature),R97(Release 1997)C (functional modification of feature)R98(Release 1998)

D (editorial modification)R99 (Release 1999)Detailed explanations of the above categories canRel-4 (Release 4)

be found in 3GPP TR 21.900. Rel-5 (Release 5)
Rel-6 (Release 6)

Reason for change: # Between version 5.2.0 and version 5.1.0 of TS 28.208 there were two working group meetings - CN3 WG #25 and CN3 WG #26. At the WG #25 meeting we approved to the CR N3-020866 which added two additional value checks on the parameter 'Maximum Authorized Diffserv PHB' in the table 7.1.2. At the WG #26 meeting we approved to the CR N3-021014 which replace the term 'Maximum Authorized Diffserv PHB' with the term 'Maximum Authorized QoS Class' and the denotation of the values of that parameter. However, as the CR N3-021014 did not consider the CR N3-020866, there has been a mismatch between table 4.3.1.1.1 in the TS 29.207 and the tables 7.1.1.2 and 7.1.2 in the TS 29.208.

Summary of change: # Correction of the mismatch between the value denotation of QoS class in the tables 7.1.1.2 and 7.1.2 in the TS 29.208 and in the table 4.3.1.1.1 in the TS 29.207 and some additional editorials and clarifications to the specification

Consequences if not approved:	Possible confusion and misunderstanding of the specification.		
Clauses affected:	★ Correction to 7.1.1 and 7.1.2. Editorials to most of the specification		
Other specs affected:	Y N  X Other core specifications   Test specifications   X O&M Specifications		
Other comments:	<b>x</b>		

How to create CRs using this form:
Comprehensive information and tips about how to create CRs can be found at <a href="http://www.3gpp.org/specs/CR.htm">http://www.3gpp.org/specs/CR.htm</a>. Below is a brief summary:

- 1) Fill out the above form. The symbols above marked \$\mathbb{X}\$ contain pop-up help information about the field that they are closest to.
- 2) Obtain the latest version for the release of the specification to which the change is proposed. Use the MS Word "revision marks" feature (also known as "track changes") when making the changes. All 3GPP specifications can be downloaded from the 3GPP server under <a href="mailto:ttp://ftp.3gpp.org/specs/">ttp://ftp.3gpp.org/specs/</a> For the latest version, look for the directory name with the latest date e.g. 2001-03 contains the specifications resulting from the March 2001 TSG meetings.
- 3) With "track changes" disabled, paste the entire CR form (use CTRL-A to select it) into the specification just in front of the clause containing the first piece of changed text. Delete those parts of the specification which are not relevant to the change request.

# 3GPP TS 29.208 V5.2.0 (2002-12)

Technical Specification

3rd Generation Partnership Project; Technical Specification Group Core Network; End\_End\_to\_end Quality of Service (QoS) signalling flows (Release 5)



The present document has been developed within the 3<sup>rd</sup> Generation Partnership Project (3GPP TM) and may be further elaborated for the purposes of 3GPP.

Keywords UMTS, QoS

#### 3GPP

Postal address

3GPP support office address

650 Route des Lucioles - Sophia Antipolis Valbonne - FRANCE Tel.: +33 4 92 94 42 00 Fax: +33 4 93 65 47 16

Internet

http://www.3gpp.org

#### **Copyright Notification**

No part may be reproduced except as authorized by written permission. The copyright and the foregoing restriction extend to reproduction in all media.

# Contents

Forev	word	4
1	Scope	5
2	References	5
3	Definitions and abbreviations	5
3.1	Definitions	5
3.2	Abbreviations	6
4	Authorize QoS resources	6
4.1	Authorize QoS resources at originating PDF	6
4.2	Authorize QoS resources at terminating PDF	7
5	Resource reservation flow with Service-based local policy	7
6	Other flows over Go interface	9
6.1	Approval of QoS commit	9
6.2	Removal of QoS commit	10
6.2.1	Removal of QoS commit at Session on Hold	10
6.2.2	Removal of QoS commit at media stream change or remove	
6.3	Revoke authorization for GPRS and IP resources	
6.3.1	Mobile initiated session release / Network initiated session release	
6.4	Indication of PDP Context Release	
6.5	Modification of PDP Context	
6.5.1	Authorization of PDP Context Modification	
6.5.2	Indication of PDP Context Modification	14
7	QoS parameter mapping	15
7.1	QoS parameter mapping between IMS and GPRS	
7.1.1	SDP parameters to Authorized IP QoS parameters mapping in PDF	16
7.1.2	Authorized IP QoS parameters to Authorized UMTS QoS parameters mapping in GGSN	18
7.1.3	Comparing UMTS QoS Parameters against the Authorized UMTS QoS parameters in GGSN	19
7.2	QoS parameter mapping in the UE	
7.2.1	SDP to UMTS QoS parameter mapping in UE	
7.2.2	SDP parameters to Authorized UMTS QoS parameters mapping in UE	21
Anne	ex A (informative): Change history	24

# **Foreword**

This Technical Specification has been produced by the 3<sup>rd</sup> Generation Partnership Project (3GPP).

The contents of the present document are subject to continuing work within the TSG and may change following formal TSG approval. Should the TSG modify the contents of the present document, it will be re-released by the TSG with an identifying change of release date and an increase in version number as follows:

Version x.y.z

where:

- x the first digit:
  - 1 presented to TSG for information;
  - 2 presented to TSG for approval;
  - 3 or greater indicates TSG approved document under change control.
- y the second digit is incremented for all changes of substance, i.e. technical enhancements, corrections, updates, etc.
- z the third digit is incremented when editorial only changes have been incorporated in the document.

# 1 Scope

The present specification shows QoS signalling flows for resource reservation to provide end-to-end QoS. The flows are used as bases of developing QoS related protocol descriptions for new and existing specifications.

The relationship between SIP/SDP session level and the bearer level (RSVP and GPRS) in flows is described in 3GPP\_TS 24.228 [2]. The present specification adds detailed flows of service based based local Local pPolicy (SBLP) procedures over the Go interface and their relationship with the bearer level signalling flows over the Go interface.

The present specification also describes the mapping of QoS parameters among SDP, UMTS QoS parameters, and QoS authorization parameters.

# 2 References

The following documents contain provisions which, through reference in this text, constitute provisions of the present document.

- References are either specific (identified by date of publication and/or edition number or version number) or non-specific.
- For a specific reference, subsequent revisions do not apply.
- For a non-specific reference, the latest version applies. In the case of a reference to a 3GPP document (including a GSM document), a non-specific reference implicitly refers to the latest version of that document *in the same Release as the present document*.
- [1] 3GPP TR 21.905: "Vocabulary for 3GPP Specifications". [2] 3GPP TS 24.228: "Signalling flows for the IP multimedia call control based on SIP and SDP; Stage 3". 3GPP TS 24.229: "IP Multimedia Call Control Protocol based on SIP and SDP; Stage 3". [3] [4] 3GPP TS 23.060: "General Packet Radio Service (GPRS); Service description; Stage 2". [5] 3GPP TS 26.234: "End-to-end transparent streaming service; Protocols and codecs". [6] 3GPP TS 26.236: "Packet switched conversational multimedia applications; Transport protocols". [7] 3GPP TS 29.207: "Policy control over Go interface". [8] 3GPP TS 23.107: "Quality of Service (QoS) concept and architecture".

# 3 Definitions and abbreviations

#### 3.1 Definitions

For the purposes of the present document, the terms and definitions given in 3GPP TR 21.905 [1] and the following apply:

QoS Class: Class of QoS used in Authorized IP QoS parameters as specified in 3GPP TS 29.207 [7].

## 3.2 Abbreviations

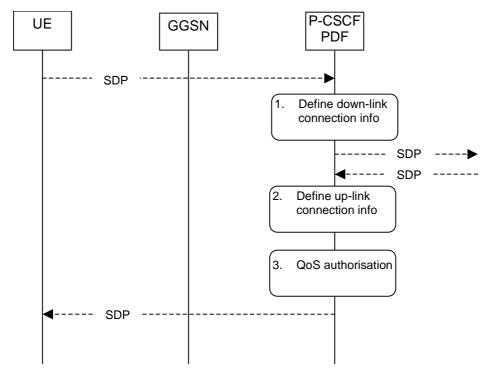
For the purposes of the present document, the abbreviations given in 3GPP TR 21.905 [1] and the following apply:

COPS	Common Open Policy Service protocol
DEC	COPS DECision message
DRQ	COPS Delete ReQuest state message
IMS	IP Multimedia CN Subsystem
PDF	Policy Decision Function
REQ	COPS REQuest message
RPT	COPS RePorT state message

# 4 Authorize QoS resources

# 4.1 Authorize QoS resources at originating PDF

This clause covers the Authorize QoS resources procedure at the originating PDF.

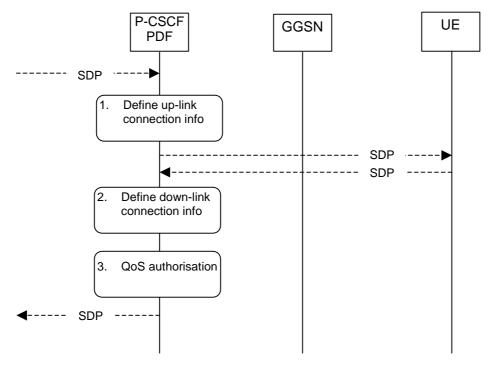


- 1. The P-CSCF(PDF) gets the SDP parameters defined by the originator and identifies the connection information needed (IP address of the down link IP flow(s), port numbers to be used etc...).
- 2. The P-CSCF(PDF) gets the negotiated SDP parameters from the terminating side through SIP signalling interaction. The P-CSCF(PDF) identifies the connection information needed (IP address of the up-link media IP flow(s), port numbers to be used etc...).
- 3. The P-CSCF(PDF) uses the SDP parameters in order to define the QoS resource authorisation. The PDF authorises every component negotiated for the session. The authorization shall be expressed in terms of IP QoS parameters. An authorization token is generated by the PDF and sent to the UE.

Figure 4.1: Authorize QoS resources at originating PDF

# 4.2 Authorize QoS resources at terminating PDF

This clause covers the Authorize QoS resources procedure at the terminating PDF.



- 1. The P-CSCF(PDF) gets the SDP parameters defined by the originator and identifies the connection information needed (IP address of the up-link IP flow(s), port numbers to be used etc...). An authorization token is generated by the PDF and sent to the UE.
- 2. The P-CSCF(PDF) receives the negotiated SDP parameters from the UE. The P-CSCF(PDF) identifies the connection information needed (IP address of the down-link IP flow(s), port numbers to be used etc...).
- The P-CSCF(PDF) uses the SDP parameters in order to define the QoS resource authorisation. The PDF
  authorises every media component negotiated for the session. The authorization shall be expressed in
  terms of IP QoS parameters.

Figure 4.2: Authorize QoS resources at terminating PDF

# 5 Resource reservation flow with Service-based local policy

This clause describes a resource reservation flow with service based local policy. The service based local policy is done via exchange of information through the Go interface. The Go interface allows the service based local policy and QoS interworking information to be requested by the GGSN from a PDF.

The fFigure 5.1 presents the "Resource Reservation" procedure at PDP context activation to both the Mobile Originating (MO) side and Mobile Terminating (MT) side.

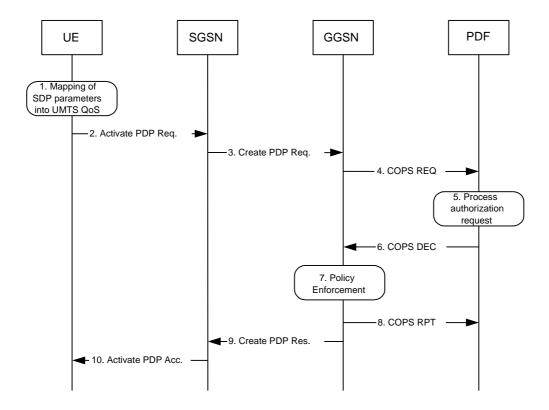


Figure 5.1: Resource reservation flow with service based local policy

#### 1. Mapping from SDP to UMTS QoS parameters

The UE uses the SDP parameters in order to define the UMTS QoS parameter needed to request a PDP context. The QoS parameter mapping mechanism is described in clause 7.2.

#### 2. GPRS: Activate PDP Context Request (UE to SGSN)

The UE sends an Activate PDP Context Request message to the SGSN with the UMTS QoS parameters. The UE shall include binding information in the PDP context activation messages to associate the PDP context bearer with policy information. The authorization token is sent by the P-CSCF to the UE during SIP signalling.

#### 3. GPRS: Create PDP Context Request (SGSN to GGSN)

The SGSN carries out the procedures identified in 3GPP TS 23.060 [4] related to the PDP context activation.

#### 4. COPS: REQ (GGSN to PDF)

The GGSN receives the PDP context activation request with the binding information. The GGSN uses the authorisation token in order to localise the PDF. The GGSN sends a COPS REQ message to the PDF and includes the binding information.

#### 5. Process Resource Request (PDF)

The PDF receives the information sent by the GGSN. The PDF identifies the multimedia session by using the binding information. The PDF performs an authorization decision.

#### 6. COPS: DEC (PDF to GGSN)

The decision taken by the PDF is returned via the COPS DEC message. The DEC message includes the policy information to be used by the GGSN in order to perform the policy-based admission control.

#### 7. Policy Enforcement (GGSN)

The GGSN enforces the PDF policy decision based on the received authorization information from the PDF for the media components carried by the PDP context.

#### 8. COPS: RPT (GGSN to PDF)

The GGSN sends COPS RPT message back to the PDF and reports its success or failure in carrying out the PDF decision.

#### 9. GPRS: Create PDP Context Response (GGSN to SGSN)

The GGSN accepts the PDP context request based on the results of the authorisation policy decision enforcement. If the requested QoS parameters are not within the authorized QoS, the GGSN downgrades the requested UMTS QoS parameters.

#### 10. GPRS: Activate PDP Context Accept (SGSN to UE)

The SGSN sends an Activate PDP Context Accept message to the UE indicating that the PDP context has been activated and that the QoS requirements have been authorized successfully for both downlink and uplink.

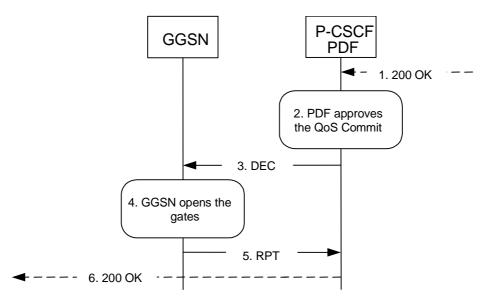
## 6 Other flows over Go interface

# 6.1 Approval of QoS commit

Through Approval of QoS Commit the PDF makes a final decision to enable the allocated QoS resource for the authorized media stream(s) if the QoS resources are not enable at the time they are authorized by the PDF.

The Approval of QoS Commit procedure is triggered by the P-CSCF receiving a 200 OK message.

The following fFigure 6.1 is applicable to the Mobile Originating (MO) side and the Mobile Terminating (MT) side.



- P-CSCF receives the 200 OK message.
- PDF approves the QoS Commit.
- 3. PDF sends COPS DEC message(s) to the GGSN to open the 'gates' e.g., enable the use of the authorised QoS resources.
- 4. GGSN receives the COPS DEC message(s) and opens the 'gates' e.g., enables the use of the authorised QoS resources.
- GGSN sends COPS RPT message(s) back to the PDF.
- P-CSCF forwards the 200 OK message.

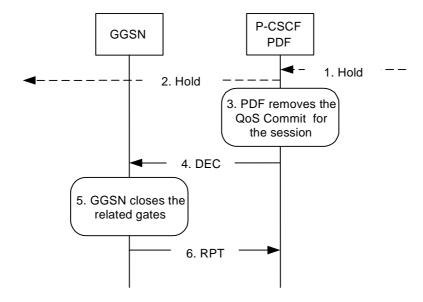
Figure 6.1: Approval of QoS Commit to both the Mobile Originating (MO) side and the Mobile Terminating (MT) side

## 6.2 Removal of QoS commit

The "Removal of QoS commit" procedure is used e.g. when a media component of a session is put on hold. (e.g. in case of a media re-negotiation or call hold). The PDF decision of- "Removal of QoS commit" shall be sent as a separate decision to the GGSN corresponding to the previous "Authorize QoS Resources" request.

#### 6.2.1 Removal of QoS commit at Session on Hold

The following fFigure 6.2.1igure presents the "Removal of QoS commit" procedure at session on hold to both the Mobile Originating (MO) side and the Mobile Terminating (MT) side.

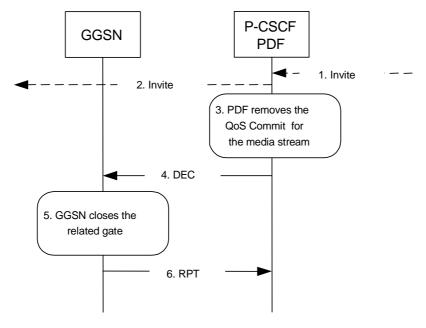


- 1. P-CSCF receives the Hold message.
- 2. P-CSCF forwards the Hold message.
- 3. PDF removes the QoS commit for the session.
- 4. PDF sends COPS DEC message(s) to the GGSN to close the related 'gates'.
- 5. GGSN receives the COPS DEC message(s), closes the 'gates'.
- 6. GGSN sends COPS RPT message(s) back to the PDF.

Figure 6.2.1: Removal of QoS commit at Session on Hold to both the Mobile Originating (MO) side and the Mobile Terminating (MT) side

# 6.2.2 Removal of QoS commit at media stream change or remove

The following fFigure 6.2.2 presents the "Removal of QoS commit" procedure at media stream change or remove to both the Mobile Originating (MO) side and the Mobile Terminating (MT) side.



- 1. P-CSCF receives the INVITE message for media change or remove.
- P-CSCF forwards the INVITE message.
- 3. PDF removes the QoS commit for the related media stream.
- 4. PDF sends a COPS DEC message to the GGSN to close the related 'gate'.
- GGSN receives the COPS DEC message, closes the 'gate'.
- 6. GGSN sends a COPS RPT message back to the PDF.

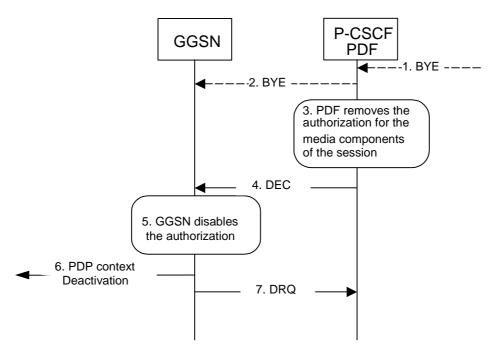
Figure 6.2.2: Removal of QoS commit at media stream change or remove to both the Mobile Originating (MO) side and the Mobile Terminating (MT) side

#### 6.3 Revoke authorization for GPRS and IP resources

The "Revoke Authorization for GPRS and IP resources" procedure is used e.g. upon session release. The PDF decision of "Revoke Authorization for UMTS and IP Resources" shall be sent as a separate decision to the GGSN corresponding to the previous "Authorize QoS Resources" request.

#### 6.3.1 Mobile initiated session release / Network initiated session release

The following fFigure 6.3.1 presents the "Revoke Authorization for UMTS and IP Resources" at upon Mobile initiated session release / Network initiated session release to both the Mobile Originating (MO) side and the Mobile Terminating (MT) side.



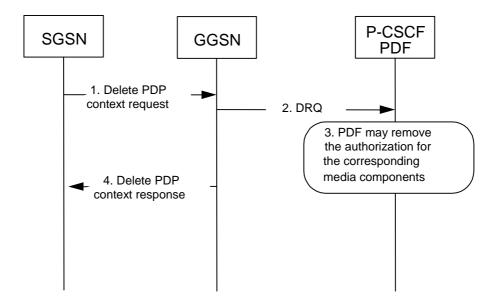
- 1. One mobile party hangs up or the P-CSCF or S-CSCF initiates BYE message.
- P-CSCF forwards the BYE message.
- 3. PDF removes the authorisation for the media component(s) of this session.
- PDF sends COPS DEC message(s) to the GGSN including client handle(s), which identifies the PDP context(s) to be deactivated.
- 5. GGSN receives the COPS DEC message, and disables the use of the authorized QoS resources.
- 6. GGSN initiates deactivation of the PDP context(s) used for the IP multimedia session, in case the UE has not done it before.
- 7. GGSN sends COPS DRQ message(s) back to the PDF.

Figure 6.3.1: Revoke authorization for GPRS and IP resources - Mobile initiated session release / Network initiated session release to both Mobile Originating (MO) and Mobile termination side

#### 6.4 Indication of PDP Context Release

The "Indication of PDP Context Release" procedure is used upon the release of a PDP Context that was established based on authorisation from the PDF.

The following fFigure 6.4.1 presents the "Indication of PDP Context Release" to both the Mobile Originating (MO) side and the Mobile Terminating (MT) side.

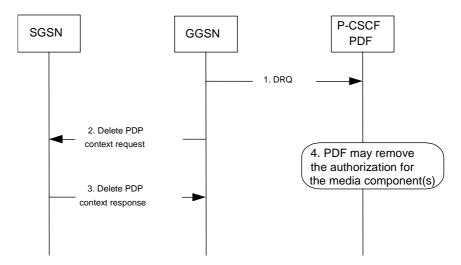


- SGSN deactivates the PDP context carrying the media component(s) by sending the Delete PDP Context Request message to the GGSN.
- GGSN sends a COPS DRQ message to the P-CSCF(PDF).
- 3. P-CSCF(PDF) receives the COPS DRQ message and PDF may remove the authorization for the media component(s) with the client handle corresponding to that PDP context.
- 4. GGSN sends the Delete PDP Context Response message to the SGSN to acknowledge the PDP context deletion.

NOTE: Step 4 may also occur at the same time or before Step 3.

Figure 6.4.1: Indication of PDP Context Release to both the Mobile Originating (MO) side and the Mobile Terminating (MT) side

The following Figure 6.4.2 figure presents the case when the GGSN initiates the release of a PDP context, i.e. after an error condition has been detected in GGSN.



- 1. GGSN sends a COPS DRQ message to the P-CSCF(PDF).
- GGSN deactivates the PDP context related to the media component(s) by sending the Delete PDP Context Request message to the SGSN.
- SGSN sends the Delete PDP Context Response message to the GGSN to acknowledge the PDP context deletion.
- 4. P-CSCF(PDF) receives the COPS DRQ message and PDF may remove the authorization for the media component(s) authorized for this client handle.

NOTE: Step 4 may also occur at the same time or before Step 2 and Step 3.

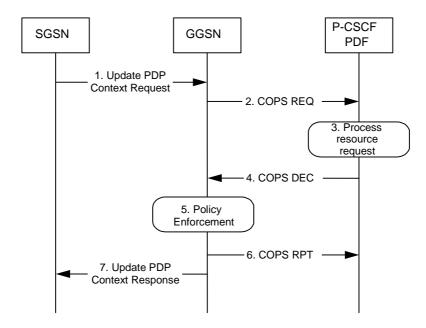
Figure 6.4.2: Indication of GGSN-initiated PDP Context Release to both the Mobile Originating (MO) side and the Mobile Terminating (MT) side

#### 6.5 Modification of PDP Context

The "Modification of PDP Context" procedure is used when a PDP Context is modified such that the requested QoS falls outside of the limits that were authorized at PDP context activation (or last modification) or such that the maximum bit rate (downlink and uplink) is downgraded to 0 kbit/s. In these cases, the GGSN communicates with the PDF as described below.

#### 6.5.1 Authorization of PDP Context Modification

The fFigure 6.5.1 presents the "Modification of PDP Context" procedure to both the Mobile Originating (MO) side and the Mobile Terminating (MT) side when the UMTS QoS which were authorized at PDP context activation (or last modification) has been changed by UE.

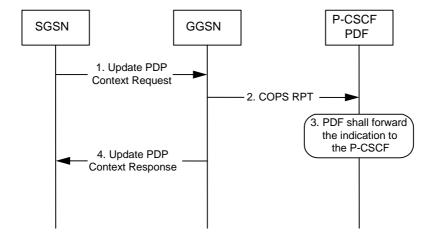


- A request to modify the PDP context related to the media component(s), of which at least one may have been modified or removed, is indicated by sending the Update PDP Context Request message to the GGSN with the changed UMTS QoS parameters.
- 2. If the GGSN supports a Local Policy Decision Point(LPDP), it can consult the local policy decision stored in the LPDP before sending the COPS REQ message to the PDF. In case the requested QoS is within the already authorized QoS and the binding information is not changed, the GGSN does not need to send an authorization request to the PDF and proceeds to step 5. Otherwise, the GGSN sends a COPS REQ message to the PDF.
- 3. The PDF receives the COPS REQ message and performs an authorization decision according to the requested modification.
- 4. The decision taken by the PDF is returned via the COPS DEC message. The DEC message includes the policy information to be used by the GGSN in order to perform the policy-based admission control.
- The GGSN enforces the policy decision based on the authorization information cached on the GGSN LPDP or received from the PDF for the media component(s) carried by the PDP context.
- 6. The GGSN sends COPS RPT message back to the PDF and reports its success or failure in carrying out the PDF decision and notifies state changes if any.
- 7. The Update PDP Context Response message is sent to the SGSN to acknowledge the PDP context modification.

Figure 6.5.1: Authorization of PDP Context Modification to both the Mobile Originating (MO) side and the Mobile Terminating (MT) side

#### 6.5.2 Indication of PDP Context Modification

The fFigure 6.5.2 presents the "Indication of PDP Context Modification" procedure to both the Mobile Originating (MO) side and the Mobile Terminating (MT) side when the maximum bit rate (downlink and uplink) for the PDP context is modified to and from 0 kbit/s.



- SGSN modifies the PDP context related to the media component(s) by sending the Update PDP Context Request message to the GGSN.
- GGSN sends a COPS RPT message to the PDF notifying the PDP context modification.
- 3. PDF receives the COPS RPT message and forwards the indication to the P-CSCF.
- GGSN sends the Update PDP Context Response message to the SGSN to acknowledge the PDP context modification.

NOTE: Step 4 may also occur at the same time or before Step 3.

Figure 6.5.2: Indication of PDP Context Modification to both the Mobile Originating (MO) side and the Mobile Terminating (MT) side

# 7 QoS parameter mapping

# 7.1 QoS parameter mapping between IMS and GPRS

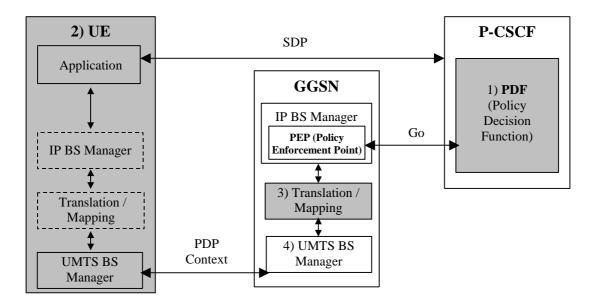
Within the IMS, session establishment and modification involves an end-to-end message-exchange using SIP/SDP with negotiation of media attributes (e.g. Codecs) as defined in 3GPP TS 24.229 [3] and 3GPP TS 24.228 [2]. The P-CSCF shall forward the relevant SDP information to the PDF together with an indication of the originator. The PDF notes and authorises the chosen media components and their attributes by mapping from SDP parameters to Authorized IP QoS parameters for transfer to the GGSN via the Go interface. The GGSN will map from the Authorized IP QoS parameters to the Authorized UMTS QoS parameters. The SIP/SDP message will also have been passed on to the UE, where the UE will perform its own mapping from the SDP parameters and application demands to some UMTS QoS Parameters in order to populate the requested QoS field within the PDP context activation or modification. The UE should also derive the Authorized UMTS QoS parameters from the SDP parameters. If the UE contains an IP BS manager IP QoS parameters are also generated. Upon receiving the PDP context activation or modification, the GGSN shall compare the UMTS QoS parameters against the Authorized UMTS QoS parameters. If the request lies within the limits authorised by the PDF, the PDP context activation or modification shall be accepted.

Figure 7.1 indicates the network entities where QoS mapping functionality is required. This mapping is performed by:

- 1. The PDF maps from the SDP parameters determined from the SIP signalling to the Authorized IP QoS parameters that shall be passed to the GGSN via the Go interface. The mapping is performed for each IP flow of each media component. Upon a request from the GGSN, the PDF combines per direction the individual Authorised IP QoS parameters of the IP flows that are identified by the binding information (see clause 7.1.1).
- 2. The UE maps from the SDP parameters to IP QoS parameters (if an IP BS manager is present) and to UMTS QoS parameters. This mapping is performed for each IP flow of each media component. The IP and UMTS QoS parameters should be generated according to application demands and recommendations for conversational (3GPP TS 26.236 [6]) or streaming applications (3GPP TS 26.234 [5]) (see clause 7.2.1). The mapping rules for the authorised QoS parameters should be taken into consideration because they define the maximum values for the different requested bit rates and traffic classes (see clause 7.2.2). In case the UE multiplexes several IP flows onto the same PDP context, it has to combine their IP and UMTS QoS parameters. If an IP BS manager is present, the Translation/Mapping function maps the IP QoS parameters to the corresponding UMTS QoS parameters.

- 3 The GGSN maps from the Authorized IP QoS parameters received from PDF to the Authorized UMTS QoS parameters (see clause 7.1.2).
- 4 The GGSN compares then the UMTS QoS parameters of the PDP context against the Authorized UMTS QoS parameters (see clause 7.1.3).

The mapping that takes place in the UE and the network shall be compatible in order to ensure that the GGSN will be able to correctly authorise the session.



NOTE 1: SDP parameters to Authorized IP QoS parameters mapping.

NOTE 2: SDP parameters to (IP QoS parameters and) UMTS QoS parameters mapping.

NOTE 3: Authorized IP QoS parameters to Authorized UMTS QoS parameters mapping.

NOTE 4: UMTS QoS parameters with Authorized UMTS QoS parameters comparison.

Figure 7.1: Framework for QoS mapping between IMS and GPRS

## 7.1.1 SDP parameters to Authorized IP QoS parameters mapping in PDF

The QoS authorization is to be based on the parameters Maximum Authorized QoS Class and Maximum Authorized Data Rate UL/DL.

The PDF shall use the mapping rules in table 7.1.1.1 to derive the Authorized IP QoS parameters Maximum Authorized Data Rate DL/UL and the Maximum Authorized QoS Class from the SDP Parameters.

In the case of forking, the various forked responses may have different QoS requirements for the same media component. Each Authorized IP QoS Parameter shall be set to the highest value requested for that media component by any of the active forked responses. These values are derived by the rules in Table table 7.1.1.1

Table 7.1.1.1: Rules for derivation of the Maximum Authorized Data Rates and Maximum Authorized QoS Class per media component in the PDF

Authorized IP QoS Parameter per media component	Derivation from SDP Parameters			
Maximum Authorized Data Rate DL (Max_DR_DL) and UL (Max_DR_UL) per media component	<pre>IF a=recvonly THEN     IF <sdp direction=""> = mobile originated THEN</sdp></pre>			
(see note 1)	<pre>ELSE /* mobile terminated */</pre>			
	<pre>IF a=sendonly THEN</pre>			
	ELSE /* mobile terminated */ Direction:= downlink; ENDIF;			
	<pre>ELSE /*sendrecv or no direction attribute*/     Direction:=both; ENDIF;</pre>			
	ENDIF;  IF b=AS: <bandwidth> is present THEN</bandwidth>			
	IF Direction=downlink THENIF <transport>="RTP/AVP" thenMax_DR_UL:=0.025 * <bandwidth>;</bandwidth></transport>			
	Max_DR_DL:=1.025 * <bandwidth>;ELSEMax_DR_UL:=0;</bandwidth>			
	Max_DR_DL:= <bandwidth>;ENDIF;ELSE</bandwidth>			
	IF Direction=uplink THENIF <transport>="RTP/AVP" thenMax_DR_UL:= 1.025 * <bandwidth>;</bandwidth></transport>			
	Max_DR_DL:=0.025 * <bandwidth>;ELSEMax_DR_UL:=<bandwidth>;</bandwidth></bandwidth>			
	Max_DR_DL:=0;ENDIF;ELSE /*Direction=both*/			
	Max_DR_UL:= 1.025 * <bandwidth>;Max_DR_DL:= 1.025 * <bandwidth>; ENDIF; ENDIF;</bandwidth></bandwidth>			
	ELSEbw:= as set by the operator;IF Direction=downlink THEN			
	Max_DR_UL:=0;Max_DR_DL:=bw;ELSE			
	ELSE /*Direction=both*/			
	ENDIF; ENDIF;			
Maximum Authorized QoS Class [MaxClass] per media component	CASE <media> OFwaudio": MaxClass:=A; /*conversational*/wvideo": MaxClass:=A; /*conversational*/</media>			
(see note 2)	"application": — MaxClass:=A; /*conversational*/"data": MaxClass:=E; /*interactive with priority 3*/			
	"control": MaxClass:=C; /*interactive with priority 1*/ /*new media type*/			
	—OTHERWISE:MaxClass:=F; —/*background*/ END;			

NOTE 1: For a RTP media component the Maximum Authorized Data Rates DL/UL are the sum of the Maximum Authorized Data Rates DL/UL for the RTP media streams and the associated RTCP IP flows DL/UL.

NOTE 2: The Maximum Authorized QoS Class for a RTCP IP flow is the same as for the corresponding RTP media stream.

The PDF shall per ongoing session store the Authorized IP QoS parameters per media component.

When the GGSN requests the Authorized UMTS QoS parameters for an activated/modified PDP Context carrying one or more media component(s), the PDF shall use the rules in table 7.1.1.2 to calculate the Authorized IP QoS parameters.

Table 7.1.1.2: Rules for calculating the Maximum Authorized Data Rates and Maximum Authorized QoS Class per Client Handle in the PDF

	Authorized IP	Calculation Rule				
	QoS Parameter					
	per Client					
	Handle					
	Maximum	Maximum Authorized Data Rate DL/UL per Client Handle is the sum of all Maximum				
	Authorized Data	Authorized Data Rate DL/UL per media component for all the media component s				
	Rate DL and UL	associated with that Client Handle.				
per Binding Information  IF Maximum Authorized Data Rate DL/UL per Client Handle > 2_047 kbps Table Maximum Authorized Data Rate DL/UL per Client Handle = 2_047 kbps See 3GPP TS 23.107 [8] */						
		END;				
	Maximum	Maximum Authorized QoS Class per Client Handle = MAX [Maximum Authorized QoS				
	Authorized QoS	Class per Client Handle among all the media components associated with that				
	Class per Client	Client Handle.				
	Handle	(The MAX function ranks the possible Maximum Authorized QoS Class values as follows: "EFA" > "AF4B" > "AF3C" > "AF2D" > "AF1E" > "BEF") /* See 3GPP TS 29.207 [7]) */				

# 7.1.2 Authorized IP QoS parameters to Authorized UMTS QoS parameters mapping in GGSN

The Translation/Mapping function in the GGSN shall derive the Authorized UMTS QoS parameters from the Authorized IP QoS parameters received from the PDF according to the rules in table 7.1.2.

Table 7.1.2: Rules for derivation of the Authorized UMTS QoS Parameters per PDP context from the Authorized IP QoS Parameters per Client Handle in GGSN

Authorized UMTS QoS	Derivation from Authorized IP QoS Parameters
Parameter per PDP context	
Maximum Authorized Bandwidth DL and UL per PDP context	Maximum Authorized Bandwidth DL/UL per PDP context = Maximum Authorized Data Rate DL/UL per CLient Handle
Maximum Authorized Traffic Class per PDP context	IF Maximum Authorized QoS Class = "A" THEN  Maximum Authorized Traffic Class = "Conversational"  ELSEIF Maximum Authorized QoS Class = "B" THEN  Maximum Authorized Traffic Class = "Streaming"  ELSEIF Maximum Authorized QoS Class = "C" THEN
	Maximum Authorized Traffic Class = "Interactive"  ELSEIF Maximum Authorized QoS Class = "AF2D" THEN  Maximum Authorized Traffic Class = "Interactive"
	ELSEIF Maximum Authorized QoS Class = "AF1E" THEN  Maximum Authorized Traffic Class = "Interactive"  ELSE Maximum Authorized Traffic Class = "Background"  ENDIF ;

# 7.1.3 Comparing UMTS QoS Parameters against the Authorized UMTS QoS parameters in GGSN

Upon receiving a PDP context activation containing binding information, the GGSN requests the Authorized QoS information from the PDF, and may request the Authorized UMTS information if a PDP context containing binding information is modified (see 3GPP TS 29.207 [7] for details). The GGSN compares the requested UMTS QoS parameters against the corresponding Authorized UMTS QoS parameters received via the translation/mapping function. If all the requested parameters lie within the limits, the PDP context activation or modification shall be accepted. I.e. the following criteria shall be fulfilled:

- the requested Guaranteed Bitrate DL/UL (if the requested Traffic Class is Conversational or Streaming) or Maximum Bitrate DL/UL (if the requested Traffic Class is Interactive or Background) is less than or equal to Maximum Authorized data rate DL/UL; and
- the requested Traffic Class is less than or equal to Maximum Authorized Traffic Class.

If any of the requested parameters do not lie within their respective limit, the GGSN shall downgrade the requested UMTS QoS parameters.

# 7.2 QoS parameter mapping in the UE

Figure 7.2 indicates the entities participating in the generation of the requested QoS parameters when activate or modify a PDP Context in the UE. The steps are:

- 1. The Application provides the UMTS BS Manager, possibly via the IP BS Manager and the Translation/Mapping function, with relevant information to perform step 2 or step 4. (Not subject to standardization within 3GPP).
- 2. If needed, information from step 1 is used to access a proper set of UMTS QoS Parameters. See 3GPP\_TS\_26.236\_[6] for Conversational Codec Applications and 3GPP TS 26.234 [5] for Streaming Codec Applications.
- 3. If SDP is available then the SDP Parameters should give guidance for the UMTS BS Manager (possibly via the IP Manager and the Translation/Mapping function), according to the rules in clause 7.2.1, to set the Maximum Bitrate UL/DL and the Guaranteed Bitrate UL/DL. Furthermore if the SDP Parameters are received in an IMS

context the Maximum Authorized Bandwidth UL/DL and Maximum Authorised Traffic Class should be derived according to the rules in clause 7.2.2.

4. A set of UMTS QoS Parameters values from step 2 (or directly from step 1) is possibly merged together with the Maximum Bitrate UL/DL and the Guaranteed Bitrate UL/DL from step 3. The result should constitute the requested UMTS QoS Parameters. If the PDP Context is activated or modified in an IMS context the UE should check that the requested Guaranteed Bitrate UL/DL or requested Maximum Bitrate UL/DL (depending on the requested Traffic Class) does not exceed the Maximum Authorized Bandwidth UL/DL derived in step 3. Furthermore, if the UE has implemented the mapping rule for Maximum Authorized Traffic Class, as defined in clause 7.2.2, the UE should check that the requested Traffic Class does not exceed the Maximum Authorised Traffic Class derived in step 3.

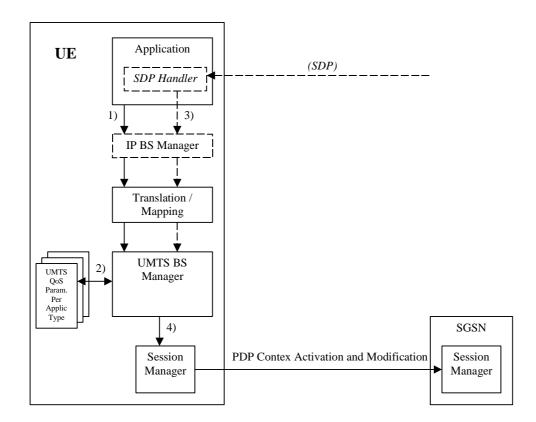


Figure 7.2: Framework for generating requested QoS parameters in the UE

# 7.2.1 SDP to UMTS QoS parameter mapping in UE

If SDP Parameters are available, then before activating or modifying a PDP Context the UE should check if the SDP Parameters give guidance for setting the requested UMTS QoS Parameters. The UE should use the mapping rule in table 7.2.1 to derive the Maximum and Guaranteed Bitrate DL/UL from the SDP Parameters.

Table 7.2.1: Recommended rules for derivation of the requested Maximum and Guaranteed Bitrate DL/UL per media component in the UE

UMTS QoS Parameter per	Derivation from SDP Parameters
media component	
Maximum Bitrate DL/UL and Guaranteed Bitrate DL/UL per media component	<pre>/* Check if the media use codec(s) */ IF [(<media> = ("audio" or "video")) and (<transport> = "RTP/AVP")] THEN      /* Check if Streaming */     IF a= ("sendonly" or "recvonly") THEN         Maximum Bitrate DL/UL and Guaranteed Bitrate DL/UL per media component as specified in reference [5];     /* Conversational as default !*/     ELSE         Maximum Bitrate DL/UL and Guaranteed Bitrate DL/UL per media component as specified in reference [6];</transport></media></pre>
	ENDIF;  /* Check for presence of bandwidth attribute for each media component */ ELSEIF b=AS: <bandwidth-value> is present THEN</bandwidth-value>

# 7.2.2 SDP parameters to Authorized UMTS QoS parameters mapping in UE

If the PDP Context is activated or modified in an IMS context then the UE should use the mapping rules in table 7.2.2.1 to derive the Maximum Authorized Bandwidth UL/DL per media component.

Table 7.2.2.1 also has a mapping rule for derivation of Maximum Authorized Traffic Class per media component. In future releases this mapping rule may change. For release 5 this mapping rule is optional for the UE.

In the case of forking, the various forked responses may have different QoS requirements for the same media component. When the Authorized UMTS QoS Parameters are used by the UE, they shall be set equal to the highest values requested for that media component by any of the active forked responses. The UE should use the mapping rule in table 7.2.2.1 for each forked response.

Table 7.2.2.1: Rules for derivation of the Maximum Authorized Bandwidth DL/UL and the Maximum Authorized Traffic Class per media component in the UE

Authorized UMTS QoS Parameter per media	Derivation from SDP Parameters					
Maximum Authorized Bandwidth DL	/* Check if IMS context (the criteria for this check is an UE manufactures issue ) */ IF IMS context THEN					
	<pre>issue ) */ IF IMS context THEN  IF a=recvonly THEN     IF <sdp direction=""> = mobile originated THEN         Direction:= downlink;     ELSE /* mobile terminated */         Direction:= uplink;     ENDIF;  ELSE:  IF a=sendonly THEN         IF <sdp direction=""> = mobile originated THEN         Direction:= uplink;         ELSE /* mobile terminated */             Direction:= downlink;         ELSE /* mobile terminated */             Direction:= downlink;         ENDIF;  ELSE /*sendrecv or no direction attribute*/         Direction:=both;     ENDIF;  ENDIF;  IF b=AS:<bandwidth> is present THEN</bandwidth></sdp></sdp></pre>					
	ELSE /*Direction=both*/Max_BW_UL:= 1.025 * <bandwidth>;Max_BW_DL:= 1.025 * <bandwidth>;ENDIF;ENDIF;</bandwidth></bandwidth>					
	bw:= as set by the UE manufacturer;  ——IF Direction=downlink THEN  ——Max_BW_UL:=0;  ——Max_BW_DL:= bw;  ——ELSE  ——IF Direction=uplink THEN  ——Max_BW_UL:= bw;  ——Max_BW_DL:=0;  ——Max_BW_UL:= bw;  ——Max_BW_UL:= bw;  ——ELSE /*Direction=both*/  ——Max_BW_UL:= bw;  ——Max_BW_UL:= bw;  ——ENDIF;  ENDIF;  ENDIF;					
	No authorization is done ; ENDIF ;					

Authorized UMTS QoS Parameter per media component	Derivation from SDP Parameters
Maximum Authorized Traffic Class	/* Check if IMS context (the criteria for this check is an UE manufactures issue ) */ IF IMS context THEN
[MaxTrafficClass] per media component	CASE <media> OFnaudio":MaxTrafficClass:=conversational;nvideo":MaxTrafficClass:=conversational;napplication":MaxTrafficClass:=conversational;nata":MaxTrafficClass:=interactive with priority 3;</media>

The UE should per ongoing session store the Authorized UMTS QoS parameters per media component.

Before activate or modify a PDP context the UE should check that the requested Guaranteed Bitrate UL/DL (if the Traffic Class is Conversational or Streaming) or the requested Maximum Bitrate UL/DL (if the Traffic Class is Interactive or Background) does not exceed the Maximum Authorized Bandwidth UL/DL per PDP context (calculated according to the rule in table 7.2.2.2). Furthermore, if the rule in table 7.2.2.1 for calculating Traffic Class per media component is implemented, the UE should check that the requested UMTS QoS parameter Traffic Class does not exceed the Maximum Authorized Traffic Class per PDP context (calculated according to the rule in table 7.2.2.2).

Table 7.2.2.2: Rules for calculating the Maximum Authorized Bandwidths and Maximum Authorized Traffic Class per PDP Context in the UE

Authorized UMTS QoS	Calculation Rule
Parameter per PDP Context	
Maximum Authorized Bandwidth DL and UL per PDP Context	/* Check if IMS context (the criteria for this check is an UE manufactures issue ) */ IF IMS context THEN  -Maximum Authorized Bandwidth DL/UL per PDP Context is the sum of all Maximum Authorized Bandwidth DL/UL per media component for all the media component s to be carried by the PDP Context;
	<pre>IF Maximum Authorized Bandwidth DL/UL per PDP Context &gt; 2047 kbps THEN</pre>
Maximum Authorized Traffic Class per	/* Check if IMS context (the criteria for this check is an UE manufactures issue ) */ IF IMS context THEN
PDP Context	-Maximum Authorised Traffic Class per PDP Context = MAX [Maximum Authorised Traffic Class per media component among all the media component s to be carried by the PDP Context];
	ELSE  -No authorization is done; ENDIF;  (The MAX function ranks the possible Maximum Authorised Traffic Class values as follows: Conversational > Streaming > Interactive > Background)

# Annex A (informative): Change history

Change history									
Date	TSG #	TSG Doc.	CR	Rev	Subject/Comment	Old	New		
2001-10		N3-010484			The first TS 29.208 V0.1.0 has been produced based on TSab.cde	0.0.0	0.1.0		
					V0.0.0 in N3-010482 discussed at CN3 #19 in Brighton, U.K.				
2001-11		N3-010612			Tdocs N3-010608, N3-010554, N3-010526, N3-010609, and N3-	0.1.0	0.2.0		
					010603 are agreed with some modifications at CN3 #20 – Cancun,				
					Mexico and incorporated. Raised to Version 0.2.0.				
2002-02		N3-020121			Tdocs N3-020057, N3-020110, N3-020111, and N3-020122 are	0.2.0	0.3.0		
					agreed at CN3 #21 – Sophia Antipolis, France and incorporated.				
					Raised to Version 0.3.0.				
2002-02		N3-020164			Tdocs N3-020142, N3-020143, and N3-020125 are agreed with	0.3.0	0.4.0		
					some modifications at Go drafting session in CN3 #21 Bis – Sophia				
0000 00		ND 000070			Antipolis, France and incorporated. Raised to Version 0.3.0.	0.40	4.0.0		
2002-02		NP-020078			Some editorial cleaning - presented to NP#15 for information	0.4.0	1.0.0		
2002-04		N3-020365			Tdocs N3-020235, N3-020238, N3-020344, N3-020345, and N3-	1.0.0	1.1.0		
					020363 are agreed at CN3 #22 – Fort Lauderdale, Florida, USA				
2002.05		NO 000545			and incorporated. Raised to Version 1.1.0.	1.1.0	1.2.0		
2002-05		N3-020515			Tdocs N3-020490, N3-020495, and N3-020509 are agreed at CN3 #23 – Budapest, Hungary and incorporated. Raised to Version	1.1.0	1.2.0		
					#23 – Budapest, Hungary and incorporated. Raised to version   1.2.0.				
2002-05		N3-020518			Tdocs N3-020513 is agreed at CN3 #23 – Budapest, Hungary and	1.2.0	1.3.0		
2002-03		143-020310			incorporated. Raised to Version 1.3.0.	1.2.0	1.5.0		
2002-05		N3-020518			Comments agreed at CN3 #23 – Budapest, Hungary are	1.3.0	1.4.0		
					incorporated. Raised to Version 1.4.0.				
2002-06	NP#16	NP-020166			Approved at NP#16 and placed under change control	2.0.0	5.0.0		
2002-09	NP#17	NP-020412	001	2	Service Class Mapping in the PDF	5.0.0	5.1.0		
2002-09	NP#17	NP-020412	002	3	Data Rate Mapping in the PDF and in the UE	5.0.0	5.1.0		
2002-09	NP#17	NP-020412	003		Correction of Reference [6]	5.0.0	5.1.0		
2002-09	NP#17	NP-020412	004	2	QoS Parameter Mapping between IMS and GPRS	5.0.0	5.1.0		
2002-09	NP#17	NP-020409	006	1	Authorized QoS vs. guaranteed and maximum bit rates	5.0.0	5.1.0		
2002-09	NP#17	NP-020410	007	1	Support for forking	5.0.0	5.1.0		
2002-09	NP#17	NP-020412	800	1	Removal of incomplete function	5.0.0	5.1.0		
2002-12	NP#18	NP-020626	009	1	QoS mapping in the case of forking	5.1.0	5.2.0		
2002-12	NP#18	NP-020626	010	2	Terminology in TS 29.208 in line with TS 29.207and corrections	5.1.0	5.2.0		
2002-12	NP#18	NP-020624	013	1	PCF by PDF substitution	5.1.0	5.2.0		
2002-12	NP#18	NP-020620	014		Removal of editors note regarding calculation of 'b=AS:'	5.1.0	5.2.0		
2002-12	NP#18	NP-020622	018		Replacement of DiffServ class with QoS Class	5.1.0	5.2.0		

# 3GPP TSG-CN WG3 Meeting #27 Dublin, Ireland, 10<sup>th</sup> - 14<sup>th</sup> February 2003.

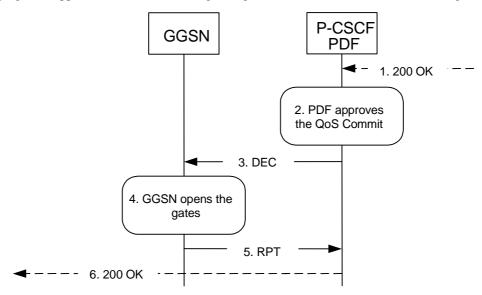
	<del>-</del>					CR-Form-v7		
CHANGE REQUEST								
<sup>ж</sup> <mark>29.208</mark>	CR <mark>025</mark>	≋rev 2	₩ Cur	rent versio	n: <b>5.2.0</b>	*		
For <u><b>HELP</b></u> on using	this form, see bottom of this	page or look	at the po	p-up text o	ver the ℋ syn	nbols.		
Proposed change affec	cts: UICC appsЖ	ME Ra	dio Acces	s Network	Core Ne	twork X		
Title:	dding of the Resume case							
Source: # TS	SG_CN WG3 [Orange Franc	e, Siemens]						
Work item code:	2EqoS			Date:	13/02/2003			
Deta	e one of the following categories F (correction) A (corresponds to a correction B (addition of feature), C (functional modification of foliation) ailed explanations of the above found in 3GPP TR 21.900.  The Resume case is not of described. The hold case component. The resume component. Incorrect or ambiguous tri Commit Section.	n in an earlier releature) categories care described in Timplies that to	release)  S 29.208 he gate is hat the ga	se <u>one</u> of th 2 (0 R96 (F R97 (F R98 (F R99 (F Rel-4 (F Rel-5 (F Rel-6 (F whereas the closed for the is opened	the media ed for the med	is dia		
Summary of change: #	The Resume case is adde Removal of QoS commit				OoS Commit.			
Consequences if # not approved:	The resume case is missi Ambiguity when removal		nit shall be	performed	i.			
Clauses affected: #	6.1, 6.2							
Other specs # affected:	Y N Other core specifications X O&M Specifications							
Other comments: #	B							

# 6.1 Approval of QoS commit

Through Approval of QoS Commit the PDF makes a final decision to enable the allocated QoS resource for the authorized media stream(s) if the QoS resources are not enable at the time they are authorized by the PDF or if the authorized media stream previously placed on hold is resumed i.e. the media stream that was previously inactive is reactivated (with SDP direction sendrecy, sendonly, recvonly or none direction).

The Approval of QoS Commit procedure is triggered by the P-CSCF receiving a 200 OK message.

The following figure is applicable to the Mobile Originating (MO) side and the Mobile Terminating (MT) side.



- P-CSCF receives the 200 OK message.
- PDF approves the QoS Commit.
- 3. PDF sends COPS DEC message(s) to the GGSN to open the 'gates' e.g., enable the use of the authorised QoS resources.
- GGSN receives the COPS DEC message(s) and opens the 'gates' e.g., enables the use of the authorised QoS resources.
- 5. GGSN sends COPS RPT message(s) back to the PDF.
- 6. P-CSCF forwards the 200 OK message.

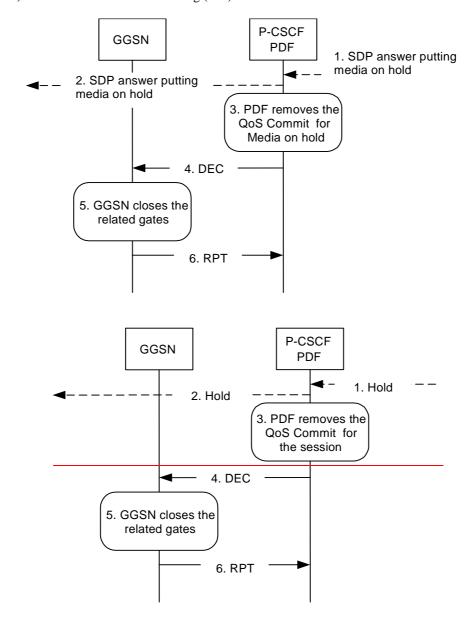
Figure 6.1: Approval of QoS Commit to both the Mobile Originating (MO) side and the Mobile Terminating (MT) side

#### 6.2 Removal of QoS commit

The "Removal of QoS commit" procedure is used e.g. when a media component of a session is put on hold. (e.g. in case of a media re-negotiation or call hold). The PDF decision of "Removal of QoS commit" shall be sent as a separate decision to the GGSN corresponding to the previous "Authorize QoS Resources" request.

#### 6.2.1 Removal of QoS commit at Session on Hold

The following figure presents the "Removal of QoS commit" procedure at session on hold to both the Mobile Originating (MO) side and the Mobile Terminating (MT) side.

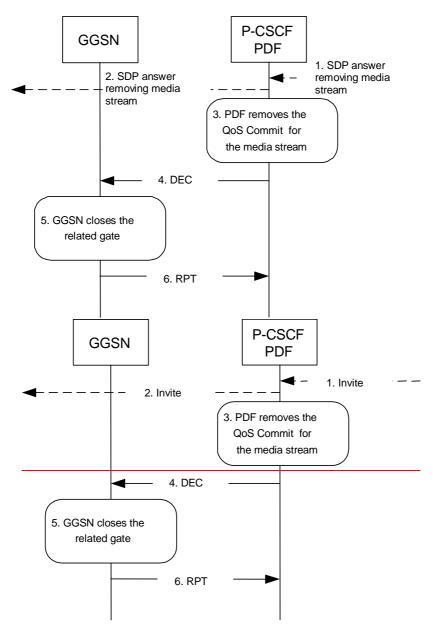


- 1. P-CSCF receives the Holdan SDP answer putting media on hold within a SIP message i.e. the media is set to "inactive".
- 2. P-CSCF forwards an SDP answer putting media on hold within a SIP the Hold message.
- 3. PDF removes the QoS commit for the session media on hold.
- 4. PDF sends COPS DEC message(s) to the GGSN to close the related 'gates'.
- 5. GGSN receives the COPS DEC message(s), closes the 'gates'.
- GGSN sends COPS RPT message(s) back to the PDF.

Figure 6.2.1: Removal of QoS commit at Session on Hold to both the Mobile Originating (MO) side and the Mobile Terminating (MT) side

# 6.2.2 Removal of QoS commit at media stream change or remove

The following figure presents the "Removal of QoS commit" procedure at media stream-change or remove to both the Mobile Originating (MO) side and the Mobile Terminating (MT) side.



- P-CSCF receives the INVITE message for media change or remove an SDP answer removing media stream.
- 2. P-CSCF forwards the <u>SDP answer removing media stream</u> INVITE message.
- 3. PDF removes the QoS commit for the related media stream.
- 4. PDF sends a COPS DEC message to the GGSN to close the related 'gate'.
- 5. GGSN receives the COPS DEC message, closes the 'gate'.
- 6. GGSN sends a COPS RPT message back to the PDF.

Figure 6.2.2: Removal of QoS commit at media stream-change or remove to both the Mobile Originating (MO) side and the Mobile Terminating (MT) side

# 3GPP TSG-CN WG3 Meeting #27 Dublin, Ireland, 10<sup>th</sup> - 14<sup>th</sup> February 2003.

CHANGE REQUEST							
ж <b>2</b>	9.208 CI	R <mark>019</mark>	жrev	<b>3</b> **	Current vers	ion: <b>5.2.0</b>	ж
For <u><b>HELP</b></u> on using	g this form, s	ee bottom of this	s page or l	ook at th	ne pop-up text	over the 光 sy	mbols.
Proposed change affe	cts: UICC	C apps <b></b>	ME X	Radio A	ccess Networ	ck Core N	etwork X
Title: 第 M	apping rules	for QoS author	ization				
Source: # T	SG_CN WG	3 [Siemens, T-M	lobile]				
Work item code: 第 E	2E QoS				Date: ₩	04/02/2003	
Def	F (correction A (correspond) B (addition C (function D (editorial tailed explana	ollowing categories on) onds to a correction of feature), all modification of a modification) ations of the above P TR 21.900.	on in an earl feature)		Use <u>one</u> of 2 e) R96 R97 R98 R99	Rel-5 the following rel (GSM Phase 2) (Release 1996) (Release 1997) (Release 1998) (Release 1999) (Release 4) (Release 5) (Release 6)	
	0 411 11		( '			10.00	
Reason for change: 3		a types 'audio' or ational' assigned					Of
Summary of change: \$	The map maximur The rules QoS Cla	ping rules are ex n authorized Qos s defining the ma sses are extende al media compor	ktended to S Class ac apping of the ed to allow	ensure to cording the SDP page a mapp	the proper ass to the request parameters to ing to streamin	signment of the ed service. the max. auth ng class in cas	orized e of uni-
Consequences if \$ not approved:		anges are not ap isioning of sessi				esources and	
	•		orio wodia	DC tile c	onocquenec.		
Clauses affected:	Y N	d 7.2.2 ner core specifications M Specifications		¥			
Other comments: 3	€						

#### **How to create CRs using this form:**

Comprehensive information and tips about how to create CRs can be found at <a href="http://www.3gpp.org/specs/CR.htm">http://www.3gpp.org/specs/CR.htm</a>. Below is a brief summary:

- 1) Fill out the above form. The symbols above marked % contain pop-up help information about the field that they are closest to.
- 2) Obtain the latest version for the release of the specification to which the change is proposed. Use the MS Word "revision marks" feature (also known as "track changes") when making the changes. All 3GPP specifications can be

- downloaded from the 3GPP server under  $\underline{\text{ftp://ftp.3gpp.org/specs/}}$  For the latest version, look for the directory name with the latest date e.g. 2001-03 contains the specifications resulting from the March 2001 TSG meetings.
- 3) With "track changes" disabled, paste the entire CR form (use CTRL-A to select it) into the specification just in front of the clause containing the first piece of changed text. Delete those parts of the specification which are not relevant to the change request.

## First amended section

# 7.1.1 SDP parameters to Authorized IP QoS parameters mapping in PDF

The QoS authorization is to be based on the parameters Maximum Authorized QoS Class and Maximum Authorized Data Rate UL/DL.

When a session is initiated or modified Tthe PDF shall use the mapping rules in table 7.1.1.1 to derive the Authorized IP QoS parameters Maximum Authorized Data Rate DL/UL and the Maximum Authorized QoS Class from the SDP Parameters.

In the case of forking, the various forked responses may have different QoS requirements for the same media component. Each Authorized IP QoS Parameter shall be set to the highest value requested for that media component by any of the active forked responses. These values are derived by the rules in Table 7.1.1.1

Table 7.1.1.1: Rules for derivation of the Maximum Authorized Data Rates and Maximum Authorized QoS Class per media component in the PDF

Authorized IP	Derivation from SDP Parameters
QoS Parameter	
per media	
component	
Maximum	
Authorized Data	IF a=recvonly THEN
Rate DL	IF <sdp direction=""> = mobile originated THEN</sdp>
(Max_DR_DL)	Direction:= downlink;
and UL	ELSE /* mobile teminated */
(Max_DR_UL) per media	Direction:= uplink; ENDIF;
component	ELSE
(see note 1)	IF a=sendonly THEN
(666 11616 1)	IF <sdp direction=""> = mobile originated THEN</sdp>
	Direction: = uplink;
	ELSE /* mobile teminated */
	Direction:= downlink;
	ENDIF;
	ELSE /*sendrecv or no direction attribute*/
	Direction:=both;
	ENDIF;
	ENDIF;
	IF b=AS: <bandwidth> is present THEN</bandwidth>
	IF Direction=downlink THEN
	IF <transport>="RTP/AVP" then</transport>
	Max_DR_UL:=0.025 * <bandwidth>;</bandwidth>
	Max_DR_DL:=1.025 * <bandwidth>;</bandwidth>
	ELSE
	Max_DR_UL:=0;
	Max_DR_DL:= <bandwidth>;</bandwidth>
	ENDIF;
	ELSE
	IF Direction=uplink THEN IF <transport>="RTP/AVP" then</transport>
	Max_DR_UL:= 1.025 * <bandwidth>;</bandwidth>
	Max_DR_DL:=0.025 * <bandwidth>;</bandwidth>
	ELSE
	Max_DR_UL:= <bandwidth>;</bandwidth>
	Max_DR_DL:=0;
	ENDIF;
	ELSE /*Direction=both*/
	Max_DR_UL:= 1.025 * <bandwidth>;</bandwidth>
	Max_DR_DL:= 1.025 * <bandwidth>;</bandwidth>
	ENDIF;
	ENDIF; ELSE
	bw:= as set by the operator;
	IF Direction=downlink THEN
	Max_DR_UL:=0;
	Max_DR_DL:=bw;
	ELSE
	IF Direction=uplink THEN
	Max_DR_UL:=bw;
	Max_DR_DL:=0;
	ELSE /*Direction=both*/
	Max_DR_UL:=bw;
	Max_DR_DL:=bw;
	ENDIF; ENDIF;
	ENDIF;
	LINDII ,

Maximum	IF (all media components of media type "audio" or "video" for the session are unidirectional and		
Authorized QoS	have the same direction) THEN		
Class	MaxClassDerivation:=B; /*streaming*/		
[MaxClass] per	ELSE		
media	MaxClassDerivation:=A; /*conversational*/		
component	ENDIF:		
(see note 2, x			
and y)	CASE <media> OF</media>		
	"audio": MaxClass:= MaxClassDerivation; A; /*conversational*/		
	"video": MaxClass:= MaxClassDerivation;A; /*conversational*/		
	"application": MaxClass:= A;		
	"data": MaxClass:=E; /*interactive with priority 3*/		
	"control": MaxClass:=C; /*interactive with priority 1*/		
	/*new media type*/		
	OTHERWISE: MaxClass:=F; /*background*/		
	END;		
NOTE 1: For a RT	P media component the Maximum Authorized Data Rates DL/UL are the sum of the Maximum		
Authorize	ed Data Rates DL/UL for the RTP media streams and the associated RTCP IP flows DL/UL.		
NOTE 2: The Maxi	imum Authorized QoS Class for a RTCP IP flow is the same as for the corresponding RTP media		
stream.	·		
NOTE x: When an	audio or video stream is removed from a session, the remaining media streams in the session		
	shall keep the originally assigned maximum Authorized QoS classes.		
	Class taking into account the already existing media streams within the session.		
<u> </u>	and the account the aneday existing media streams within the session.		
I			

The PDF shall per ongoing session store the Authorized IP QoS parameters per media component.

When the GGSN requests the Authorized UMTS QoS parameters for an activated/modified PDP Context carrying one or more media component(s), the PDF shall use the rules in table 7.1.1.2 to calculate the Authorized IP QoS parameters.

## End of first amended section

#### Second amended section

# 7.2.2 SDP parameters to Authorized UMTS QoS parameters mapping in UE

If the PDP Context is activated or modified in an IMS context then the UE should use the mapping rules in table 7.2.2.1 to derive the Maximum Authorized Bandwidth UL/DL per media component.

Table 7.2.2.1 also has a mapping rule for derivation of Maximum Authorized Traffic Class per media component which applies for session initiation and modification.

In future releases this mapping rule may change. For release 5 this mapping rule is optional for the UE.

In the case of forking, the various forked responses may have different QoS requirements for the same media component. When the Authorized UMTS QoS Parameters are used by the UE, they shall be set equal to the highest values requested for that media component by any of the active forked responses. The UE should use the mapping rule in table 7.2.2.1 for each forked response.

Table 7.2.2.1: Rules for derivation of the Maximum Authorized Bandwidth DL/UL and the Maximum Authorized Traffic Class per media component in the UE

Authorized UMTS QoS Parameter per media	Derivation from SDP Parameters
component	

```
/* Check if IMS context (the criteria for this check is an UE manufactures issue ) */
Maximum Authorized
Bandwidth DL (Max_BW_DL)
                                IF IMS context THEN
and UL (Max_BW_UL) per
media component
                                IF a=recvonly THEN
                                   IF <SDP direction> = mobile originated THEN
                                       Direction:= downlink;
                                   ELSE /* mobile teminated */
                                       Direction:= uplink;
                                   ENDIF;
                                ELSE;
                                   IF a=sendonly THEN
                                       IF <SDP direction> = mobile originated THEN
                                          Direction: = uplink;
                                       ELSE /* mobile teminated */
                                          Direction:= downlink;
                                       ENDIF;
                                   ELSE /*sendrecv or no direction attribute*/
                                       Direction:=both;
                                   ENDIF;
                                ENDIF;
                                IF b=AS:<bandwidth> is present THEN
                                   IF Direction=downlink THEN
                                      IF <transport>="RTP/AVP" then
                                         Max_BW_UL:=0.025 * <bandwidth>;
                                          Max_BW_DL:=1.025 * <bandwidth>;
                                      ELSE
                                         Max_BW_UL:=0;
                                          Max_BW_DL:=<bandwidth>;
                                      ENDIF;
                                   ELSE
                                       IF Direction=uplink THEN
                                         IF <transport>="RTP/AVP" then
                                             Max_BW_UL:= 1.025 * <bandwidth>;
                                             Max_BW_DL:=0.025 * <bandwidth>;
                                         ELSE
                                             Max_BW_UL:=<bandwidth>;
                                             Max_BW_DL:=0;
                                         ENDIF;
                                       ELSE /*Direction=both*/
                                          Max_BW_UL:= 1.025 * <bandwidth>;
                                         Max_BW_DL:= 1.025 * <bandwidth>;
                                       ENDIF:
                                   ENDIF:
                                ELSE
                                   bw:= as set by the UE manufacturer;
                                   IF Direction=downlink THEN
                                      Max_BW_UL:=0;
                                      Max_BW_DL:= bw;
                                   ELSE
                                      IF Direction=uplink THEN
                                         Max_BW_UL:= bw;
                                         Max_BW_DL:=0;
                                      ELSE /*Direction=both*/
                                         Max_BW_UL:= bw;
                                         Max_BW_DL:= bw;
                                      ENDIF:
                                   ENDIF;
                                ENDIF;
                                ELSE
                                  No authorization is done:
                                ENDIF;
```

```
Maximum Authorized Traffic
                                  /* Check if IMS context (the criteria for this check is an UE manufactures issue ) */
Class [MaxTrafficClass] per
                                  IF IMS context THEN
media component
                                     IF (all media components of media type "audio" or "video" for the session are
(see NOTE x and y)
                                  unidirectional and have the same direction) THEN
                                         MaxService:= streaming;
                                     ELSE
                                         MaxService:= conversational;
                                     ENDIF;
                                     CASE < media > OF
                                         "audio":
                                                       MaxTrafficClass:= MaxService conversational;
                                          "video":
                                                       MaxTrafficClass:= MaxService conversational;
                                         "application": MaxTrafficClass:= conversational;
                                         "data":
                                                       MaxTrafficClass:=interactive with priority 3;
                                                       MaxTrafficClass:=interactive with priority 1;
                                         "control":
                                         /*new media type*/
                                         OTHERWISE:MaxTrafficClass:=background;
                                     END;
                                  ELSE
                                     No authorization is done;
                                  ENDIF:
          When an audio or video stream is removed from a session, the remaining media streams
          shall keep the originally assigned maximum Authorized Traffic Classes.
          When an audio or video stream is added to a session, the UE shall derive the maximum Authorized TrafficClass
          taking into account the already existing media streams within the session.
```

The UE should per ongoing session store the Authorized UMTS QoS parameters per media component.

Before activate or modify a PDP context the UE should check that the requested Guaranteed Bitrate UL/DL (if the Traffic Class is Conversational or Streaming) or the requested Maximum Bitrate UL/DL (if the Traffic Class is Interactive or Background) does not exceed the Maximum Authorized Bandwidth UL/DL per PDP context (calculated according to the rule in table 7.2.2.2). Furthermore, if the rule in table 7.2.2.1 for calculating Traffic Class per media component is implemented, the UE should check that the requested UMTS QoS parameter Traffic Class does not exceed the Maximum Authorized Traffic Class per PDP context (calculated according to the rule in table 7.2.2.2).

# End of second amended section