# 3GPP TR 29.998-4-4 V2.0.0 (2002-05)

**Technical Specification** 

3rd Generation Partnership Project; Technical Specification Group Core Network; Open Service Access (OSA); Application Programming Interface (API) Mapping for Open Service Access; Part 4: Call Control Service Mapping; Subpart 4: Multiparty Call Control SIP (Release 5)



The present document has been developed within the 3<sup>rd</sup> Generation Partnership Project (3GPP <sup>TM</sup>) and may be further elaborated for the purposes of 3GPP

The present document has not been subject to any approval process by the 3GPP Organizational Partners and shall not be implemented. This Specification is provided for future development work within 3GPP only. The Organizational Partners accept no liability for any use of this Specification Specifications and reports for implementation of the 3GPP  $^{TM}$  system should be obtained via the 3GPP Organizational Partners' Publications Offices.

Keywords UMTS, API, OSA

3GPP

Postal address

3GPP support office address 650 Route des Lucioles - Sophia Antipolis Valbonne - FRANCE Tel.: +33 4 92 94 42 00 Fax: +33 4 93 65 47 16

Internet

http://www.3gpp.org

**Copyright Notification** 

No part may be reproduced except as authorized by written permission. The copyright and the foregoing restriction extend to reproduction in all media.

© 2002, 3GPP Organizational Partners (ARIB, CWTS, ETSI, T1, TTA, TTC). All rights reserved.

# Contents

| Conte          | nts  | 3   |
|----------------|--|-----|
| Forew          | vord   | 6   |
| Introd         | uction   |     |
| 1              | Scope  |     |
| 2              | References   | 8   |
| 3              | Definitions and abbreviations                            | 9   |
| 3.1            | Definitions  |     |
| 3.2            | Abbreviations  |     |
| 4              | Mapping OSA Call and Call Leg to SIP                     | .11 |
| 4.1            | Introduction   |     |
| 4.2<br>4.2.1   | SIP Call-id &dialog vs. OSA Call & Call Leg Session ID   |     |
|                | OSA Call and SIP Dialogue Correlation Tables             |     |
| 5              | Multi Party Call Control Flows                           |     |
| 5.1<br>5.1.1   | Call Manager Service Interface<br>CreateCall             |     |
| 5.1.1          | CreateCall   |     |
| 5.1.3          | changeNotification                                       |     |
| 5.1.4          | destroyNotification                                      |     |
| 5.1.5          | getNotification  |     |
| 5.1.6          | setCallLoadControl                                       |     |
| 5.2<br>5.2.1   | Call Manager Application Interface<br>managerInterrupted |     |
| 5.2.1          | manager mer upted<br>manager Resumed                     |     |
| 5.2.2          | reportNotification                                       |     |
| 5.2.4          | callAborted  |     |
| 5.2.5          | callOverloadEncountered                                  |     |
| 5.2.6          | callOverloadCeased                                       |     |
| 5.3            | Multi-Party Call Service Interface                       |     |
| 5.3.1<br>5.3.2 | GetCallLegs<br>createCallLeg                             |     |
| 5.3.3          | createAndRouteCallLegReq                                 |     |
| 5.3.4          | release  |     |
| 5.3.5          | deassignCall   |     |
| 5.3.6          | getInfoReq   |     |
| 5.3.7<br>5.3.8 | superviseReq   |     |
| 5.3.9          | setAdviceOfCharge<br>SetChargePlan                       |     |
| 5.4            | Multi-Party Call Application Interface                   |     |
| 5.4.1          | createAndRouteCallLegErr                                 |     |
| 5.4.2          | callEnded  |     |
| 5.4.3          | getInfoRes   |     |
| 5.4.4<br>5.4.5 | getInfoErr<br>superviseErr                               |     |
| 5.4.6          | superviseRes   |     |
| 5.5            | CallLeg Service Interface                                |     |
| 5.5.1          | routeReq   |     |
| 5.5.1.1        | - ··· - · · · · · · · · · · · · · · · ·                  |     |
| 5.5.1.2        |  |     |
| 5.5.2<br>5.5.3 | eventReportReq<br>release                                |     |
| 5.5.5<br>5.5.4 | getInfoReq   |     |
| 5.5.5          | getCall  |     |
| 5.5.6          | continueProces sing                                      | 49  |
|                |  |     |

| 5.5.7            | attachMediaReq   |    |
|------------------|--|----|
| 5.5.8            | detachMediaReq   |    |
| 5.5.9            | deassign   | 54 |
| 5.5.10           | getCurrentDestinationAddress   | 54 |
| 5.6              | CallLeg Application Interface  |    |
| 5.6.1            | routeErr   |    |
| 5.6.2            | eventReportRes   |    |
| 5.6.3            | eventReportErr   |    |
| 5.6.4            | callLegEnded   |    |
| 5.6.5<br>5.6.6   | getInfoRes   |    |
| 5.6.7            | getInfoErr<br>superviseErr   |    |
| 5.6.8            | superviseRes   |    |
| 5.6.9            | attachMediaErr   |    |
| 5.6.10           | attachMediaRes   |    |
| 5.6.11           | detachMediaErr   |    |
| 5.6.12           | detachMediaRes   |    |
|                  |  |    |
| 6                | Detailed parameter mappings  |    |
| 6.1              | TpAdditionalCallEventCriteria  |    |
| 6.2              | TpAddress  |    |
| 6.3              | TpAddressRange<br>TpCallAppInfo  |    |
| 6.4<br>6.5       | TpCallError  |    |
| 6.6              | TpCallErrorType  |    |
| 6.7              | TpCallEventInfo  |    |
| 6.8              | TpCallEventRequest   |    |
| 6.9              | TpCallEventType  |    |
| 6.10             | TpCallInfoType   |    |
| 6.11             | TpCallLegInfoType  |    |
| 6.12             | TpCallLegConnectionProperties  |    |
| 6.13             | TpCallMonitorMode  |    |
| 6.14             | TpCallNotificationReportScope  |    |
| 6.15             | TpCallNotifiationRequest   |    |
| 6.16             | TpCallTreatmentType  |    |
| 6.17             | TpReleaseCause, mapping to SIP response  |    |
| 6.18             | TpReleaseCause, mapping from SIP<br>TpAoCInfo  |    |
| 6.19<br>6.20     | TpAoCinio  |    |
| 0.20             | TPAOCOIde1   |    |
| Anne             | x A: Introduction to API Mapping for OSA MPCCS   |    |
| A.1              | OSA Service Provision for MPCCS in IMS   |    |
|                  |  |    |
| A.2              | MPCCS  |    |
| A.2.1            | Introduction   |    |
| A.2.2            | SIP Server Roles in OSA SCS  |    |
| A.2.2.<br>A.2.2. |  |    |
| A.2.2.           |  |    |
| A.2.2.           | •  |    |
| A.2.2.           |  |    |
| A.2.2.           | 6  |    |
| A.2.3            | SIP Server Role Mode Transitions   |    |
| Anne             |  |    |
| B.1              | Introduction   |    |
|                  |  |    |
| B.2              | OSA SCS and Application based Call and Media Control   | 80 |
|                  |  |    |
| B.3<br>B.4       | Example OSA SCS Application initiated One-Party Call<br>Example OSA SCS Application initiated Two-Party Call | 89 |

#### Release 5

| Anne | x D:     | Change history   | .103  |
|------|----------|--|-------|
| C.2  | Call For | warding presentation in OSA: mapping to SIP                        | . 101 |
| C.1  | Introduc | tion   | . 101 |
| Anne | x C:     | OSA call forwarding presentation                                   | .101  |
| B.7  | Example  | OSA SCS Application initiated Multi-Party Call                     | . 100 |
| B.6  | Example  | OSA SCS control of User initiated Two-Party Call with announcement | 96    |
| B.5  | Example  | OSA SCS control of User initiated Two-Party Call                   | 94    |

# Foreword

This Technical Report has been produced by the 3<sup>rd</sup> Generation Partnership Project (3GPP).

The contents of the present document are subject to continuing work within the TSG and may change following formal TSG approval. Should the TSG modify the contents of the present document, it will be re-released by the TSG with an identifying change of release date and an increase in version number as follows:

Version x.y.z

where:

- x the first digit:
  - 1 presented to TSG for information;
  - 2 presented to TSG for approval;
  - 3 or greater indicates TSG approved document under change control.
- y the second digit is incremented for all changes of substance, i.e. technical enhancements, corrections, updates, etc.
- z the third digit is incremented when editorial only changes have been incorporated in the document.

# Introduction

#### Structure of the OSA API Mapping (3GPP TR 29.998)

The Technical Report 3GPP TR 29.998 consists of a series of parts and subparts. An effort has been made to ensure that the part numbers used in the mapping TR correspond to the part numbers of the base OSA specification in 3GPP TS 29.198. For this reason, certain parts, for which no suitable mapping could be suggested, have not been delivered. At a later stage a mapping to a new protocol may become evident, in which case these missing parts will be developed.

The OSA documentation was defined jointly between 3GPP TSG CN WG5, ETSI SPAN 12 and the Parlay Consortium, in co-operation with the JAIN consortium. The 3GPP TR 29.998 is based on a mapping document with a wider scope, developed as part of this co-operation. Certain mappings defined in the course of this joint development are not applicable for 3GPP Release 4 or Release 5, which is why not all sub-parts have been delivered as part of 3GPP Release 5. However, it is expected that some will become applicable within the scope of 3GPP Release 5, which is why a common sub-part numbering is being retained, albeit with gaps for 3GPP Release 5.

If mapping for a certain Part is "Not Applicable" it can either indicate that a mapping does not exist (e.g. Part 2 Common Data), or the API is considered to be implemented directly on a physical entity, or via a proprietary mechanism.

The present document is part 4, subpart 4, of a multi-part deliverable covering the 3<sup>rd</sup> Generation Partnership Project: Technical Specification Group Core Network; Open Service Access (OSA); Application Programming Interface (API) Mapping for OSA, as identified below.

| 29.998-1:   | General Issues on API Mapping           |   |
|-------------|---|---|
| 29.998-2:   | Not Applicable                          |   |
| 29.998-3:   | Not Applicable                          |   |
| 29.998-4-1: | Call Control Service Mapping;           | Subpart: API to CAP Mapping   |
| 29.998-4-2: | Call Control Service Mapping;           | Subpart 2 generic call control INAP (not 3GPP)                      |
| 29.998-4-3: | Call Control Service Mapping;           | Subpart 3 multiparty call control INAP (not 3GPP)                   |
| 29.998-4-4: | Call Control Service Mapping;           | Subpart 4 multiparty call control SIP (new in Rel-5)                |
| 29.998-4-5: | Call Control Service Mapping;           | Subpart 5 multimedia call control extensions mapping to ISC (Rel-5) |
| 29.998-5-1: | User Interaction Service Mapping        | ; Subpart 1: API to CAP Mapping                                     |
| 29.998-5-2: | User Interaction Service Mapping        | s;Subpart 2 user interaction INAP (not 3GPP)                        |
| 20.009 5 2. | II. I. | Subarry 2 man intermedian Manager (net 2CDD Dat 5)                  |

29.998-5-3: User Interaction Service Mapping; Subpart 3 user interaction Megacop (not 3GPP Rel-5)

29.998-5-4: User Interaction Service Mapping; Subpart 4: API to SMS Mapping

- 29.998-6: User Location User Status Service Mapping to MAP
- 29.998-7: Not Applicable
- 29.998-8: Data Session Control Service Mapping to CAP

| OSA API specifications 29.198-family |                                    | OSA API Mapping - 29.998-family |   |  |
|--------------------------------------|------------------------------------|---------------------------------|---|--|
| <b>29.198-1</b> Part 1: Overview     |                                    | 29.998-1                        | Part 1: Overview                              |  |
| 29.198-2                             | Part 2: Common Data Definitions    | 29.998-2                        | Not Applicable                                |  |
| 29.198-3                             | Part 3: Framework                  | 29.998-3                        | Not Applicable                                |  |
| 29.198-4                             | Part 4: Call Control SCF           | 29.998-4-1                      | Subpart 1: Generic Call Control – CAP mapping |  |
|                                      |                                    | 29.998-4-2                      |   |  |
|                                      |                                    | 29.998-4-3                      |   |  |
|                                      |                                    | 29.998-4-4                      | Subpart 4: Multi Party Call Control ISC       |  |
|                                      |                                    | 29.998-4-5                      |   |  |
| 29.198-5                             | Part 5: User Interaction SCF       | 29.998-5-1                      | Subpart 1: User Interaction – CAP mapping     |  |
|                                      |                                    | 29.998-5-2                      |   |  |
|                                      |                                    | 29.998-5-3                      |   |  |
|                                      |                                    | 29.998-5-4                      | Subpart 4: User Interaction – SMS mapping     |  |
| 29.198-6                             | Part 6: Mobility SCF               | 29.998-6                        | User Status and User Location – MAP mapping   |  |
| 29.198-7                             | Part 7: Terminal Capabilities SCF  | 29.998-7                        | Not Applicable                                |  |
| 29.198-8                             | Part 8: Data Session Control SCF   | 29.998-8                        | Data Session Control – CAP mapping            |  |
| 29.198-9                             | Part 9: Generic Messaging SCF      | 29.998-9                        | Not Applicable                                |  |
| 29.198-10                            | Part 10: Connectivity Manager SCF  | 29.998-10                       | Not Applicable                                |  |
| 29.198-11                            | Part 11: Account Management SCF    | 29.998-11                       | Not Applicable                                |  |
| 29.198-12                            | Part 12: Charging SCF              | 29.998-12                       | Not Applicable                                |  |
| 29.198-13                            | Part 13: Policy Management SCF     | 29.998-13                       | Not Applicable                                |  |
| 29.198-14                            | Part 14: Presence and Availability | 29.998-14                       | Not Applicable                                |  |
|                                      | Management SCF                     |                                 |   |  |

# 1 Scope

The present document investigates how the OSA Call Control Interface Class methods defined in 3GPP TS 29.198-4 [5] can be mapped onto SIP methods.

8

The mapping of the OSA API to the SIP is considered informative, and not normative. An overview of the mapping TR is contained in the introduction of the present document as well as in 3GPP TR 29.998-1 [10].

The OSA specifications define an architecture that enables application developers to make use of network functionality through an open standardised interface, i.e. the OSA APIs. The API specification is contained in the 3GPP TS 29.198 series of specifications. An overview of these is available in the introduction of the present document as well as in 3GPP TS 29.198-1 [1]. The concepts and the functional architecture for the Open Service Access (OSA) are described by 3GPP TS 22.121 [3]. The requirements for OSA are defined in 3GPP TS 22.127 [2].

The present document has been defined jointly between 3GPP TSG CN WG5, ETSI SPAN 12 and the Parlay Consortium, in co-operation with the JAIN consortium.

# 2 References

The following documents contain provisions which, through reference in this text, constitute provisions of the present document.

- ?? References are either specific (identified by date of publication, edition number, version number, etc.) or non-specific.
- ?? For a specific reference, subsequent revisions do not apply.
- ?? For a non-specific reference, the latest version applies. In the case of a reference to a 3GPP document (including a GSM document), a non-specific reference implicitly refers to the latest version of that document *in the same Release as the present document*.
- [1] 3GPP TS 29.198-1: "Open Service Access (OSA); Application Programming Interface (API); Part 1: Overview".
- [2] 3GPP TS 22.127: "Service Requirement for the Open Service Access (OSA); Stage 1".
- [3] 3GPP TS 22.121: "Service aspects; The Virtual Home Environment; Stage 1".
- [4] 3GPP TR 21.905: "Vocabulary for 3GPP specifications".
- [5] 3GPP TS 29.198-4: "Open Service Access (OSA); Application Programming Interface (API); Part 4: Call control".
- [6] 3GPP TS 23.218: "IP Multimedia (IM) session handling; IP Multimedia (IM) call model; Stage 2".
- [7] 3GPP TS 22.101: "Service aspects; Service principles".
- [8] 3GPP TS 29.228 " IP Multimedia (IM) Subsystem Cx and Dx Interfaces; Signalling flows and message contents".
- [9] 3GPP TR 29.998-1: " Open Service Access (OSA); Application Programming Interface (API) Mapping for Open Service Access; Part 1: General Issues on API Mapping".
- [10] IETF RFC 2806: "URLs for Telephone Calls".
- [11] 3GPP TS 23.228: "IP Multimedia Subsystem (IMS); Stage 2".
- [12] 3GPP TS 24.229: "IP Multimedia Call Control Protocol based on SIP and SDP; Stage 3".
- [13] 3GPP TS 24.228: "Signalling flows for the IP multimedia call control based on SIP and SDP; Stage 3".

| [14] | IETF RFC 2543: "SIP: Session Initiation Protocol"<br><u>ftp://ftp.nordu.net/internet-drafts/draft-ietf-sip-rfc2543bis-09.txt</u> |
|------|--|
| [15] | 3GPP TS 29.328: "IP Multimedia Subsystem (IMS) Sh Interface signalling flows and message contents".                              |
| [16] | IETF Third party call control draft: "Third Party Call Control in SIP" (draft-rosenberg-sip-3pcc.txt).                           |

# 3 Definitions and abbreviations

# 3.1 Definitions

For the purposes of the present document, the terms and definitions given in TS 29.198-1 [1], TS 23.228 [11] and TS 24.228 [13] and the following apply:

**back-to-back user agent (B2BUA):** logical entity that receives a request, and processes it as a UAS In order to determine how the request should be answered, it acts as a UAC and generates requests. Unlike a proxy server, it maintains dialog state, and must participate in all requests sent on the dialogs it has established. Since it is a concatenation of a UAC and UAS, no explicit definitions are needed for its behaviour.

call: informal term that refers to a dialog between peers, generally set up for the purposes of a multimedia conversation

call leg: another name for a dialogue in a SIP context

In an OSA context the communication path as seen from an application to an addressable entity/call party in the network.

call stateful: proxy which retains state for a dialog from the initiating INVITE to the terminating BYE request

**client:** any network element that sends SIP requests, and receives SIP responses Clients may or may not interact directly with a human user. User agent clients and proxies are clients.

**dialog:** peer-to-peer SIP relationship between a UAC and UAS that persists for some time A dialog is established by SIP messages, such as a 2xx response to an INVITE request. A dialog is identified by a call identifier, local address, and remote address.

**downstream:** direction of message forwarding within a transaction which refers to the direction that requests flow from the user agent client to user agent server

**final response:** response that terminates a SIP transaction, as opposed to a provisional response that does not All 2xx, 3xx, 4xx, 5xx and 6xx responses are final.

informational response: provisional response

**initiator, calling party, caller:** The party initiating a session with an INVITE request. A caller retains this role from the time it sends the INVITE until the termination of any dialogs established by the INVITE.

invitation: INVITE request.

**invitee, invited user, called party, callee:** party that receives an INVITE request for the purposes of establishing a new session. A callee retains this role from the time it receives the INVITE until the termination of the dialog established by that INVITE.

location server: See location service.

**location service:** service is used by a SIP redirect or proxy server to obtain information about a callee's possible location(s)

It is an abstract database, sometimes referred to as a location server. The contents of the database can be populated in many ways, including being written by registrars.

**method:** primary function that a request is meant to invoke on a server The method is carried in the request message itself. Example methods are INVITE and BYE. outbound proxy: proxy that receives all requests from a client, even though it is not the server resolved by the Request-URI

The outbound proxy sends these requests, after any local processing, to the address indicated in the Request-URI, or to another outbound proxy.

**parallel search:** In a parallel search, a proxy issues several requests to possible user locations upon receiving an incoming request. Rather than issuing one request and then waiting for the final response before issuing the next request as in a sequential search, a parallel search issues requests without waiting for the result of previous requests.

**provisional response:** response used by the server to indicate progress, but that does not terminate a SIP transaction 1xx responses are provisional, other responses are considered final.

**proxy, proxy server:** intermediary entity that acts as both a server and a client for the purpose of making requests on behalf of other clients

A proxy server primarily plays to role of routing, which means its job is to ensure that a request is passed on to another entity that can further process the request. Proxies are also useful for enforcing policy and for firewall traversal. A proxy interprets, and, if necessary, rewrites parts of a request message before forwarding it.

redirect server: server that accepts a SIP request, maps the address into zero or more new addresses and returns these addresses to the client

Unlike a proxy server, it does not initiate its own SIP request. Unlike a user agent server, it does not accept calls.

**registrar:** server that accepts REGISTER requests, and places the information it receives in those requests into the location service for the domain it handles

**sequential search:** in a sequential search, a proxy server attempts each contact address in sequence, proceeding to the next one only after the previous has generated a non-2xx final response

**server:** network element that receives requests in order to service them, and sends back responses to those requests Examples of servers are proxies, user agent servers, redirect servers, and registrars.

**session:** From the SDP specification: "A multimedia session is a set of multimedia senders and receivers and the data streams flowing from senders to receivers. A multimedia conference is an example of a multimedia session." (see RFC 2327 [6]) (A session as defined for SDP can comprise one or more RTP sessions.) As defined, a callee can be invited several times, by different calls, to the same session. If SDP is used, a session is defined by the concatenation of the user name, session id, network type, address type and address elements in the origin field.

(SIP) transaction: transaction which occurs between a client and a server and comprises all messages from the first request sent from the client to the server up to a final (non-1xx) response sent from the server to the client, and the ACK for the response in the case the response was a 2xx

The ACK for a 2xx response is a separate transaction.

**spiral:** SIP request which is routed to a proxy, forwarded onwards, and arrives once again at that proxy, but this time, differs in a way which will result in a different processing decision than the original request Typically, this means that it has a Request-URI that differs from the previous arrival. A spiral is not an error condition, unlike a loop.

**stateless proxy:** logical entity that does not maintain the client or server transaction state machines defined in this specification when it processes requests

A stateless proxy forwards every request it receives downstream and every response it receives upstream.

**stateful proxy:** logical entity that maintains the client and server transaction state machines defined by this specification during the processing of a request

Also known as a transaction stateful proxy. A stateful proxy is not the same as a call stateful proxy.

**upstream:** direction of message forwarding within a transaction which refers to the direction that responses flow from the user agent server to user agent client

**user agent client (UAC):** A user agent client is a logical entity that creates a new request, and then uses the client transaction state machinery to send it. The role of UAC lasts only for the duration of that transaction. In other words, if a piece of software initiates a request, it acts as a UAC for the duration of that transaction. If it receives a request later on, it takes on the role of a User Agent Server for the processing of that transaction.

user agent server (UAS): logical entity that generates a response to a SIP request

The response accepts, rejects or redirects the request. This role lasts only for the duration of that transaction. In other words, if a piece of software responds to a request, it acts as a UAS for the duration of that transaction. If it generates a request later on, it takes on the role of a User agent client for the processing of that transaction.

user agent (UA): logical entity which can act as both a user agent client and user agent server for the duration of a dialog

**user:** logical, identifiable entity which uses services In a SIP context it encompasses a User Agent (UA).

## 3.2 Abbreviations

For the purposes of the present document, the abbreviations given in TS 29.198-1 [1] apply.

# 4 Mapping OSA Call and Call Leg to SIP

## 4.1 Introduction

In the MPCCS the CallSessionID designates the call as seen from the application, i.e. the ID used to identify a call session. The MPCC API uses this callSessionID to identify a call session.

In SIP, a SIP dialogue (or call) is identified at each UA with a dialog ID, which consists of a Call-ID value, a local tag and a remote tag. by a globally unique call-id. The call-id is created when a user agent sends an INVITE request tries to initiate a dialog. For a UAC, the Call-ID value of the dialog ID is set to the Call-ID of the message, the remote tag is set to the tag in the To field of the message, and the local tag is set to the tag in the From field of the message (these rules apply to both requests and responses). For a UAS, the Call-ID value of the dialog ID is set to the Call-ID of the message, the remote tag is set to the tag in the From field of the message (these rules apply to both requests and responses). For a UAS, the Call-ID value of the dialog ID is set to the Call-ID of the message, the remote tag is set to the tag in the From field of the message. This INVITE request may generate multiple acceptances, each of which are part of the same call.

However, the semantics of SIP Call-ID is somewhat different from traditional telephony. It identifies an invitation of a particular client. This means that a conference in SIP may raise several calls with different Call-IDs. In traditional telephony and in MPCCS this would always be the same call.

In MPCCS a call leg designates the association between a call and an address as seen from the application and is identified by a callLegSessionID, i.e. the ID used to identify a call leg session. It represents an addressable user in the call. The MPCC API uses this callLegSessionID to identify a call leg session.

In SIP, a dialogue is defined as the pair wise signalling relationship between two SIP user agents (see [13]). It is identified by the **Call\_ID**, **the tags in theTo and From** header Fields. The Call-ID identifies the call in the network. It is a global unique identifier. The To header field contains the information regarding the endpoint who will receive the SIP request, e.g. INVITE or BYE message. The From header field represents the originator of the SIP request.

# 4.2 SIP Call-id & dialog vs. OSA Call & Call Leg Session ID

There is a correspondence between the concepts Call and Call Leg in OSA and call-ID and dialog in SIP. The correlation applicable depends on the mode (e.g. Proxy, B2BUA, UA) in which the controller (e.g. OSA SCS) operates. When the controller operates in UA mode there can be a simple 1:1 correlation between OSA callLeg and SIP call-ID, in other cases (e.g. when operating in Proxy mode) a somewhat more complex correlation applies that demands supplementary information such as TO and From header fields in SIP to be correlated with the OSA leg identifiers ("callLeg sessionID).

The Call-ID, the From and To header fields define an association between the call (Call-ID) and the address (To, From). Thus we can map the call and call leg concepts in OSA to SIP. However, there is no easy mapping between SIP and OSA MPCCS call and call leg concepts because of the definition of a SIP dialog always include TWO user agents (UAs). Therefore, the mapping depends on the SIP server role that OSA SCS plays in a SIP session. For example, if SIP server in OSA SCS acts as a proxy server then the 2-party call has only one dialog in SIP (between the 2 UAs), while OSA MPCCS expects 2 legs (one from the calling party to OSA SCS and another from OSA SCS to the called party). Where an application demands full leg control in SIP the SIP server in OSA SCS should always act as UA (UA or B2BUA) or 3<sup>rd</sup> party controller . Only the latter modes of operation in SCS realises a direct 1:1 correlation between SIP dialog and OSA SCS call leg.

# 4.2.1 OSA Call and SIP Dialogue Correlation Tables

| SIP     | Headers   | OSA AF             | Pl Leg   | CALL                            |  |  |
|---------|---|--------------------|--|---------------------------------|--|--|
|         | call-ID(1)  |                    |  | callSessionID(1),               |  |  |
| SIP     | local tag in  |                    | callLegSessionID(1),   |                                 |  |  |
| Dialog  | From header(1)  |                    |  | MPCCS                           |  |  |
| #1 Ŭ    |   |                    | MPCCS  | Call Object                     |  |  |
|         |   |                    | Originating Call Leg (1)   |                                 |  |  |
|         |   |                    | object   |                                 |  |  |
|         | remote tag in To  |                    | callLegSessionID(2),   |                                 |  |  |
|         | header(1)   |                    |  |                                 |  |  |
|         | Request-URI(1)  |                    | MPCCS  |                                 |  |  |
|         |   | targetAddress      | 1) Terminating Call Leg (2)  |                                 |  |  |
|         |   | -                  | object   |                                 |  |  |
| Note 1: | The SIP server in (   | OSA SCS is here a  | cting as a stateful Proxy server. Ho   | wever, forking is NOT supported |  |  |
|         | by current OSA AF   | 기.                 |  |                                 |  |  |
| Note 2: |   |                    | ed by the SCS and represents a cor   |                                 |  |  |
|         |   |                    | should be no direct mapping as it w  |                                 |  |  |
|         |   |                    | call-ID for a particular invitation is   |                                 |  |  |
|         |   |                    | an OSA application is the task of task of the task of task |                                 |  |  |
| Note 3: | The Call-ID identifies the call in the network. It is a global unique identifier.                       |                    |  |                                 |  |  |
|         | The Request-URI is a SIP URL that indicates the user or service to which the request is being addresses |                    |  |                                 |  |  |
|         | and is used for routeing purpose.   |                    |  |                                 |  |  |
|         | The correlation sho   | own corresponds to | o the case of an INVITE initial invitation   | tion from caller.               |  |  |

#### Table 4-1: Parameter Correlation Proxy Mode, 2-party call

| SIP   | Headers   | OSA API                | Leg   | CALL                           |  |  |
|---|---|------------------------|---|--------------------------------|--|--|
|   | call-ID(1)  |                        |   | callSessionID(1),              |  |  |
| SIP   | local tag in  |                        | CallLegSessionID(1)   |                                |  |  |
| Dialog  | From header(1)  |                        |   | MPCCS                          |  |  |
| #1  |   |                        | MPCCS   | Call Object                    |  |  |
|   |   |                        | Originating Call Leg (1)  |                                |  |  |
|   |   |                        | Object  |                                |  |  |
|   | remote tag in To  |                        |   |                                |  |  |
|   | header(1)   |                        |   |                                |  |  |
|   | Request-URI(1)  | targetAddress(1)       |   |                                |  |  |
|   | call-ID(2)  |                        |   |                                |  |  |
| SIP   | local tag in  |                        |   |                                |  |  |
| Dialog  | From header(1)  |                        |   |                                |  |  |
| #2  | remote tag in To  |                        | CallLegSessionID(2),  |                                |  |  |
|   | header(1)   |                        | MPCCS   |                                |  |  |
|   | Request-URI(1)  | targetAddress(1/2)     |   |                                |  |  |
|   |   | - may be changed b     | object  |                                |  |  |
|   |   | application.           |   |                                |  |  |
| Note 1:   |   |                        | A SCS SIP server by two User Agen   |                                |  |  |
|   |   |                        | g. It is a difficult implementation in SI                                       |                                |  |  |
|   |   |                        | SIP to shift from B2BUA mode to pr<br>ration it has to be secured that it is es |                                |  |  |
|   | invitation request (I   |                        |   | stablished alleady at          |  |  |
|   |   |                        | 2) will be changed for the new SIP di   | alog #2 compared to SIP        |  |  |
|   |   |                        | ed". If a call forwarding application is  |                                |  |  |
|   |   |                        | d destination (Request URI).  | involted the target/tartess    |  |  |
| Note 2:   |   |                        |   | on to the SIP call-id in the   |  |  |
|   | 2: The MPCCS callSessionID is assigned by the SCS and represents a correlation to the SIP call-id in the SIP INVITE request message. There should be no direct mapping as it would contradict SIP operation |                        |   |                                |  |  |
|   |   |                        | I-ID for a particular invitation is the ta                                      |                                |  |  |
| creation of a unique callSeesionID for an OSA application is the task of the SCS. |   |                        |   |                                |  |  |
| Note 3:   |   |                        | rk. It is a global unique identifier.   |                                |  |  |
|   |   |                        | ion regarding the endpoint who will re  |                                |  |  |
|   |   |                        | er field represents the originator of the                                       |                                |  |  |
|   |   |                        | ne Request-URI is a SIP URL that inc  | dicates the user or service to |  |  |
|   |   |                        | is used for routeing purpose.   |                                |  |  |
|   | The correlation sho   | own corresponds to the | case an INVITE initial invitation.  |                                |  |  |

### Table 4-2: Parameter Correlation B2BUA Mode, 2-party call

| SIP                | Headers  | OSA API           | Leg                             | CALL              |  |  |
|--------------------|--|-------------------|---------------------------------|-------------------|--|--|
|                    | call-ID(1)   |                   |                                 | callSessionID(1), |  |  |
| SIP                | local tag in   | value provided by |                                 |                   |  |  |
| Dialog             | From header(1)   | OSA SCS)          |                                 | MPCCS             |  |  |
| #1                 | remote tag in To<br>header(1)  |                   | CallLegSessionID(1)             | Call Object       |  |  |
|                    | Request-URI(1)   |                   | MPCCS                           |                   |  |  |
|                    |  | targetAddress(1)  | Terminating Call Leg (2) object |                   |  |  |
| Note 1:<br>Note 2: | The SIP server in OSA SCS is here acting as an User Agent Originating.<br>The MPCCS callSessionID is assigned by the SCS and represents a correlation to the SIP call-id applied<br>in the SIP dialogue. There should be no direct mapping as it would contradict SIP operation principles, i.e.<br>the generation of a SIP call-ID for a particular invitation is the task of the inviting UA and the creation of a<br>unique callSessionID for an OSA application is the task of the SCS.<br>The Call-ID identifies the call in the network. It is a global unique identifier.<br>The To header field contains the information regarding the endpoint who will receive the SIP request, e.g.<br>INVITE or BYE message. The From header field represents the originator of the SIP request (e.g. the<br>controller OSA SCS). The Request-URI is a SIP URL that indicates the user or service to which the<br>request is being addresses and is used for routeing purpose.<br>The correlation shown corresponds to the case of an INVITE initial invitation. |                   |                                 |                   |  |  |

### Table 4-4: Parameter Correlation Terminating UA / Redirection Mode, 1-party call

| SIP     | Headers   |     | OSA API                        | Leg                                  | CALL                      |
|---------|---|-----|--------------------------------|--------------------------------------|---------------------------|
|         | call-ID(1)  |     |                                |                                      | callSessionID(1),         |
| SIP     | local tag in  |     |                                | CallLegSessionID(1).                 |                           |
| Dialog  | From header(1)  |     |                                | MPCCS                                | MPCCS                     |
| #1      |   |     |                                | Originating Call Leg (1) object      | Call Object               |
|         | remote tag in To  |     | (value provided by             |                                      |                           |
|         | header(1)   |     | OSA SCS)                       |                                      |                           |
|         | Request-URI(1)  |     | address(1)                     |                                      |                           |
| Note 1: |   |     | A SCS is acting as a User A    |                                      |                           |
|         |   |     |                                | nstruct the return of a final SIP re |                           |
|         |   |     |                                | te1: The MPCCS callSessionID         |                           |
|         |   |     |                                | plied in the SIP dialogue. There     |                           |
|         |   |     |                                | nciples, i.e. the generation of a S  |                           |
|         |   |     | f the inviting UA and the cre  | eation of a unique callSeesionID     | for an OSA application is |
|         | the task of the SCS   | S.  |                                |                                      |                           |
| Note 2: |   |     | the call in the network. It is |                                      |                           |
|         | The To header field contains the information regarding the endpoint who will receive the SIP reque      |     |                                |                                      |                           |
|         | INVITE or BYE message. The From header field represents the originator of the SIP request. The          |     |                                |                                      |                           |
|         | Request-URI is a SIP URL that indicates the user or service to which the request is being addresses and |     |                                |                                      |                           |
|         | is used for routeing  |     | •                              |                                      |                           |
|         | The correlation she   | owr | n corresponds to the case o    | of an INVITE initial invitation.     |                           |

# Table 4-5: Parameter Correlation 3<sup>rd</sup> party controller Mode, 2-party call

| SIP     | Headers   |  | OSA API Parameters   | Leg                      | CALL             |
|---------|---|--|----------------------|--------------------------|------------------|
|         | call-ID(1)  |  | -                    |                          | callSessionID(1) |
| SIP     | local tag in  |  | (provided by         |                          | See Note1.       |
| Dialog  | From  |  | OSA SCS may be used) |                          |                  |
| #1      | header(1)   |  |                      |                          | MPCCS            |
|         | Remote tag  |  |                      | callLegSessionID(1)      | Call Object      |
|         | in To   |  |                      |                          |                  |
|         | header(1)   |  |                      | MPCCS                    |                  |
|         | Request-  |  |                      | Terminating Call Leg (1) |                  |
|         |   |  | targetAddress(1)     | object.                  |                  |
| SIP     | call-ID(2)  |  | -                    |                          |                  |
| Dialog  | local tag in  |  |                      |                          |                  |
| #2      | From  |  | (value provided by   |                          |                  |
| #2      | header(1)<br>To header(2)   |  | OSA SCS may be used) | callLegSessionID(2),     | -                |
|         | Request-  |  | targetAddress (2)    | MPCCS                    |                  |
|         | URI(2)  |  | largerAddress (2)    | Terminating Call Leg (2) |                  |
|         |   |  |                      | object                   |                  |
| Note 1: | The 3.rd party controller mode is comprised in the OSA SCS SIP server by two or more User Agents , in this example by two User Agents Originating. Not possible in SIP to shift from proxy mode into 3 <sup>rd</sup> party controller mode. Therefore where an application demands this mode of operation it has to be secured that it is established already at invitation request (INVITE).   |  |                      |                          |                  |
| Note 2: | Same callSessionID(1) used by the application in the creation of both the OSA Call Leg objects as both legs are to be part of the same call.  |  |                      |                          |                  |
| Note 3: | The Call-ID identifies the call in the network. It is a global unique identifier.<br>The To header field contains the information regarding the endpoint who will receive the SIP request, e.g.<br>INVITE or BYE message. The From header field represents the originator of the SIP request. The<br>Request-URI is a SIP URL that indicates the user or service to which the request is being addresses and<br>is used for routeing purpose.<br>The correlation shown corresponds to the case of an INVITE initial invitation. |  |                      |                          |                  |

# 5 Multi Party Call Control Flows

NOTE: The Call Flows in the following are to be regarded as example flows. They are merely intended to illustrate theSIP mapping from/to OSA APIs and do not necessary provide complete SIP call/session flows. More detailed SIP call flows are defined in [13].
 Additional information including the different SIP server modes of operation for OSA SCS in relation to MPCCS mapping is found in Annex A "Introduction to API Mapping for OSA MPCCS".

# 5.1 Call Manager Service Interface

The call manager interface class provides the management functions to the multi-party call Service Capability Features. The application programmer can use this interface to create call objects and to enable or disable call-related event notifications.

## 5.1.1 CreateCall

#### $create Call\ (app Call: in\ IpApp MultiParty CallRef): TpMultiParty CallIdentifier$

This method is used to create a new Call object in the SCS.

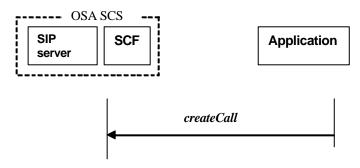


Figure 5-1: Call flow for createCall()

| Table 5-1: Normal operation |
|-----------------------------|
|-----------------------------|

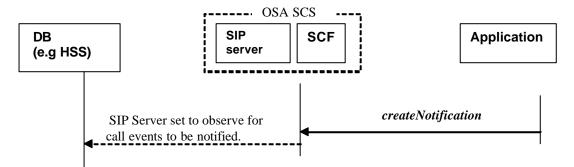
| SIP Server Mode<br>for the OSA SCS: | UA mode   |
|-------------------------------------|---|
|                                     | An agreement is established between the network operator and the service provider to<br>enable the application to create call object. |
| 1                                   | A new Multi-party Call object is created in the SCS and the application gets a reference to the call<br>object.                       |

| From : createCall                     | To: SIP | Remark  |
|---------------------------------------|---------|---|
| appCall (IpAppMultiPartyCallRef)      | N/A     | No mapping.                                   |
| Returns:                              | N/A     | Not mapped.                                   |
| TpMultiPartyCallIdentifier:           |         | However, the call Session ID returned in this |
| - CallReference (IpMultiPartyCallRef) |         | method will later on be correlated to the     |
| - CallSessionID (TpSessionID)         |         | applied SIP call-ld                           |

## 5.1.2 CreateNotification

# createNotification (appCallControlManager : in IpAppMultiPartyCallControlManagerRef, notificationRequest: in TpCallNotificationRequest) : TpAssignmentID

This method is used to enable call notifications so that events can be sent to the application. The interface between DB (HSS) and OSA SCS is Sh interface, for detail see 3GPP TS 29.328 [15].



#### Figure 5-2: Call flow for createNotification()

#### **Table 5-3: Normal Operation**

| SIP Server Mode for the OSA SCS: | Proxy, Redirect, UA, B2BUA, 3rd Party controller.   |  |
|----------------------------------|---|--|
|                                  | Note: The applicable mode will depend on the behaviour of the application invoked on the call.  |  |
| Pre-conditions:                  | An agreement is established between the network operator and the service provider for the<br>event notification to be enabled   |  |
| 1                                | The application invokes the <i>createNotification</i> method  |  |
| 2                                | The SCS requests the controlled SIP server to observe for certain SIP call events to be notified to the application.  |  |
|                                  | Initial filtering information will be uploaded to the DB (Data Base e.g. HSS) and from here to controlled entity (e.g. S-CSCF), e.g. when the user gets registered.   |  |
| happening                        | Notification represents the first step an application has to do to get initial notifications of calls in the network. When such an event happens, the application will be informed by <i>reportNotification</i> createNotification() is not applicable if the call is set-up from the network by the application. |  |

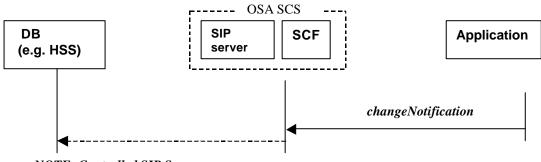
#### Table 5-4: Parameter Mapping

| From: createNotification  | To: SIP                   | Remark   |
|---|---------------------------|--|
| appCallControlManager   | N/A                       | If set it specifies a reference to the application |
| (IpAppMultiPartyCallControlManagerRef)  |                           | interface, which is used for call-backs.           |
| notificationRequest   | See table 6-15:           | Specifies the event specific criteria used by      |
| (TpCallNotificationRequest) :   | TpCallNotificationRequest | the application to define the event required.      |
|   | for the mapping from SIP. | Not mapped to SIP.                                 |
|   |                           | However, the parameter has to be verified for      |
|   |                           | SIP validity of parameter values.                  |
| Returns:  | N/A                       | Returns assignmentID to application, which         |
| TpAssignmemtID  |                           | specifies the ID assigned by the multi party       |
|   |                           | call control manager interface for this newly      |
|   |                           | enabled event notification.                        |
| NOTE: No direct mapping to SIP. However, the SIP server responsible for event filtering (e.g. S-CSCF) is to monitor for             |                           |  |
| SIP events requested to be notified to the application if encountered and conditions (filter criteria) for reporting are fulfilled. |                           |  |

## 5.1.3 changeNotification

# $change Notification \ (assignment ID: in \ TpAssignment ID, \ notification \ Request: in \ TpCall \ Notification \ Request): void$

This method is used by the application to change the call notifications previously set by *createNotification*.



NOTE: Controlled SIP Server (e.g. S-CSCF) will be set to observe for call events to be notified for the application, when user becomes registered.

#### Figure 5-3: Call flow for changeNotification()

#### **Table 5-5: Normal Operation**

| SIP Server Mode<br>for the OSA SCS: | Proxy, Redirect, UA, B2BUA, 3rd Party controller.   |
|-------------------------------------|---|
|                                     | Note: The applicable mode will depend on the behaviour of the application on the call.  |
| Pre-conditions:                     | An agreement is established between the network operator and the service provider for the event notification to be enabled. Notifications have been enabled by the application        |
| 1                                   | The application invokes the <i>changeNotification</i> method  |
| 2                                   | The SCS requests a change in the set of initial notifications, i.e. initial filtering information is changed.   |
|                                     | Note: Updated initial filtering information will be uploaded to the DB (Data Base e.g. HSS) and from here to the controlled entity (e.g. S-CSCF), e.g. when the user gets registered. |

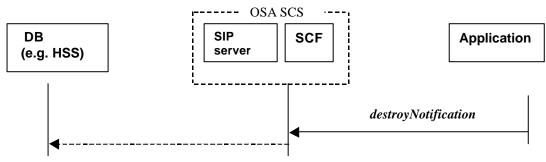
#### Table 5-6: Parameter mapping

| From: changeNotification  | To: SIP                       | Remark  |
|---|-------------------------------|---|
| assignmentID (TpAssignmentID)   | N/A                           | Specifies the ID assigned by the multi party<br>call control manager interface for the event<br>notification. |
| notificationRequest   | See table 6-15:               | Not mapped directly to SIP. However, the  |
| (TpCallNotificationRequest) :   | TpCallNotificationRequest for | parameter has to be verified for SIP validity of  |
|   | the mapping from SIP.         | parameter values.   |
|   |                               | or event filtering (e.g. S-CSCF) is to monitor for  |
| SIP events requested to be notified to the application if encountered and conditions (filter criteria) for reporting are fulfilled. |                               |   |

### 5.1.4 destroyNotification

#### destroyNotification (assignmentID : in TpAssignmentID) : void

This method is used by the application to disable call notifications.



Note: Controlled SIP Serverwill be set to stop the observation for call events to be notified to the application, for registrated user..

#### Figure 5-4: Call flow for destroyNotification()

| SIP Server Mode<br>for the OSA SCS: | Proxy, Redirect, UA, B2BUA, 3rd Party controller.  |  |
|-------------------------------------|--|--|
|                                     | Note: The applicable mode will depend on the behaviour of the application on the call.   |  |
| Pre-conditions:                     | An agreement is established between the network operator and the service provider for the event notification to be disabled.   |  |
| 1                                   | The application invokes the <i>destroyNotification</i> method  |  |
| 2                                   | The SCS requests to de-activate the active call notification.  |  |
|                                     | notifications (initial filtering) information will be uploaded to the DB (Data Base e.g. HSS) and from controlled entity (e.g. S-CSCF), if the user has been registered. |  |

#### Table 5-7: Normal operation

#### Table 5-8: Parameter Mapping

| From: destroyNotification     | To: SIP | Remark  |
|-------------------------------|---------|---|
| assignmentID (TpAssignmentID) |         | Specifies the ID assigned by the multi party call control manager interface for the event notification. |

### 5.1.5 getNotification

#### getNotification () : TpNotificationRequestedSet

This method is used by the application to query the event criteria set previously using *createNotification* and possibly *changeNotification*.

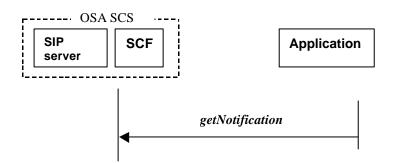


Figure 5-5: Call flow for getNotification()

#### Table 5-9: Normal operation

| SIP Server Mode for the OSA SCS: | Proxy, Redirect, UA, B2BUA, 3 <sup>rd</sup> . Party controller<br>Note: The applicable mode will depend on the behaviour of the application on the call.          |
|----------------------------------|---|
| Pre-conditions:                  | An agreement is established between the network operator and the service provider for the event notification. Notifications have been enabled by the application. |
| 1                                | The application invokes the getNotification method.   |
| 2                                | The OSA SCS returns the criteria as set for event notification.   |

#### Table 5-10: Parameter mapping

| From: getNotification  | To: SIP  | Remark   |
|--|--|--|
| Returns:<br>TpNotificationRequestedSet:<br>A set of TpNotificationRequested: | -  | No SIP mapping.  |
| - AppCallNotificationRequest<br>(TpCallNotificationRequest)                  | N/A  | Returns information as previously set in<br>createNotification and changeNotification. |
| - AssignmentID (TpInt32)   | N/A  |  |
|  | equested notification events are<br><b>ion</b> contains no parameter – onl |  |

# 5.1.6 setCallLoadControl

# setCallLoadControl (duration : in TpDuration, mechanism : in TpCallLoadControlMechanism, treatment : in TpCallTreatment, addressRange : in TpAddressRange) : TpAssignmentID

This method is used to impose or remove load control on calls made to a specific address within the call control service.

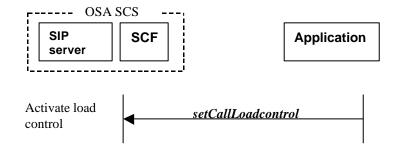


Figure 5-6: Flow for setCallLoadControl()

#### Table 5-11: Normal operation

| SIP Server Mode<br>for the OSA SCS: | Proxy, Redirect, UA, B2BUA, 3 <sup>rd</sup> . Party controller.                              |
|-------------------------------------|--|
|                                     | Note: The applicable mode will depend on the behaviour of the application invoked on the     |
|                                     | call.  |
| Pre-conditions:                     | An agreement is established between the network operator and the service provider for the    |
|                                     | set call load control.   |
| 1                                   | The application invokes the setCallLoadControl method to remove or set load control on calls |
|                                     | made to a specific address or address range.   |
| 2                                   | The SCS requests the SIP server to activate or remove call load control                      |

| Table | 5-12: | Parameter | Mapping |
|-------|-------|-----------|---------|
|-------|-------|-----------|---------|

| From: setCallLoadControl                               | To: SIP   | Remark  |
|--|---|---|
| duration (TpDuration)                                  | N/A   | -   |
| mechanism (TpCallLoadControlMechanism)                 | N/A   | Specifies the applied load control mechanism<br>and defines the call admission rate (e.g. allow<br>one call per interval).  |
| treatment (TpCallTreatment)                            | See Table 6-16  | Specifies how to treat (e.g. deny) new  |
| TpCallTreatment sequence of:<br>- TpCallTreatmentType, | TpCallTreatment Type  | invitations if overload prevails.   |
| - TpReleaseCause                                       | and Table 6-18<br>TpReleaseCause<br>for the mapping to SIP      |   |
| addressRange (TpAddressRange)                          | See Table 6-3:<br>TpAddressRange for the<br>"mapping" from SIP. | Specifies the address or address range to<br>which overload control should be applied or<br>removed.<br>Not mapped directly but has to be verified for<br>application with SIP URL. |

# 5.2 Call Manager Application Interface

# 5.2.1 managerInterrupted

#### managerInterrupted () : void

This method is used to indicate to the application that all event notifications and method invocations have been temporarily interrupted, for example due to network resources unavailable.

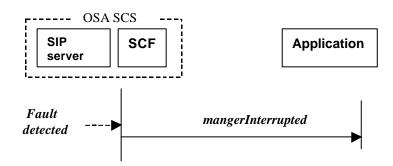


Figure 5-7: Call flow for managerInterrupted()

#### Table 5-13: Normal operation

| SIP Server Mode for the OSA SCS: | Proxy, Redirect, UA, B2BUA, 3rd Party controller  |
|----------------------------------|---|
|                                  | Note: The applicable mode will depend on the behaviour of the application invoked on the call.  |
| Pre-conditions:                  | An agreement is established between the network operator and the service provider for the call notification. Call notifications have been enabled using the <i>createNotification</i> method on the Call Manager interface. |
| 1                                | The SCS has detected, or has been informed of a fault which prevents further events from being notified to the application.   |
| 2                                | The SCS invokes the <i>managerInterrupted</i> method.   |

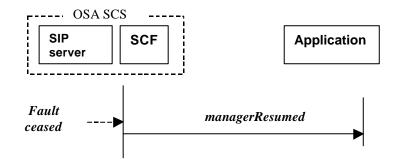
#### Table 5-14: Parameter Mapping

| From: managerInterrupted | To: SIP | Remark                        |
|--------------------------|---------|-------------------------------|
| -                        | N/A     | No parameters in this method. |

## 5.2.2 managerResumed

#### managerResumed (): void

This method is used to indicate to the application that all event notifications are possible and method invocations are enabled after having previously been interrupted.



#### Figure 0-8 Call Flow for managerResumed()

#### **Table 5-15: Normal Operation**

| SIP Server Mode for the OSA SCS: | Proxy, Redirect, UA, B2BUA, 3 <sup>ra</sup> . Party controller<br>Note: The applicable mode will depend on the behaviour of the application invoked on the   |
|----------------------------------|--|
|                                  | call.  |
| Pre-conditions:                  | An agreement is established between the network operator and the service provider for the call notification. Call notifications have been interrupted and <i>managerInterrupted</i> method has been invoked. |
| 1                                | The SCS detects that call notifications are again possible.  |
| 2                                | The SCS invokes the <i>managerResumed</i> method.  |

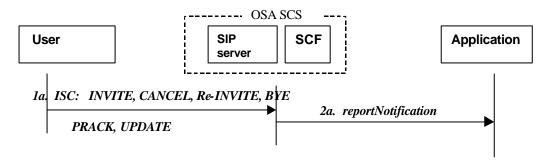
#### Table 5-16: Parameter Mapping

| From: managerInterrupted | To: SIP | Remark                       |
|--------------------------|---------|------------------------------|
| -                        | N/A     | No parameters in the method. |

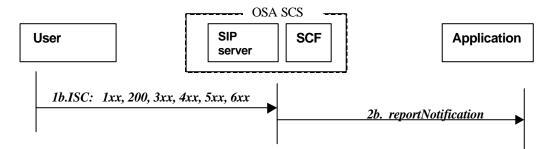
### 5.2.3 reportNotification

#### reportNotification (callReference : in TpMultiPartyCallIdentifier, callLegReferenceSet : in TpCallLegIdentifierSet, notificationInfo : in TpCallNotificationInfo, assignmentID : in TpAssignmentID) : TpAppMultiPartyCallBack

This method is used to notify the application of the arrival of a call-related event. It is sent in response to the *createNotification()* method.







### Figure 5-10: Call flow for reportNotification, triggered by SIP Reponses

#### Table 5-17: Normal operation

| SIP Server Mode<br>for the OSA SCS: | Proxy, Redirect, UA, B2BUA,3rd Party controller<br>Note: The applicable mode will depend on the behaviour of the application invoked on the<br>call.   |
|-------------------------------------|--|
| Pre-conditions:                     | Call notifications have been enabled using the <i>createNotification</i> method on the Call Manager interface.   |
| 1                                   | A call arrives from a call party or terminates to a call party or a call party decides to issue a mid-call event or terminate the involvement in an established call. This request is detected by the SIP server and the criteria for an initial notification to be reported is checked. |
| 2                                   | When the criteria for an initial notification is met, the SCS identifies the application responsible for handling the call and invokes the <b>reportNotification</b> method.   |

#### Table 5-18: Parameter Mapping

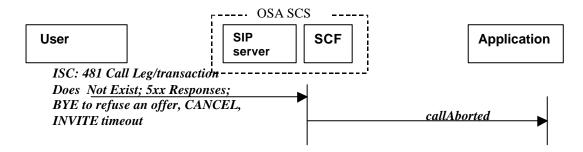
| To: reportNotification                     | From: SIP                         | Remark  |
|--|-----------------------------------|---|
| callReference (TpMultiPartiCallIdentifier) | See "OSA Call and SIP             | The SCS will create a new call object and                         |
| TpMultiPartyCallIdentifier:                | Dialogue Correlation              | associated call leg object and pass them to                       |
| - CallReference (IpMultiPartyCallRef)      | Tables"                           | the application.  |
| - CallSessionID (TpSessionID)              | Table 4-1 to 4-5.                 | A correlation between SIP call-ID and call session ID is created. |
| callLegReferenceSet (TpCallIdentifierSet). | -                                 |   |
| A set of TpCallIdentifier:                 |                                   |   |
| - CallLegreference (lpCallLegRef)          | N/A                               | This element specifies the interface for the<br>Call Leg object.  |
| - CallLegSessionID (TpSessionID)           | See "OSA Call and SIP             | This element specifies the call leg session ID.                   |
|  | Dialogue Correlation              | No direct mapping to SIP – but a correlation is                   |
|  | Tables".                          | created.  |
|  | Table 4-1 to 4-5.                 |   |
| notificationInfo (TpCallNotificationInfo): | -                                 |   |
| -TpCallNotificationReportScope             | See Table 6-14 :                  |   |
|  | TpCallNotificationReport<br>Scope |   |
| - CallAppInfo (TpCallAppInfoSet)           | See Table 6-4:                    |   |
|  | TpCallAppInfo                     |   |
| Note: A set of <b>TpCallAppInfo</b>        |                                   |   |
| - CallEventInfo (TpCallEventInfo)          | See Table 6-7:                    |   |
|  | TpCallEventInfo                   |   |
| assignmentID (TpAssignmentID)              | N/A                               | Specifies the assignment id which was                             |
|  | See note:                         | returned by the createNotification() method.                      |
|  |                                   | The application can use assignment id to                          |
|  |                                   | associate events with specific criteria and to                    |
|  |                                   | act accordingly.  |
| Note: Indeed the assignmentiD does not in  | nvolve SIP mapping, it could      | be stored in the OSA SCS  |

## 5.2.4 callAborted

#### callAborted (callReference : in TpSessionID) : void

This method is used to indicate to the application that the call object has aborted or terminated abnormally. No further communication will be possible between the call and the application.

23



#### Figure 5-11: Call flow for callAborted()

#### Table 5-19: Normal operation

| SIP Server Mode<br>for the OSA SCS: | Proxy, Redirect, UA, B2BUA, 3 <sup>rd</sup> . Party controller   |
|-------------------------------------|--|
|                                     | Note: The applicable mode will depend on the behaviour of the application invoked on the call.   |
| Pre-conditions:                     | The SCS detect a failure in its communication with the SIP server  |
| 1                                   | The SCS, invokes the <i>callAborted</i> method. Since the SIP server reflects the call running in the network, the call could also have been aborted in the network. |

#### Table 5-20: Parameter Mapping

| From: callAborted           | To: SIP               | Remark  |
|-----------------------------|-----------------------|---|
| callReference (TpSessionID) | See "OSA Call and SIP | Specifies the sessionID of the call that has    |
|                             | Dialogue Correlation  | aborted or terminated abnormally.               |
|                             | Tables"               | No direct mapping to SIP – but a correlation is |
|                             | Table 4-1 to 4-5.     | created.  |

### 5.2.5 callOverloadEncountered

#### callOverloadEncountered (assignmentID : in TpAssignmentID) : void

This method is used to indicate that the network has detected overload and may have automatically imposed load control on calls requested to a particular address range or calls made to a particular destination within the call control service.

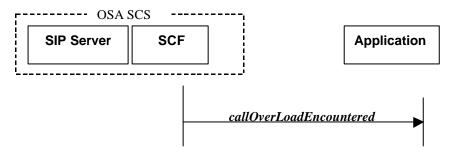


Figure 5-12: Call flow for callOverLoadEncountered()

#### Table 5-21: Normal operation

| for the OSA SCS: | Proxy, Redirect, UA, B2BUA, 3 <sup>rd</sup> . Party controller<br>Note: The applicable mode will depend on the behaviour of the application invoked on the<br>call.   |
|------------------|---|
| Pre-conditions:  | Call overload control have been enabled using the setCallOverloadControl method on the Call Manager interface.  |
| 1                | The SCS detect a call overload situation in its communication with the SIP server of the OSA SCS.   |
| 2                | The SCS, invokes the <i>callOverLoadEncountered</i> method. The call running in the network may continue or not depending on the requested treatment at overload (defined by <i>setCallOverloadControl</i> method received previously). |

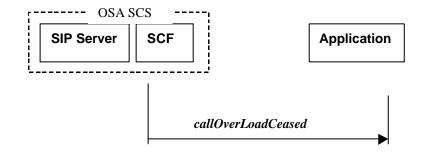
#### Table 5-22: Parameter Mapping

| From: callOverloadEncountered | To: SIP | Remark   |
|-------------------------------|---------|--|
| assignmentID (TpAssignmentID) | N/A.    | Specifies the assignmentID corresponding to<br>the associated setCallLoadControl method.<br>This implies the address or address range<br>within which the overload has been<br>encountered (the SIP URL(s)). |

# 5.2.6 callOverloadCeased

#### callOverloadCeased (assignmentID : in TpAssignmentID) : void

This method is used to indicate that the network has detected that the overload has ceased and has automatically removed any load controls on calls requested to a particular address range or calls made to a particular destination within the call control service.



#### Figure 5-13: Call flow for callOverLoadCeased()

#### Table 5-23: Normal operation

|                  | Proxy, Redirect, UA, B2BUA, 3 <sup>rd</sup> . Party controller.                               |
|------------------|---|
| for the OSA SCS: |   |
|                  | Note: The applicable mode will depend on the behaviour of the application invoked on the      |
|                  | call.   |
| Pre-conditions:  | The network has detected overload and may have automatically imposed load control on          |
|                  | calls requested to a particular address or address range.                                     |
| 1                | The SCS detect that an overload situation has ceased in its communication with the SIP server |
| 2                | The SCS, invokes the <i>callOverLoadCeased</i> method.  |

| From: callOverloadEncountered | To: SIP | Remark  |
|-------------------------------|---------|---|
| assignmentID (TpAssignmentID) | N/A.    | Specifies the assignmentID corresponding to<br>the associated setCallLoadControl method.<br>This implies the address or address range<br>within which cease of overload has been<br>encountered (the SIP URL(s)).<br>No mapping to SIP – but an association is<br>created, see mapping for<br>setCallOverloadControl. |

#### Table 5-24: Parameter Mapping

# 5.3 Multi-Party Call Service Interface

The multi-party call interface class represents the interface to the multi-party call Service Capability Feature. It provides a structure to allow simple and complex call behaviour.

### 5.3.1 GetCallLegs

#### getCallLegs (callSessionID : in TpSessionID) : TpCallLegIdentifierSet

This method is used to obtain references to the current Call Leg objects, associated to the Multi-party call object.

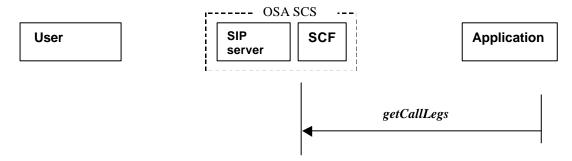


Figure 5-14: Call flow for getCallLegs()

#### Table 5-25: Normal operation

| SIP Server Mode<br>for the OSA SCS: | Proxy, Redirect, UA, B2BUA, 3 <sup>rd</sup> . Party controller                                 |
|-------------------------------------|--|
|                                     | Note: The applicable mode will depend on the behaviour of the application invoked on the call. |
| Pre-conditions:                     | The application has a reference to a Multi-party Call object.                                  |
| 1                                   | The application invokes the getCallLegs method   |
| 2                                   | The SCS returns information about the involved call leg objects                                |

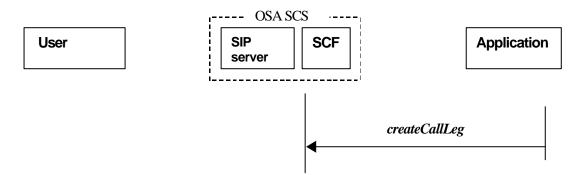
#### Table 5-26: Parameter mapping

| From: callOverloadEncountered | To: SIP               | Remark  |
|-------------------------------|-----------------------|---|
| callSessionID (TpSessionID)   | See "OSA Call and SIP | Specifies the call session ID of the call.      |
|                               | Dialogue Correlation  | No direct mapping to SIP – but a correlation is |
|                               | Tables"               | created.  |
|                               | Table 4-1 to 4-5.     |   |

### 5.3.2 createCallLeg

 $create CallLeg\ (callSessionID\ :\ in\ TpSessionID\ ,\ appCallLeg\ :\ in\ IpAppCallLegRef)\ :\ TpCallLegIdentifier$ 

This method is used to create a new CallLeg object in the SCS.



#### Figure 5-15: Call flow for createCallLeg()

#### Table 5-27: Normal operation

|                 | Proxy, UA, B2BUA or 3 <sup>rd</sup> party controller.<br>(Any, except Redirect). |
|-----------------|--|
| Pre-conditions: | The application has a reference to a Multi-party Call object.                    |
| 1               | The application invokes the <i>createCallLeg</i> method                          |
|                 |  |

#### Table 5-28: Parameter mapping

| From: callOverloadEncountered   | To: SIP   | Remark  |
|---|---|---|
| callSessionID (TpSessionID)   | See "OSA Call and SIP<br>Dialogue Correlation<br>Tables"<br>Table 4-1 to 4-5. | Specifies the call session ID of the call.<br>No direct mapping to SIP – but a correlation is<br>created. |
| appCallLeg (IpAppCallLegRef   | N/A   | Specifies the application interface for call-<br>backs from the call leg created                          |
| Returns:  | See "OSA Call and SIP   | The SCS will create a new call leg object to  |
| TpCallLegIdentifier:<br>- CallLegReference (IpCallLegRef)<br>- CallLegSessionID (TpSessionID) | Dialogue Correlation<br>Tables"<br>Table 4-1 to 4-5.                          | be associated with the existing call object and pass it to the application.                               |
| Note: The correlation to SIP will be crea   | ated when set-up of a connect   | ion associated with the created call leg occurs.  |

# 5.3.3 createAndRouteCallLegReq

createAndRouteCallLegReq (callSessionID : in TpSessionID, eventsRequested : in TpCallEventRequestSet, targetAddress : in TpAddress, originatingAddress : in TpAddress, appInfo : in TpCallAppInfoSet, appLegInterface : in IpAppCallLegRef) : TpCallLegIdentifier

This method is an asynchronous method used to request the creation of a new Call Leg and the set-up of a connection to the indicated address.

27

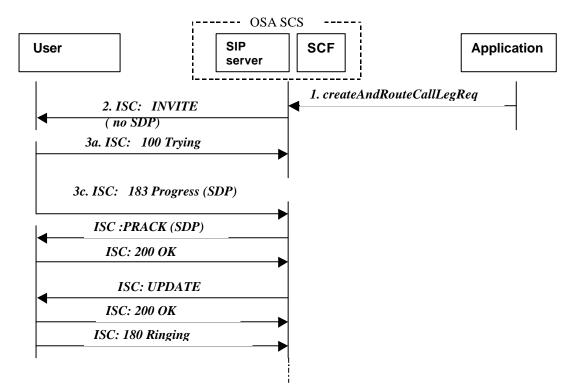


Figure 5-16: Call flow for createAndRouteCallLegReq(), OSA SCS acting as UA Client

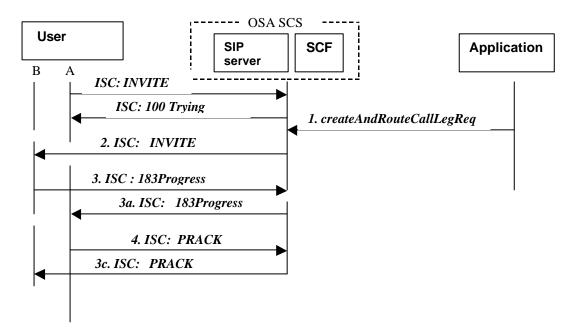


Figure 5-17: Call flow for createAndRouteCallLegReq(), OSA SCS acting as Proxy server

| SIP Serv   | er Mode  | UA (or 3 <sup>rd</sup> party controller, B2BUA).   |
|--|--|--|
| for the OSA SCS:   |  |  |
| Pre-conditions: The application has a reference to a Multi-party Call object.        |  | The application has a reference to a Multi-party Call object.  |
|  |  | The application invokes the <i>createAndRouteCallLegReq</i> method. The SCS creates an call Leg object and instructs the SIP server of the OSA SCS to generates a SIP INVITE message.  |
| 2  |  | The SIP server acting in a UA mode sends the SIP INVITE to the corresponding party.<br>Note: It may happen that the destination address leads to the generation of more than one INVITE<br>being sent by the SIP server (Forking).   |
| 3 The SIP server acting as UA acknowledge the incoming <b>SIP response message</b> . |  | The SIP server acting as UA acknowledge the incoming SIP response message.   |
|  | Assuming tl<br>with "no SD<br>session cor  | tion has no control of the SIP server forking functionality.<br>he UA ("surrogate UAC") of the OSA SCS does not posses any media resource, the INVITE is sent<br>IP". This results in a SIP dialog with no media (e.g. no RTP stream) stream set-up, i.e. a plain<br>htrol dialog created by the application.<br>e handling of media by "UA" within the OSA SCS for application initiated calls is outside the scope<br>isation. |
|  | <ul> <li>See also Annex B for supplementary information and flow examples (B2- B5)<br/>(CreateAndRouteCallLegReq may hereby be viewed as a concatenation the methods createCallLeg,<br/>eventReportReq and routeReq).</li> </ul> |  |

### Table 5-29: Normal operation, case a: UA mode

28

| From: createAndRouteCallLegReq  | To: SIP INVITE  | Remark  |
|---|---|---|
| callSessionID (TpSessionID)   | See "OSA Call and SIP<br>Dialogue Correlation<br>Tables" for Originating UA<br>mode.<br>Table 4-2 to 4-5.               | No direct mapping, merely a correlation is created.   |
| eventsRequested (TpCallEventRequestSet)   | See Table 6-8:<br>TpCallEventRequest  | Start observation in SIP server for occurrence of requested events to be notified to the  |
| Note: A set of TpCallEventRequest<br>targetAddress (TpAddress)  | for mapping to SIP.<br>SIP URL in the TO header<br>and<br>Request-URI<br>See Table 6-2:<br>TpAddress<br>mapping to SIP. | application.  |
| originatingAddress (TpAddress)  | SIP URL in the From<br>header.<br>See Table 6-2:<br>TpAddress<br>mapping to SIP.  | The originating address may e.g. be the<br>application server SIP address<br>(third party call set up) or the SCS server<br>when the the SCS is the endpoint (UAC)<br>which initiates the INVITE.<br>If originatingAddress not present a default<br>value could be provided by the OSA SCS. |
| appInfo (TpCallAppInfoSet)<br>Note: A set of TpCallAppInfo  | See Table 6-4:<br>TpCallAppInfo<br>for mapping to SIP.  |   |
| appLegtInterface (IpAppCallLegRef)  | N/A   | Defines a reference to data type IPCallLeg  |
| Returns:<br>TpCallLegIdentifier:<br>- CallLegReference (IpCallLegRef)<br>- CallLegSessionID (TpSessionID) | See "OSA Call and SIP<br>Dialogue Correlation<br>Tables"<br>Table 4-2 to 4-5.   | A correlation to SIP is created.<br>The SCS will create a new call leg object to<br>be associated with the existing call object and<br>pass it to the application.<br>Note: The correlation to SIP is created when<br>set-up of a connection associated with the<br>created call leg occurs |
| Note: See also Annex B and Annex C.   |   |   |

#### Table 5-30: Parameter mapping, UA mode

| SIP Server Mode   | Proxy.  |  |
|---|---|--|
| for the OSA SCS:  |   |  |
| Pre-conditions:   | The application has a reference to a Multi-party Call object.   |  |
| 1   | The application invokes the <i>createAndRouteCallLegReq</i> method. The SCS creates an call Leg object, and forwards the received SIP INVITE message to the indicated target address.                             |  |
|   | The SIP server forwards the SIP INVITE to the corresponding party.<br>Note: It may happen that the destination address leads to the generation of more than one INVITE<br>being sent by the SIP server (Forking). |  |
| 3   | The SIP server forwards the incoming SIP response message to the SCS.   |  |
| Note: The application has no control of the SIP server forking functionality. |   |  |

#### Table 5-31: Normal operation, case b: Proxy mode

29

#### Table 5-32: Parameter mapping, Proxy mode

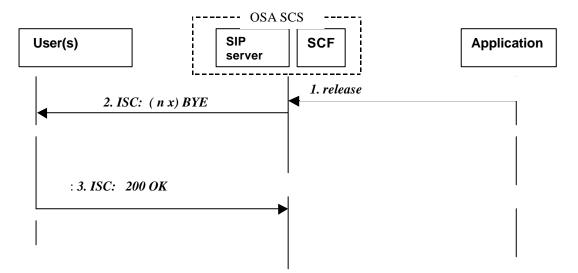
| From: createAndRouteCallLegReq  | To: SIP INVITE  | Remark  |
|---|---|---|
| callSessionID (TpSessionID)   | See "OSA Call and SIP<br>Dialogue Correlation<br>Tables" for Proxy mode.<br>Table 4-1.  | No direct mapping of CallSessionID onto SIP<br>Call-ID to ensure the SIP Call-ID uniqueness,<br>merely a correlation is needed. A SIP call ID<br>must be unique and not be reused for later<br>calls.<br>Acting as a UA (or B2BUA) a new call_ID is<br>created for the new originating SIP leg for<br>which a correlation with callSessionID is<br>created. |
| eventsRequested (TpCallEventRequestSet)                               | See Table 6-8:<br>TpCallEventRequest  | Start observation in SIP server of the OSA SCS for occurrence of requested events to be   |
| Note: A set of TpCallEventRequest                                     | for mapping to SIP  | notified to the application.  |
| targetAddress (TpAddress)   | SIP URL in the<br>Request URI header.<br>See Table 6-2:<br>TpAddress<br>mapping to SIP. | If present, the targetAddress is used for routeing using Request-URI  |
| originatingAddress (TpAddress)  | N/A   | FROM header containf the originator address<br>(caller) of the invitation.<br>This must not be changed.   |
| <b>appInfo</b> (TpCallAppInfoSet)<br>Note: A set of TpCallAppInfo     | See Table 6-4:<br>TpCallAppInfo<br>for mapping to SIP.                                  |   |
| appLegtInterface (IpAppCallLegRef)                                    | N/A   | Defines a reference to data type IPCallLeg  |
| Returns:  | See "OSA Call and SIP   | A correlation to SIP is created.  |
| TpCallLegIdentifier:  | Dialogue Correlation  | The SCS will create a new call leg object to  |
| - CallLegReference (lpCallLegRef)<br>- CallLegSessionID (TpSessionID) | Tables"<br>Table 4-1.   | be associated with the existing call object and   |
|   |   | pass it to the application.<br>Note: The correlation to SIP is created when<br>set-up of a connection associated with the<br>created call leg occurs  |
| Note: See also Annex B and Annex C.                                   |   |   |

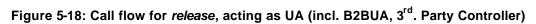
# 5.3.4 release

#### release (callSessionID : in TpSessionID, cause : in TpReleaseCause) : void

This method used to request the release of the call and associated objects.

**Remarks**: If several legs are connected, this method will also release each of the call legs, i.e. the complete call is released. The flow example below indicates the release of a single user (call party), it is however applicable for the release of any user, i.e. BYE is to be sent for each user (SIP dialog) that take part in the call.





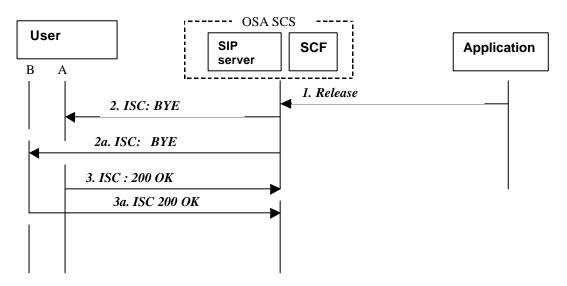


Figure 5-18a: Call flow for release, acting as proxy

| Table 5-33 | 8: Normal | operation, | UA mode |
|------------|-----------|------------|---------|
|------------|-----------|------------|---------|

|                  | ver Mode  | UA (or 3 <sup>rd</sup> party controller, B2BUA).   |
|------------------|-----------|--|
| for the OSA SCS: |           | or (or 5° party controller, b2boA).  |
|                  | 00A 000.  | For call release from application, UA mode of operation is demanded.   |
| Pre-co           | nditions: | Call is in progress.   |
|                  |           | The application has a reference to a Multi-party Call object.  |
| 1                |           | The application invokes the <i>release</i> method. For all legs associated to the call, the SCS will act as if a <i>release()</i> method was received for each present leg(s). |
| 2                |           | If the application has requested some reports at the end of the call (e.g., getInfoReq(), superviseReq()) these reports will be sent to the application                        |
| 3                |           |  |
| Note 1:          |           | rver of the SCS gateway is to be capable to issue the SIP BYE to release the call participant(s) on<br>m the application - and therefore it demands to play the role of a UA.  |
| Note 2:          |           |  |

| SIP Serve        |  | Proxy   |  |
|------------------|--|---|--|
| for the OSA SCS: |  |   |  |
| Pre-cond         | ditions:   | Call is in progress.  |  |
|                  |  | The application has a reference to a Multi-party Call object.   |  |
| 1                |  | The application invokes the <i>release</i> method. For all legs associated to the call, the SCS will act as if a <i>release()</i> method was received for each present leg(s).  |  |
| 2                |  | If the application has requested some reports at the end of the call (e.g., getInfoReq(), superviseReq()) these reports will be sent to the application   |  |
| 3                |  |   |  |
| Note 2:          | request fro<br>number of<br>Release m<br>to an incon | erver of the SCS gateway is to be capable to issue the SIP BYEs to multiple call participants on<br>om the application - and therefore it acts as a transparent B2BUA which remembers the sequence<br>the requests sent by the call participants.<br>ay be sent any time from the application e.g. resulting in creation of a SIP response (e.g. 4xx, 5xx)<br>ning INVITE request or the termination of an establishment session (BYE) or the cancellation of a<br>quest (CANCEL) after the application has issued an INVITE request. |  |

#### Table 5-33a: Normal operation, proxy mode

31

| Table | 5-34: | Parameter | mapping |
|-------|-------|-----------|---------|
|       |       |           |         |

| From: release  | To: SIP BYE, 4xx, 5xx,<br>Cancel (if any pending<br>INVITE requests from<br>application) | Remark  |
|--|--|---|
| callSessionID (TpSessionID)  | See "OSA Call and SIP<br>Dialogue Correlation<br>Tables"<br>Table 4-2 to 4-5.            | No direct mapping, merely a correlation is created. |
| <b>cause</b> (TpReleaseCause) :  | See table 6-17:<br><b>TpReleaseCause</b> for<br>mapping to SIP response<br>codes         | See also note below                                 |
| <ul> <li>Note: The release() method may be sent any time from the application e.g. resulting in</li> <li>a) creation of a SIP response (e.g. 4xx, 5xx) to an incoming INVITE request or</li> <li>b) the termination of an established session (BYE) or</li> <li>c) the cancellation of pending requests (CANCEL) when the application has issued an INVITE request.</li> </ul> |  |   |

## 5.3.5 deassignCall

#### deassignCall (callSessionID : in TpSessionID) : void

This method is used to request that the relationship between the application and the call and associated objects be deassigned. It leaves the call in progress, however, it purges the specified call object so that the application has no further control of call processing. If a call is de-assigned that has event reports or call information reports requested, then these reports will be disabled and any related information discarded.

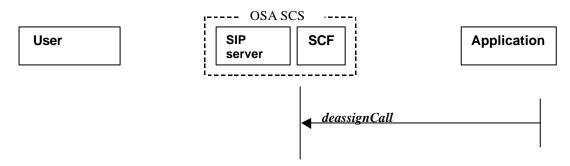


Figure 5-19: Call flow for deassignCall()

#### Table 5-35: Normal operation

| SIP Server Mode<br>for the OSA SCS: | Proxy, UA, B2BUA or 3 <sup>rd</sup> party controller, Redirect   |  |
|-------------------------------------|--|--|
| Pre-conditions:                     | A relationship between the application and the call including associated objects exists.   |  |
| 1                                   | The application invokes the <i>deassignCall</i> method   |  |
| 2                                   | The SCS terminates the relationship between the application and the call and its associated objects and notifies the SIP server of the OSA SCS.                                      |  |
| 3                                   | The SIP server of the OSA SCS is to continue call processing autonomously, i.e. without any control from the application. Any possible interrupted call processing is to be resumed. |  |
|                                     | lote: If the application was the only one to control the session, the SIP server of the OSA SCS may remove itself from the route-request.  |  |

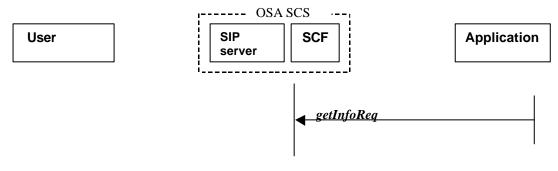
#### Table 5-36: Parameter mapping

| From: release               | To: SIP   | Remark  |
|-----------------------------|---|---|
| callSessionID (TpSessionID) | See "OSA Call and SIP<br>Dialogue Correlation<br>Tables"<br>Table 4-1 to 4-5. | No direct mapping, merely a correlation is created. |

# 5.3.6 getInfoReq

#### getInfoReq (callSessionID : in TpSessionID, callInfoRequested : in TpCallInfoType) : void

This method is an asynchronous method that requests information associated with the call to be provided at the appropriate time (for example, to calculate charging).



#### Figure 5-20: Call flow for getInfoReq()

#### Table 5-37: Normal operation

| SIP Server Mode<br>for the OSA SCS:  | Proxy, UA, B2BUA or 3 <sup>rd</sup> party controller<br>(Any, except Redirect mode)   |  |
|--|---|--|
| Pre-conditions:  | A relationship between the application and the call including associated objects exists.<br>The <i>getInfoReq</i> method must be invoked before the call is routed to a target address. |  |
| 1  | The application invokes the <i>getInfoReq</i> method. The SCS monitors the call to be capable to collect the requested information.   |  |
| 2  | The OSA SCS will later on send the corresponding <b>getInfoRes()</b> or <b>getInfoErr()</b> based on the messages received from the SIP server of the OSA SCS.                          |  |
| 3  |   |  |
| Note: The getInfo<br>associated  | Req() method is not related to SIP signalling, it is sent by the application to request information to the call.  |  |
| Restriction: The getInfoReq method is only applicable on call level for a plain user initiated call between a caller and a callee, where a report is demanded when the destination leg or party (callee) terminates or when the call ends (For application initiated calls and multiparty calls the method should instead be applied on a per destination leg (per callee)). |   |  |

| From: getInfoReq   | To: SIP   | Remark  |
|--|---|---|
| callSessionID (TpSessionID)  | See "OSA Call and SIP<br>Dialogue Correlation<br>Tables"<br>Table 4-1 to 4-5. | No direct mapping, merely a correlation is created. |
| callInfoRequested (TpCallInfoType) :   | See table 6-10:<br>TpCallInfoType mapping<br>to SIP                           |   |
| <ul> <li>Note: There is no direct mapping to SIP. The getInfoReq() method results in supervision of the following SIP events via the SIP server of the OSA SCS:</li> <li>a) receipt of a SIP response ("answer" 200 OK/ACK) to an incoming INVITE request or</li> <li>b) the termination of an establishment dialog session (BYE)</li> </ul> |   |   |

#### Table 5-38: Parameter mapping

# 5.3.7 superviseReq

# superviseReq (callSessionID : in TpSessionID, time : in TpDuration, treatment : in TpCallSuperviseTreatment) : void

This method is called by the application to supervise a call.

The application can set a granted connection time for this call. If an application calls this method before it routes a call the time measurement will start as soon as the call is confirmed (answered) by the called party.

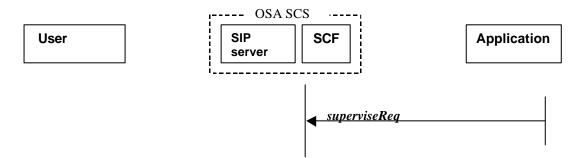


Figure 5-21: Call flow for superviseReq()

#### Table 5-39: Normal operation

| SIP Server Mode<br>for the OSA SCS: | Proxy, UA, B2BUA or 3 <sup>rd</sup> party controller<br>(Any, except Redirect mode).<br>However, if treatment (TpCallSuperviseTreatment) implies call release, then a UA mode of<br>operation is demanded (UA, B2BUA, 3 <sup>rd</sup> party controller). For this treatment, if the SCS is<br>acting as a proxy, the only SIP message the SCS can generate after receiving<br>superviseRes() in the call leg is BYE. |
|-------------------------------------|--|
| Pre-conditions:                     | A relationship between the application and the call including associated objects exists.<br>The <i>superviseReq</i> method must be invoked before the call is confirmed, i.e. before<br>answered.  |
| 1                                   | The application invokes the <i>superviseReq</i> method. The SCS monitors the call to be capable to collect the requested information.  |
| 2                                   | The OSA SCS will later on send the corresponding <i>superviseRes()</i> or <i>superviseErr()</i> based on the messages received from the SIP server of the OSA SCS.   |
|                                     | erver of the OSA SCS should use the messages received by the SIP server during the call session in<br>nt the corresponding <i>superviseRes()</i> or <i>s uperviseErr()</i> method.   |

| From: getInfoReq   | To: SIP  | Remark  |
|--|--|---|
| callSessionID (TpSessionID)  | See "OSA Call and SIP<br>Dialogue Correlation<br>Tables".<br>Table 4-1 to 4-5. | No direct mapping – a correlation .   |
| time (TpDuration)  | ACK (confirmation of<br>"answer" SIP 200 OK)                                   | No direct mapping , but specified call<br>supervision timer is to start upon the<br>confirmation of answer event.   |
| treatment (TpCallSuperviseTreatment) :   | N/A<br>See Note:   | No direct mapping.<br>Defines the treatment of the call by the call<br>control service when the call supervision timer<br>expires, e.g. release call (BYE) and /or send<br>warning tone to calling party. |
| Note: There is no direct mapping to SIP. However, the expiry of the call supervision timer during the active call initiates the action as specified in TpCallSuperviseTreatment. |  |   |

#### Table 5-40: Parameter mapping

# 5.3.8 setAdviceOfCharge

# setAdviceOfCharge (callSessionID : in TpSessionID, aOCInfo : in TpAoCInfo, tariffSwitch : in TpDuration) : void

This method allows the application to determine the charging information that will be send to the end-users terminal.

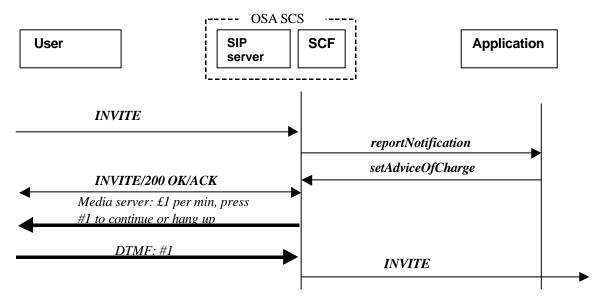


Figure 5-22: Call flow for setAdviceOfCharge()

#### Table 5-41: Normal operation

| SIP Server Mode<br>for the OSA SCS: | UA mode  |
|-------------------------------------|--|
|                                     | The generation of a SIP message on request from the application demands the SIP server of the OSA to operate in a UA mode (e.g. UAC, B2BUA, 3 <sup>rd</sup> party controller).                         |
|                                     | The SCS's behaviour on receiving setAdviceOfCharge is not standardized, the diagram above is just shown as an example on how this can be done.   |
| Pre-conditions:                     | A relationship between the application and the call including associated objects exists.<br>The <i>setAdviseOfCharge</i> method must be invoked before the call is confirmed, i.e. before<br>answered. |
| 1                                   | The application invokes the <b>setAdviceOfCharge</b> method. The SCS enables the call to be capable to send the requested information to the end-user.   |
| 2                                   |  |
| Note: How the SI                    | P server of the OSA SCS sent the information to the calling party is not standardized in this release.   |

#### Table 5-42: Parameter mapping

| From: setAdviceOfCharge   | To: SIP  | Remark   |
|---|--|--|
| callSessionID (TpSessionID)   | See "OSA Call and SIP<br>Dialogue Correlation<br>Tables".<br>Table 4-2 to 4-5. | No direct mapping – a correlation .              |
| aOCInfo (TpAoCInfo):<br>- ChargeOrder ( <b>TpAoCOrder</b> )<br>- Currency ( <b>TpString</b> ) | See Table 6-19<br>TpAoCInfo<br>mapping to SIP.                                 |  |
|   |  | Currency unit according to ISO-<br>4217:1995 [8] |
| tariffSwitch (TpDuration)   | N/A  |  |

# 5.3.9 SetChargePlan

#### setChargePlan (callSessionID : in TpSessionID, callChargePlan : in TpCallChargePlan) : void

This is a method that allows the application to set an operator specific charge plan for the call enabling to include charging information in network generated CDR.

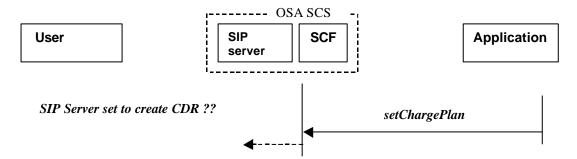


Figure 5-23: Call flow for setChargePlan()

| SIP Server Mode  | Any mode.   |
|------------------|---|
| for the OSA SCS: |   |
|                  | For details on application server handling IMS charging, see 3GPP TS 23.218 [6].          |
| Pre-conditions:  | A relationship between the application and the call including associated objects exists.  |
|                  | The setChargePlan method may have to be invoked before the call is confirmed, i.e. before |

#### Table 5-43: Normal operation

36

charged according to defined plan . The SIP server of the OSA SCS should invoke the requested charge plan. Information relevant to application Note: and SCS not to SIP signalling.

The application invokes the setChargePlan method. The SCS enables the call to be capable to be

#### Table 5-44: Parameter mapping

| From: setChargePlan               | To: SIP  | Remark  |
|-----------------------------------|--|---|
| callSessionID (TpSessionID)       | See "OSA Call and SIP<br>Dialogue Correlation<br>Tables".<br>Table 4-1 to 4-5. | No direct mapping – a correlation.                            |
| callChargePlan (TpCallChargePlan) | N/A  | Information relevant to application and SCS not to signalling |

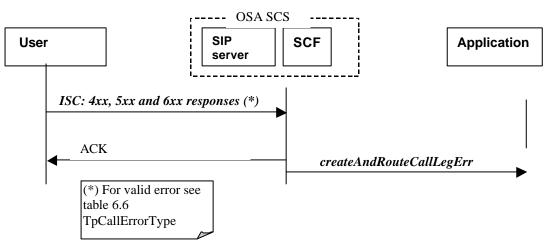
#### 5.4 Multi-Party Call Application Interface

#### createAndRouteCallLegErr 5.4.1

answered .

#### createAndRouteCallLegErr (callSessionID : in TpSessionID, callLegReference : in TpCallLegIdentifier, errorIndication : in TpCallError) : void

This method is an asynchronous method which indicates that the request to route the call to the destination party was unsuccessful - the call could not be routed to the destination party (for example, parameters were incorrect, invalid address, the request was refused, etc).



#### Figure 5-24: Call flow for createAndRouteCallLegErr()

#### Table 5-45: Normal operation

37

|                  | Proxy, UA, B2BUA or 3 <sup>rd</sup> party controller<br>(Any, except Redirect mode.)                                    |
|------------------|---|
| Pre-conditions:  | Application has sent createAndRouteCallLegReq(), a request to route the call to the                                     |
|                  | destination party.  |
| 1                | The request is refused e.g. the SIP server in the core network detects an error and notifies the SIP server of the SCS. |
| 2                | The SCS invokes the <i>createAndRouteCallLegErr</i> method  |
| Note: The SIP se | rver of the OSA SCS should detect the denial.   |

#### Table 5-46: Parameter mapping

| To: createAndRouteCallLegErr           | From: SIP  | Remark                              |
|--|--|-------------------------------------|
| callSessionID (TpSessionID)            | See "OSA Call and SIP<br>Dialogue Correlation<br>Tables".<br>Table 4-1 to 4-5. | No direct mapping – a correlation . |
| callLegReference (TpCallLegIdentifier) | See "OSA Call and SIP<br>Dialogue Correlation<br>Tables".<br>Table 4-1 to 4-5. |                                     |
| errorIndication (TpCallError)          | See table 6-5:<br><b>TpCallError</b><br>mapping from SIP                       |                                     |

#### 5.4.2 callEnded

#### callEnded (callSessionID : in TpSessionID, report : in TpCallEndedReport) : void

This method is invoked when the call has terminated in the network. Furthermore, the operation contains an indication on the reason why the call has been ended. The method will always be invoked when the call is ended.

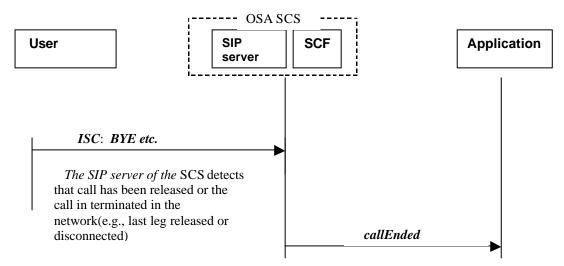


Figure 5-25: Call flow for callEnded()

| Table | 5-47: | Normal | operation |
|-------|-------|--------|-----------|
|-------|-------|--------|-----------|

| SIP Server Mode<br>for the OSA SCS: | Proxy, UA, B2BUA or 3 <sup>rd</sup> party controller, Redirect.<br>(Any)   |  |
|-------------------------------------|--|--|
| Pre-conditions:                     | There is an application monitoring the call in some way.   |  |
| 1                                   | The SCS detects that there is no leg connected to the call or the call has been released.<br>The SCS invokes the <i>callEnded</i> method.  |  |
|                                     |  |  |
|                                     | <i>ded()</i> method is sent to the application when the last leg has released or the call itself was released has answered the call. This method does not require any SIP mapping. It reflects the call state in |  |

#### Table 5-48: Parameter mapping

| To: callEnded                       | From: SIP: BYE, 3xx,<br>4xx, 5xx, 6xx   | Remark                             |
|-------------------------------------|---|------------------------------------|
| callSessionID (TpSessionID)         | See "OSA Call and SIP<br>Dialogue Correlation<br>Tables"<br>Table 4-1 to 4-5. | No direct mapping – a correlation. |
| report (TpCallEndedReport) :        | -   |                                    |
| - CallLegSessionID<br>(TpSessionID) | See "OSA Call and SIP<br>Dialogue Correlation<br>Tables"<br>Table 4-1 to 4-5. |                                    |
| <b>- Cause</b> (TpReleaseCause)     | See table 6-18:<br><b>TpReleaseCause</b><br>for the mapping from SIP          |                                    |

## 5.4.3 getInfoRes

#### getInfoRes (callSessionID : in TpSessionID, callInfoReport : in TpCallInfoReport) : void

This is an asynchronous method that reports all the necessary information requested by the application, for example to calculate charging.

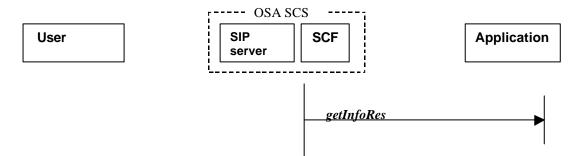


Figure 5-26: Call flow for getInfoRes()

#### Table 5-49: Normal operation

|   | (Proxy, UA, B2BUA or 3 <sup>rd</sup> party controller)<br>(Any, except Redirect mode)           |
|---|---|
|   | Call is in progress. The application has requested information associated with a call via the   |
|   | getInfo <b>Req</b> method   |
| 1 | The OSA SCS detects that the call is terminated. The SCS invokes the <b>getInfoRes()</b> method |

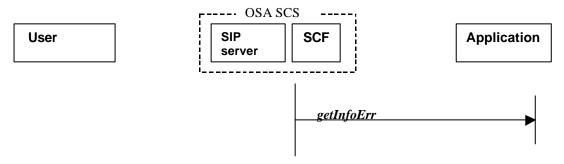
| To: getInfoRes  | From: SIP: BYE, 3xx,<br>4xx, 5xx, 6xx  | Remark  |
|---|--|---|
| callSessionID (TpSessionID)                           | See "OSA Call and SIP<br>Dialogue Correlation<br>Tables".<br>Table 4-1 to 4-5. | No direct mapping – a correlation.  |
| callInfoReport (TpCallInfoReport):                    | -  |   |
| - CallInfoType (TpCallInfoType)                       | See Table 6-10:<br><b>TpCallInfoType</b>                                       | Defines the type of call information requested<br>and reported  |
| - CallInitiationStartTime<br>(TpDateAndTime)          | N/A  | The time when the SIP server of the OSA SCS sent the SIP INVITE message.  |
| - CallConnectedToResourceTime<br>(TpDateAndTime)      | N/A  |   |
| - CallConnectedToDestinationTime<br>(TpTpDateAndTime) | N/A  | The moment the party received the ACK message for the INVITE. This information may be provided by the OSA SCS.                                |
| - CallEndTime (TpDateAndTime)                         | N/A  | Moment when SIP BYE message is sent to<br>participant or received from the participant<br>This information may be provided by the OSA<br>SCS. |
| - Cause (TpReleaseCause)                              | See Table 6-18<br>TpReleasecause for the<br>mapping from SIP                   |   |

#### Table 5-50: Parameter mapping

## 5.4.4 getInfoErr

#### getInfoErr (callSessionID : in TpSessionID, errorIndication : in TpCallError) : void

This method is an asynchronous method that reports that the original request was erroneous, or resulted in an error condition.



### Figure 5-27: Call flow for getInfoErr()

#### Table 5-51: Normal operation

|                  | Proxy, UA, B2BUA or 3 <sup>rd</sup> party controller.   |
|------------------|---|
| for the OSA SCS: | (Any, except Redirect)  |
| Pre-conditions:  | Call is in progress. The application has requested information associated with a call via the   |
|                  | getInfoReq method   |
| 1                | The original request getInfoReq is erroneous or cannot be accepted due to e.g. call terminates  |
|                  | abnormally.   |
| 2                | The SCS identifies the correct applications that requested the call information and invokes the |
|                  | <i>getInfoErr</i> method.   |

| To: getInfoErr                | From: SIP 4xx  | Remark                             |
|-------------------------------|--|------------------------------------|
| callSessionID (TpSessionID)   | See "OSA Call and SIP<br>Dialogue Correlation<br>Tables".<br>Table 4-1 to 4-5. | No direct mapping – a correlation. |
| errorIndication (TpCallError) | See Table 6-5:<br><b>TpCallError mapping</b><br>table from SIP.                |                                    |

Table 5-52: Parameter mapping

## 5.4.5 superviseErr

#### $supervise Err \ (call Session ID: in \ Tp Session ID, error Indication: in \ Tp Call Error): void$

This is an asynchronous method that reports a call supervision error to the application.

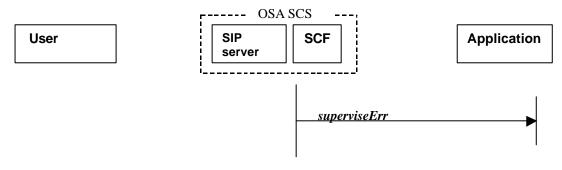


Figure 5-28: Call flow for superviseErr()

#### Table 5-53: Normal operation

| SIP Server Mode  | Proxy, UA, B2BUA or 3 <sup>rd</sup> party controller  |
|------------------|---|
| for the OSA SCS: | (Any, except Redirect mode).  |
|                  | However, if treatment (TpCallSuperviseTreatment) implies call release, then UA mode of operation is demanded. For this treatment, if the SCS is acting as a proxy, the only SIP message the SCS can generate after sending superviseErr() in the call leg is BYE. |
| Pre-conditions:  | Call is in progress. The application has requested information associated with a call via the<br>superviseReq method.   |
| 1                | The SCS detects an error that can affect call supervision, e.g. call routing error.   |
| 2                | The SCS identifies the correct applications that requested the call information and invokes the<br><i>superviseErr</i> method.  |

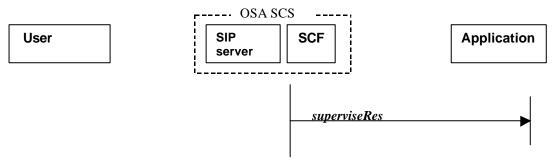
#### Table 5-54: Parameter mapping

| To: createAndRouteCallLegErr  | From: SIP 4xx  | Remark                              |
|-------------------------------|--|-------------------------------------|
| callSessionID (TpSessionID)   | See "OSA Call and SIP<br>Dialogue Correlation<br>Tables".<br>Table 4-1 to 4-5. | No direct mapping – a correlation . |
| errorIndication (TpCallError) | See Table 6-5:<br>TpCallError<br>mapping from SIP                              |                                     |

## 5.4.6 superviseRes

# superviseRes (callSessionID : in TpSessionID, report : in TpCallSuperviseReport, usedTime : in TpDuration) : void

*This is* an asynchronous method that reports a call supervision event to the application.



#### Figure 5-29: Call flow for superviseRes()

#### Table 5-55: Normal operation

| SIP Server Mode for the OSA SCS: | Proxy, UA, B2BUA or 3 <sup>rd</sup> party controller<br>(Any, except Redirect mode).  |
|----------------------------------|---|
|                                  | However, if treatment (TpCallSuperviseTreatment) implies call release, then UA mode of operation is demanded. For this treatment, if the SCS is acting as a proxy, the only SIP message the SCS can generate after sending superviseErr() in the call leg is BYE. |
| Pre-conditions:                  | Call is in progress. The application has requested information associated with a call via the <i>superviseReq</i> method. The specified call supervision timer expires.   |
| 1                                | The OSA SCS detects that the supervision time is expired and acts according to the requested treatment (e.g. release call sending BYE) in <i>superviseReq</i> The OSA SCS identifies the correct application and invokes the <i>superviseRes</i> method.          |

#### Table 5-56: Parameter mapping

| To: superviseRes               | From: SIP  | Remark  |
|--------------------------------|--|---|
| callSessionID (TpSessionID)    | See "OSA Call and SIP<br>Dialogue Correlation<br>Tables".<br>Table 4-1 to 4-5. | No direct mapping – a correlation .   |
| report (TpCallSuperviseReport) | N/A  | Defines the response(s) from the call control<br>service for calls that have been supervised,<br>(e.g. timeout, call-ended, tone-applied, UI-<br>finished). |
| usedTime (TpDuration)          | N/A  | No direct mapping to SIP:   |

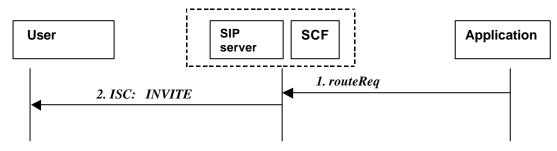
## 5.5 CallLeg Service Interface

The call leg interface class represents the logical call leg associating a call with an address. The leg represents the signalling relationship between the call and an address.

## 5.5.1 routeReq

routeReq (callLegSessionID : in TpSessionID, targetAddess : in TpAddress, originatingAddress : in TpAddress, appInfo : in TpCallAppInfoSet, connectionProperties : in TpCallLegConnectionProperties) : void

This method is an asynchronous method used to request routing of the call leg to the remote party indicated by the target address.





### 5.5.1.1 Case 1 UA mode operation

### Table 5-57: Normal operation, UA operation mode

| SIP Server Mode<br>for the OSA SCS:  |   |  |
|--|---|--|
|  | server of the OSA to operate in a UA mode (e.g. UAC, B2BUA, 3 <sup>rd</sup> party controller).  |  |
| Pre-conditions:  | A relationship between the application and the call including associated objects exists.<br>For the routeReq() method, the SCS does not create any new call or call leg objects since<br>the method is called on the existing Terminating Call Leg object |  |
| 1  | The application invokes the <i>routeReq</i> method. The SCS enables the call to be set-up by issuing an invitation (INVITE) for the end-user to be called.  |  |
| 2  |   |  |
| Note 1: The route  | Req method is applicable only for the terminating leg in the MPCC call leg STD.   |  |
|  | erver of the OSA SCS should sent the INVITE for request thee routing to remote party.   |  |
| Forking is not supported by the OSA API.   |   |  |
| The call flow for this method is the equivalent to the createCallAndRouteReq() method. |   |  |
|  | ion in B2BUA mode the flow is similar to UA mode, but behaviour reflects a specialisation of a proxy nprising the split of the SIP dialogue between the end-users into two dialogues – one for each call  |  |
| party  |   |  |
|  | he application to gain full session control.  |  |
| Note 3: See also A   | Annex B and the flow examples B2-B5.  |  |

| From: routeReq                     | To: SIP INVITE                 | Remark                               |
|------------------------------------|--------------------------------|--------------------------------------|
| callLegSessionID (TpSessionID)     | See "OSA Call and SIP Dialogue | No direct mapping – a correlation is |
|                                    | Correlation Tables".           | created.                             |
|                                    | Table 4-2 to 4-5.              |                                      |
| targetAddress (TpAddress)          | Request-URI                    |                                      |
|                                    | See Table 6-2:                 |                                      |
|                                    | TpAddress                      |                                      |
|                                    | mapping to SIP.                |                                      |
| originatingAddress (TpAddress)     | FROM header:                   |                                      |
|                                    | SIP URL                        |                                      |
|                                    | See Table 6-2:                 |                                      |
|                                    | TpAddress                      |                                      |
|                                    | mapping to SIP.                |                                      |
| appInfo (TpCallAppInfoSet)         | See Table 6-4:                 |                                      |
|                                    | TpCallAppInfo                  |                                      |
|                                    | mapping to SIP.                |                                      |
| ConnectionProperties               | See Table 6-12                 |                                      |
| (TpCallLegConnectionProperties):   | TpCallLegConnectionProperties  |                                      |
|                                    | mapping to SIP.                |                                      |
| Note: See also Annex B and Annex C | • • • • •                      |                                      |

#### Table 5-58: Parameter mapping, UA mode operation

#### 5.5.1.2 Case 2 Proxy mode operation

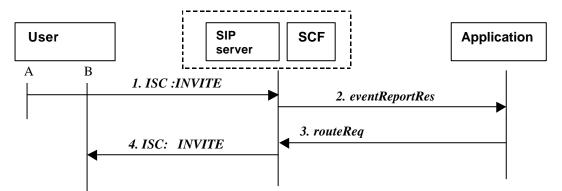


Figure 5-31: Call flow for routeReq(), Proxy mode

| Table 5-59: Normal operation, Proxy operation mode | Table 5-59: | Normal | operation, | Proxy o | peration mode |
|--|-------------|--------|------------|---------|---------------|
|--|-------------|--------|------------|---------|---------------|

| SIP Server Mode<br>for the OSA SCS:   | Proxy mode |
|---|------------|
| The routeReq is used to forward a call (SIP message (INVITE)) on request from the application: The SIP server of the OSA SCS operates in proxy mode.  |            |
| Pre-conditions: A relationship between the application and the call including associated objects exists.<br>For the routeReq() method, the SCS does not create any new call or call leg objects sinc<br>the method is called on the terminating call leg object   |            |
| 1 The application invokes the <i>routeReq</i> method. The SCS enables the call to be set-up by prox the invitation (INVITE) for the end-user to be called.  |            |
| Note: The routeReq method is applicable only for the terminating leg in the MPCC call leg STD.<br>The SIP server of the OSA SCS should forward sent the INVITE for request the routing to remote party.<br>Forking is not supported by the OSA API.<br>The call flow for this method is equivalent to createCallAndRouteReq() method. |            |

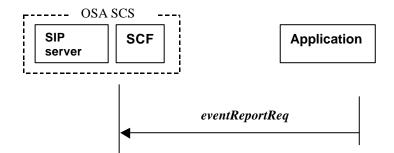
#### Table 5-60: Parameter mapping, Proxy mode operation

| From: routeReq   | To: SIP INVITE   | Remark  |
|--|--|---|
| callLegSessionID (TpSessionID)                           | See "OSA Call and SIP Dialogue<br>Correlation Tables".<br>Table 4-2.                               | No direct mapping – a correlation is created .  |
| targetAddress (TpAddress)                                | Request-URI Header or P-Called-<br>Party-ID [19]<br>See Table 6-2:<br>TpAddress<br>mapping to SIP. | When the SCS receives an INVITE (flow 1<br>in figure 5-31), if the P-Called-Party-ID<br>header is present, then uses this header to<br>identify the target address in the outgoing<br>INVITE (flow 4 in figure 5-31). If not, then<br>uses the Request-URI instead. |
| originatingAddress (TpAddress)                           | N/A  | FROM header: not to be changed  |
| appInfo (TpCallAppInfoSet)                               | See Table 6-4:<br><b>TpCallAppInfo</b><br>mapping to SIP   |   |
| ConnectionProperties<br>(TpCallLegConnectionProperties): | See Table 6-12:<br>TpCallLegConnectionProperties   |   |

#### 5.5.2 eventReportReq

 $eventReportReq\ (callLegSessionID: in\ TpSessionID, eventsRequested: in\ TpCallEventRequestSet): void$ 

This method is an asynchronous method used to set, clear or change criteria for the events that the Call Leg object will observe.



### Figure 5-32: Call flow for eventReportReq()

#### Table 5-61: Normal operation

| SIP Server Mode<br>for the OSA SCS: | Proxy, UA, B2BUA or 3 <sup>rd</sup> party controller.<br>(Any mode, except Redirection.)   |
|-------------------------------------|--|
| Pre-conditions:                     | A relationship between the application and the call including associated leg objects exists.<br>The <i>eventReportReq</i> method must be invoked before call set-up (e.g. <i>routeReq</i> method) if to<br>monitor events reporting the results of the call set-up request (invitation). |
| 1                                   | The application invokes the <b>eventReportReq</b> method. The OSA SCS enables the call to be monitored for subsequent events to be reported.   |
| 2                                   | The SCS monitors the call and will later on send the corresponding <b>eventReportRes()</b> or <b>eventReportErr()</b> based on the messages received for the controlling entity, i.e. the SIP server of the OSA SCS.   |
| Note: The event                     | ReportReq method is applicable for any leg created leg being part of the MPCC call leg STD.  |

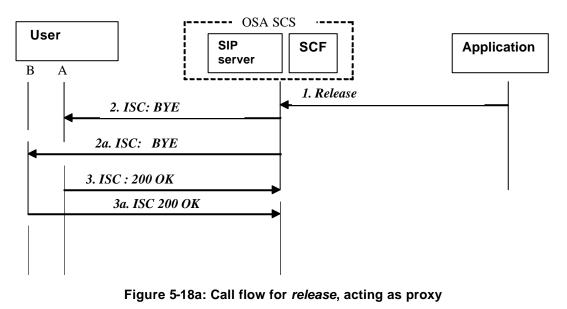
### Table 5-62: Parameter mapping

| From: eventReportReq | From: SIP  | Remark                            |
|----------------------|--|-----------------------------------|
|                      | See "OSA Call and SIP<br>Dialogue Correlation<br>Tables".<br>Table 4-1 to 4-5. | A correlation - no direct mapping |
|                      | See Table 6-8:<br><b>TpCallEventRequest</b><br>mapping from SIP.               |                                   |

## 5.5.3 release

### $release\ (callLegSessionID\ :\ in\ TpSessionID\ ,\ cause\ :\ in\ TpReleaseCause)\ :\ void$

This method is used to request the release of a single call leg.



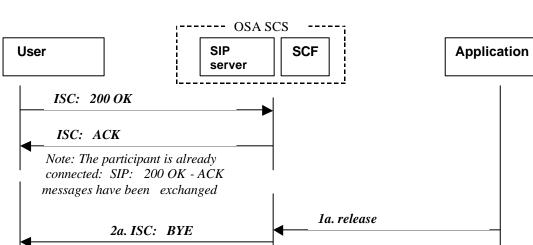
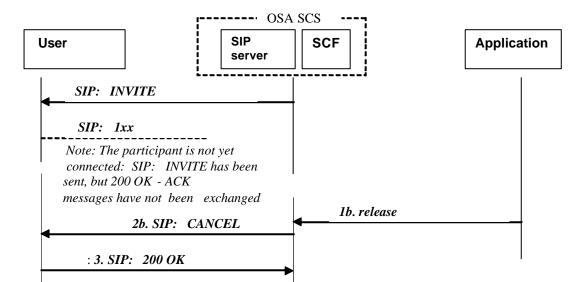


Figure 5-33: Scenario a: Call flow for release(), participant connected, UA mode

: 3. ISC: 200 OK



# Figure 5-34: Scenario b: Call Flow for *release(),* pending call attempt toward participant, UA mode

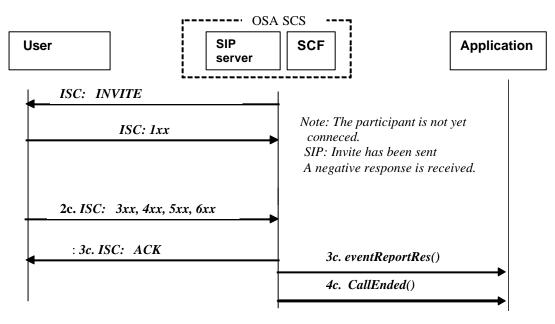


Figure 5-35: Scenario c: Call flow for *release(),* call (invite) to participant not accepted

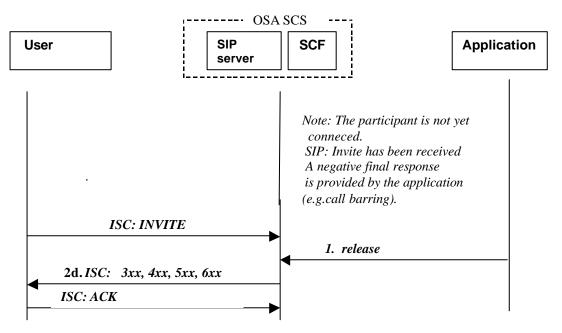


Figure 5-36: Scenario d: Call flow for *release()*, call (invite) from participant not accepted

| Table 5-63: Normal op | peration |
|-----------------------|----------|
|-----------------------|----------|

| SIP Server Mode  | Proxy and UA mode  |  |
|--|--|--|
| for the OSA SCS:   |  |  |
|  | The generation of a SIP message (BYE) on request from the application to release   |  |
|  | participants in the call demands the SIP server of the OSA to operate in a proxy or UA mode (e.g. UAC, B2BUA, 3 <sup>rd</sup> party controller).                             |  |
| Pre-conditions:  | Call is in progress  |  |
| 1  | The application or the SCS invokes the <i>release</i> method. The SCS generates the SIP message to release the requested parties (call leg) from the call                    |  |
| 2a   | Scenario 2a: SIP BYE is sent. The SIP server sends the BYE Message to ward the participant<br>connected to the call.   |  |
| 2b   | Scenario 2b: SIP CANCEL is sent to terminate a pending leg. The SIP server sends the CANCEL message toward the participants associated to the call but not connected yet.    |  |
|  | Note: CANCEL secures in case of SIP forking that all with the OSA leg possible associated  |  |
|  | pending SIP legs will be released. CANCEL cannot be sent when SCS is acting as a proxy.  |  |
| 2c   | Scenario 2c: The invitation to a participant is not accepted. The application sends a Release to terminate its leg.  |  |
|  | Note: It could also send a <i>continueProcessing()</i> or <i>deassign()</i> to terminate it logical call leg object representing the connection (SIP leg) in the network. !! |  |
| 2d   |  |  |
| Note: For scenario 2c the application could instead of release() send a <i>continueProcessing()</i> or <i>deassign()</i> to terminate it logical call leg object representing the connection (SIP leg) in the network. !! When operating in B2BUA mode the decision whether a release from one participant will cause the release of any other participant can be controlled by the application. |  |  |

#### Table 5-64: Parameter mapping

| From: release  | <b>To: SIP</b> BYE, 4xx, 5xx,<br>Cancel (if any pending<br>INVITE requests from<br>application) | Remark  |
|--|---|---|
| callLegSessionID (TpSessionII  | D) See "OSA Call and SIP<br>Dialogue Correlation<br>Tables".<br>Table 4-2 to 4-5.               | A correlation - no direct mapping                                     |
| <b>cause</b> (TpReleaseCause)  | See table 6-17:<br><b>TpReleaseCause</b> for<br>mapping to SIP                                  | See table for <b>TpReleaseCause</b> for mapping to SIP response codes |
| <ul> <li>Note: The release() method may be sent any time from the application e.g. resulting in</li> <li>a) the termination of an establishment session (BYE) or</li> <li>b) the cancellation of a pending request (CANCEL) after the application has issued an INVITE request.</li> <li>c) the termination of an unsuccesful call attempt (e.g. meeting busy, not reachable etc.) or</li> <li>d) creation of a SIP response (e.g. 4xx, 5xx) to an incoming INVITE request.</li> </ul> |   |   |

## 5.5.4 getInfoReq

#### getInfoReq (callLegSessionID : in TpSessionID, callLegInfoRequested : in TpCallLegInfoType) : void

This method is an asynchronous method that requests information associated with the call to be provided at the appropriate time (for example, to calculate charging).

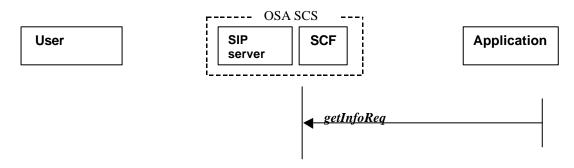


Figure 5-37: Call flow for getInfoReq()

#### Table 5-65: Normal operation

|   |  | Proxy, UA, B2BUA or 3 <sup>rd</sup> party controller.<br>(Any, except Redirect mode.)  |  |
|---|--|--|--|
| Pre-conditions: A relationship between the application and the call including associated call leg objective exists. |  | A relationship between the application and the call including associated call leg objects exists.  |  |
|   |  | The <i>getInfoReq</i> method must be invoked on a call leg before the call leg is routed to a target address.  |  |
| 1   |  | The application invokes the <i>getInfoReq</i> method. The SCS monitors the call leg to be capable to collect the requested information.                                    |  |
| 2   |  | The OSA SCS will later on send the corresponding <b>getInfoRes()</b> or <b>getInfoErr()</b> based on the messages received from the SIP server of the OSA SCS.             |  |
| 3   |  |  |  |
| Note 1:   | associated   | tInfoReq() method is not related to SIP signalling, it is sent by the application to request information ated to the call. Indeed the method does not involve SIP mapping. |  |
| Note 2:   | ote 2: The OSA SCS should use the messages received by the SIP server during the call session in order to sent th corresponding getInfoRes() or getInfoErr() method. |  |  |

| From: getInfoReq   | To: SIP  | Remark   |
|--|--|--|
| callLegSessionID (TpSessionID)   | See "OSA Call and SIP<br>Dialogue Correlation<br>Tables".<br>Table 4-1 to 4-5. | No direct mapping – a correlation.                               |
| callLegInfoRequested (TpCallLegInfoType)   | See table 6-11:  |  |
| :  | TpCallLegInfoType  |  |
| Note: There is no direct mapping to SIP. T<br>a) receipt of a SIP response (200 OF<br>b) the termination of an establishme | <td>ults in supervision of the following SIP events:<br/>E request or</td>     | ults in supervision of the following SIP events:<br>E request or |

#### Table 5-66: Parameter mapping

## 5.5.5 getCall

#### $getCall\ (callLegSessionID\ :\ in\ TpSessionID)\ :\ TpMultiPartyCallIdentifier$

This method used to retrieve the reference of the Call object associated with the Call leg object.

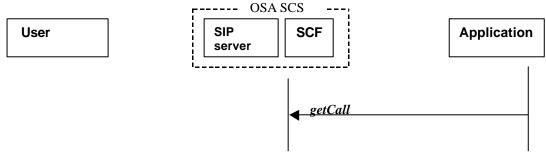


Figure 5-38: Call flow for getCall()

#### Table 5-67: Normal operation

|   | Proxy, UA, B2BUA or 3 <sup>rd</sup> party controller, Redirect.  |
|---|--|
| for the OSA SCS:  | (Any)  |
| Pre-conditions: A relationship between the application and the call including associated call leg object(s) |  |
|   | exists. The getCall method can be invoked on any existing call leg object.                             |
| 1   | The application invokes the <i>getCall</i> method. The SCS return the associated call object reference |
|   | to the application.  |
|   | IILeg() method is not related to SIP signalling, it is sent by the application to request information  |
| about the a   | associated logical call object in the SCS. Indeed the method does not involve any SIP mapping.         |

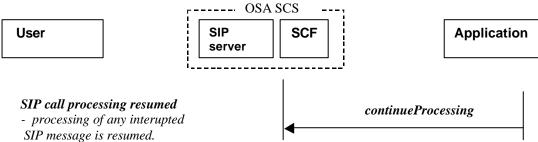
#### Table 5-68: Parameter mapping

| From: getInfoReq   | To: SIP  | Remark  |
|--|--|---|
| callLegSessionID (TpSessionID)   | See "OSA Call and SIP<br>Dialogue Correlation<br>Tables".<br>Table 4-1 to 4-5. | No direct mapping, merely a correlation is created. |
| Returns:<br>TpMultiPartyCallIdentifier<br>- CallReference (IpMultiPartyCallRef)<br>- CallSessionID (TpSessionID) | N/A  |   |

## 5.5.6 continueProcessing

### $continue Processing \ (call LegSession ID: in \ TpSession ID): void$

This method used to continue processing of the call.



50

#### Figure 5-39: Call flow for continueProcessing()

#### Table 5-69: Normal operation

| SIP Server Mode  | Proxy, UA, B2BUA or 3 <sup>rd</sup> party controller  |
|------------------|---|
| for the OSA SCS: | (Any, except Redirection.)  |
| Pre-conditions:  | A relationship between the application and the call including associated call leg object(s) exists. Call processing is suspended and the application is informed of call related events |
|                  | in interrupt mode.  |
| 1                | The application invokes the <i>continueProcessing</i> method requesting processing for the call leg   |
|                  | object to be resumed.   |
| 2                | The SCS requests the SIP server of the OSA SCS to resume SIP processing, when the call is to  |
|                  | be resumed. That is the necessary response(s) from the application to resume call processing has  |
|                  | been determined.  |
| Note: The contin | nueProcessing method is addressed to a single leg object.   |
| Resumptio        | n of SIP call processing occurs when all the MPCCS leg objects STDs are in processing state (not  |
| suspended        | 1).   |
| The contin       | ueProcessing method can be invoked on any existing call leg object to resume processing.  |

#### Table 5-70: Parameter mapping

| From: continueProcessing       | To: SIP  | Remark  |
|--------------------------------|--|---|
| callLegSessionID (TpSessionID) | See "OSA Call and SIP<br>Dialogue Correlation<br>Tables".<br>Table 4-1 to 4-5. | No direct mapping, merely a correlation is created. |

## 5.5.7 attachMediaReq

#### attachMediaReq (callLegSessionID : in TpSessionID) : void

This asynchronous method used to request that the call leg be attached to its call object. This will allow transmission on all associated bearer connections or media streams to and from other parties in the call. The call leg must be in the connected state for this method to complete successfully. However, the request may be sent as soon as the call leg object exists.

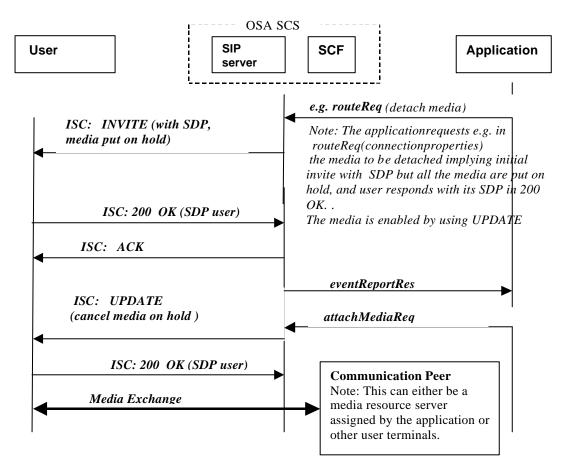


Figure 5-40: Scenario a: Call flow for attachMediaReq(), UA/B2BUA mode

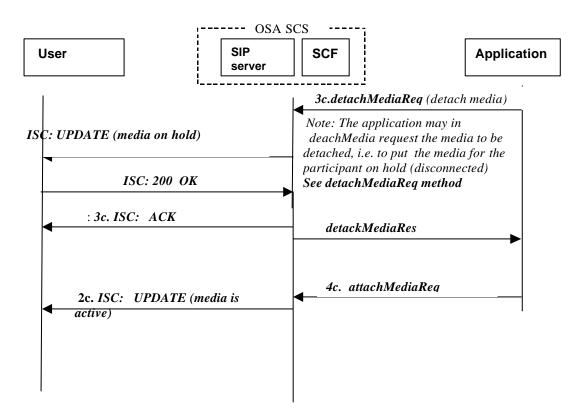


Figure 5-41: Scenario b: Call flow for attachMediaReq(), UA/B2BUA mode

3GPP

#### Table 5-71: Normal operation

| SIP Serv   | ver Mode      | UA, B2BUA, 3 <sup>rd</sup> . party controller mode  |
|--|---------------|---|
| for the C  | DSA SCS:      |   |
|  |               | The generation of a SIP message (UPDATE [12]) on request from the application to attach                     |
|  |               | media channels of a single user in the call demands the SIP server of the OSA SCS to                        |
|  |               | operate in a UA mode (e.g. UAC, B2BUA, 3 <sup>rd</sup> party controller).                                   |
| Pre-conditions: Call is processing. A relationship between the application and the call including asso       |               |   |
|  |               | call leg object(s) exists. The leg is in a connection state and has a media connection                      |
|  |               | established with the others legs in the call.   |
|  |               | AttachMedia is not executed until the connected state is reached (200 OK /ACK) , i.e. if                    |
|  |               | received before the SCS should buffer the request until it can be executed                                  |
| 1  |               | The application invokes the attachMediaReq method requesting the media stream(s) for the call               |
|  |               | leg object to be attached, i.e. enabling media communication fie the call party. Application request        |
|  |               | the media attachment for this leg.  |
| 2  |               | The SCS requests the SIP server of the OSA SCS to attach the media when the call enables this               |
|  |               | The SCS generates a new SIP UPDATE message to be sent to the participant, i.e. in this case the             |
|  |               | attachMediaReq() method is mapped onto the UPDATE message.  |
| Note 1:  |               | PDATE sent to the participant does not affect a SIP dialog, it is only updating the previous SIP            |
|  | session sin   | ce the SIP call-ID will be the sam e, only the SIP CSEQ will be higher to indicate that the media           |
|  |               | has changed.  |
| Note 2:  |               | <i>MediaReq</i> method can be invoked on any existing call leg object to request the media attachment. If   |
|  | SIP proces    | sing is in the call set-up phase, the request is buffered until it can be executed, i.e. it is not executed |
| until the phase in call procession where it is applicable to connect media. Note: no error is reported in ca |               | ase in call procession where it is applicable to connect media. Note: no error is reported in case          |
|  | media is alr  | eady attached.  |
| Note 3:  | In SIP, the   | natural behaviour is to establish the media session once the signalling is established. In OSA a            |
|  | party can b   | e disconnected (detachMediaReq) and re-connected (attachMediaReq) to a call. A way to map this              |
|  | functionality | y in SIP is to use the SDP on hold feature enabling putting the media streams on hold (detach               |
|  | media) whil   | e the session is established or after the establishment. When the application will request to attach        |
|  | the media,    | a new UPDATE will be sent to the participant with the media session description.                            |
| Note 4:  | See also Ar   | nnex B and flow example B6.   |

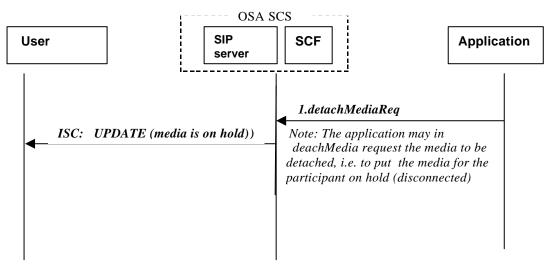
#### Table 5-72: Parameter mapping

| e Correlation | No direct mapping – a correlation. |
|---------------|------------------------------------|
| •             |                                    |

## 5.5.8 detachMediaReq

### $detachMedia\ (callLegSessionID\ :\ in\ TpSessionID)\ :\ void$

This asynchronous method is used to detach the call leg from its call, i.e., this will prevent transmission on any associated bearer connections or media streams to and from other parties in the call. The call leg must be in the connected state for this method to complete successfully.



#### Figure 5-42: Call flow for detachMediaReq(), UA/B2BUA mode

#### Table 5-73: Normal operation

| SIP Serv  | ver Mode    | UA, B2BUA, 3 <sup>rd</sup> . party controller mode  |
|-----------|-------------|---|
| for the O |             |   |
|           |             | The generation of a SIP message (UPDATE) on request from the application to detach media channels of a single user in the call demands the SIP server of the OSA SCS to operate in a UA mode (e.g. UAC, B2BUA, 3 <sup>rd</sup> party controller). |
| Pre-con   | ditions:    | Call is processing. A relationship between the application and the call including associated  |
|           |             | call leg object(s) exists. The leg is in a connection state and has a media connection  |
|           |             | established with the others legs in the call.   |
|           |             | DetachMedia is not executed until the connected state is reached (200 OK /ACK) , i.e. if  |
| -         |             | received before the SCS should buffer the request until it can be executed.   |
| 1         |             | The application invokes the <i>detachMediaReq</i> method requesting the media stream(s) for the call  |
|           |             | leg object to be de-attached, i.e. enabling to put the media communication on hold for the call   |
|           |             | party. Application request the media de-attachment for this leg. The application prevents the   |
|           |             | transmission of media connection to this leg by calling the <i>detachMediaReq()</i> .   |
| 2         |             | The SCS requests the SIP server of the OSA SCS to de-attach the media when the call enables   |
|           |             | this  |
|           |             | The SCS generates a new SIP UPDATE message to be sent to the participant, i.e. in this case the   |
|           |             | detachMediaReq() method is mapped onto a SIP UPDATE message with an SDP on hold.  |
| Note 1:   |             | PDATE sent to the participant does not affect a SIP dialog, it is only updating the previous SIP  |
|           |             | ce the SIP call-ID will be the same, only the SIP CSEQ will be higher to indicate that the media  |
|           |             | has changed.  |
|           |             | MediaReq method can be invoked on any existing call leg object to request the media attachment.   |
|           |             | essing is in the call set-up phase, the request is buffered until it can be executed, i.e. it is not  |
|           |             | ntil the phase in call procession where it is applicable to connect media. Note: no error is reported in  |
|           |             | is already detached.  |
|           |             | natural behaviour is to establish the media session once the signalling is established. In OSA a  |
|           |             | e disconnected (detachMedia) and re-connected (attachMedia) to a call.  |
|           |             | ap this functionality in SIP is to use the SDP on hold feature enabling putting the media streams on  |
|           |             | h media) while the session is established or after the establishment. When the application will   |
| Note 2:   | •           | attach the media, a new UPDATE will be sent to the participant with the media session description.  |
| Note 2.   | See also Al | nnex B and flow example B6.   |

#### Table 5-74: Parameter mapping

| From: continueProcessing       | To: SIP              | Remark                             |
|--------------------------------|----------------------|------------------------------------|
| callLegSessionID (TpSessionID) |                      | No direct mapping – a correlation. |
|                                | Dialogue Correlation |                                    |
|                                | Tables".             |                                    |
|                                | Table 4-2 to 4-5.    |                                    |

### 5.5.9 deassign

#### deassignCall (callLegSessionID : in TpSessionID) : void

This method is used to request that the relationship between the application and the call leg and associated objects be de-assigned. It leaves the call in progress, however, it purges the specified call leg object so that the application has no further control of call leg processing. If a call leg is de-assigned that has event reports or call information reports requested, then these reports will be disabled and any related information discarded.

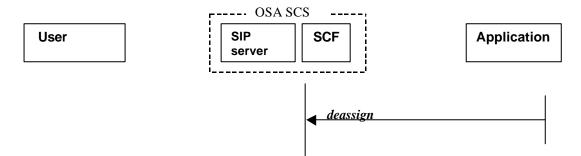


Figure 5-43: Call flow for deassign()

#### Table 5-75: Normal operation

| SIP Server Mode     | Proxy, UA, B2BUA or 3 <sup>rd</sup> party controller, Redirect.                                       |  |
|---------------------|---|--|
| for the OSA SCS:    | (Any)   |  |
| Pre-conditions:     | A relationship between the application and the call leg including associated objects exists.          |  |
| 1                   | The application invokes the <i>deassign</i> method on a leg   |  |
| 2                   | The SCS terminates the relationship between the application and the call leg and its associated       |  |
|                     | objects and notifies the SIP server of the OSA SCS.   |  |
| 3                   | The SIP server of the OSA SCS is to continue call processing autonomously, i.e. without any           |  |
|                     | control from the application related to the call leg object. Any possible interrupted call processing |  |
|                     | related to the leg that has been deassigned control is to be resumed.                                 |  |
| Note: If the applic | cation was the only one to control the session, the SIP server of the OSA SCS may remove itself       |  |
| from the ro         | ute-request.  |  |

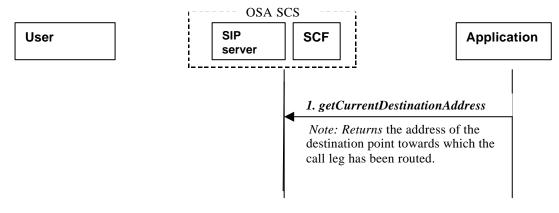
#### Table 5-76: Parameter mapping

| From: continueProcessing       | To: SIP xx            | Remark                                     |
|--------------------------------|-----------------------|--|
| callLegSessionID (TpSessionID) | See "OSA Call and SIP | No direct mapping, merely a correlation is |
|                                | Dialogue Correlation  | created.                                   |
|                                | Tables".              |  |
|                                | Table 4-1 to 4-5.     |  |

## 5.5.10 getCurrentDestinationAddress

#### getCurrentDestinationAddress (callLegSessionID : in TpSessionID) : TpAddress

This method is sent by the application to the leg to get the current address of the destination the leg has been directed to.



### Figure 5-44: Call flow for getCurrentDestinationAddress()

#### Table 5-77: Normal operation

|                                   | Proxy, UA, B2BUA or 3 <sup>rd</sup> party controller.  |  |
|-----------------------------------|--|--|
|                                   | (Any, except Redirect)   |  |
|                                   | A relationship between the application and the call including associated call leg object(s)  |  |
|                                   | exists. The leg is in a connection and is a terminating leg in the MPCCS STD.  |  |
| 1                                 | The application invokes the getCurrentDestinationAddress method requesting information for the                                     |  |
|                                   | call leg object regarding the address of current destination point   |  |
| 2                                 | The SCS returns the address of the destination point towards which the call leg has been routed in<br>the method return parameter. |  |
| Note: The <b>getCu</b><br>object. | rrentDestinationAddress method can be invoked on any OSA MPCCS Terminating Call Leg  |  |

#### Table 5-78: Parameter mapping

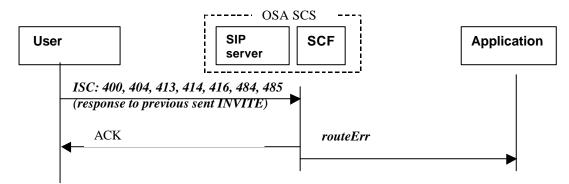
| From: getLastRedirectedAddress | To: SIP  | Remark   |
|--------------------------------|--|--|
| callLegSessionID (TpSessionID) | See "OSA Call and SIP<br>Dialogue Correlation<br>Tables".<br>Table 4-1 to 4-5. | No direct mapping, merely a correlation is created.            |
| Returns:<br>TpAddress          | See Table 6-2:<br>TpAddress<br>mapping to SIP.                                 | Specifies the last address where the call leg was directed to. |

## 5.6 CallLeg Application Interface

### 5.6.1 routeErr

#### routeErr (callLegSessionID : in TpSessionID, errorIndication : in TpCallError) : void

This method is an asynchronous method which indicates that the request to route the call to the destination party was unsuccessful – the call could not be routed to the destination party (for example, parameters were incorrect, invalid address, the request was refused, etc).



#### Figure 5-45: Call flow for routeErr()

#### Table 5-79: Normal operation

|                  | Proxy, UA, B2BUA or 3 <sup>rd</sup> party controller.<br>(Any , except Redirect mode.)                                     |
|------------------|--|
| Pre-conditions:  | Application has sent routeReq(), a request to route the call to the destination party.                                     |
| 1                | The request is refused e.g. the SIP server in the core network detects an error and notifies the SIP<br>server of the SCS. |
| 2                | The SCS invokes the <i>routeErr</i> method   |
| Note: The SIP se | rver of the OSA SCS could detect the denial.   |

#### Table 5-80: Parameter mapping

| To: routeErr                   | From: SIP  | Remark                             |
|--------------------------------|--|------------------------------------|
| callLegSessionID (TpSessionID) | See "OSA Call and SIP<br>Dialogue Correlation<br>Tables".<br>Table 4-1 to 4-5. | No direct mapping – a correlation. |
| errorIndication (TpCallError)  | See Table 6-5:<br><b>TpCallError</b><br>for mapping from SIP.                  |                                    |

## 5.6.2 eventReportRes

#### eventReportRes (callLegSessionID : in TpSessionID, eventInfo : in TpCallEventInfo) : void

This asynchronous method is used to report that an event has occurred on the call leg that was requested to be reported (for example, a mid-call event from the party; the party has requested to disconnect; etc.).

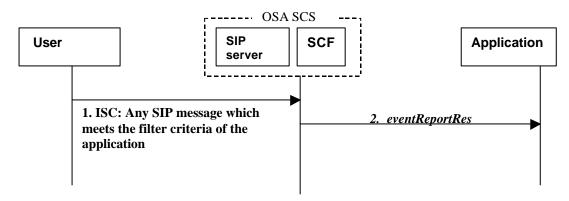


Figure 5-46: Call flow for eventReportRes()

#### Table 5-81: Normal operation

57

| SIP Server Mode<br>for the OSA SCS: | Proxy, UA, B2BUA or 3 <sup>rd</sup> party controller.   |
|-------------------------------------|---|
| Pre-conditions:                     | A relationship between the application and the call including associated call leg object(s) exists. The application requested to be notified of the event with e.g. eventReportReq and this specific event has occurred in the network. |
| 1                                   | The SIP server of the OSA SCS detects a SIP message (response or request) that corresponds to<br>a requested call event to be reported to the application.  |
| 2                                   | The OSA SCS invokes the <i>eventReportRes()</i> method.   |

#### Table 5-82: Parameter mapping

| To: eventReportRes             | From: SIP (any SIP<br>message)   | Remark                             |
|--------------------------------|--|------------------------------------|
| callLegSessionID (TpSessionID) | See "OSA Call and SIP<br>Dialogue Correlation<br>Tables".<br>Table 4-1 to 4-5. | No direct mapping – a correlation. |
| eventinfo (TpCallEventInfo)    | See Table 6-7:<br>TpCallEventInfo<br>mapping from SIP.                         |                                    |

## 5.6.3 eventReportErr

#### eventReportErr (callLegSessionID : in TpSessionID, errorIndication : in TpCallError) : void

This method is an asynchronous method used to indicate that the request to manage call leg event reports was unsuccessful (for example, parameters were incorrect, the request was refused, etc).

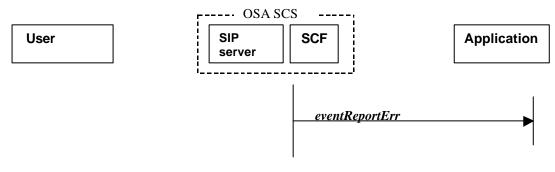


Figure 5-47: Call flow for eventReportErr()

#### Table 5-83: Normal operation

|                  | Proxy, UA, B2BUA or 3 <sup>rd</sup> party controller.   |
|------------------|---|
| for the OSA SCS: | (Any, except Redirect)  |
| Pre-conditions:  | Call is in progress. The application has requested information associated with a call via the                       |
|                  | eventReportReq method   |
| 1                | The original request eventReportReq is erroneous - or cannot be accepted due to e.g. call<br>terminates abnormally. |
| 2                | The SCS identifies the correct applications that requested the event report information and invokes                 |
|                  | the <i>eventReportErr</i> method.   |

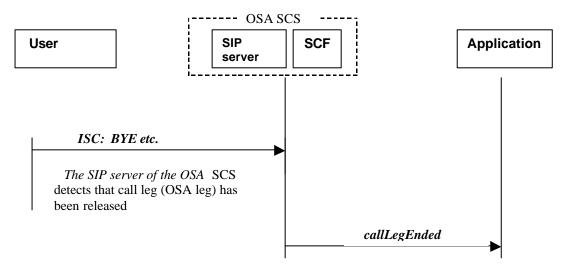
| To: eventReportErr             | From: SIP 4xx  | Remark                             |
|--------------------------------|--|------------------------------------|
| callLegSessionID (TpSessionID) | See "OSA Call and SIP<br>Dialogue Correlation<br>Tables".<br>Table 4-1 to 4-5. | No direct mapping – a correlation. |
| errorIndication (TpCallError)  | See Table 6-5:<br><b>TpCallError</b><br>for mapping<br>from SIP.               |                                    |

#### Table 5-84: Parameter mapping

## 5.6.4 callLegEnded

#### callLegEnded (callLegSessionID : in TpSessionID, cause : in TpReleaseCause) : void

This method is used to indicate to the application that the leg has terminated in the network. The application has received all requested results (e.g., getInfoRes) related to the call leg. The call leg will be destroyed after returning from this method. Furthermore, the operation contains an indication on the reason why the call leg has been ended. The method will always be invoked when the call leg is ended.



#### Figure 5-48: Call flow for callLegEnded()

| SIP Server Mode<br>for the OSA SCS: | Proxy, UA, B2BUA or 3 <sup>rd</sup> party controller, Redirect   |
|-------------------------------------|--|
| Pre-conditions:                     | There is an application monitoring the call in some way.   |
| 1                                   | The SCS detects that the OSA call leg object connected to the call is destroyed, i.e. the call has been released.<br>The SCS invokes the <i>callLegEnded</i> method. |
|                                     | <i>End()</i> method is sent to the application when the party associated with the leg has released or the as released to connection to the party.                    |

| To: callLegEnded               | From: SIP  | Remark   |
|--------------------------------|--|--|
| callLegSessionID (TpSessionID) | See "OSA Call and SIP<br>Dialogue Correlation<br>Tables".<br>Table 4-1 to 4-5. | No direct mapping, merely a correlation is created |
| <b>Cause</b> (TpReleaseCause)  | See Table 6-18;<br><b>TpReleaseCause</b><br>Mapping from SIP                   |  |

#### Table 5-86: Parameter mapping

## 5.6.5 getInfoRes

#### getInfoRes (callLegSessionID : in TpSessionID, callLegInfoReport : in TpCallLegInfoReport) : void

This is an asynchronous method that is used to report all the necessary information requested by the application, for example to calculate charging.

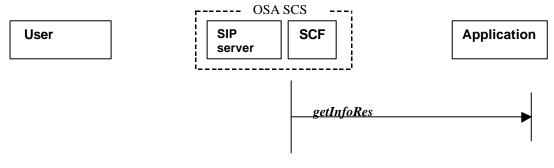


Figure 5-49: Call flow for getInfoRes()

#### Table 5-87: Normal operation

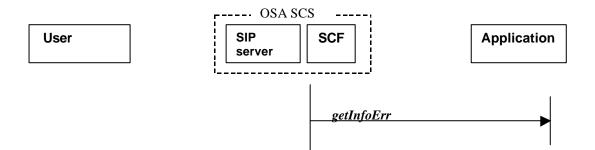
| SIP Server Mode  | Proxy, UA, B2BUA or 3 <sup>rd</sup> party controller, Redirect   |
|------------------|--|
| for the OSA SCS: | (Any)  |
| Pre-conditions:  | Call is in progress. The application has requested call leg information with the <i>getInfoReq</i> method. |
|                  |  |
| 1                | The SCS detects that the OSA call leg is terminated. The SCS invokes the getInfoRes() method.              |
|                  | The OSA SCS has via its SIP Server collected the requested call related information which is               |
|                  | reported to the application.   |

| To: getInfoRes                                      | From: SIP:   | Remark  |
|---|--|---|
| callLegSessionID (TpSessionID)                      | See "OSA Call and SIP<br>Dialogue Correlation<br>Tables".<br>Table 4-1 to 4-5.   | No direct mapping – a correlation.  |
| callLegInfoReport (TpCallLegInfoReport):            | -  |   |
| -CallLegInfoType (TpCallLegInfoType)                | N/A  | Indicates the type of the call leg information being reported.  |
| - CallLegStartTime (TpDateAndTime)                  | Date header in INVITE  | The time and date when the call leg was<br>started (i.e. the leg was routed).When the<br>SCS received/ sent the SIP INVITE message<br>to initiate the call, if the Date header is not<br>present, the OSA SCS should make a time<br>stamp to be used as this parameter value.   |
| - CallLegConnectedToResourceTime<br>(TpDateAndTime) | N/A  | The date and time when the call leg was<br>connected to the resource. If no resource was<br>connected the time is set to an empty string.<br>Either this element is valid or the<br>CallConnectedToAddressTime is valid,<br>depending on whether the report is sent as a<br>result of user interaction.   |
| - CallLegConnectedToAddressTime<br>(TpDateAndTime)  | ACK message for the<br>INVITE (answer<br>confirmed).   | The date and time when the party received<br>the ACK message for the INVITE (answer<br>confirmed). This information may be provided<br>by the SIP server.<br>It tells when the call leg was connected to the<br>destination (i.e. when the destination<br>answered the call). If the destination did not<br>answer, the time is set to an empty string. |
| - CallLegEndTime<br>(TpDateAndTime)                 | SIP BYE  | Date and time when the call leg was released<br>(e.g. SIP BYE message is sent to participant<br>or received from the participant).  |
| - ConnectedAddress (TpAddress)                      | FROM header URL (OSA<br>terminating call leg)<br>or<br>Request-URI (OSA<br>originating call leg)See<br>Table 6-2:<br>TpAddress<br>for mapping from SIP | The address of the party associated with the<br>leg. If during the call the connected address<br>was received from the party (SIP Contact<br>header ?) then this is returned, otherwise the<br>destination address (for legs connected to a<br>destination) or the originating address (for<br>legs connected to the origination) is returned           |
| - CallLegReleaseCause (TpReleaseCause)              | See Table 6-18:<br>TpReleaseCause<br>for mapping from SIP  | The cause of the termination. May be present<br>with P_CALL_LEG_INFO_RELEASE_CAUSE<br>was specified   |
| - CallAppInfo (TpCallAppInfoSet)                    | See Table 6-4:<br><b>TpCallAppInfo</b><br>for mapping from SIP   | Additional information for the leg. May be<br>present with P_CALL_LEG_INFO_APPINFO<br>was specified.  |
| Note: A set of TpCallAppInfo.                       |  |   |

## 5.6.6 getInfoErr

getInfoErr (callLegSessionID : in TpSessionID, errorIndication : in TpCallError) : void

This method is an asynchronous method that reports that the original request was erroneous, or resulted in an error condition.



#### Figure 5-50: Call flow for getInfoErr()

#### Table 5-89: Normal operation

| SIP Server Mode<br>for the OSA SCS: | Proxy, UA, B2BUA or 3 <sup>rd</sup> party controller, Redirect.  |
|-------------------------------------|--|
|                                     | Call is in progress. The application has requested information associated with a call leg via the <i>getInfoReq</i> method |
| 1                                   | The original request getInfoReq is erroneous or cannot be accepted due to e.g. call leg terminates<br>abnormally.          |
| 2                                   | The SCS identifies the correct applications that requested the call leg information and invokes the<br>getInfoErr method.  |

#### Table 5-90: Parameter mapping

| To: getInfoErr                 | From: SIP  | Remark                             |
|--------------------------------|--|------------------------------------|
| callLegSessionID (TpSessionID) | See "OSA Call and SIP<br>Dialogue Correlation<br>Tables".<br>Table 4-1 to 4-5. | No direct mapping – a correlation. |
| errorIndication (TpCallError): | See Table 6-5:<br><b>TpCallError</b> for mapping<br>from SIP.                  |                                    |

## 5.6.7 superviseErr

#### superviseErr (callLegSessionID : in TpSessionID, errorIndication : in TpCallError) : void

This is an asynchronous method that reports a call leg supervision error to the application.

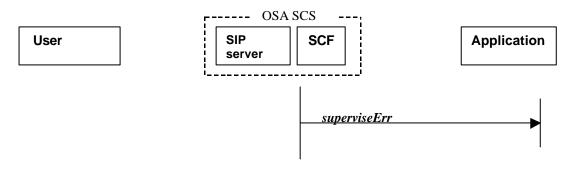


Figure 5-51: Call flow for superviseErr()

#### Table 5-91: Normal operation

|                  | Proxy, UA, B2BUA or 3 <sup>rd</sup> party controller.   |
|------------------|---|
| for the OSA SCS: | (Any, except Redirect mode.)  |
|                  | However, if treatment (TpCallSuperviseTreatment) implies call release, then UA mode of operation is demanded. For this treatment, if the SCS is acting as a proxy, the only SIP message the SCS can generate after receiving superviseRes() in the call leg is BYE. |
| Pre-conditions:  | Call is in progress. The application has requested information associated with a call via the<br><i>superviseReq</i> method.  |
| 1                | The SCS detects an error that can affect call supervision, e.g. call routing error.   |
| 2                | The SCS identifies the correct applications that requested the call information and invokes the<br><i>superviseErr</i> method.  |

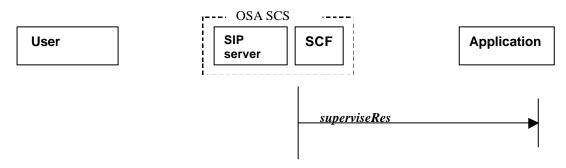
#### Table 5-92: Parameter mapping

| To: superviseErr               | From: SIP 4xx  | Remark                             |
|--------------------------------|--|------------------------------------|
| callLegSessionID (TpSessionID) | See "OSA Call and SIP<br>Dialogue Correlation<br>Tables".<br>Table 4-1 to 4-5. | No direct mapping – a correlation. |
| errorIndication (TpCallError)  | See Table 6-5:<br>TpCallError<br>mapping from SIP                              |                                    |

## 5.6.8 superviseRes

# superviseRes (callLegSessionID : in TpSessionID, report : in TpCallSuperviseReport, usedTime : in TpDuration): void

This is an asynchronous method that reports a call leg supervision event to the application.



#### Figure 5-52: Call flow for superviseRes()

#### Table 5-93: Normal operation

| SIP Server Mode  | Proxy, UA, B2BUA or 3 <sup>rd</sup> party controller.   |
|------------------|---|
| for the OSA SCS: | (Any, except Redirect mode.)  |
|                  | However, if treatment (TpCallSuperviseTreatment) implies call leg release, then UA mode of operation is demanded. For this treatment, if the SCS is acting as a proxy, the only SIP message the SCS can generate after receiving superviseRes() in the call leg is BYE. |
| Pre-conditions:  | Call is in progress. The application has requested information associated with a call leg via   |
|                  | the superviseReq method. The specified call leg supervision timer expires.  |
| 1                | The SCS detects that the supervision time is expired and acts according to the requested  |
|                  | treatment (e.g. release call sending BYE) in <i>superviseReq</i> .  |
|                  | The SCS identifies the correct application and invokes the <i>superviseRes</i> method.  |

| To: superviseRes                  | From: SIP 4xx  | Remark  |
|-----------------------------------|--|---|
| callLegSessionID (TpSessionID)    | See "OSA Call and SIP<br>Dialogue Correlation<br>Tables".<br>Table 4-1 to 4-5. | No direct mapping – a correlation.  |
| report (TpCallSuperviseReport)    | N/A  | Defines the response(s) from the call control<br>service for calls that have been supervised,<br>(e.g. timeout, call-ended, tone-applied, UI-<br>finished).   |
| <b>usedTime</b> (TpDuration)      | BYE (release call)   | No direct mapping to SIP:<br>TpCallSuperviseTreatment in superviseReq<br>defines the treatment of the call by the call<br>control service when the call supervision timer<br>expires. It may be a request to release<br>(P_CALL_SUPERVISE_RELEASE ) the call<br>and /or a request to send a warning tone<br>(P_CALL_SUPERVISE_TONE_APPLIED) to the<br>caller and/or to notify the application<br>The OSA SCS to issue BYE in SIP. |
| Note: The OSA SCS to issue BYE in | SIP when the call supervise trea   | atment request is to release the call.  |

#### Table 5-94: Parameter mapping

## 5.6.9 attachMediaErr

#### attachMediaErr (callLegSessionID : in TpSessionID, errorIndication : in TpCallError) : void

This asynchronous method reports that the original request was erroneous, or resulted in an error condition.

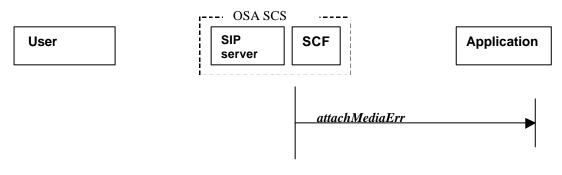


Figure 5-53: Call flow for attachMediaErr()

#### Table 5-95: Normal operation

| SIP Server Mode  | UA, B2BUA or 3 <sup>rd</sup> party controller.  |
|------------------|---|
| for the OSA SCS: |   |
| Pre-conditions:  | Call is in progress. The application has requested attach media associated with a call leg  |
|                  | via the attachMediaReq method.  |
| 1                | The SCS detects an error that can affect the call, e.g. call routing error.                 |
| 2                | The SCS identifies the correct applications that requested the attach media and invokes the |
|                  | attachMediaErr method.  |
|                  | User (SIP user agent) should be controllable in the mechanism described here.               |
| The mecha        | nism relies on the support of Re-invites by user agent servers.                             |

| To: superviseErr               | From: SIP 4xx  | Remark                             |
|--------------------------------|--|------------------------------------|
| callLegSessionID (TpSessionID) | See "OSA Call and SIP<br>Dialogue Correlation<br>Tables".<br>Table 4-2 to 4-5. | No direct mapping – a correlation. |
| errorIndication (TpCallError)  | See Table 6 <i>-</i> 5:<br><b>TpCallError</b><br>mapping from SIP              |                                    |

#### Table 5-96: Parameter mapping

## 5.6.10 attachMediaRes

#### attachMediaRes (callLegSessionID : in TpSessionID) : void

This asynchronous method reports the attachment of a call leg to a call has succeeded. The media channels or bearer connections to this leg are now available.

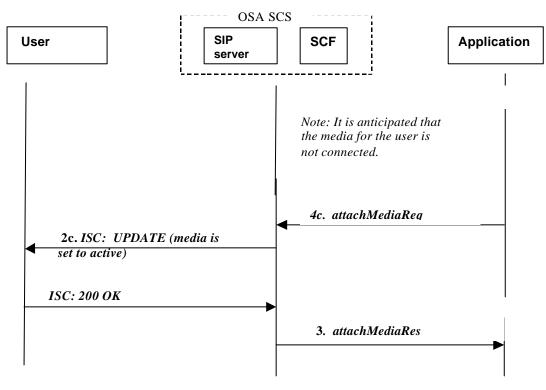


Figure 5-54: Scenario a: Call flow for attachMediaRes(), UA/B2BUA mode

#### Table 5-97: Normal operation

65

| SIP Server Mode    | UA mode   |
|--------------------|---|
| for the OSA SCS:   |   |
|                    | The generation of a SIP message (UPDATE [12]) on request from the application to attach   |
|                    | media channels of a single user in the call demands the SIP server of the OSA SCS to operate in a UA mode (e.g. UAC, B2BUA, 3 <sup>rd</sup> party controller).  |
| Pre-conditions:    | A relationship between the application and the call including associated call leg object(s)<br>exists. The leg is in a connection state and the media communication is on-hold for the call<br>party in its communication with the other legs in the call.<br>AttachMedia has bee requested (not executed until the connected state is reached (200 OK<br>/ACK), i.e. if received before the SCS should buffer the request until it can be executed). |
| 1                  | The OSA SCS has requested the media stream(s) for the call leg object to be attached when the call/session state enables this.<br>(The SCS generates a new SIP UPDATE message to be sent toward the user, i.e. in this case the <i>attachMediaReq()</i> method is mapped onto a SIP UPDATE message with an SDP on hold.)  |
| 2                  | The OSA SCS confirms the attach media (200 OK /ACK) and notifies the application about the successful attachment of the media stream(s) for the user with the <i>attachMediaRes()</i>   |
| A standard         | a connection is established when application receives the <i>attachMediaRes()</i> method.<br>I User (SIP user agent) should be controllable in the mechanism described here.<br>anism relies on the support of UPDATE by user agent servers.  |
| Note 2: See also A | nnex B and flow example B6.   |

#### Table 5-98: Parameter mapping

| From: attachMediaRes           | To: SIP  | Remark                             |
|--------------------------------|--|------------------------------------|
| callLegSessionID (TpSessionID) | See "OSA Call and SIP<br>Dialogue Correlation<br>Tables".<br>Table 4-2 to 4-5. | No direct mapping – a correlation. |

## 5.6.11 detachMediaErr

#### detachMediaErr (callLegSessionID : in TpSessionID, errorIndication : in TpCallError) : void

This asynchronous method reports that the original request was erroneous, or resulted in an error condition.

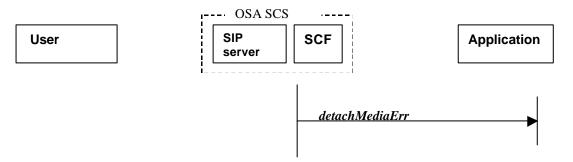


Figure 5-55 Call Flow for detachMediaErr()

#### Table 5-99: Normal operation

| SIP Server Mode<br>for the OSA SCS: | UA, B2BUA or 3 <sup>rd</sup> party controller.   |
|-------------------------------------|--|
| Pre-conditions:                     | Call is in progress. The application has requested detach media associated with a call leg via the <i>detachMediaReq</i> method.                 |
| 1                                   | The SCS detects an error that can affect the call, e.g. call routing error.  |
| 2                                   | The SCS identifies the correct applications that requested the detach media and invokes the<br>detachMediaErr method.                            |
|                                     | User (SIP user agent) should be controllable in the mechanism described here.<br>nism relies on the support of Re-invites by user agent servers. |

#### Table 5-100: Parameter mapping

| To: detachMediaErr             | From: SIP 4xx  | Remark                             |
|--------------------------------|--|------------------------------------|
| callLegSessionID (TpSessionID) | See "OSA Call and SIP<br>Dialogue Correlation<br>Tables".<br>Table 4-2 to 4-5. | No direct mapping – a correlation. |
| errorIndication (TpCallError)  | See Table 6-5:<br><b>TpCallError</b><br>mapping from SIP                       |                                    |

### 5.6.12 detachMediaRes

#### detachMediaRes (callLegSessionID : in TpSessionID) : void

This asynchronous method reports the detachment of a call leg from a call has succeeded. The media channels or bearer connections to this leg are no longer available.

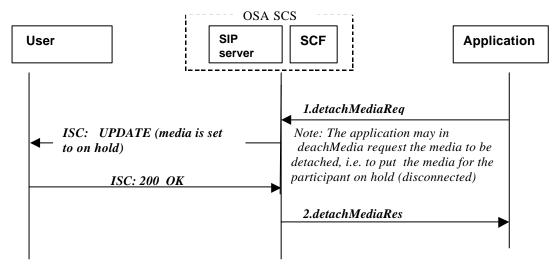


Figure 5-56: Call flow for detachMediaReq/Res(), UA/B2BUA mode

| SIP Server Mode<br>for the OSA SCS.   | UA mode<br>The generation of a SIP message (UPDATE [12]) on request from the application to detach<br>media channels of a single user in the call demands the SIP server of the OSA SCS to<br>operate in a UA mode (e.g. UAC, B2BUA, 3 <sup>rd</sup> party controller).  |  |  |
|---|--|--|--|
| Pre-conditions:   | A relationship between the application and the call including associated call leg object(s)<br>exists. The leg is in a connection state and has a media connection established with the<br>others legs in the call.<br>The application has requested to put the media communication on hold for the call party<br>(detach media), by e.g. invoking the <i>detachMediaReq</i> method.<br>DetachMedia is not executed until the connected state is reached (200 OK /ACK), i.e. if<br>received before the OSA SCS should buffer the request until it can be executed. |  |  |
| 1   | The OSA SCS has requested the SIP server of the OSA SCS to de-attach the media when the call/session state enables this.<br>(The SCS generates a new SIP UPDATE message to be sent toward the user, i.e. in this case the de <i>tachMediaReg()</i> method is mapped onto a SIP UPDATE message with an SDP on hold.)  |  |  |
| 2   | The OSA SCS confirms the detach media (200 OK /ACK) and notifies the application about the successful detach media with the <b>detachMediaRes()</b>  |  |  |
| <ul> <li>Note 1: The media on-hold (disconnection) is established when application receives the <i>detachMediaRes()</i> method.<br/>A way to map this functionality in SIP is to use the SDP on hold feature enabling putting the media streams on<br/>hold (detach media) while the session is established or after the establishment.<br/>A standard User (SIP user agent) should be controllable in the mechanism described here.<br/>The mechanism relies on the support of UPDATE by user agent servers.</li> <li>Note 2: See also Annex B and flow example B6.</li> </ul> |  |  |  |

### Table 5-102: Parameter mapping

| From: continueProcessing       | To: SIP               | Remark                             |
|--------------------------------|-----------------------|------------------------------------|
| callLegSessionID (TpSessionID) | See "OSA Call and SIP | No direct mapping – a correlation. |
|                                | Dialogue Correlation  |                                    |
|                                | Tables".              |                                    |
|                                | Table 4-2 to 4-5.     |                                    |

## 6 Detailed parameter mappings

This clause contains detailed parameter mappings for data types that are used in the parameter mapping tables in the previous clauses.

## 6.1 TpAdditionalCallEventCriteria

### Table 6-1:TpAddtionalCallEventCriteria Table mapping

| TpAdditionalCallEventCriteria<br>(TpCallEventType)        | From SIP<br>(observe for requested<br>additional info) | Remark                                    |
|---|--|---|
| Undefined (NULL)<br>(P_CALL_EVENT_UNDEFINED)              | N/A  |   |
| Undefined (NULL)  | N/A  |   |
| P_CALL_EVENT_ORIGINATING_CALL_ATTEMPT                     |  |   |
| Undefined (NULL)  | N/A  |   |
| P_CALL_EVENT_ORIGINATING_CALL_ATTEMPT_AUTHOR              |  |   |
| ISED  |  |   |
| MinAddresslength (TpINT32)                                | N/A  |   |
| P_CALL_EVENT_ADDRESS_COLLECTED                            |  |   |
| Undefined (NULL)  | N/A  |   |
| P_CALL_EVENT_ADDRESS_ANALYSED                             |  |   |
| OriginatingServiceCode                                    | N/A  |   |
| (TpCallServiceCode)                                       |  |   |
| P_CALL_EVENT_ORIGINATING_SERVICE_CODE                     |  |   |
| OriginatingReleaseCauseSet                                | CANCEL or BYE  |   |
| (TpReleaseCauseSet)                                       |  |   |
| P_CALL_EVENT_ORIGINATING_RELEASE<br>Undefined (NULL)      | N/A  |   |
|   | N/A  |   |
| P_CALL_EVENT_TERMINATING_CALL_ATTEMPT<br>Undefined (NULL) | N/A  |   |
| P_CALL_EVENT_TERMINATING_CALL_ATTEMPT_AUTHOR              |  |   |
| ISED  |  |   |
| Undefined (NULL)  | N/A  |   |
| P_CALL_EVENT_ALERTING                                     | 14/7 (   |   |
| Undefined (NULL)  | N/A  |   |
| P_CALL_EVENT_ANSWER                                       |  |   |
| TerminatingReleaseCauseSet                                | CANCEL, BYE or 4xx, 5xx                                |   |
| (TpReleaseCauseSet)                                       | and 6xx responses                                      |   |
| P_CALL_EVENT_TERMINATING_RELEASE                          |  |   |
| Undefined (NULL)  | N/A  |   |
| P_CALL_EVENT_REDIRECTED                                   |  |   |
| TerminatingServiceCode                                    | N/A  |   |
| (TpCallServiceCode)                                       |  |   |
| P_CALL_EVENT_TERMINATING_SERVICE_CODE                     |  |   |
| QueueStatus (TpString)P_CALL_EVENT_QUEUED                 | SIP 182reason phrase.<br>(See note 1)                  | Reason phrase is<br>mapped to<br>TpString |
| Note 1: The 182 informational response may be sent seve   |  |   |
| user in a queue. Furthermore, the message body            | in the SIP 182 informational re                        | esponse can also be                       |
| used to carry e.g. music on hold or other media.          |  |   |

# 6.2 TpAddress

| Fro                  | om: TpAddressRange   | To: SIP                                   | Remark   |
|----------------------|--|---|--|
| Plan (T]             | pAddressPlan)  | SIP                                       | Specifies the address plan in force.<br>Here only all the address schemes which are<br>allowed in SIP are applicable.  |
| AddrString           | g (TpString)   | Any URL schemes<br>allowed by RFC<br>3261 | Contains a valid SIP address string.<br>A few examples of SIP URLs:<br>- A user of an online service:<br>"sip:user@xxx.org"<br>"sip:alice@10.1.1.1"<br>- A PSTN phone number at a gateway service:<br>"sip:1212@gateway.com",<br>"sip:+1-212-555-1212:1234@gateway.com; user<br>=phone"<br>An example of tel URL:<br>tel: +1-212-555-1212<br>Notice: For SIP addresses, wildcards are allowed<br>between the 'sip:' and the '@' in the AddrString,<br>e.g.<br>"sip:*@sales.org"matches all SIP addresses at<br>sales.org:5060. |
| Name (Tp             | String)  | N/A                                       |  |
| Presenta<br>(TpAddro | ation<br>essPresentation)  | N/A                                       | Defines whether an address can be presented to<br>an end user (presentation allowed or restriced or<br>address not available for presentation).  |
| Screenin<br>(TpAddro | ng<br>essScreening)  | N/A                                       | Defines whether an address can be presented to<br>an end user. E.g. "user provided address<br>verified and passed" or "Network provided<br>address"  |
| SubAddre             | essString (TpString)   | N/A                                       |  |
| Note 1:              | ote 1: The AddrString defines the actual address information and the structure of the string depends on the<br>Plan.<br>Further information can be found in the OSA API part covering common data definitions [1]. |   |  |
| Note 2:              |  |   |  |

### Table 6-2: TpAddress Table mapping

69

## 6.3 TpAddressRange

| From: TpAddr  | essRange   | To: SIP                | Remark  |
|---|--|------------------------|---|
| Plan (TpAddressP  | lan)   | SIP                    | Specifies the address plan in force.                          |
|   |  |                        | Here only SIP URL is applicable.                              |
| AddrString (TpString)   |  | Any URL schemes        | Contains a valid SIP address string.                          |
|   |  | allowed by RFC<br>3261 | A few examples of SIP URLs:                                   |
|   |  | 5201                   | - A user of an online service:                                |
|   |  |                        | "sip:user@xxx.org"  |
|   |  |                        | "sip:alice@10.1.1.1"  |
|   |  |                        | - A PSTN phone number at a gateway service:                   |
|   |  |                        | "sip:1212@gateway.com",                                       |
|   |  |                        | "sip: +1-212-555-1212:1234@gateway.com; user                  |
|   |  |                        | =phone"   |
|   |  |                        | An example of tel URL:  |
|   |  |                        | tel: +1-212-555-1212  |
|   |  |                        | Notice: For SIP addresses, wildcards are allowed              |
|   |  |                        | between the 'sip:' and the '@' in the AddrString,             |
|   |  |                        | e.g.  |
|   |  |                        | "sip:*@sales.org"matches all SIP addresses at sales.org:5060. |
| Name (TpString)   |  | N/A                    |   |
| SubAddressString (Tp  | oString)   | N/A                    |   |
|   | tring defines the a  | ctual address informat | ion and the structure of the string depends on the            |
| Plan.   |  |                        |   |
|   | Further information can be found in the OSA API part covering common data definitions [1].     |                        |   |
|   |  |                        |   |
|   | correspond to the same user at the same network address. The textual form of the two addresses |                        |   |
|   | need not be the same. For example, sip:enquiries@yyy.org will be deemed to match               |                        |   |
| <sip:enq< td=""><td>uiries@1.2.3.</td><td>4:5060&gt;Enquiries(</td><td>if yyy.org resolves to 1.2.3.4).</td></sip:enq<> | uiries@1.2.3.  | 4:5060>Enquiries(      | if yyy.org resolves to 1.2.3.4).                              |

## Table 6-3: TpAddressRange Table mapping

# 6.4 TpCallAppInfo

| To: TpCallAppInfo                 | From: SIP                | Remark   |
|-----------------------------------|--------------------------|--|
| CallAppAlertingMechanism          | Alert-Info               | Indicates the alerting mechanism or pattern  |
| (TpCallAlertingMechanism)         |                          | to use.  |
|                                   |                          | When present in an INVITE request, the   |
|                                   |                          | Alert-Info header field specifies an   |
|                                   |                          | alternative ring tone to the UAS. When   |
|                                   |                          | present in a 180 (Ringing) response, the   |
|                                   |                          | Alert-Info header field specifies an   |
|                                   |                          | alternative ring back tone to the UAC.   |
| CallAppNetworkAccessType          | N/A                      | Indicates the network access type (e.g.  |
| (TpCallNetworkAccessType)         |                          | ISDN)  |
|                                   |                          | Not mapped. No valid value for SIP in this   |
|                                   |                          | parameter  |
| CallAppTeleService                | SDP                      | Indicates the tele service (e.g. telephony).   |
| (TpCallTeleService)               |                          | Specifies the type of media indicated in the   |
|                                   |                          | incoming SDP e.g. data, audio, video,  |
|                                   |                          | messaging.   |
| CallAppBearerService              | SDP                      | Indicates the bearer services (e.g. 64kbit/s   |
| (TpCallBearerService)             |                          | unrestricted data), this information is carried  |
|                                   |                          | in SDP under each media type e.g. codec,   |
|                                   |                          | bandwidth, interleaving  |
| CallAppPartyCategory              | N/A                      | The category of the calling party.   |
| (TpCallPartyCategory)             |                          | Not mapped.  |
|                                   |                          | Not defined in SIP   |
| CallAppPresentationAddress        | May be SIP From          | The address to be presented to other call  |
| (TpAddress)                       | header field ?           | parties.   |
|                                   | This may also be the     | In case the SIP From header and SIP  |
|                                   | optional STRING          | Contact are different, The From header field   |
|                                   | associated to the URI    | may be seen as presentation Address since  |
|                                   | (similar to the name you | the UA will only use the contact or via  |
|                                   | can associate to an e-   | address to decide the routing destination.   |
|                                   | mail address)            |  |
| CallAppGenericInfo                | ""N/A                    | Carries unspecified service-service  |
| (TpString)                        |                          | information  |
|                                   |                          | Service related information transferred over   |
|                                   |                          | ISC from SCS to S-CSCF is not allowed in   |
|                                   | N1/A                     | 3GPP Release 5.  |
| CallAppAdditionalAddress          | N/A                      | Indicates an additional address.   |
| (TpAddress)                       | Deguaat UDI ar D         | No mapping: Not fined in SIP   |
| CallAppOriginalDestinationAddress | Request-URI or P-        | Contains the original address specified by   |
| (TpAddress)                       | Called-Party-ID          | the originating user when launching the call.  |
|                                   |                          | When the SCS receives an INVITE, if the P-   |
|                                   |                          | Called-Party-ID header is present, then the  |
|                                   |                          | SCS uses this header to identify the target  |
|                                   |                          | address in the resulting outgoing INVITE. If<br>not, then the SCS uses the Request-URI |
|                                   |                          |  |
| Coll A nn Doding a ddroeg         |                          | instead.<br>Contains the address of the user from which                                |
| CallAppRedirectingAddress         | N/A                      |  |
|                                   |                          | the call is diverting.   |

## 6.5 TpCallError

| To TpCallError                                      | From SIP   | Remarks   |
|---|--|---|
| ErrorTime (TpDateAndTime)                           | N/A  | Time should be provided locally by the OSA SCS.   |
|   |  | Note:<br>In order to have the accurate time, the<br>Timestamp header field may be added to the<br>SIP send by the participant or the SIP server.<br>However, it is not possible to rely on<br>times tamp to be received in message. |
| ErrorType (TpCallErrorType)                         | See Table 6-6:<br><b>TpCallErrorType</b> mapping<br>table from SIP |   |
| AdditionnalErrorInfo<br>(TpCallAdditionalErrorInfo) | N/A  | See also TpCallErrorType  |

#### Table 6-5: TpCallError Table mapping

## 6.6 TpCallErrorType

#### To: TpCallErrorType From: SIP Remark P\_CALL\_ERROR\_UNDEFINED Undefined Undefined; the method failed or was refused, but no specific reason can be given. The call was not in a valid state for the P\_CALL\_ERROR\_INVALID\_STATE 481 Call/ Transaction Does requested operation Not Exist 491 Request Pending P\_CALL\_ERROR\_INVALID\_ADDRESS The operation failed because an invalid 404 Not Found, 413 Request Entity address was given *Too Large* 414 Request URI Too Long 416 Unsupported URI Scheme 484 Address Incomplete 485 Ambigous 488 Not Acceptable Here 604 Does Not Exist Anywhere P\_CALL\_ERROR\_RESOURCE\_UNAVAIL 503 Service There are not enough resources to ABLE Unavailable complete the request successfully 606 Not Acceptable

#### Table 6-6: TpCallErrorType Table mapping

## 6.7 TpCallEventInfo

Table 6-7: TpCallEventInfo Table mapping

73

| To: TpCallEventInfo                    | From: SIP         | Remark                           |
|--|-------------------|----------------------------------|
| <b>CallEventType</b> (TpCallEventType) | See Table 6-9:    |                                  |
|  | TpCallEventType   |                                  |
|  | mapping from SIP. |                                  |
| AdditionalCallEventInfo                | See Table 6-9:    |                                  |
| (TpCallAdditionalEventInfo)            | TpCallEventType   |                                  |
|  | mapping from SIP. |                                  |
| CallMonitorMode                        | See Table 6-13:   |                                  |
| (TpCallMonitorMode)                    | TpCallMonitorMode |                                  |
|  | mapping from SIP. |                                  |
| CallEventTime                          | N/A               | Timestamp provided by OSA SCS at |
| (TpDateAndTime)                        |                   | event reporting.                 |

# 6.8 TpCallEventRequest

| To TpCallEventRequest               | From SIP                            | Remark |
|-------------------------------------|-------------------------------------|--------|
| CallEventType (TpCallEventType)     | See Table 6-9:                      |        |
|                                     | TpCallEventType<br>mapping from SIP |        |
| AdditionalCallEventCriteria         | See Table 6-1:                      |        |
| (TpAdditionalCallEventCriteria)     | TpAdditionalCallEvent               |        |
|                                     | Criteria                            |        |
|                                     | mapping from SIP                    |        |
| CallMonitorMode (TpCallMonitorMode) | See Table 6-13:                     |        |
|                                     | TpCallMonitorMode                   |        |
|                                     | mapping from SIP                    |        |

#### Table 6-8: TpCallEventRequest Table mapping

# 6.9 TpCallEventType

| To TpCallEventType                                   | From SIP          | Remark  |
|--|-------------------|---|
| P CALL EVENT UNDEFINED                               | N/A               | No mapping from SIP.  |
| P_CALL_EVENT_ORIGINATING_CALL_ATTEMP                 | INVITE            | Originating Call Leg event.                                   |
| Т  |                   | Not applicable to SIP; would                                  |
|  |                   | mean an empty To: header.                                     |
| P_CALL_EVENT_ORIGINATING_CALL_ATTEMP<br>T AUTHORISED | INVITE            | Originating Call Leg event.                                   |
| P CALL EVENT ADDRESS COLLECTED                       | INVITE            | Originating Call Leg event.                                   |
|  |                   | No direct mapping to any SIP                                  |
|  |                   | Method/Response.  |
|  |                   | Correspond to the point in                                    |
|  |                   | processing where INVITE is                                    |
|  |                   | received and no location service                              |
|  |                   | lookup performed yet, i.e. before                             |
|  |                   | destination address determined.                               |
| P_CALL_EVENT_ADDRESS_ANALYSED                        | INVITE            | Originating Call Leg event.                                   |
|  |                   | No direct mapping to any SIP                                  |
|  |                   | Method/Response.  |
|  |                   | Correspond to the point in<br>processing where INVITE is      |
|  |                   | received and destination address                              |
|  |                   | is determined after location                                  |
|  |                   | service lookup has been                                       |
|  |                   | performed.  |
| P_CALL_EVENT_ORIGINATING_SERVICE_COD                 | INVITE            | Originating Call Leg event.                                   |
| E  |                   | RE-INVITE case - mapping ffs.                                 |
| P_CALL_EVENT_ORIGINATING_RELEASE                     | BYE, CANCEL       | Originating Call Leg event.                                   |
|  | See               | Request for termination of                                    |
|  | corresponding     | session from calling party.                                   |
|  | Table for details |   |
| P_CALL_EVENT_TERMINATING_CALL_ATTEMP                 | INVITE            | Terminating Call Leg event.                                   |
| Т  |                   | Incoming INVITE received at<br>destination requesting the     |
|  |                   | termination of the session (i.e.                              |
|  |                   | dialogue invitation request) for                              |
|  |                   | callee.   |
| P_CALL_EVENT_TERMINATING_CALL_ATTEMP                 | INVITE            | Terminating Call Leg event.                                   |
| T_AUTHORISED   |                   | Incoming INVITE received at                                   |
|  |                   | destination requesting the                                    |
|  |                   | establishment of the terminating                              |
|  |                   | session for the callee  |
| P_CALL_EVENT_ALERTING                                | SIP: 180          | Terminating Call Leg event.                                   |
|  | Ringing           | The user agent receiving the<br>INVITE is trying to alert the |
|  |                   | callee. This response may be                                  |
|  |                   | used to initiate local ring-back for                          |
|  |                   | the caller.   |
|  |                   | Note: Implies that the  |
|  |                   | corresponding INVITE request                                  |
|  |                   | passed through the OSA SCS                                    |
| P_CALL_EVENT_ANSWER                                  | 200 OK for        | Terminating or Originating Call                               |
|  | INVITE            | Leg event.  |
|  |                   | A 200 OK for INVITE means the                                 |
|  |                   | call is answered by called user.                              |
|  |                   | Note: Implies that the<br>corresponding INVITE request        |
|  |                   | passed through the OSA SCS.                                   |
| P_CALL_EVENT_TERMINATING_RELEASE                     | BYE,              | Terminating Call Leg event.                                   |
|  | 4xx, 5xx, 6xx     | Request for termination of                                    |
|  | See               | session (i.e. release of dialogue)                            |
|  | corresponding     | from called party/destination.                                |
|  | Table for details |   |
|  | 3xx responses     | Terminating Call Leg event.                                   |

### Table 6-9: TpCallEventType Table mapping

|   |                   | This status codes are used to<br>indicate that the call is being<br>redirected to a different (set of)<br>destination(s).<br>The redirection address<br>contained in the responseContact<br>header in the 3xx response is to<br>be reported in the<br>CALL_EVENT_REDIRECTED<br>event (ForwardAddress field<br>additional event info) to the<br>application. |
|---|-------------------|---|
| P_CALL_EVENT_TERMINATING_SERVICE_COD<br>E | N/A               | Terminating Call Leg event.   |
| P_CALL_EVENT_QUEUED                       | SIP:182<br>Queued | Terminating Call Leg event.<br>In case of ISC, implies that the<br>corresponding INVITE request<br>passed through the OSA SCS.  |

## 6.10 TpCallInfoType

#### Table 6-10: TpCallInfoType Table mapping

| From: TpCallInfoType  | From: SIP  | Remark  |
|---|--|---|
| P_CALL_INFO_UNDEFINED   | N/A  | -Undefined  |
| P_CALL_INFO_TIMES   | N/A  | - Relevant call time  |
| P_CALL_INFO_RELEASE_CAUSE   | See Table 6-17, 6-18:<br><b>TpReleaseCause</b><br>for mapping from / to<br>SIP | - Call release cause  |
| P_CALL_INFO_INTERMEDIATE  | N/A  | <ul> <li>Send only intermediate reports.</li> <li>When this is not specified the information<br/>report will only be sent to the application<br/>when the call has ended.</li> <li>When intermediate reports are requested a<br/>report will be sent between follow-on calls,<br/>i.e. when a party leaves the call.</li> </ul> |
| Note: Defines the type of call information requested and reported. The values may be combined (logical 'OR'). |  |   |

# 6.11 TpCallLegInfoType

#### Table 6-11: TpCallLegInfoType Table mapping

| From: TpCallLegInfoType   | From: SIP                | Remark                                    |
|---|--------------------------|---|
| P_CALL_LEG_INFO_UNDEFINED                                       | N/A                      | Undefined                                 |
| P_CALL_LEG_INFO_TIMES   | N/A                      | Relevant call times                       |
| P_CALL_LEG_INFO_RELEASE_CAUSE                                   | See Table 6-17           | Call leg release cause                    |
| P_CALL_LEG_INFO_ADDRESS   | See Table 6-2            | Call leg connected address.               |
| P_CALL_LEG_INFO_APPINFO   | N/A                      | Call leg application related information  |
| Note: Defines the type of call leg in<br>logical 'OR' function. | nformation requested and | reported. The values may be combined by a |

## 6.12 TpCallLegConnectionProperties

| From:<br>TpCallLegConnectionProperties | To: SIP                                  | Remark   |
|--|--|--|
| P_CALLLEG_ATTACH_IMPLICITLY            | N/A                                      | SIP 200 OK message directly sent.<br>It means that the callLeg should be implicitly<br>attached to the call. In this case, the<br>mapping to SIP is done naturally since in<br>SIP, the natural behaviour is to start media<br>session with others parties in the call once<br>the signalling is established (INVITE, 200<br>OK, ACK)  |
| P_CALLLEG_ATTACH_EXPLICITLY            | Putting media stream in<br>SDP inactive. | It means that the callLeg should be explicitly<br>attached to the call. In this case, the<br>mapping to SIP is done so as to start media<br>session with putting the media stream<br>inactiveonce the dialog is established<br>(INVITE with SDP "on hold", 200 OK, ACK)<br>Attach method need to be called by the<br>application to establish the media<br>connection. See description for<br>attachMedia(). |

## 6.13 TpCallMonitorMode

#### Table 6-13: TpCallMonitorMode Table mapping

| From TpCallMonitorMode             | To SIP                                      | Remarks  |
|------------------------------------|---|--|
| P_CALL_MONITOR_MODE_INTERRUPT      | N/A<br>Processing                           | SIP Server set to observe for SIP event as requested<br>and if encountered interrupt SIP processing, notify the  |
|                                    | interrupted                                 | application and await a request to resume processing.  |
| P_CALL_MONITOR_MODE_NOTIFY         | N/A<br>Processing<br>Notify And<br>Continue | SIP server set to observe for SIP event as requested<br>and if encountered notify the application.; SIP<br>Processing continues.                           |
| P_CALL_MONITOR_MODE_DO_NOT_MONITOR | N/A<br>Processing<br>transparent            | SIP server set not to observe for SIP event –no<br>application interest.<br>It implies there is no initial filtering for the associated<br>indicated event |

## 6.14 TpCallNotificationReportScope

| To: TpCallNotificationReportScope        | From SIP               | Remark                                      |
|--|------------------------|---|
| DestinationAddress (TpAddressRange)      | SIP Request-URI        | UEs can put anything into From and To       |
| If transaction issued from caller (e.g.  | header field           | header which is untrustful, so From and To  |
| INVITE)                                  | for originating case   | header can not be used to identify the      |
| OR                                       | or P-Called-Party-ID   | originating address or destination address. |
| OriginatingAddress, if transaction from  | header for terminating |   |
| callee (e.g. Re-INVITE, BYE)             | case                   |   |
| OriginatingAddress                       | SIP From header field  | Depends on applied filtering criteria       |
| (TpAddressRange)                         | URL                    |   |
| If transaction from caller (e.g. INVITE) |                        |   |
| OR                                       |                        |   |
| DestinationAddress, if transaction       |                        |   |
| issued from caller (e.g. Re-INVITE,      |                        |   |
| BYE)                                     |                        |   |
| NotificationCallType                     | N/A                    | Indicates if the notification was reported  |
| (TpNotificationCallType)                 |                        |   |

#### Table 6-14: TpCallNotificationReportScope Table mapping

## 6.15 TpCallNotifiationRequest

#### Table 6-15: TpCallNotificationRequest Table mapping

| From: TpCallLegInfoType  | To: SIP                | Remark  |
|--|------------------------|---|
| CallNotificationScope  |                        |   |
| (TpCallNotificationScope):   |                        |   |
| DestinationAddress   | URL schemes allowed in | Parameter specific to filtering criteria (event |
| (TpAddressRange)   | RFC 3261               | triggering) of destination address              |
|  | (see NOTE)             | information. Address plan that can only be      |
|  |                        | accepted are SIP URLs or tel URLs.              |
| OriginatingAddress   | SIP URL                | Parameter specific to filtering criteria (event |
| (TpAddressRange)   | (see NOTE)             | triggering) of originating address information  |
|  |                        | (like e.g. in From header Field in SIP          |
|  |                        | messaging). Address plan can be any,            |
|  |                        | which is allowed in RFC 3261.                   |
| CallEventsRequested (set):   | See Table 6-8:         |   |
| (TpCallEventsRequest (set)   | TpCallEventRequest     |   |
| Note: A set of   | mapping from SIP       |   |
| TpCallEventRequest   | -                      |   |
| Note: The SIP server responsible for event filtering (e.g. S-CSCF) is to monitor for SIP events requested to |                        |   |
| be notified if encountered to  | the application.       |   |

## 6.16 TpCallTreatmentType

#### Table 6-16: TpCallTreatmentType mapping

| TpCallTreatmentType  | To SIP                          | Remark   |
|--|---------------------------------|--|
| P_CALL_TREATMENT_DEFAULT   | undefined                       | Depends on any applied default   |
| P_CALL_TREATMENT_RELEASE   | SIP: 503 Service<br>Unavailable | Service Unavailable response sent to deny<br>invite request for a new session .Already<br>established call sessions are not affected |
| P_CALL_TREATMENT_SIAR  | SIP: 503 Service<br>Unavailable | BYE only after user interaction if it implies and<br>established session (e.g. to MRF) Service                                       |
|  | or<br>BYE                       | Unavailable response sent to deny invite request for a new session.  |
| Note: Already established call sessions should not be affected by the overload call treatment. |                                 |  |

## 6.17 TpReleaseCause, mapping to SIP response

| From: TpReleaseCause   | To: SIP  | Remark  |
|--|--|---|
| P_UNDEFINED  | N/A  |   |
|  | See Note 3   |   |
| P_USER_NOT_ AVAILABLE  | 480 Temporarily  | The callee is currently unavailable.  |
|  | Unavailable  | Normal call clearing, unspecified reason.   |
|  |  | Note: No support for inclusion of additional<br>information in the Retry-After header.<br>This header in the response may indicate a<br>better time to call.  |
| P_BUSY   | 486 Busy Here  | The callee is currently not willing or able to take additional calls (user busy).   |
|  |  | Note: No support for include additional<br>information in the Retry-After header.<br>This header in the response may indicate a<br>better time to call.   |
| P_NO_ANSWER  | 603 Decline  | The callee explicitly does not wish to or<br>cannot participate in the call.<br>Note: No support for include additional<br>information in the Retry-After header.<br>This header in the response may indicate a<br>better time to call. |
| P_NOT_REACHABLE  | 480 Temporarily<br>Unavailable                             | The callee is currently unavailable.<br>The user is absent or not reachable e.g. MS<br>turned off or out of coverage area.  |
| P_ROUTING_FAILURE  | 404 Not Found  | The user does not exist at the domain<br>specified in the Request-URI. This status is<br>also returned if the domain in the Request-<br>URI does not match any of the domains<br>handled by the recipient of the request.               |
| P_PREMATURE_DISCONNECT   | N/A<br>See Note 3  |   |
| P_DISCONNECTED   | N/A<br>See Note2.<br>See Note 3                            | Normal call clearing.<br>Recommended value when an established session is to be released.   |
| P_CALL_RESTRICTED  | 403 Forbidden  |   |
| P_UNAVAILABLE_RESOURCE   | 503 Service Unavailable                                    |   |
| P_GENERAL_FAILURE  | 500 Server Internal Error                                  |   |
| P_TIMER_EXPIRY   | 408 Request Timeout  |   |
| Note 1: SIP CANCEL will be sent if a<br>release() method independe | ny pending invitations (INVI<br>nt of TpReleaseCause value |   |
|  |  | s to be released in response to the release()<br>r, the recommended value is in this case   |
| Note 3: Where no mapping is define                                 | d, a default mapping to 480 T                              | emporarily Unavailable is recommended.  |

## Table 6-17: TpReleaseCause Table mapping to SIP

## 6.18 TpReleaseCause, mapping from SIP

| From: TpReleaseCause   | To: SIP                 | Remark  |
|------------------------|-------------------------|---|
| P_UNDEFINED            | N/A                     | No mapping                                      |
| P_USER_NOT_AVAILBLE    | 404 Not Found           | The callee is unavailable.                      |
|                        | 410 Gone                | e.g. the address of callee might have been      |
|                        | 604 Does Not Exist      | changed.  |
|                        | Anywhere                |   |
| P_BUSY                 | 486 Busy Here           | The callee is not able or not willing to accept |
|                        | 600 Busy EveryWhere     | additional call                                 |
| P_NO_ANSWER            | 603 Decline             | The callee explicitly does not wish to or       |
|                        |                         | cannot participate in the call.                 |
| P_NOT_REACHABLE        | 480 Temporarily         | User is not logged in or user's terminal is out |
|                        | Unavailable             | of radio coverage.                              |
| P_ROUTING_FAILURE      | 400 Bad Request,        |   |
|                        | 420 Bad Extension,      |   |
|                        | 482 Loop Detected,      |   |
|                        | 483 Too Many Hops       |   |
|                        | 484 Address Incomplete  |   |
|                        | 485 Ambiguous,          |   |
| P_PREMATURE_DISCONNECT | SIP CANCEL              | Pending invitation (INVITE) abandoned by        |
|                        | 480 Temporarily         | caller before answer (i.e. before the request   |
|                        | Unavailable             | has been acknowledged (ACK)) or user's          |
|                        |                         | terminal is out of radio coverage.              |
| P_DISCONNECTED         | SIP BYE                 | Normal call clearing                            |
| P_CALL_RESTRICTED      | 403 Forbidden           |   |
| P_UNAVAILABLE_RESOURCE | 503 Service Unavailable |   |
| P_GENERAL_FAILURE      | 500 Server Internal     |   |
|                        | Error,                  |   |
|                        | 501 Not Implemented,    |   |
|                        | 502 Bad Gateway,        |   |
|                        | 505 Version Not         |   |
|                        | Supported               |   |
| P_TIMER_EXPIRY         | 408 Request Timeout,    |   |
|                        | 504 Gateway Timeout     |   |

## Table 6-18: TpReleaseCause Table mapping

## 6.19 TpAoCInfo

#### Table 6-19: TpAoCInfo Table mapping

| From: TpAoCOrder  | To: SIP         | Remark                                   |  |
|---|-----------------|--|--|
| ChargeOrder (TpAoCOrder)  | See Table 6-20: |  |  |
|   | TpAocOrder      |  |  |
| Currency (TpString)   | N/A             | Currency unit according to ISO-4217:1995 |  |
| Note: Defines the Sequence of Data Elements that specify the Advice Of Charge information to be sent to |                 |  |  |
| the terminal.   |                 |  |  |

#### 6.20 TpAoCOrder

### Table 6-20: TpAoCOrder Table mapping

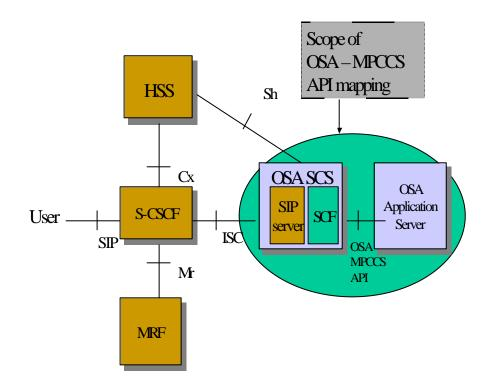
80

| From: TpAoCOrder                 | To: SIP                           | Remark                                      |  |
|----------------------------------|-----------------------------------|---|--|
| TpAoCOrderCategory:              | -                                 |   |  |
| P_CHARGE_ADVICE_INFO             | N/A                               |   |  |
| (TpChargeAdviceInfo)             |                                   |   |  |
| P_CHARGE_PER_TIME                | N/A                               |   |  |
| (TpChargePerTime)                |                                   |   |  |
| P_CHARGE_NETWORK                 | N/A                               |   |  |
| (TpString)                       |                                   |   |  |
| Note: In release 5, how to trans | mit AoC information to UE using I | ISC is not addressed, it maybe addressed in |  |
| future release.                  | -                                 | -   |  |

# Annex A: Introduction to API Mapping for OSA MPCCS

# A.1 OSA Service Provision for MPCCS in IMS

The figure below depicts an overall view of how MPCC services can be provided.



#### Figure A-1: Functional architecture for support of MPCCS Service Provision for IP Multimedia subsystem

The OSA Service Capability Server (OSA SCS) is the "controlling entity" and the Serving-Call Session Control Function (S-CSCF) is the "controlled entity" .The MRF is the Media Resource Function. (MRF).

ISC: This reference point is the Internal Service Control Interface, used between the S-CSCF and the OSA SCS. The ISC interface is based on Session Initiation Protocol (SIP), which is specified in 3GPP TS 24.229[12].

Cx: The Cx reference point supports information transfer between CSCF and HSS. The protocol used between the S-CSCF and HSS (Cx Interface) is specified in 3GPP TS 29.228[8].

Sh: The Sh reference point supports information transfer between OSA SCS and HSS. The protocol used between the OSA SCS and HSS (Sh Interface) is defined in 3GPP TS 29.328 [15].

Mr: This reference point allows interaction between an S-CSCF and an MRF (i.e. the Media Resource Function controller, MRFC). The protocol used for the Mr reference point is based on SIP, which is specified in 3GPP TS 24.229[12].

Filtering is done in the S-CSCF on SIP initial request messages only. It can e.g. be based upon:

- Any initial known or unknown SIP method (e.g. REGISTER, INVITE, SUBSCRIBE, MESSAGE);

- Direction of the request is with respect to the served user either mobile originated (MO) or mobile terminated (MT) to registered user; or mobile terminated to unregistered user;
- Session description information;
- The present/absent content of a particular SIP header.

Filter Criteria (FC) is the information the S-CSCF receives from the HSS that defines the criteria based on which the S-CSCF shall send the SIP initial request to the OSA SCS. Then the application can decide whether to be in the path of all the subsequent SIP messages of this dialog or not. For more detail on initial filter criteria and triggering mechanisms in the S-CSCF, see 3GPP TS 23.218 [6].

Initial Filter Criteria (iFC) are filter criteria that are stored in the HSS as part of the user profile and are downloaded together with addresses of the assigned application servers (e.g., OSA SCS addresses) via the Cx interface to the S-CSCF upon user registration or upon a terminating initial request for an unregistered user if unavailable. They represent a provisioned subscription of a user to an application. Application server specific data is also exchanged between HSS and the OSA SCS during registration via Sh interface.

After downloading the User Profile from the HSS, the S-CSCF accesses the filter criteria. Initial Filter Criteria are valid throughout the registration lifetime of a user or until the User Profile is changed.

## A.2 MPCCS

## A.2.1 Introduction

The MPCCS allows an application to establish multi-party calls where several legs can simultaneously be connected.. In fact, the MPCCS as defined, allows application to create a leg and to route it. In SIP, to establish a session it requires at least two SIP endpoints (UAs).

MPCCS which beside 2-party call encompasses application initiated 1 party and multi-party calls can be mapped to SIP implying the OSA SCS behaves as a SIP application server on the ISC interface.

## A.2.2 SIP Server Roles in OSA SCS

## A.2.2.1 Introduction

The OSA SCS behaves as a SIP server toward the ISC interface.

The SIP application server hereby may act in different roles or modes The role of UAC and UAS as well as proxy and redirect servers are defined on a transaction-by-transaction basis.

For example, the user agent initiating a call acts as a UAC when sending the initial INVITE request and as a UAS when receiving a BYE request from the callee.

Similarly, the same software can act as a proxy server for one request and as a redirect server for the next request.

However, besides these modes of operation for more advanced service application demands also the Back-to-Back User Agent (B2BUA) and 3<sup>rd</sup> Party controller modes have been defined.

The OSA SCS possible different modes of SIP server operation is described in the following.

## A.2.2.2 OSA SCS acting as a SIP Proxy server

In this mode of operation the incoming SIP Request is proxied by the S-CSCF to the OSA SCS, which then acts as a SIP proxy server proxying the Request back to the S-CSCF which then proxies it towards the destination.

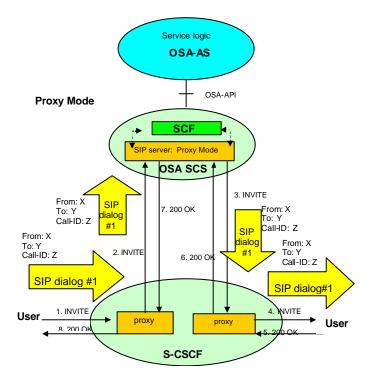


Figure A-2: Example OSA SCS Proxy Server Mode operation

- Scope:

Service applications that need to manipulate data conveyed in the SIP signalling between a UAC and a UAS, like changing destination address (call forwarding services), but do not demand to intervene on the call as such.

During the proxy operation the OSA SCS may add, remove or modify the header contents contained in the SIP request according to the Proxy rules specified in [14].

Applicable for 2-party calls. However, forking may occur resulting in more SIP dialogues being established between the Caller) UAC and 2 or more callees (UASs).

- Constrains:

The control and visibility of forking in the application is not currently covered by the OSA API MPCCS.

## A.2.2.3 OSA SCS acting as Redirect server

In this mode of operation the incoming SIP Request is proxied by the S-CSCF to the OSA SCS which then acts as a Redirect Server as specified in [14].

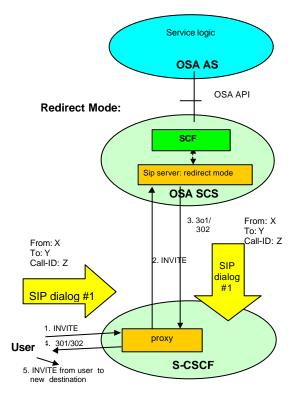


Figure A-3: Example OSA SCS Redirect Server Mode operation

- Scope:

Service applications that need to request a redirection of a call by the network to a new destination, e.g. due to number changed (callee moved). Hereby the application is to provide the new contact address(es) and leave the call.

During the Redirect operation the OSA SCS may terminate the dialog by requesting a call redirection given a list of 1 or more possible new addresses to contact contained in the redirection response request according to the Redirect rules specified in [14].

- Constrains:
- NOTE: The control and possibility of requesting a redirection (3xx response) is not currently supported by the OSA MPCCS API.

## A.2.2.4 OSA SCS acting as UA

- ?? SIP User Agent Terminating (UAt) In this mode of operation the incoming SIP Request is proxied by the S-CSCF to the OSA SCS which then acts as a terminating UA (UAS) as specified in [14].
- ?? SIP User Agent Originating (UAo)In this mode of operation the OSA SCS acts as an originating UA (UAC) as specified in [14] and generates a SIPRequest which it sends to the S-CSCF which then proxies it towards the destination.




Figure A-4: Example OSA SCS User Agent Server Mode operation

- Constrains:
- NOTE: Any direct control of media resources by the OSA SCS when acting as UA is outside the scope of this specification.

## A.2.2.5 OSA SCS acting as a B2BUA

In this case the controller, i.e. the OSA SCS, takes over the ownership of the call set-up by a different party by acting as a Back-to-Back User Agent (B2BUA). The OSA SCS looks deceptively like a proxy, but it is not. The OSA SCS acts as a UAS for the INVITE received from caller (UAC), and then as a UAC when it initiates a call to the callee (UAS).

In this case the incoming SIP Request is proxied by the S-CSCF to the OSA SCS which then generates a new SIP Request for a different SIP dialog which it sends to the S-CSCF which then proxies it towards the destination. In this mode the OSA SCS behaves as a B2BUA for the multiple SIP dialogs as specified in [14].

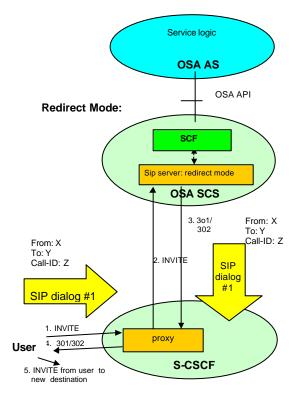


Figure A-5: Example OSA SCS B2BUA Server Mode operation

- Usage:

Service applications that need advanced signalling control, i.e. the capability to intervene on a call. Some examples may be applications that needs to release a call (e.g. prepaid service) or a single user, or add or replace a user (follow-on call), or needs to generate messages during the call or act on mid-call events from a call party (e.g. re-INVITE).

- EXAMPLE: Pre-Paid card service runs out of money: the application may generate some message to the user and/or release the user.
- Constrains:

The mode B2BUA is to be determined based on SIP requests messages. It is not allowed in this release that a proxy can change to a B2BUA in the middle of a dialog, unless the purpose of doing this is to release a dialog. Where it cannot be known in advance if the application demands Proxy mode or B2BUA mode, the default should for the OSA SCS be to act as a B2BUA.

NOTE: Notice that the end-to-end call (SIP dialogue) between caller and callee will become divided t into a multitude of different "end-to-end" calls (SIP dialogues), where the B2BUA concept is applied.

## A.2.2.6 OSA SCS acting as a 3rd Party Controller

In this mode the OSA SCS generates a new SIP Request for a different SIP dialog and sends it to the S-CSCF which then proxies it towards the destination. The OSA SCS may generate one or more different SIP dialogues in this way. This may be combined with the OSA SCS behaviour as a B2BUA for the multiple SIP dialogs as specified in RFC3261 [14], i.e. when more than 2 parties are involved in the call.

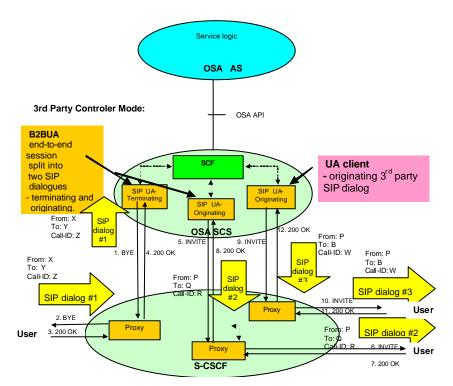


Figure A-6: Example OSA SCS 3<sup>rd</sup> Party Controller Server Mode operation

- Usage:

Application initiated one party, two-party and multi-party calls.

It may also be associated with B2BUA mode of operation, e.g. where the application demands to invite a 3<sup>rd</sup> part into a 2-party.

- Constrains:

The control of media resources for application initiated calls is outside the scope of this specification.

## A.2.3 SIP Server Role Mode Transitions

Figure 5 provides an overview of the states and transitions of the FSM for Call Control Signalling Terminations. These states and transitions are more precisely defined in the following clauses.

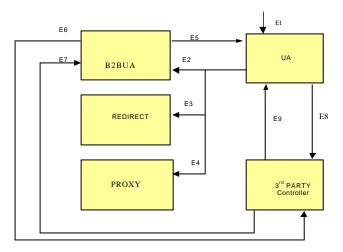


Figure A-7: Operation Mode for the OSA SCS

The server mode diagram above for the OSA SCS shows the possible mode transitions. It contains the following transitions (events):

Incoming Invite received from the network (caller) or E1 request received from the application to initiate a call "out of the blue". detected E2 Application request to act as B2BUA on call received from the network Application request to act as Redirect server on call received from the network E3 Application request to act as Proxy server on call received from the network E4 Application request to act as single UA on call received from the network E5 Application request to act as 3<sup>rd</sup> Party controller on call received from the network Application request to act as B2BUA on call received from the network Application request to act as 3<sup>rd</sup> Party controller on call initiated from application Application request to act as single UA. E6 E7 E8 E7

## Annex B: SDP in SIP at application controlled calls for OSA MPCCS API

## B.1 Introduction

A mechanism is needed that allows a controller like OSA SCS to create, modify, and terminate calls with other entities.. Third party call control refers to the ability of one entity, in this case the OSA SCS to create a call in which communications are actually between other parties. A SIP mechanism for accomplishing third party call control that does not require any extensions or changes to SIP is presented. It is merely an application of the tools enabled through the SIP specification RFC 3261 [14]. It enables a controller like the OSA SCS to create calls/sessions with any entity that contains a normal SIP User Agent. Annex B is based upon the principles described in: I-D "Third Party Call Control in SIP" ftp://ftp.nordu.net/internet-drafts/draft-rosenberg-sip-3pcc-03.txt

## B.2 OSA SCS and Application based Call and Media Control

Third party call control is a set of good design patterns for how to implement a service that needs to be in control of a session. The B2BUA mechanism is just one pattern that the 3rd party call controller can use to get control of a session. A B2BUA is a mechanism that allows a controller to take over the control of a session initiated by another party. Once in control it can control the session by generating requests and responses on the different call-legs. OSA SCS can of course also at all times initiate a session or a new transaction within a given SIP dialogue hereby acting as a User Agent or 3<sup>rd</sup> party call controller.

The basic principle behind the third party mechanism applied for OSA MPCCS application initiated calls is simple. The OSA SCS acting as a controller on request from the OSA application first calls one of the users, A, and presents the INVITE without any media. When this call is complete, the OSA SCS has the SDP needed to communicate with user A. The OSA SCS can then, if so requested by the OSA application, use SDP A to establish a call to user B. When this call is completed, the OSA SCS has the SDP needed to communicate with user B. This information is then passed to user A. The result is that there is on request from the application established an OSA call leg (SIP dialogue) between the OSA SCS and user A, and a call leg (SIP dialogue) between the OSA SCS and user B, but media between user A and user B.

The aim here is to keep the OSA application based session control for MPCCS as simple as possible, but also generally useable, and avoid SDP awareness in the OSA SCS acting as the controller..

In the following some example scenarios for illustrating a possible handling of SDP in SIP at OSA MPCCS application controlled call sessions are given.

- Note 1: A user may herein be presented by any entity that contains a normal SIP User Agent. For example a user could be represented by an ordinary call party (e.g. SIP enabled phone/PC), a gateway or a network entity like e.g. a Conference Server or MRF.
- Note 2: Where an OSA application demands to control (e.g. restrict call to a given media type (e.g. voice),) which media types should be allowed on a call, it can also use the Multimedia Call Control Service (MMCCS), which enhances the MPCCS with multimedia control capabilities (allows e.g. the application to bar certain media type(s)).

# B.3 Example OSA SCS Application initiated One-Party Call

An example of an application initiated One-Party Call could be a booked "wake -up call" or "reminder call", i.e. a call that is to be set-up at a predefined time and date from the network initiated by an OSA application using the MPCCS.

The recommended flow is as follows: The application requests a call to be set-up to user A. The OSA SCS sends an INVITE to the user A, without any SDP (it means that the OSA SCS does not need to assume anything about the media of the devices). User A responds with its SDP a1, in a 200 OK, which is immediately ACK'ed with an on-hold SDP generated by the OSA SCS.

A flow example for a One Party call set-up from application is illustrated in the figure below:

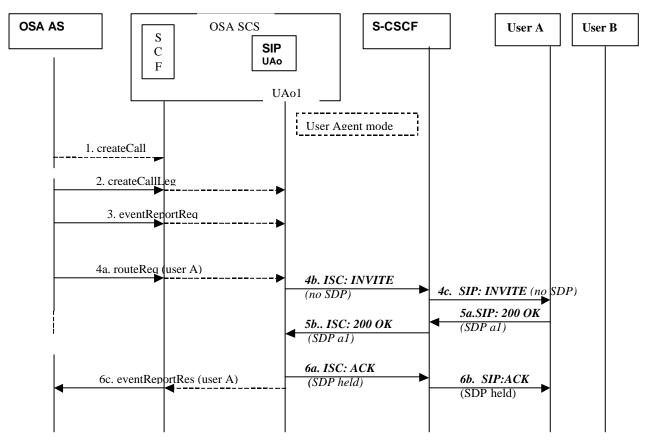


Figure B-1 Example Initiating OSA SCS Flow for One Party call Set-up

A description for the flow is given below:

- 1: This message requests the OSA SCS to create a call object (an object implementing the IpMultiPartyCall interface). Assuming that the criteria for creating a call object implementing the IpMultiPartyCall interface (e.g. load control values not exceeded) is met it is created.
- 2: This message instructs the OSA SCS to create a call leg (the object implementing the IpMultiPartyCall interface) for user A.
- 3: This message requests the call leg for user A to inform the application when the call leg answers the call.
- 4a: The created OSA terminating call leg is requested to route the call/session to the specified destination for user A.
- 4b: The OSA SCS acting as a logical UAo1 generates an INVITE request message with no SDP on the ISC interface to S-CSCF providing the destination address of user A. *The OSA SCS SIP server is in SIP UA Originating Endpoint mode.*
- 4c: The S-CSCF proxies the INVITE request toward user A.
- 5a: User A answers the call and responds with its SDP (SIP 200 OK including SDP a1) Note: It is here only shown that the call is answered by user A, e.g. user A accepting the incoming call and sending a 180(Ringing) back to the UAo1 on OSA SCS is omitted for simplicity reasons !..
- 5b: The S-CSCF proxies the SIP 200 OK including SDP a1 to the originating UAo1 in the OSA SCS via the ISC interface.

- 6a: The OSA SCS being the controller immediately generates an ACK with an on-hold SDP being send on the ISC interface to the S-CSCF. It hereby takes SDP a1, and generates another SDP which has the same media composition, but is on hold.
- 6b: The S-CSCF proxies the ACK with SDP on hold toward user A.
- 6c: The leg object (implementing user A's IpCallLeg interface) in OSA SCS passes the result of the call being answered back to the application in OSA AS.

#### General Remarks:

The OSA SCS operation in User Agent mode provides a central point for signalling control, as the application hereby is offered complete control over the call.

# B.4 Example OSA SCS Application initiated Two-Party Call

An example of an application initiated Two-Party Call could be a Click-to dial service, that allows a user to click on a web page when wished to speak to a customer service representative. The web-server then via some "stimuli" causes the OSA application to be invoked in order to establish a call between the user and a customer service representative. The call being set-up can be between different entities like between two phones, a phone and an IP host, or two IP hosts.

The recommended flow is as follows: First a call object is created. Then user A's call leg is created before events are requested on it for answer and then call set-up to user A is initiated as described in the application initiated One-Party call example. On answer from user A, the call is being set up to user B. On answer from Party B the media communication between user A and user B is established..

A flow example for a Two Party call set-up from the OSA application is illustrated in the figure below:

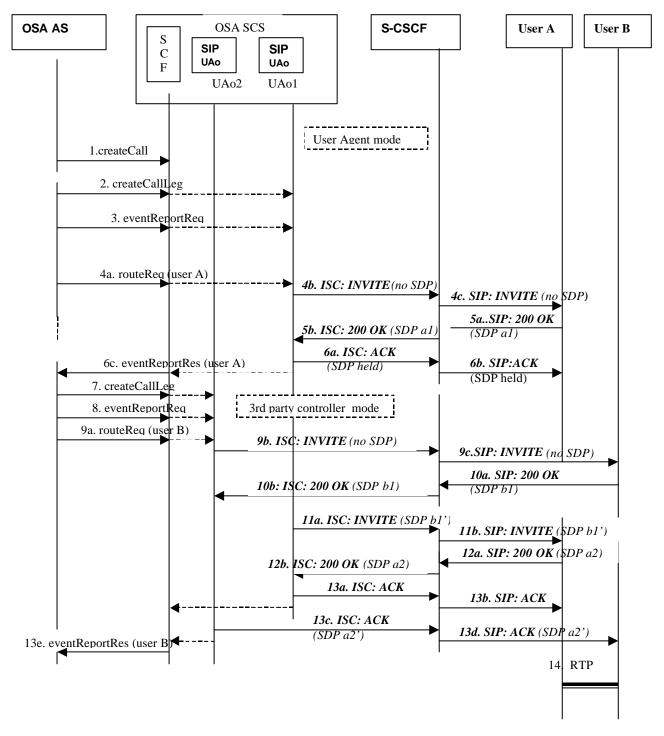


Figure B-2. Example application Initiating OSA SCS Flow for Two Party call Set-up

A description for the flow is given below:

- 1: through 6. Call set-up to user A. The flow is exactly the same as described in the previous example for Application initiated One-Party Call for user A.
- 7: This message instructs the OSA SCS (the object implementing the IpMultiPartyCall interface) to create a call leg for user B.
- 8: This message requests the call leg for user B to inform the application when the call leg answers the call.
- 9a: The created OSA terminating call leg for user B is requested to route the call/session to the specified destination for user B.

- 9b: The OSA SCS acting as a logical UAo2 generates an INVITE message with no SDP on the ISC interface to S-CSCF providing the destination address of user B. The OSA SCS SIP server is now in SIP 3<sup>rd</sup> Party Controller mode (encompassing two UA Originating Endpoints, one associated with the call leg for User A and another with the call leg for user B).
- 9c: The S-CSCF proxies the INVITE request toward user B.
- 10a: User B answers the call and responds with its SDP (SIP 200 OK including SDP b1)
- NOTE: It is here for simplicity assumed that the call is answered directly by user B, i.e. user B accepting the incoming call and sending a 180(Ringing) back to the UAo2 on OSA SCS is not shown.
- 10b: The S-CSCF proxies the SIP 200 OK including SDP b1 to the originating UAo2 in the OSA SCS via the ISC interface.
- 11a: The OSA SCS being the controller uses the SDP b1 in the 200 OK to generate an INVITE (re-INVITE) to the first user A. The re-INVITE is based on SDP b1, but may need to be reorganised to match up media lines with those previously applied for "SDP on hold", therefore denoted as SDP b1' when SDP is here send on the ISC interface to the S-CSCF for user A.
- 11b: The S-CSCF proxies the INVITE (re-INVITE with SDP b1') toward user A.
- 12a: User A responds in a 200 OK with its SDP (SIP 200 OK including SDP a2) Note: SDP a2 may be different from SDP a1 reported initially from user A.
- 12b: The S-CSCF proxies the SIP 200 OK including SDP a2 to the originating UAo1 in the OSA SCS via the ISC interface.
- 13a: The OSA SCS being the controller immediately generates an ACK for user A being send on the ISC interface to the S-CSCF.
- 13b: The S-CSCF proxies the ACK toward user A.
- 13c: The SDP a2 received in 200 OK from user A is to be passed immediately to user B. It may also need reorganization to match up media lines, i.e. therefore here denoted a2'. The OSA SCS being the controller generate an ACK with SDP a2' for user B being send on the ISC interface to the S-CSCF.
- 13d: The S-CSCF proxies the ACK with SDP a2' toward user B.
- 13e: The leg object (implementing user B's IpCallLeg interface) for user B in OSA SCS passes the result of the call being answered back to the application.
- 14: The media communication between user A and user B has been established based on exchanged SDP information.

#### General Remarks:

This first part of the flow is exactly as the one described previously for a One-Party Call.

The call flow is somewhat complicated as the OSA SCS acting as controller needs to perform some SDP manipulation as the call is requested to be set-up to B. The OSA SCS needs to perform some SDP manipulations. Specifically, it must take some SDP, and generate another SDPwhich has the same media composition, but is on hold. Secondly, it may need to reorder an SDP x, so that its media lines match up with those in some other SDP y.

However, still the OSA SCS does not need to assume anything about the supported media of the terminals. There should be no problem with timers as it must be expected that a re-INVITE will be answered quickly. As we make a re-INVITE we cannot assume anything about the SDP that will be send back in the 200 OK, that is also why no SDP is used in the initiating INVITE for user B.

Once the two party call has been established, the OSA SCS operation in 3<sup>rd</sup> party controller mode is still a central point for signalling control, it now has complete control over the call. It can e.g. on request from the application disconnect one user, disconnect all users (i.e. the call), reconnect one user to another user (e.g. a follow-on call) or connect a user to another user being e.g. a media server for an announcement or conference call.

NOTE: One issue worth mentioning is the case of a follow on call where the leg for the new callee is ringing (180) or is rejected e.g. busy (e.g. 486 "Busy Here") and the application wants this information to be conveyed to the caller. Since the OSA application initiated the call set-up this information cannot be propagated by the OSA SCS toward the caller. However, one way to inform the caller could be by connection of the user (caller) to a media server for e.g. an announcement or tone sending.

Once the calls are established, both user A and user B believe they are in a single point-to-point call with some control system (assuming the OSA SCS has identified itself as the controller in the From field of the INVITE). However, they are exchanging media directly with each other, rather than with the controller, here the OSA SCS. The result is that the OSA application has set up a call between user A and user B.

## B.5 Example OSA SCS control of User initiated Two-Party Call

An example of an application controlled user initiated Two-Party Call could be a Call Forwarding service. The call being set-up can be between different entities like between two phones, a phone and an IP host, or two IP hosts.

An example flow for a user initiated Two Party call set-up controlled from the OSA application is depicted in the figure below:

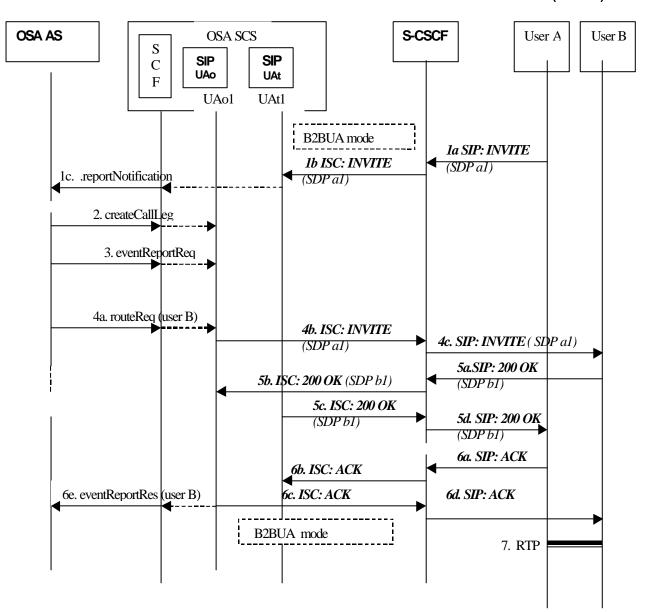


Figure B-3: Example user Initiating OSA SCS Flow for Two Party call Set-up

A description for the flow is given below:

- 1a: The S-CSCF receives the incoming invitation (INVITE) from user A for a dialog. As the initial filtering identifies the need to invoke an application, the S-CSCF proxies the INVITE to the OSA SCS via the ISC interface.
- 1b: The OSA SCS receives the incoming INVITE via the ISC interface. As the application to be invoked demands B2BUA mode of operation (i.e. to secure full call/session control), the OSA SCS is acting as a logical User Agent (UAt1) for the incoming INVITE message received from the S-CSCF. The OSA SCS creates an OSA call object (the object implementing the IpMultiPartyCall interface) and a leg object (implementing user A's IpCallLeg interface). The leg object represents the OSA originating call leg for user A, i.e. the leg defined by the OSA MPCCS API on which the dialog invitation is received (i.e. the initial INVITE).
- 1c: The OSA SCS identifies the application responsible for handling the call .The application is invoked with this message to the OSA AS. The created call object and call leg object are passed to the application.
- 2: This message instructs the OSA SCS (e.g. the object implementing the IpMultiPartyCall interface) to create a call leg for user B.
- 3: This message requests the call leg for user B to inform the application when the call leg answers the call.

- 4a: The created terminating call leg for user B is requested to route the call/session to the specified destination for user B.
- 4b: The OSA SCS acting as a logical User Agent (UAo1) proxies (after some modification) the received INVITE message on the ISC interface to S-CSCF providing the destination address for user B. *The OSA SCS SIP server is now in Back-to-Back User Agent (B2BUA) mode (hereby encompassing a UA Terminating Endpoint associated with the call leg (SIP dialog) for User A and another UA Originating Endpoint associated with the call leg (SIP dialog) for user B).*
- 4c: The S-CSCF proxies the INVITE request toward user B.
- 5a: User B answers the call and responds with its SDP (SIP 200 OK including SDP b1) Note: It is here for simplicity assumed that the call is answered directly by user B, i.e. user B accepting the incoming call and sending a 180(Ringing) back to the UAo1 in OSA SCS is not shown.
- 5b: The S-CSCF proxies the SIP 200 OK including SDP b1 to the originating UAo1 in the OSA SCS via the ISC interface.
- 5c: The OSA SCS being the controller "proxies" via its terminating UAt1 the SIP 200 OK including SDP b1 on the ISC interface to the S-CSCF.
- 5d: The S-CSCF proxies the 200 OK (with SDP b1) toward user A.
- 6a: User A responds with an ACK
- 6b: The S-CSCF proxies the ACK to the terminating UAt1 in the OSA SCS via the ISC interface.
- 6c: The OSA SCS "proxies" via its originating UAo1 the ACK on the ISC interface to the S-CSCF.
- 6d: The S-CSCF proxies the ACK toward user B.
- 6e: The leg object (implementing party B's IpCallLeg interface) for user B in OSA SCS passes the result of the call being answered back to the application.
- 7: The media communication between user A and user B has been established based on exchanged SDP information.

#### General Remarks:

Once the two party call has been established, the OSA SCS as the controller is exactly in the same state as if it had initiated the call on request from the OSA application as described in a previous flow example. The OSA SCS operation in B2BUA (or 3<sup>rd</sup> party controller) mode provides a central point for signalling control, as the application hereby is offered complete control over the call. The application can e.g. disconnect one user, disconnect all users (i.e. the call), reconnect one user to another user (e.g. a follow-on call) or connect a user to a specialised user (e.g. a user representing media server for an announcement or call conference).

## B.6 Example OSA SCS control of User initiated Two-Party Call with announcement

The flow for a two-party call may also be extended so that an announcement could also be played e.g. to user A after the call with user B has been established. The announcement can be accomplished by setting up a SIP call session to a user C (e.g. being an IP host representing a media server (MRF)).

While the announcement is being played, user B's media stream is put on hold. After the announcement has been played (e.g. determined by a predefined timeout) the application may cancel the announcement and release user C (the media server represented by the MRF) and re-establish the call between user A and user B including the media communication (exchange of SDP information).

An example of an application controlled possible connection of a media server to a user on an already established Two-Party Call is depicted in the flow below:

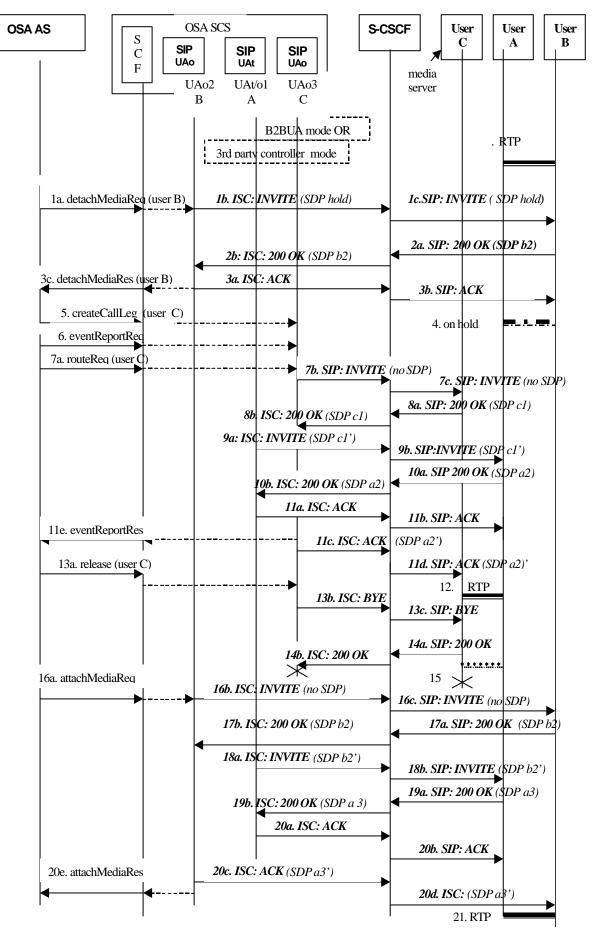


Figure B-4. Example application Initiating call to media server on a Two Party call

A description for the flow is given below:

- 1a: This message instructs the leg object (implementing party B's IpCallLeg interface) for user B in OSA SCS to detach the call leg from the call, i.e. prevent transmission for user B of any media streams to and from other parties in the call.
- 1b: The OSA SCS acting as a logical User Agent (UAo2) generates an INVITE (re-INVITE) with "SDP on hold" for user B. The re-INVITE is sent on the ISC interface to the S-CSCF.
- 1c: The S-CSCF proxies the INVITE (re-INVITE with SDP on hold) toward user B.
- 2a: User B responds in a 200 OK with its SDP (SDP b2).
- NOTE: SDP b2 may be different from SDP b1 reported initially from user B during call establishment.
- 2b: The S-CSCF proxies the SIP 200 OK (including SDP b2) to the originating UAo2 in the OSA SCS via the ISC interface.
- 3a: The OSA SCS being the controller immediately generates from UAo2 an ACK for user B being send on the ISC interface to the S-CSCF.
- 3b: The S-CSCF proxies the ACK toward user B.
- 3c: The leg object (implementing party B's IpCallLeg interface) for user B in OSA SCS passes the result of the call leg being detached back to the application.
- 4: The media communication for user B is on hold.
- 5: This message instructs the OSA SCS (e.g. the object implementing the IpMultiPartyCall interface) to create a call leg for user C.
- 6: This message requests the call leg for user C to inform the application when the call leg answers the call.
- 7a: The created OSA terminating call leg for user C is requested to route the call/session to the specified destination for user C.
- 7b: The OSA SCS acting as a logical UAo3creates an INVITE message (with no SDP) on the ISC interface to S-CSCF providing the destination address of user C. *The OSA SCS SIP server is now in SIP 3<sup>rd</sup> Party Controller mode (encompassing three UAs).*
- 7c: The S-CSCF proxies the INVITE request toward user C.
- 8a: User C answers the call and responds with its SDP (SIP 200 OK including SDP c1).
- NOTE: It is here for simplicity assumed that the call is answered directly by user C, i.e. user C accepting the incoming call and sending a 180(Ringing) back to the UAo3 in OSA SCS is not shown.
- 8b: The S-CSCF proxies the SIP 200 OK including SDP c1 to the originating UAo3 in the OSA SCS via the ISC interface.
- 9a: The OSA SCS being the controller uses the SDP c1 in the 200 OK to generate an INVITE (re-INVITE) to user A. The re-INVITE is based on SDP c1, but may need to be reorganised to match up media lines with those previously applied, therefore denoted as SDP c1' when SDP is send on the ISC interface to the S-CSCF for user A.
- 9b: The S-CSCF proxies the INVITE (re-INVITE with SDP c1') toward user A.
- 10a: User A responds in a 200 OK with its SDP (SIP 200 OK including SDP a2).
- NOTE: SDP a2 may be different from SDP a1 reported initially from user A during call establishment.
- 10b: The S-CSCF proxies the SIP 200 OK( including SDP a2) to the originating/terminating UAo1/UAt1 in the OSA SCS via the ISC interface.
- 11a: The OSA SCS being the controller immediately generates an ACK for user A being send on the ISC interface to the S-CSCF.

- 11b: The S-CSCF proxies the ACK toward user A.
- 11c: The SDP a2 received in 200 OK from user A is to be passed immediately to user C. It may also need reorganization to match up m lines, i.e. therefore here denoted a2'. The OSA SCS being the controller generate an ACK with SDP a2' for user C being send on the ISC interface to the S-CSCF (response to 200 OK in 8b).
- 11d: The S-CSCF proxies the ACK with SDP a2' toward user C.
- 11e: The leg object (implementing party C's IpCallLeg interface) for user C in OSA SCS passes the result of the call being answered back to the application.
- 12: The media communication between user A and user C has been established based on exchanged SDP information.
- 13a: This message instructs the leg object (implementing party C's IpCallLeg interface) for user C in OSA SCS to release the call leg from the call.
- 13b: The OSA SCS acting as a logical UAo3 issues the BYE message on the ISC interface to S-CSCF for the release of user C.
- 14a: User C responds in a 200 OK.
- 14b: The S-CSCF proxies the SIP 200 OK to the originating UAo3 in the OSA SCS via the ISC interface. The UAo3 and the call leg object for C is terminated (destroyed).
- 15: The media communication between user A and user C is terminated.
- 16a: This message instructs the leg object (implementing party B's IpCallLeg interface) for user B in OSA SCS to attach the call leg for user B to the call to enable any media streams to and from other parties in the call.
- 16b: The OSA SCS acting as a logical User Agent (UAo2) generates an INVITE (re-INVITE with no SDP) for user B. The re-INVITE is sent on the ISC interface to the S-CSCF.
- 16c: The S-CSCF proxies the INVITE (re-INVITE with no SDP) toward user B.
- 17a: User B responds in a 200 OK with its SDP (SDP b2).
- NOTE: SDP b2 may be different from SDP b1 reported initially from user B during call establishment.
- 17b: The S-CSCF proxies the SIP 200 OK (including SDP b2) to the originating UAo2 in the OSA SCS via the ISC interface.
- 18a: The OSA SCS being the controller uses the SDP b2 in the 200 OK from user B to generate an INVITE (re-INVITE) from UAo1/UAt1 to user A. The re-INVITE is based on SDP b2, but may need to be reorganised to match up media lines with those previously applied, therefore denoted as SDP b2' when SDP is send on the ISC interface to the S-CSCF for user A.
- 18b: The S-CSCF proxies the re-INVITE toward user A.
- 19a: User A responds in a 200 OK with its SDP (SDP a3).
- NOTE: SDP a3 may be different from SDP a1 reported initially from user A during call establishment.
- 19b: The S-CSCF proxies the SIP 200 OK (including SDP a3) to the UAo1/UAt1 in the OSA SCS via the ISC interface.
- 20a: The OSA SCS being the controller immediately generates an ACK for user A being send on the ISC interface to the S-CSCF.
- 20b: The S-CSCF proxies the ACK toward user A.
- 20c: The SDP a3 received in 200 OK from user A is to be passed immediately to user B. It may also need reorganization to match up m lines, i.e. therefore here denoted a3'. The OSA SCS being the controller generate an ACK with SDP a3' for user B being send from UAo2 on the ISC interface to the S-CSCF (response to 200 OK in 17b).
- 20d: The S-CSCF proxies the ACK with SDP a3' toward user B.

- 20e: The leg object (implementing party B's IpCallLeg interface) for user B in OSA SCS passes the result of the call leg being attached back to the application.
- 21: The media communication between user A and user B has been re-established based on exchanged SDP information.

#### General Remarks:

The flow 5-12 for call set-up to C party is exactly the same as for the call set-up to B-party.

Flow 1-4 and 16-21: Different implementation options may apply for attach/detach media; in the flow example above it is anticipated that the OSA SCS would not re-use (store) any SDP information previously received from the users, but always fetch it when needed, i.e. for detachMediaReq / attachMediaReq always retrieve the actual SDP information from the user (with SDP in 200 OK in response to re-INVITE).

Another option could also be to preference re-INVITE with no SDP and so for attach media provide the SDP within the ACK (instead of including the SDP in the re-INVITE itself as shown in the flow).

# B.7 Example OSA SCS Application initiated Multi-Party Call

The capability to control multiple call legs is supported by the MPCCS. The OSA SCS when acting as 3<sup>rd</sup>. party controller can create and control multiple call-legs (i.e. more than two parties involved in a call).

The 2-party call may as a variation be extended to include 3 parties (or more). After a two party call is established, the application can create a new leg and request to route it to a new destination address in order to establish a 3 party call.

The event that causes this to happen could for example be the report of answer event from B-party or controlled by the A-party by entering a service code (mid-call event) or some other stimuli.

Furthermore conference call may be established by connection each user to a "specialized" user, i.e. a conference device represented by a MRF entity, but addressed like any other user via SIP. Hereby a conference call could be established as a set of two party calls where each call is termination at the same "user", i.e. the user (MRF) constituting the conference device in the network.

NOTE: Recommended call flows for such a 3-party call scenarios etc. should be provided in this section to especially describe the handling of SDP in case of multiple parties in a call session. This is for further study.

## Annex C: OSA call forwarding presentation

# C.1 Introduction

The application can request a call forwarding causing a SIP session being forwarded to a new destination. The applied methods for this (createAndRouteCallLegReq and routeReq) specifies that in case the application wants the call to be presented in the network as a redirection (call forwarding) it should include the Original Destination Address. The same should apply for the presence of field REDIRECTING\_ADDRESS in AppInfo.

101

The question raised is how to present this to callee and caller, i.e. make the call visible in the network as a redirected or forwarded call.

When the application instructs a call redirection containing beside the targetAddress (SIP URL) parameter also the Original Destination Address (field in TpCallAppInfo) and / or Redirecting Address the call is to be presented in the network as being a redirection, e.g. in case of any call forwarding service.

# C.2 Call Forwarding presentation in OSA: mapping to SIP

The following mappings to SIP applies:

Toward callee:

Call redirection information is to be given to the callee (forwarded-to- party) so that this callee may respond to the caller appropriately. In these situations, the party receiving a redirected call needs an answer to the questions:

Q1: From whom was the request diverted?

Q2: Why was the request diverted?

The SIP Diversion header is used to answer these questions for the party receiving the diverted call.

First the reply to Q1 is given:

#### **Original Destination Address:**

In response to createAndRouteCallLegReq and routeReq if the **Original Destination Address** is present there shall be a map of the redirecting address to the Diversion header being added to the SIP INVITE.

As the INVITE request may contain information about the first and subsequent redirections

the Original Destination Address, when present, should be used to set the bottom-most Diversion header to present the original called address (if not already inserted here).

#### **Redirecting address:**

How to map the presence of field REDIRECTING\_ADDRESS in appInfo in response to createAndRouteCallLegReq and routeReq. This field contains the address of the user from which the call is redirected /diverted

Here the top-most Diversion header is to be used to set the Redirecting address.

reply to Q2:

Information regarding why the call request was diverted is given by filling in the "reason" tag into the Diversion header (by the OSA SCS). Here a default value "unknown" is recommended as "diversion-reason".

- NOTE 1: Currently there is no MPCCS API support allowing the application to indicate "diversion-reason". The diversion-reason should be used to set the Redirecting Reason corresponding to the associated redirecting addressinserted into the SIP Diversion header field.
- NOTE 2: A Diversion header is added when features such as call forwarding change the Request-URI. The proposal herein is in alignment with how redirection numbers are mapped between ISUP and SIP.

#### **Toward caller:**

To make the call visible as a forwarded call in the network the provisional response 181 "Call Is Being Forwarded "should be sent upstream by the SIP proxy (e.g. the OSA SCS gateway). This response is to indicate to the caller that the call is being forwarded to a different (set of) destination(s).

#### targetAddress :

The targetAddress received in createAndRouteCallLegReq and routeReq should be included in the 181 provisional response as to enable the presentation of the "forwarded to" address to the caller, i.e. the current destination address. redirected address.

- NOTE 3: If the call is a call redirection, i.e. the appInfo should include at least one of the fields: ORIGINAL\_DESTINATION\_ADDRESS and/or REDIRECTING\_ADDRESS as to identify the routing request to be a request for a call redirection. In this case the OSA SCS should store the targetAddress as to enable the application to use getCurrentDestinationAddress to read the address where the call was directed to. This address is also to be sent upstream in a 181 provisional response to enable previous invoked applications as well as the caller to be notified.
- NOTE 4: A previous invoked application (further upstream) should then be notified of the call being forwarded if it has subscribed to the event CALL\_EVENT\_REDIRECTED including the redirected address (forwardAddress).
- NOTE 5: The redirected address (i.e. the current address of the termination point) is to be stored in the OSA SCS so that the application can request this information anytime with the getCurrentDestinationAddress.

# Annex D: Change history

| Change history |       |           |    |     |   |       |       |
|----------------|-------|-----------|----|-----|---|-------|-------|
| Date           | TSG # | TSG Doc.  | CR | Rev | Subject/Comment   | Old   | New   |
| April 2002     |       |           |    |     | Draft v100 submitted to TSG CN email list for Information |       | 1.0.0 |
| June 2002      | CN_16 | NP-020197 |    |     | Draft v200 submitted to TSG CN#16 for Approval            | 2.0.0 |       |
|                |       |           |    |     |   |       |       |
|                |       |           |    |     |   |       |       |
|                |       |           |    |     |   |       |       |