# 3GPP TSG CN Plenary Meeting #12 Stockholm, Sweden, 13<sup>th</sup> - 15<sup>th</sup> June 2001

Source:	CN5	
Title:	Draft 3GPP TR 29.998-5-4 V2.0.0 (2001-06): Open Service Access (OSA); Application Programming Interface (API) Mapping for OSA; Part 5: User Interaction Service Mapping; Subpart 4: API to SMS Mapping (Release 4)	
Agenda item:	8.5	OSA enhancements [OSA1]
Document for:	APPROVAL	

This draft was submitted at the last CN plenary (CN#11) for INFORMATION and it is now submitted to CN#12 for APPROVAL and placement under TSG change control (CR regime).

### 3GPP Release 4 deliverables from CN5 (OSA) are highlighted in yellow

OSA API specifications 29.198-family		OSA API Mapping - 29.998-family	
29.198-1	Part 1: Overview	29.998-1	Part 1: Overview
29.198-2	Part 2: Common Data Definitions	29.998-2	Not Applicable
29.198-3	Part 3: Framework	29.998-3	Not Applicable
29.198-4	Part 4: Call Control SCF	29.998-4-1	Subpart 1: Generic Call Control – CAP
			mapping
		29.998-4-2	
29.198-5	Part 5: User Interaction SCF	29.998-5-1	Subpart 1: User Interaction – CAP mapping
		29.998-5-2	
		29.998-5-3	
		29.998-5-4	Subpart 4: User Interaction – SMS mapping
29.198-6	Part 6: Mobility SCF	29.998-6	User Status and User Location – MAP mapping
29.198-7	Part 7: Terminal Capabilities SCF	29.998-7	Not Applicable
29.198-8	Part 8: Data Session Control SCF	29.998-8	Data Session Control – CAP mapping
29.198-9	Part 9: Generic Messaging SCF	29.998-9	Not Applicable
29.198-10	Part 10: Connectivity Manager SCF	29.998-10	Not Applicable
29.198-11	Part 11: Account Management SCF	29.998-11	Not Applicable
29.198-12	Part 12: Charging SCF	29.998-12	Not Applicable
NOTE: The blinking background shows the parts which were submitted at the last CN plenary (CN#11)			
for INFORMATION and are now submitted to CN#12			
for APPROVAL and placement under TSG change control (CR regime).			

Attachment: 29.998-5-4 V2.0.0 (29998-05-04-200.doc)

# 3GPP TR 29.998-5-4 V2.0.0 (2001-06)

**Technical Specification** 

3rd Generation Partnership Project; Technical Specification Group Core Network; Open Service Access (OSA); Application Programming Interface (API) Mapping for OSA; Part 5: User Interaction Service Mapping; Subpart 4: API to SMS Mapping (Release 4)



The present document has been developed within the 3<sup>rd</sup> Generation Partnership Project (3GPP <sup>TM</sup>) and may be further elaborated for the purposes of 3GPP.

The present document has not been subject to any approval process by the 3GPP Organizational Partners and shall not be implemented. This Specification is provided for future development work within 3GPP only. The Organizational Partners accept no liability for any use of this Specification. Specifications and reports for implementation of the 3GPP<sup>TM</sup> system should be obtained via the 3GPP Organizational Partners' Publications Offices. Keywords API, OSA, User Interaction, UI, SMS

3GPP

Postal address

3GPP support office address

650 Route des Lucioles - Sophia Antipolis Valbonne - FRANCE Tel.: +33 4 92 94 42 00 Fax: +33 4 93 65 47 16

Internet

http://www.3gpp.org

**Copyright Notification** 

No part may be reproduced except as authorized by written permission. The copyright and the foregoing restriction extend to reproduction in all media.

© 2001, 3GPP Organizational Partners (ARIB, CWTS, ETSI, T1, TTA, TTC). All rights reserved.

# Contents

Forew	vord	.4
Introd	luction	.4
1	Scope	. 6
2	References	.6
3 3.1 3.2	Definitions and abbreviations Definitions	6
4 4.1 4.1.1 4.1.2	Generic Message Transfer Service SMS Call Flows User Interaction createUI createUICall	7 7 7
4.1.3 4.1.4 4.1.5 4.1.6	enableUINotification disableUINotification userInteractionEventNotify userInteractionAborted	9 9 .10
4.1.7 4.1.8 4.1.9 4.1.10	userInteractionNotificationInterrupted userInteractionNotificationContinued userInteractionFaultDetected sendInfoReq	11 12
4.1.11 4.1.12 4.1.13 4.1.14	sendInfoAndCollectReq	18 20
4.1.14 4.1.15 4.1.16 4.1.17	sendInfoAndCollectErr release	26 28
4.1.18 4.1.19	•	29
Anne	x A (informative): Change history	30
Histor	ry	30

# Foreword

This Technical Report has been produced by the 3<sup>rd</sup> Generation Partnership Project (3GPP).

The contents of the present document are subject to continuing work within the TSG and may change following formal TSG approval. Should the TSG modify the contents of the present document, it will be re-released by the TSG with an identifying change of release date and an increase in version number as follows:

Version x.y.z

where:

- x the first digit:
  - 1 presented to TSG for information;
  - 2 presented to TSG for approval;
  - 3 or greater indicates TSG approved document under change control.
- y the second digit is incremented for all changes of substance, i.e. technical enhancements, corrections, updates, etc.
- z the third digit is incremented when editorial only changes have been incorporated in the document.

# Introduction

#### Structure of the OSA API Mapping (3GPP TR 29.998)

The Technical Report 3GPP TR 29.998 consists of a series of parts and subparts. An effort has been made to ensure that the part numbers used in the mapping TR correspond to the part numbers of the base OSA specification in 3GPP TS 29.198. For this reason, certain parts, for which no suitable mapping could be suggested, have not been delivered. At a later stage a mapping to a new protocol may become evident, in which case these missing parts will be developed.

The OSA documentation was defined jointly between 3GPP TSG CN WG5, ETSI SPAN 12 and the Parlay Consortium, in co-operation with the JAIN consortium. The 3GPP TR 29.998 is based on a mapping document with a wider scope, developed as part of this co-operation. Certain mappings defined in the course of this joint development are not applicable for 3GPP Release 4, which is why not all sub-parts have been delivered as part of 3GPP Release 4. However, it is expected that some will become applicable within the scope of 3GPP Release 5, which is why a common sub-part numbering is being retained, albeit with gaps for 3GPP Release 4.

If mapping for a certain Part is "Not Applicable" it can either indicate that a mapping does not exist (e.g. Part 2 Common Data), or the API is considered to be implemented directly on a physical entity, or via a proprietary mechanism.

The present document is part 5 subpart 4 of a multi-part TR covering the 3<sup>rd</sup> Generation Partnership Project: Technical Specification Group Core Network; Open Service Access (OSA); Application Programming Interface (API) Mapping for OSA, as identified below.

29.998-1:	General Issues on API Mapping
29.998-2:	Not Applicable
29.998-3:	Not Applicable
29.998-4-1:	Call Control Service Mapping; Subpart: API to CAP Mapping
29.998-4-2:	Call Control Service Mapping; Subpart 2 generic call control INAP (not Rel-4)
29.998-4-3:	Call Control Service Mapping; Subpart 3 multiparty call control INAP (not Rel-4)
29.998-4-4:	Call Control Service Mapping; Subpart 4 multiparty call control SIP (not Rel-4)
29.998-4-5:	Call Control Service Mapping; Subpart 5 multimedia call control extensions mapping to SIP (not Rel-4)
29.998-5-1:	User Interaction Service Mapping; Subpart 1: API to CAP Mapping
29.998-5-2:	User Interaction Service Mapping; Subpart 2 user interaction INAP (not Rel-4)
29.998-5-3:	User Interaction Service Mapping; Subpart 3 user interaction Megacop (not Rel-4)
29.998-5-4:	User Interaction Service Mapping; Subpart 4: API to SMS Mapping

4

29.998-6:	User Location -	<ul> <li>User Status</li> </ul>	Service	Mapping to MAF	)

- 29.998-7:
- Not Applicable Data Session Control Service Mapping to CAP 29.998-8:

OSA .	API specifications 29.198-family	OSA API Mapping - 29.998-family	
29.198-1	Part 1: Overview	29.998-1	Part 1: Overview
29.198-2	Part 2: Common Data Definitions	29.998-2	Not Applicable
29.198-3	Part 3: Framework	29.998-3	Not Applicable
29.198-4	Part 4: Call Control SCF	29.998-4-1	Subpart 1: Generic Call Control – CAP mapping
		29.998-4-2	
29.198-5	Part 5: User Interaction SCF	29.998-5-1	Subpart 1: User Interaction – CAP mapping
		29.998-5-2	
		29.998-5-3	
		29.998-5-4	Subpart 4: User Interaction – SMS mapping
29.198-6	Part 6: Mobility SCF	29.998-6	User Status and User Location – MAP mapping
29.198-7	Part 7: Terminal Capabilities SCF	29.998-7	Not Applicable
29.198-8	Part 8: Data Session Control SCF	29.998-8	Data Session Control – CAP mapping
29.198-9	Part 9: Generic Messaging SCF	29.998-9	Not Applicable
29.198-10	Part 10: Connectivity Manager SCF	29.998-10	Not Applicable
29.198-11	Part 11: Account Management SCF	29.998-11	Not Applicable
29.198-12	Part 12: Charging SCF	29.998-12	Not Applicable

# 1 Scope

The present document investigates how the OSA User Interaction Interface Class methods defined in 3GPP TS 29.198-5 [5] can be mapped onto CAMEL Application Part operations and Mobile Application Part operations, within the context of SMS. The mapping of the OSA API to the CAP and relevant MAP operations is considered informative, and not normative. An overview of the mapping TR is contained in the introduction of the present document as well as in 3GPP TR 29.998-1 [10].

6

The OSA specifications define an architecture that enables application developers to make use of network functionality through an open standardised interface, i.e. the OSA API's. The API specification is contained in the 3GPP TS 29.198 series of specifications. An overview of these is available in the introduction of the present document as well as in 3GPP TS 29.198-1 [1]. The concepts and the functional architecture for the Open Service Access (OSA) are described by 3GPP TS 23.127 [3]. The requirements for OSA are defined in 3GPP TS 22.127 [2].

This document has been defined jointly between 3GPP TSG CN WG5, ETSI SPAN 12 and the Parlay Consortium, in co-operation with the JAIN consortium.

# 2 References

- References are either specific (identified by date of publication, edition number, version number, etc.) or non-specific.
- For a specific reference, subsequent revisions do not apply.
- For a non-specific reference, the latest version applies. In the case of a reference to a 3GPP document (including a GSM document), a non-specific reference implicitly refers to the latest version of that document *in the same Release as the present document*.
- [1] 3GPP TS 29.198-1: "Open Service Access; Application Programming Interface; Part 1: Overview".
- [2] 3GPP TS 22.127: "Stage 1 Service Requirement for the Open Service Access (OSA) (Release 4)".
- [3] 3GPP TS 23.127: "Virtual Home Environment (Release 4)".
- [4] 3GPP TR 22.905: "3GPP Vocabulary".
- [5] 3GPP TS 29.198-5: "Open Service Access; Application Programming Interface Part 5: Generic User Interaction".
- [6] 3GPP TS 29.002: "Mobile Application Part (MAP) specification".
- [7] 3GPP TS 29.078: "CAMEL Application Part (CAP) specification Phase 3".
- [8] 3GPP TS 22.101: "Universal Mobile Telecommunications System (UMTS): Service Aspects; Service Principles".
- [9] ITU-T Q.850: "Usage of cause and location in the Digital Subscriber Signalling System No. 1 and the Signalling System No. 7 ISDN User Part."
- [10] 3GPP TR 29.998-1 "API Mapping for Open Service Access; Part 1: General Issues on API Mapping"

# 3 Definitions and abbreviations

# 3.1 Definitions

For the purposes of the present document, the terms and definitions given in TS 29.198-1 [1] apply.

# 3.2 Abbreviations

For the purposes of the present document, the abbreviations given in TS 29.198-1 [1] apply.

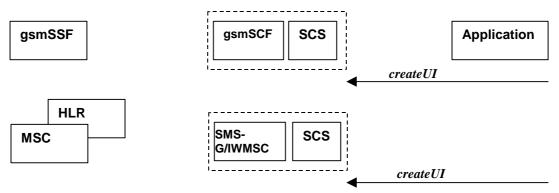
# 4 Generic Message Transfer Service SMS Call Flows

# 4.1 User Interaction

The User Interaction interface is used by applications to interact with end users. The API supports call and non-call related User Interaction. In mapping the User Interaction interface to SMS call flows, only non-call related User Interaction is applicable.

# 4.1.1 createUI

*createUI* is a method that is used to create a new (non call related) user interaction object.



Note: There are no associated CAP or MAP, SMS call flows.

### Figure 4-1: Call Flow for createUI

### Table 4-1: Normal Operation

Pre-conditions	The application has been instructed to initiate a non call related User Interaction
1	The application invokes the <i>createUI</i> method
2	The SCS creates a new UI object

### **Parameter Mapping**

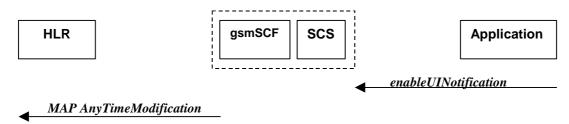
None.

# 4.1.2 createUICall

*createUICall* is a method that does not map to SMS delivery.

# 4.1.3 enableUINotification

*enableUINotification* is a method that enables the reception of a user initiated user interaction. The user initiates this interaction by means of a CAMEL Phase 3 enabled MO SMS.



#### Figure 4-2: Call Flow for enableUINotification

#### Table 4-2: Normal Operation

Two alternatives have been identified.

1 The application requests notifications to be enabled.

Pre-conditions An agreement is established between the network operator and the service provider for event notification to be enabled		An agreement is established between the network operator and the service provider for the event notification to be enabled	
1		The application invokes the <i>enableUINotification</i> method	
2		The gsmSCF sends a MAP AnyTimeModification to the HLR in order to Activate the necessary	
		CAMEL Subscription Information (SMS-CSI). See Note.	
NOTE:	CAMEL ph	nase 3 only allows for activation/deactivation of the CSI and not modification of the contents of the	
	CSIs. As th	As the SMS-CSI relates only to MO messaging, only originating addresses are considered.	
	For SMS-C	-CSI only DP SMS_Collected_Info is supported.	

#### Table 4-3: Error condition

#### 2 HLR rejects CSI updates

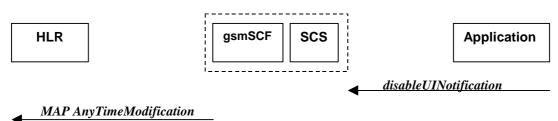
Pre-conditions	gsmSCF had previously sent a MAP AnyTimeModification message to the HLR as a result of an enableUINotification request from the application
1	HLR rejects the request to update the CSI
2	The gsmSCF sends an internal message to the SCS to indicate the up date failure
3	The SCS invokes the exception on enableUINotification

#### **Table 4-4: Parameter Mapping**

From: enableUINotification	To: MAP AnyTimeModification
appInterface	
	gsmSCFAddress
eventCriteria (TpUIEventCriteria) :	
OriginatingAddress	subscriberIdentity (see Note)
DestinationAddress	
ServiceCode	
assignmentID	
	modificationRequestFor-CallForwardingSS-Data
	modificationRequestFor-CallBarringSS-Data
	modificationRequestFor-CSI
	Requested CSI = SMS-CSI
	ModifyNotificationFlag
	Modify CSI State = Activate
NOTE: In case an address range is used, a separate N address in the range	IAP AnyTimeModificationRequest shall be sent for every

# 4.1.4 disableUINotification

*disableUINotification* is a method that allows the application to remove notification for UI related actions previously set.



### Figure 4-3: Call Flow for disableUINotification

#### Table 4-5: Normal Operation

Pre-conditions	An agreement is established between the network operator and the service provider for the event notification to be disabled
1	The application invokes the <i>disableUINotification</i> method
2	The gsmSCF sends a MAP <b>AnyTimeModification</b> to the HLR in order to de-activate the CAMEL subscription Information (SMS-CSI). Note that CAMEL Phase 3 only allows the capability to activate/deactivate CSI and not to modify the triggering information.

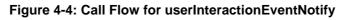
### Table 4-6: Parameter Mapping

From: disableUINotification	To: MAP AnyTimeModification		
assignmentID			
	gsmSCFAddress		
	subscriberIdentity (see Note)		
	modificationRequestFor-CallForwardingSS-Data		
	modificationRequestFor-CallBarringSS-Data		
	modificationRequestFor-CSI		
	- Requested CSI = SMS-CSI		
	- ModifyNotificationFlag		
	<ul> <li>Modify CSI State = Deactivate</li> </ul>		
NOTE: A separate MAP AnyTimeModificationRequest sh enableUINotification and known to the IpUIMana	nall be sent for every originating address in the prior ger.		

# 4.1.5 userInteractionEventNotify

userInteractionEventNotify is a method that notifies the application of a user initiated request for user interaction.





#### Table 4-7:

1. CAMEL MO SMS interaction between gsmSSF and gsmSCF.

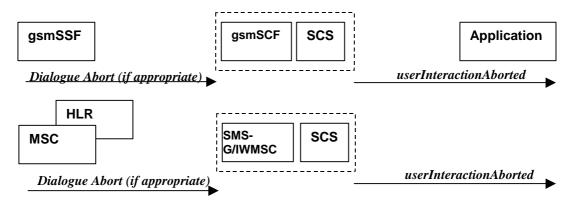
Pre-conditions		
1	The gsmSCF has previously enabled the SMS-CSI DP triggers using the MAP	
	AnyTimeModification for the origination mobile subscriber address	
2	The gsmSCF receives the CAP InitialDPSMS from the gsmSSF.	
2	The gsmSCF sends an equivalent internal message to the SCS	
3	The SCS identified the correct application that enable the notification request from the subscriber and invokes the <i>userInteractionEventNotify</i> method	

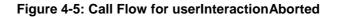
#### **Table 4-8: Parameter Mapping**

From: initialDPSMS	To: userInteractionEventNotify
	ui
	eventInfo (TpUIEventInfo) :
CallingPartyNumber	OriginatingAddress
DestinationSubscriberNumber	DestinationAddress
ServiceKey	ServiceCode
	DataTypeIndication (= TP-DataCodingScheme)
EventType	DataString
	assignmentID
	appInterface (output)
IMSI	
LocationInfo in MSC (C)	
LocationInfor in SGSN ( C )	
Time&Timezone	
TP-ShortMessageSubmissionSpecificInfo	
TP-Protocolldentifier	
TP-DataCodingScheme (=DataTypeIndication in eventInfo above)	
TP-ValidityPeriod (C)	
SMSC Address	
NOTE: C = Conditional, supplied if available.	

### 4.1.6 userInteractionAborted

*userInteractionAborted* is a method that indicates to the application that the User Interaction service instance has terminated or closed abnormally. No further communication will be possible between the User Interaction service instance and the application.



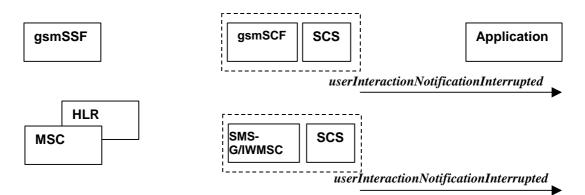


#### **Parameter Mapping**

None.

# 4.1.7 userInteractionNotificationInterrupted

*userInteractionNotificationInterrupted* is a method that indicates to the application that all user interaction event notifications have been temporarily interrupted.



Note: There are no associated CAP or MAP, SMS Call Flows.

#### Figure 4-6: Call Flow for userInteractionNotificationInterrupted

#### **Table 4-9: Normal Operation**

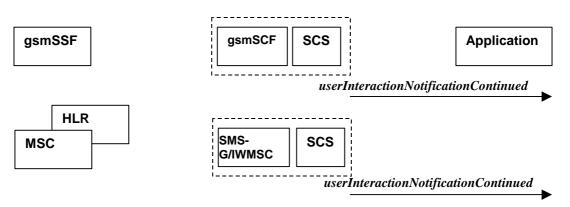
Pre-conditions	User interaction event notifications have been enabled using the enableUINotification method on the UIManager interface
1	The SCS has detected, or has been informed of, a fault which prevents further user interaction
	events from being notified
2	The SCS invokes the userInteractionNotificationInterrupted method

#### **Parameter Mapping**

None.

# 4.1.8 userInteractionNotificationContinued

*userInteractionNotificationContinued* is a method that indicates to the application that user interaction event notifications will again be possible.



Note: There are no associated CAP or MAP, SMS Call Flows.

#### Figure 4-7: Call Flow for userInteractionNotificationContinued

#### **Table 4-10: Normal Operation**

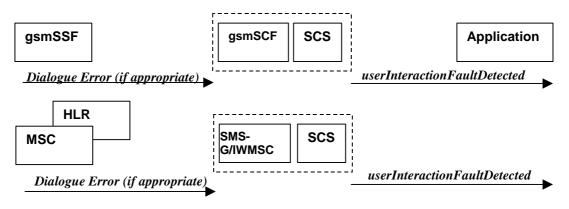
Pre-conditions	User interaction event notifications have been interrupted and	
	userInteractionNotificationInterrupted method has been invoked.	
1	The SCS detects that user interaction event notifications are again possible.	
2	The SCS invokes the userInteractionNotificationContinued method.	

#### **Parameter Mapping**

None.

### 4.1.9 userInteractionFaultDetected

*userInteractionFaultDetected* is a method that indicates to the application that a fault has been detected in the user interaction. This method is invoked e.g. if the call has been deassigned.



#### Figure 4-8: Call Flow for userInteractionFaultDetected

#### Table 4-11: Normal Operation

Two scenarios have been identified.

1. Interaction between a gsmSSF and gsmSCF

Pre-conditions	User interaction is in progress between the gsmSSF and gsmSCF	
1	The gsmSCF detects or receives an indication that there is an error in the user interaction	
2	The gsmSCF sends an equivalent internal message to the SCS	
3	The SCS invokes the userInteractionFaultDetected method to the appropriate application	

#### Table 4-12:

2. Interaction between a HLR or MSC and SMS-G/IWMSC.

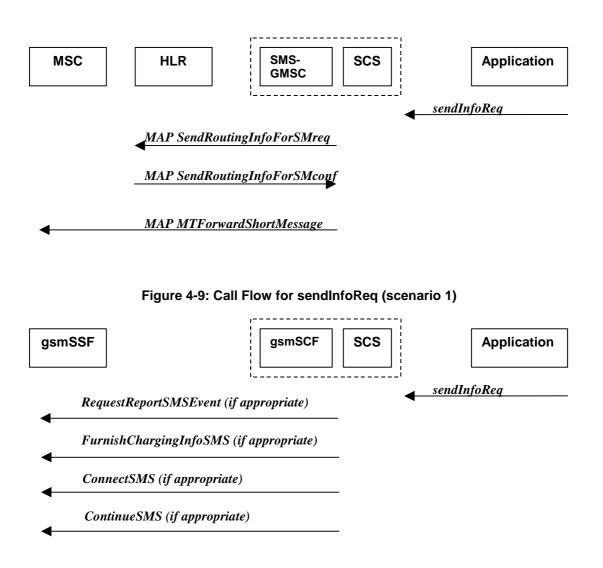
Pre-conditions	User interaction is in progress between the HLR or MSC and the SMS-G/IWMSC	
1	The SMS-G/IWMSC detects or receives an indication that there is an error in the user interaction	
2	The SMS-G/IWMSC sends an equivalent internal message to the SCS	
3	The SCS invokes the userInteractionFaultDetected method to the appropriate application	

#### **Table 4-13: Parameter Mapping**

From: Dialogue Error	To: userInteractionFaultDetected
	userInteractionIdentifier
	fault
ReturnError	

# 4.1.10 sendInfoReq

sendInfoReq is an asynchronous method that sends information to the user.



#### Figure 4-10: Call Flow for sendInfoReq (scenario 2)

#### **Table 4-14: Normal Operation**

Two Alternatives have been identified

1. MT SMS based interaction between the SMS-GMSC and MS

Pre-conditions	SMS interaction required by application	
1	The application invokes the sendInfoReq method	
2	The SCS sends an equivalent internal message to the SMS-GMSC	
3	The SMS-GMSC sends a MAP <b>SendRoutinginfoForSM</b> message to the HLR to obtain the serving MSC. If the MSC address is returned the SMS-GMSC will send one or more MAP <b>MTForwardShortMessage</b> messages.	

#### Table 4-15:

2. CAMEL MO SMS based interaction between the gsmSCF and gsmSSF

Pre-conditions	A control relationship exists between the gsmSCF and gsmSSF as a result of a prior InitialDPSMS message being received by the gsmSCF.
1	The application invokes the sendInfoReq method
2	The SCS sends an equivalent internal message to the gsmSCF
3	The gsmSCF sends a <b>RequestReportSMS</b> message to the gsmSSF if the application requested a response in order to request an <b>EventReportSMS</b> message at a future point in time indicating SMS submission or failure. If the application logic has specified cost in the <b>sendInfoReq</b> , the gsmSCF shall send a <b>FurnishChargingInfoSMS</b> to the gsmSSF. If the application modifies the target address for the original MO SMS, the gsmSCF shall send a <b>ConnectSMS</b> message to the gsmSSF, and if no address modification has been carried out by the application, a <b>ContinueSMS</b> message is sent from the gsmSCF to gsmSSF.

#### Table 4-16: Parameter Mapping

Scenario 1

From: sendInfoReq	To: MAP SendRoutingInfoForSM
userInteractionSessionID	
info (choice)	
infolD	
InfoData	
infoAddress	
variableInfoSet	
variablePartInteger	
variablePartAddress	MSISDN
variablePartTime	
variablePartDate	
variablePartPrice	
repeatIndicator	
responseRequested	
assignmentID	
	SM-PRI –(Note set enabled for direct SMS service)
	ServiceCentreAddress

#### Table 4-17:

From: sendInfoReq	To: MAP MTForwardShortMessage
userInteractionSessionID	
	SM RP DA = IMSI/LMSI from SRI Conf
	SM RP OA = SMS-GMSC Address (Not used in Reply)
	SM RP UI = 03.40 SMS-Deliver
	MessageTypeIndicator
	MoreMessagesToSend = RepeatIndicator
	ReplyPath = Not set for SendInfoReq
	(see Note)
	StatusReportInd = ResponseRequested
	OrigAddress (application SME)
info (choice)	
infolD	
infoData	Encoded in ShortMessagePDU; DataCoding
	Scheme, UserDataLength & UserData
infoAddress	
variableInfoSet	
variablePartInteger	
variablePartAddress	
variablePartTime	SC Time Stamp
variablePartDate	SC Time Stamp
variablePartPrice	
RepeatIndicator = MMS in UI above	
ResponseRequested = SRI in UI above	
assignmentID	
NOTE: SendInfoReq does not request a reply message	
	uld be returned to the enabled SMSC for the handset.
The SMSC can either discard replies or be con	nfigured to contact the application SME.

#### Table 4-18: Scenario 2

From: sendInfoReq	To: RequestReportSMSEvent
userInteractionSessionID	
info (choice)	
infolD	
infoData	
infoAddress	
variableInfoSet	
repeatIndicator	
responseRequested	SMSEvent ; Enable an event if a sendInfoRes is needed
assignmentID	

#### Table 4-19:

From: sendInfoReq	To: FurnishChargingInfoSMS
userInteractionSessionID	
info (choice)	
infoID	
infoData	
infoAddress	
variableInfoSet	
variablePartInteger	
variablePartAddress	
variablePartTime	
variablePartDate	
variablePartPrice	FCI Billing Charging Characteristics
repeatIndicator	
responseRequested	
assignmentID	

#### Table 4-20:

From: sendInfoReq	To: ConnectSMS
userInteractionSessionID	
	CallingPartysNumber
info (choice)	
infolD	
infoData	
infoAddress	
variableInfoSet	
variablePartInteger	
variablePartAddress	DestinationSubscriberNumber
variablePartTime	
variablePartDate	
variablePartPrice	
repeatIndicator	
responseRequested	
assignmentID	
	SMSCAddress

No mapping exists between *sendInfoReq* and *continueSMS*.

# 4.1.11 sendInfoRes

*sendInfoRes* is an asynchronous method that informs the application about the start or the completion of a *sendInfoReq()*. This response is called only if the application has requested a response.

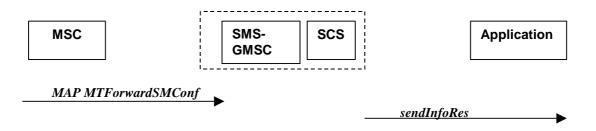
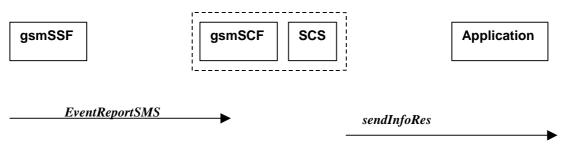
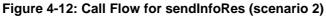


Figure 4-11: Call Flow for sendInfoRes (scenario 1)

17





#### Table 4-21: Normal Operation

Two alternatives have been identified

1. SMS based interaction between the MS and the SMS-GMSC

Pre-conditions	The application has previously invoked the sendInfoReq method and has requested a notification
1	The SMS-GMSC receives a MAP <i>MT-ForwardShortMessage confirmation</i> message from the MSC
2	The SMS-GMSC sends an equivalent internal message to the SCS
3	The SCS identifies the correct application and invokes the sendInfoRes method

#### Table 4-22:

2. Notification from gsmSSF to gsmSCF of an event previously requested by a RequestReportSMSEvent.

Pre-conditions	
1	The gsmSCF has previously requested the gsmSSF to monitor for a particular SMS related event
	(e.g. SMS_Submitted, SMS_Failure) using the CAP <i>RequestReportSMSEvent</i> method.
2	The gsmSSF detects the SMS event and forwards the CAP <i>EventReportSMS</i> message to the
	gsmSCF.
2	The gsmSCF sends an equivalent internal message to the SCS
3	The SCS identified the correct application that previously requested notification of the event, and
	invokes the sendInfoRes method

#### Table 4-23: Parameter Mapping

Scenario 1

From: MAP MT-ForwardShortMessage	To: sendInfoRes
	userInteractionSessionID
	assignmentID
	response

#### Table 4-24:

Scenario 2

From: CAP EventReportSMS	To: sendInfoRes
	userInteractionSessionID
	assignmentID
EventType	Response = P_UI_MESSAGE_STORED
smsSubmitted	
EventSpecificInfo	
MISC SMS Info	

### 4.1.12 sendInfoErr

sendInfoErr is an asynchronous method that indicates that the request to send information was unsuccessful.

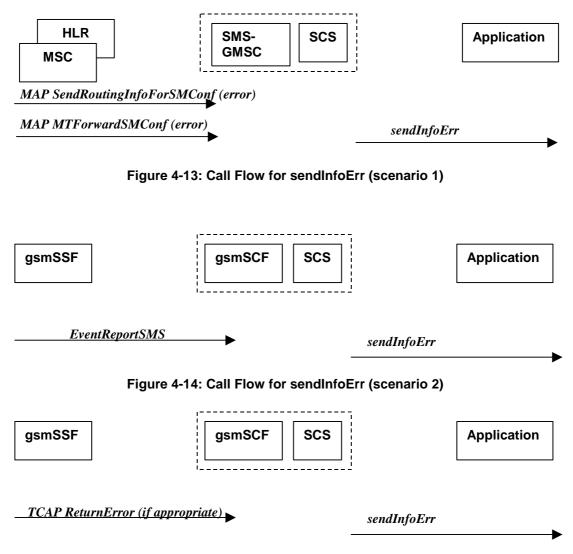


Figure 4-15: Call Flow for sendInfoErr (scenario 3)

#### **Table 4-25: Normal Operation**

Three alternatives have been identified.

1. MT SMS based interaction between the SMS-GMSC and MSC

Pre-conditions	The application has previously invoked the sendInfoReq method
1	As part of the MT SMS delivery dialogue the SMS-GMSC is returned an error from either the HLR
	originated sendRoutingInfoForSMConf, or MSC originated MTForwardSMConf.
2	The SMS-GMSC sends an equivalent internal message to the SCS
3	The SCS identifies the correct application and invokes the sendInfoErr method

#### Table 4-26:

2. MO SMS, notification from gsmSSF to gsmSCF of an event previously requested by a RequestReportSMSEvent.

Pre-conditions	The application has previously invoked the <i>sendInfoReq</i> method. Note: responseRequested shall be required in order to request notification of the subsequent event.
1	The gsmSCF has previously requested the gsmSSF to monitor for a particular SMS related event (e.g. SMS_Submitted, SMS_Failure) using the CAP <i>RequestReportSMSEvent</i> method.
2	The gsmSSF detects the SMS event and forwards the CAP <i>EventReportSMS</i> message to the gsmSCF.
3	The gsmSCF sends an equivalent internal message to the SCS
4	The SCS identified the correct application that previously requested notification of the event, and invokes the <b>sendInfoErr</b> method

#### Table 4-27:

3. MO SMS, dialogue error returned from gsmSSF to gsmSCF in response to prior message attempt required in relation to a *sendInfoReq*.

Pre-conditions	The application has previously invoked the <i>sendInfoReq</i> method. Note: responseRequested may or may not be required.
1	As a result of the contents of the <i>sendInfoReq</i> , the gsmSCF has sent one of the following messages to the gsmSSF, RequestReportSMSEvent, FurnishChargingInfoSMS, ConnectSMS, ContinueSMS
2	If any individual message fails, a TCAP dialogue error shall be returned from gsmSSF to gsmSCF.
3	The gsmSCF sends an equivalent internal message to the SCS
4	The SCS identified the correct application that previously requested notification of the event, and invokes the <b>sendInfoErr</b> method
5	Depending on the message in error, the application may be required to release the SMS processing using the <i>release</i> method.

#### Table 4-28: Parameter Mapping

Scenario 1

From: MAP SendRoutingInfoForSM	To: sendInfoErr
	userInteractionSessionID
InvokeID	assignmentID
UserError	error

#### Table 4-29:

From: MAP <i>MTForwardSM</i>	To: sendInfoErr
	userInteractionSessionID

InvokeID	assignmentID
UserError	error

#### Table 4-30:

Scenario 2

From: CAP EventReportSMS	To: sendInfoErr
	userInteractionSessionID
	assignmentID
EventType	
smsFailure	
EventSpecificInfo	error
FailureSpecificInfo	
MISC SMS Info	

#### Table 4-31:

Scenario 3

From: TCAP Return Error	To: sendInfoErr
	userInteractionSessionID
InvokeID	assignmentID
Error	error

# 4.1.13 sendInfoAndCollectReq

*sendInfoAndCollectReq* is an asynchronous method that plays an announcement or sends other information to the user and collects some information from the user. The announcement usually prompts for a number of characters (for example, these are digits or text strings such as "YES" if the user's terminal device is a phone).

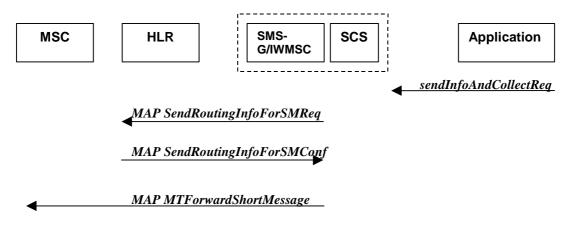
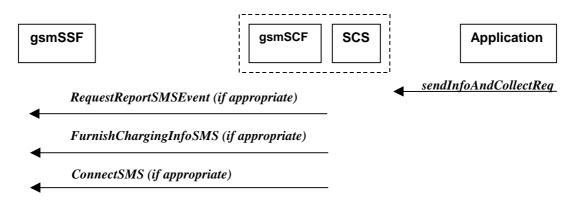


Figure 4-16: Call Flow for sendInfoAndCollectReq (scenario 1)



21

#### Figure 4-17: Call Flow for sendInfoAndCollectReq (scenario 2)

#### Table 4-32: Normal Operation

Two Alternatives have been identified.

#### 1. MT SMS based interaction between the SMS-G/IWMSC and the MS

Pre-conditions	SMS interaction requierd by application. SMS Gateway and Interworking MSC functionality
	supported on the same node.
1	The application invokes the sendInfoAndCollectReq method
2	The SCS sends an equivalent internal message to the SMS-GMSC
3	The SMS-GMSC sends a MAP <b>SendRoutinginfoForSM</b> message to the HLR to obtain the serving MSC . If the MSC address is returned the SMS-GMSC will send one or more MAP <b>MTForwardShortMessage</b> messages with the address of the SMS-GMSC as the service centre address for this message (SM_RP_OA), <b>and</b> the ReplyPath Flag in the SM_RP_UI enabled. This ensures that SMS replies are returned to the collocated SMS-IWMSC.

#### Table 4-33:

#### 2. CAMEL MO SMS based interaction between the gsmSCF and gsmSSF

Pre-conditions	A control relationship exists between the gsmSCF and gsmSSF as a result of a prior InitialDPSMS message being received by the gsmSCF.
1	The application invokes the sendInfoAndCollectReq method
2	The SCS sends an equivalent internal message to the gsmSCF
3	The gsmSCF sends a <i>RequestReportSMS</i> message to the gsmSSF if the application requested a response in order to request an <i>EventReportSMS</i> message at a future point in time indicating SMS submission or failure. If the application logic has specified cost in the <i>sendInfoAndCollectReq</i> , the gsmSCF shall send a <i>FurnishChargingInfoSMS</i> to the gsmSSF.
4	Whether modification of the destination of the original MO SMS takes place or not, the gsmSCF shall send a <b>ConnectSMS</b> message to the gsmSSF in order to set the calling party address to be used when replying to the SMS to the address of the gsmSCF.

**NOTE:** the *ContinueSMS* method does not map to the *SendInfoAndCollectReq* operation. Also the SMS-CSI triggers enabled in the network, ensure that the reply SMS results in an *InitialDPSMS* being delivered to the gsmSCF. See 4.1.14. This *InitialDPSMS* shall contain the collected information in response to the *sendInfoAndCollectReq* – this is limited to the first octet of the SMS-SUBMIT PDU, and indicates that a response message has been returned to the original message.

#### Table 4-34: Parameter Mapping

Scenario 1

From: sendInfoAndCollectReq	To: MAP SendRoutingInfoForSM
userInteractionSessionID	
info (choice)	
infolD	
InfoData	
infoAddress	
variableInfoSet	
variablePartInteger	
variablePartAddress	MSISDN
variablePartTime	
variablePartDate	
variablePartPrice	
criteria	
repeatIndicator	
responseRequested	
assignmentID	
	SM-PRI –(Note set enabled for direct SMS service)
	ServiceCentreAddress

#### Table 4-35:

From: sendInfoAndCollectReq	To: MAP MTForwardShortMessage
userInteractionSessionID	
	SM RP DA = IMSI/LMSI from SRI Conf
	SM RP OA = SMS-GMSC Address USED in reply
	SM RP UI = 03.40 SMS-Deliver
	MessageTypeIndicator
	MoreMessagesToSend = RepeatIndicator
	ReplyPath = Set for SendInfoAndCollectReq (see Note)
	StatusReportInd = ResponseRequested
	OrigAddress (application SME)
info (choice)	
infolD	
infoData	Encoded in ShortMessagePDU; DataCoding Scheme,UserDataLength & UserData
infoAddress	
variableInfoSet	
variablePartInteger	
variablePartAddress	
variablePartTime	SC Time Stamp
variablePartDate	SC Time Stamp
variablePartPrice	
criteria	
RepeatIndicator = MMS in UI above	
ResponseRequested = SRI in UI above	
assignmentID	
NOTE: SendInfoAndCollectReq requests a reply SI Replies to the message from the handset sh	MS message, therefore the reply path shall be enabled. nould be returned to the SMS-G/IWMSC.

#### Table 4-36:

Scenario 2

From: sendInfoAndCollectReq	To: RequestReportSMSEvent
userInteractionSessionID	
info (choice)	
infolD	
infoData	
infoAddress	
variableInfoSet	
criteria	
repeatIndicator	
responseRequested	SMSEvent ; Enable an event if a sendInfoAndCollectRes is needed to confirm message delivered.
assignmentID	

#### Table 4-37:

From: sendInfoAndCollectReq	To: FurnishChargingInfoSMS
userInteractionSessionID	
info (choice)	
infoID	
infoData	
infoAddress	
variableInfoSet	
variablePartInteger	
variablePartAddress	
variablePartTime	
variablePartDate	
variablePartPrice	FCI Billing Charging Characteristics
criteria	
repeatIndicator	
responseRequested	
assignmentID	

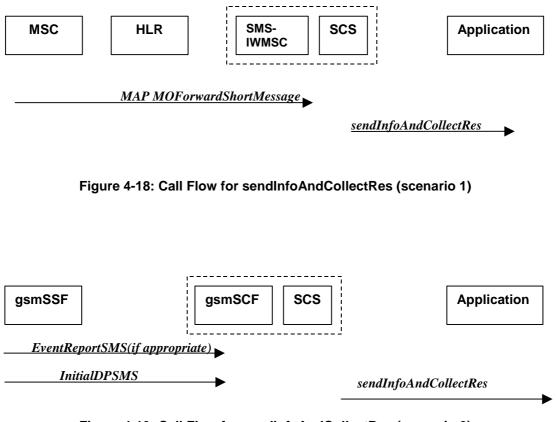
#### Table 4-38:

From: sendInfoAndCollectReq	To: ConnectSMS
userInteractionSessionID	
	CallingPartysNumber = gsmSCF Address
info (choice)	
infolD	
infoData	
infoAddress	
variableInfoSet	
variablePartInteger	
variablePartAddress	DestinationSubscriberNumber
variablePartTime	
variablePartDate	
variablePartPrice	
criteria	
repeatIndicator	
responseRequested	
assignmentID	
	SMSCAddress

NOTE: Modification of the SMSCAddress in the connectSMS above should not influence the reply path, as the parameter in the connectSMS is the target SMSC for the MO message prior to MT delivery attempt.

# 4.1.14 sendInfoAndCollectRes

sendInfoAndCollectRes is an asynchronous method that returns the information collected to the application.



#### Figure 4-19: Call Flow for sendInfoAndCollectRes (scenario 2)

#### Table 4-39: Normal Operation

Two alternatives have been identified.

#### 1. SMS based interaction between the SMS-G/IWMSC and MS

Pre-conditions	The application has invoked a sendInfoAndCollectReq()
1	The SMS-IWMSC receives a MAP <i>MOForwardShortMessage</i> message from the MSC
2	The SMS-IWMSC sends an equivalent internal message to the SCS
3	The SCS invokes the sendInfoAndCollectRes method to the correct applications

#### Table 4-40:

2. CAMEL MO SMS interaction between gsmSSF and gsmSCF.

Pre-conditions	The gsmSCF has previously enabled the SMS-CSI DP triggers using the MAP AnyTimeModification for the origination mobile subscriber address
1	The gsmSCF may have previously requested the gsmSSF to monitor for a particular SMS related event (e.g. SMS_Submitted, SMS_Failure) using the CAP <i>RequestReportSMSEvent</i> method.
	This shall result in the <i>EventReportSMS</i> method being sent to the gsmSCF.
2	The gsmSCF has previously issued a <b>ConnectSMS</b> for a previous MO SMS delivery and modified the Calling Parties Number to the address of the gsmSCF so that reply SMS messages addressed to the gsmSCF are considered in response to the original MO SMS. The delivery of an <b>InitialDPSMS</b> where the destinationSunscriberNumber is the gsmSCF is an indication that the related MO SMS is in response to a prior message delivered as a result of the <b>sendInfoAndCollectReg</b> .
3	The gsmSCF sends an equivalent internal message to the SCS when either <i>EventReportSMS</i> or <i>InitialDPSMS</i> are received.
4	The SCS identified that the messages are in response to a prior <b>sendInfoAndCollectReq</b> and invokes the <b>sendInfoAndCollectRes</b> method

#### Post condition

After the application has been informed of the *sendInfoAndCollectRes* method. It shall continue to handle the SMS as outlined in 4.1.5.

#### Table 4-41: Parameter Mapping

Scenario 1

From: MAP MO ForwardShortMessage	To: sendInfoAndCollectRes
	userInteractionSessionID
	assignmentID
	response
SMS-SUBMIT PDU	Info (only the User data component is mapped)

#### Table 4-42:

Scenario 2

From: CAP EventReportSMS	To: sendInfoAndCollectRes
	userInteractionSessionID
	assignmentID
EventType	response = P_UI_MESSAGE_STORED
smsSubmitted	
EventSpecificInfo	
MISC SMS Info	
	info

#### Table 4-43:

From: initialDPSMS	To: sendInfoAndCollectRes
	userInteractionSessionID
	assignmentID
	response
CallingPartyNumber	
DestinationSubscriberNumber	
ServiceKey	
EventType	
IMSI	
LocationInfo in MSC (C)	
LocationInfor in SGSN (C)	
Time&Timezone	
TP-ShortMessageSubmissionSpecificInfo	info
TP-Protocolldentifier	
TP-DataCodingScheme	
TP-ValidityPeriod (C)	
SMSC Address	
NOTE: C = Conditional, supplied if available	

# 4.1.15 sendInfoAndCollectErr

*sendInfoAndCollectErr* is an asynchronous method that indicates that the request to send information and collect a response was unsuccessful.

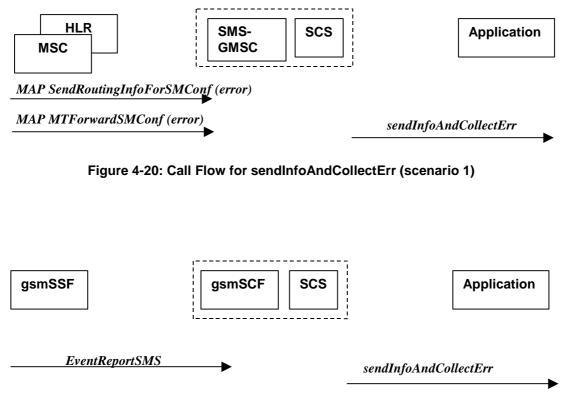


Figure 4-21: Call Flow for sendInfoAndCollectErr (scenario 2)

27

►

*sendInfoAndCollectErr* 

gsmSSF	gsmSCF	CS	Application
		i	
<u> </u>	appropriate)	sondIr	nfoAndCollectFrr

#### Figure 4-22: Call Flow for sendInfoAndCollectErr (scenario 3)

#### Table 4-44: Normal Operation

Three Alternatives have been identified

1 MT SMS based interaction between the SMS-GMSC and MS

Pre-conditions	The application has previously invoked the sendInfoAndCollectReq method
1	As part of the MT SMS delivery dialogue the SMS-GMSC is returned an error from either the HLR
	originated sendRoutingInfoForSMConf, or MSC originated MTForwardSMConf.
2	The SMS-GMSC sends an equivalent internal message to the SCS
3	The SCS identifies the correct application and invokes the sendInfoAndCollectErr method

#### Table 4-45:

2. MO SMS, notification from gsmSSF to gsmSCF of an event previously requested by a RequestReportSMSEvent.

Pre-conditions	The application has previously invoked the sendInfoAndCollectReq method. Note: responseRequested shall be required in order to request notification of the subsequent event.
1	The gsmSCF has previously requested the gsmSSF to monitor for a particular SMS related event (e.g. SMS_Submitted, SMS_Failure) using the CAP <b>RequestReportSMSEvent</b> method.
2	The gsmSSF detects the SMS event and forwards the CAP <i>EventReportSMS</i> message to the gsmSCF.
3	The gsmSCF sends an equivalent internal message to the SCS
4	The SCS identified the correct application that previously requested notification of the event, and invokes the <b>sendInfoAndCollectErr</b> method

#### Table 4-46:

3. MO SMS, dialogue error returned from gsmSSF to gsmSCF in response to prior message attempt required in relation to a *sendInfoAndCollectReq*.

Pre-conditions	The application has previously invoked the <i>sendInfoAndCollectReq</i> method. Note: responseRequested may or may not be required.
1	As a result of the contents of the <b>sendInfoAndCollectReq</b> , the gsmSCF has sent one of the following messages to the gsmSSF, RequestReportSMSEvent, FurnishChargingInfoSMS, ConnectSMS.
2	If any individual message fails, a TCAP dialogue error shall be returned from gsmSSF to gsmSCF.
3	The gsmSCF sends an equivalent internal message to the SCS
4	The SCS identified the correct application that previously requested notification of the event, and invokes the <b>sendInfoAndCollectErr</b> method
5	Depending on the message in error, the application may be required to release the SMS processing using the <i>release</i> method.

#### Table 4-47: Parameter Mapping

Scenario 1

From: MAP SendRoutingInfoForSM	To: sendInfoAndCollectErr
	userInteractionSessionID
InvokeID	assignmentID
UserError	error

#### Table 4-48:

From: MAP MTForwardSM	To: sendInfoAndCollectErr
	userInteractionSessionID
InvokeID	assignmentID
UserError	error

#### Table 4-49:

Scenario 2

From: CAP EventReportSMS	To: sendInfoAndCollectErr
	userInteractionSessionID
	assignmentID
EventType	
smsFailure	
EventSpecificInfo	error
FailureSpecificInfo	
MISC SMS Info	

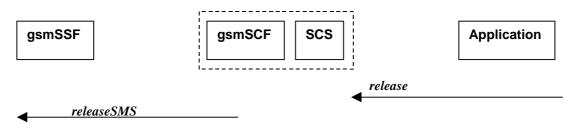
#### Table 4-50:

Scenario 3

From: TCAP Return Error	To: sendInfoAndCollectErr
	userInteractionSessionID
	assignmentID
error	error

### 4.1.16 release

*release* is a method that requests that the relationship between the application and the user interaction object be released. It causes the release of the used user interaction resources and interrupts any ongoing user interaction.





#### **Table 4-51: Normal Operation**

Interaction between gsmSSf and gsmSCF as a result of receiving InitialDPSMS

Pre-conditions	The gsmSSF has previously delivered a InitialDPSMS to the gsmSCF
1	The application invokes a release
2	The SCS sends an equivalent internal message to the gsmSCF
3	The gsmSCF sends a CAP releaseSMS to the gsmSSF

#### Table 4-52: Parameter Mapping

From: release	To: CAP releaseSMS
userInteractionSessionID	
	Cause

### 4.1.17 abortActionReq

*abortActionReq* is an asynchronous method that aborts a user interaction operation. This is a method that does not map to SMS.

### 4.1.18 abortActionRes

*abortActionRes* is an asynchronous method that confirms that the request to abort a user interaction operation on a call was successful. This is a method that does not map to SMS

### 4.1.19 abortActionErr

*abortActionErr* is an asynchronous method that indicates that the request to abort a user interaction on a call resulted in an error. This is a method that does not map to SMS

# Annex A (informative): Change history

Change history								
Date	TSG #	TSG Doc.	CR	Rev	Subject/Comment	Old	New	
16 Mar 2001	CN_11	NP-010131	011	-	CR 29.998: for moving TR 29.998 from R99 to Rel 4 (N5-010159)	3.2.0	1.0.1	

# History

Document history						
1.0.0	10 March 2001	Submitted by CN5 to CN#11 for Information				
1.0.1	16 March 2001	Noted by CN#11. Editorial clean-up my MCC.				
2.0.0	6 June 2001	No change at all from the previous version (V1.0.1). Updated version number, date and history box for submission to CN#12 for Approval and placement under TSG change control (CR regime).				