3GPP TSG CN Plenary Meeting #11, Palm Springs, U.S.A 14th - 16th March 2001

Source: TSG CN WG4

Title: CRs to Rel-4 on Work Item TEI

Agenda item: 8.16

Document for: APPROVAL

Introduction:

This document contains 6 CRs on **Rel-4** Work Item "**TEI**", that have been agreed by **TSG CN WG4**, and are forwarded to TSG CN Plenary meeting #11 for approval.

Spec	CR	Rev	Doc-2nd-Level	Phase	Subject	Cat	Ver_C
23.084	003		N4-010024	Rel-4	Enhancement of MPTY SDLs and CAMEL functionality	С	3.2.0
23.091	003		N4-010025	Rel-4	Enhancement of ECT SDLs and CAMEL functionality	С	3.2.0
23.018	065	1	N4-010355	Rel-4	Incorporation of MPTY and ECT into the Subs_FSM process	С	4.1.0
23.018	067		N4-010357	Rel-4	Removal of CW descriptions	С	4.1.0
23.083	007		N4-010358	Rel-4	Enhancement of CW procedures	С	4.0.0
23.083	006	2	N4-010426	Rel-4	Enhancement of procedures for Call Hold	С	4.0.0

3GPP TSG-CN4 Meeting #07 Sophia Antipolis, France, 26/2-2/3/01

CHANGE REQUEST															
*	23	.018	CR	065		Ж	rev	1	ж	Curre	nt vers	sion:	4.1.	0	¥
For <u>HELP</u> on t	using	this fo	orm, see	e bottom	of this	pag	ge or	look	at th	е рор-и	up text	t over	the #	syn	nbols.
Proposed change	affec	ts: #	(U)	SIM	ME	/UE		Rac	dio Ad	ccess N	letwor	k	Core	Ne	twork X
Title:	Inc	orpor	ation of	MPTY a	nd EC	T in	to th	e Su	bs_F	SM pro	cess.				
Source: #	CN	4													
Work item code: ₩	TE	ļ								D	ate:	13/	/12/00		
Category: #	С									Relea	ase: #	RE	L-4		
	Deta	F (es A (co B (Ad C (Fu D (Ed iled e)	sential o prespond dition of inctional ditorial m splanatio	owing cate correction) ds to a co f feature), I modification ons of the TR 21.900	rrection tion of the n) above	n in a	ıre)			2) R R R R R		(GSI) (Rele (Rele (Rele (Rele (Rele	ollowing M Phase Pase 199 Pase 199 Pase 199 Pase 4)	2) 96) 97) 98)	ases:
Bassan fan akanan	00	The	الموران	a a a f tha a	اممیرہ				.:	MOTY	م ما ٦	OT :-		41	
Reason for change	е: ж			ng of the n 23.018		eme	entary	/ ser	vices	WPIY	and E	CT IS	curren	uy	
Summary of chang	ge: ₩	inco bee "Ale Also cas	orporate n updat erting" s o, some	tate. enhance been m	and E0 der for ement	it to	Also, send	the post of the po	oroce ificat tion o	edure S ion whe	end_A en an d D and	dertin outgo CW i	g_lf_Reing call	equ leg	ired has is in the and MT
Consequences if not approved:	ж														
	مه	2.7	11 7	0171											
Clauses affected:	\mathfrak{H}			3.1, 7.4											
Other specs affected:	*	T	est spe	ore specification ecification	าร	ns	#			.083-00 .091-00		23.08	34-003,		
Other comments:	Ж	a ne ther righ	ew one, n such t corne	If the SD a good i as the re r and the multiple li	numbe -forma remo	er of attin	theng of t	n hav :he te	e on	ly had ' the sig	'cosm nal de	etic" o	changes tion box	s m	ade to the top

[2<u>8</u>7]

**** First Modified Section ****

2 Normative references

The following documents contain provisions which, through reference in this text, constitute provisions of the present document.

- References are either specific (identified by date of publication, edition number, version number, etc.) or non-specific.
- For a specific reference, subsequent revisions do not apply.
- For a non-specific reference, the latest version applies.
- A non-specific reference to an ETS shall also be taken to refer to later versions published as an EN with the same number.
- For this Release 1999 document, references to 3G Technical Specifications are for Release 1999 versions (version 3.x.y).

(version 3.x.	у).
[1]	3GPPGSM 043.020: "Digital cellular telecommunications system (Phase 2+); Security related network functions".
[2]	3GPP TS 48.008: "Digital cellular telecommunications system (Phase 2+); Mobile-services Switching Centre - Base Station System (MSC - BSS) interface Layer 3 specification".
[3]	GSM 12.08: "Digital cellular telecommunications system (Phase 2+); Subscriber and equipment trace (GSM 12.08)".
[16]	3GPP TS 23.083: "Call Waiting (CW) and Call Hold (HOLD) Supplementary Services - Stage 2".
[17]	3GPP TS 23.084: "Digital cellular telecommunications system (Phase 2+); Multi Party (MPTY) Supplementary Service - Stage 2".
[18]	3GPP TS 23.085: "Closed User Group (CUG) Supplementary Service - Stage 2".
[19]	3GPP TS 23.086: "Advice of Charge (AoC) Supplementary Service - Stage 2".
[20]	3GPP TS 23.087: "User -to-User Signalling (UUS) - Stage 2".
[21]	3GPP TS 23.088: "Call Barring (CB) Supplementary Service - Stage 2".
[22]	3GPP TS 23.091: "Explicit Call Transfer (ECT) supplementary service - Stage 2"
[2 <u>3</u> 2]	3GPP TS 23.093: "Technical realisation of Completion of Calls to Busy Subscriber (CCBS) - Stage 2".
[2 <u>4</u> 3]	3GPP TS 23.116: "Super-Charger Technical Realisation; Stage 2".
[2 <u>5</u> 4]	3GPP TS 23.135: "Multicall supplementary service; Technical Realisation; Stage 2".
[2 <u>6</u> 5]	3GPP TS 24.008: "Mobile Radio Interface Layer 3 specification; Core Network Protocols; Stage 3".
[2 <mark>76</mark>]	3GPP TS 25.413: "UTRAN Iu Interface RANAP Signalling".

3GPP TS 27.001: "General on Terminal Adaptation Functions (TAF) for Mobile Stations (MS)".

	[2 <mark>98</mark>]	3GPP TS 29.002: "Mobile Application Part (MAP) specification".
	[<u>30</u> 29]	3GPP TS 29.007: "General requirements on interworking between the Public Land Mobile Network (PLMN) and the Integrated Services Digital Network (ISDN) or Public Switched Telephone Network (PSTN)".
	[3 <u>1</u> 0]	3GPP TS 29.010: "Information element mapping between Mobile Station - Base Station System (MS - BSS) and Base Station System - Mobile-services Switching Centre (BSS - MSC) Signalling procedures and the Mobile Application Part (MAP)".
	[3 <u>2</u> 4]	3GPP TS 33.102: "3G Security; Security Architecture ".
	[3 <u>3</u> 2]	ITU-T Q.761, December 1999: "Specifications of Signalling System No. 7 – Functional description of the ISDN user part of Signalling System No. 7".
1	[3 <u>4</u> 3]	ITU-T Q.762, December 1999: "Specifications of Signalling System No. 7 – General function of messages and signals of the ISDN user part".
1	[3 <u>5</u> 4]	ITU-T Q.763, December 1999: "Specifications of Signalling System No. 7 – Formats and codes of the ISDN user part".
1	[3 <u>6</u> 5]	ITU-T Q.764, December 1999: "Specifications of Signalling System No. 7 – Signalling System No. 7 – ISDN user part signalling procedures".
1	[3 <u>7</u> 6]	ITU-T Recommendation Q.850 (1996): "Usage of cause and location in the Digital Subscriber Signalling System No. 1 and the Signalling System No. 7 ISDN User Part".

**** Next Modified Section ****

7 Functional requirements of network entities

7.1 MO call

7.1.1 Functional requirements of serving MSC

7.1.1.3 Procedure OG_Call_Setup_MSC

Sheet 1: the variables Alerting sent, MS connected and Reconnect are global data, accessible to the procedures CCBS_Check_OG_Call, CCBS_OCH_Report_Failure, CCBS_OCH_Report_Success, CCBS_Check_If CCBS_Possible, Send_Alerting_If Required and Send_Access_Connect_If Required.

Sheet 1: the variable UUS1 result sent is specific to UUS. This variable is accessible to all UUS specific procedures.

Sheet 1: the procedure UUS_OCH_Check_Setup is specific to UUS; it is specified in 3GPP TS 23.087 [20].

Sheet 1: the VMSC converts the GSM bearer capability negotiated between the VMSC and the MS to a GSM basic service according to the rules defined in 3GPP TS 27.001 [28].

Sheet 1: the procedure CAMEL_N_CSI_CHECK_MSC is specific to CAMEL Phase 3 or later, it is specified in 3GPP TS 23.078 [12].

Sheet 1: the procedure Check_OG_Multicall_MSC is specific to Multicall; it is specified in 3GPP TS 23.135 [25]. If the VMSC does not support Multicall, processing continues from the "Yes" exit of the test "Result=Pass?".

Sheet 1: the variable "On Hold" is used only if the VMSC supports Call Hold.

Sheet 1, sheet 2, sheet 3, sheet 6: the procedure CCBS_OCH_Report_Failure is specific to CCBS; it is specified in 3GPP TS 23.093 [23].

Sheet 1, sheet 2, sheet 6, sheet 7, sheet 9: at any stage after the Set-up has been received, the MS may terminate the transaction with the network by sending a Release transaction request.

. . .

Sheet 4, sheet 7: the procedures CAMEL_Start_TNRy and CAMEL_Stop_TNRy are specific to CAMEL phase 2 or later; they are specified in 3GPP TS 23.078 [12].

Sheet 4: the task "UTU2Cnt := 0" is executed only if the VMSC supports UUS

Sheet 5: the procedure CAMEL_OCH_MSC_ANSWER is specific to CAMEL; it is specified in 3GPP TS 23.078 [12]. If the VMSC does not support CAMEL, processing continues from the "Yes" exit of the test "Result=Pass?".

Sheet 5: the procedure Set_COLP_Info_MSC is specific to COLP.

Sheet 5: the procedure Handle_AoC_MO_MSC is specific to AoC.

Sheet 5: the task "Store CW treatment indicator for this call if received in SII2" is executed only if the VMSC supports CAMEL phase 3 or later.

. .

Sheet 9: the procedure CAMEL_OCH_MSC_DISC1 is specific to CAMEL; it is specified in 3GPP TS 23.078 [12]. If the VMSC does not support CAMEL, processing continues from the "No" exit of the test "Result=CAMEL handling?".

Sheet 9: the procedure CAMEL_OCH_MSC_DISC2 is specific to CAMEL; it is specified in 3GPP TS 23.078 [12]. If the VMSC does not support CAMEL, processing continues from the "No" exit of the test "Result=CAMEL handling?".

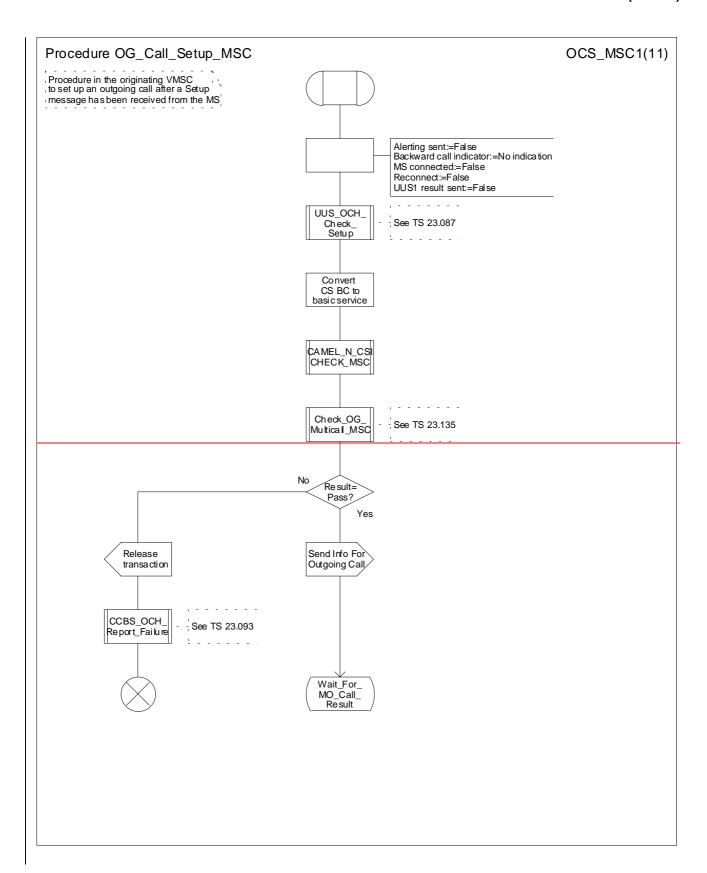
Sheet 10: the procedure Process_Hold_Request is specific to Call Hold; it is specified in 3GPP TS 23.083[16]. If the VMSC does not support Call Hold, processing continues from the "False" exit of the test "Result=Hold Allowed?".

Sheet 101: the processing on this sheet is specific to Call Hold, and will occur only if the VMSC supports Call Hold. The procedure Process_Retrieve_request is specific to Call Hold; it is specified in 3GPP TS 23.083[16].

. . .

7.1.1.14 Procedure TCH_Check

Signals are sent to and received from the process Subs_FSM as described in subclause 7.4.



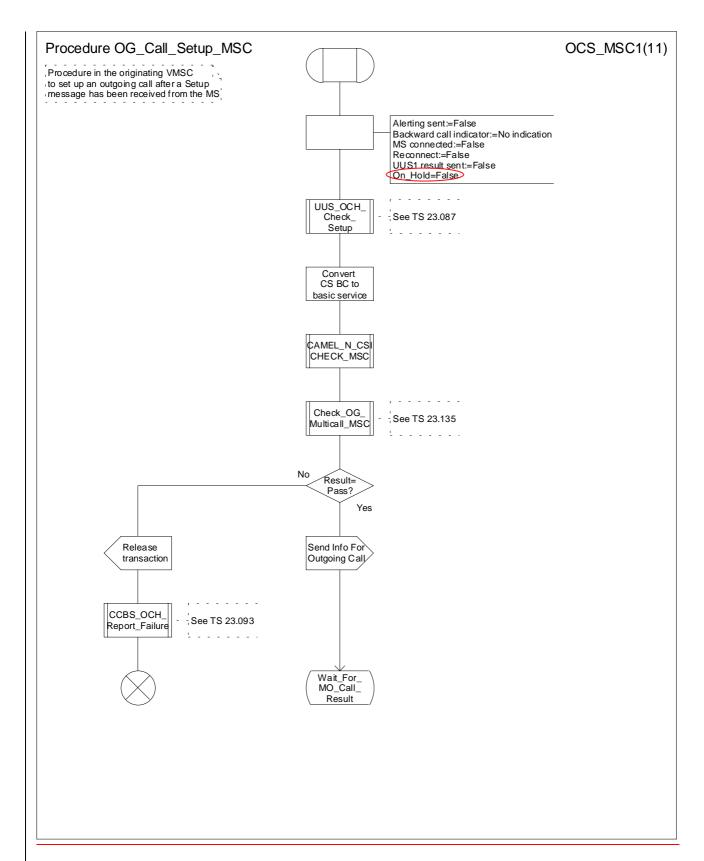
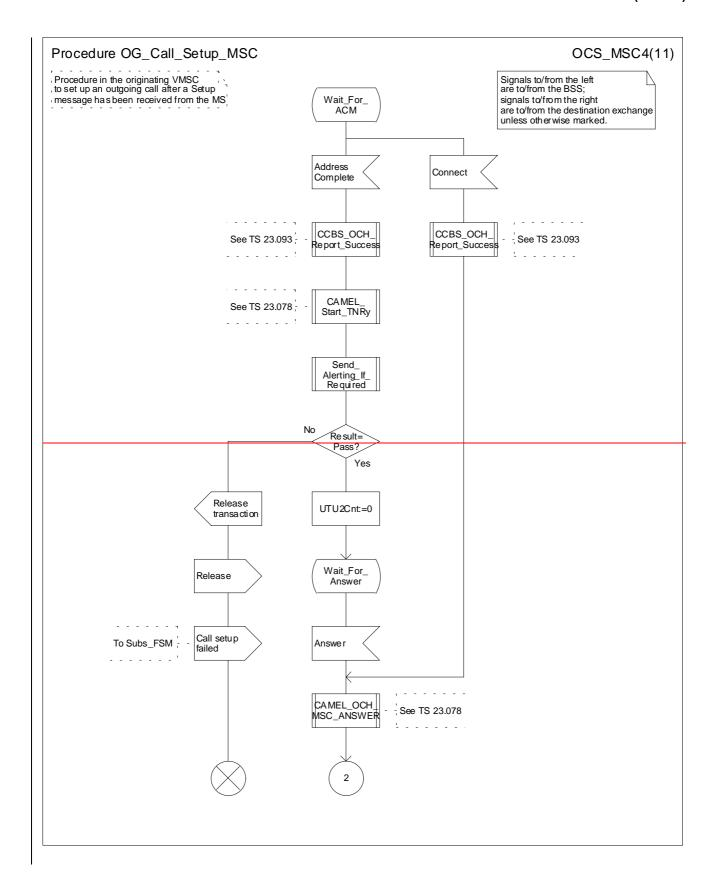


Figure 1a: Procedure OGutgoing_Call_Setup_MSC (sheet 1)



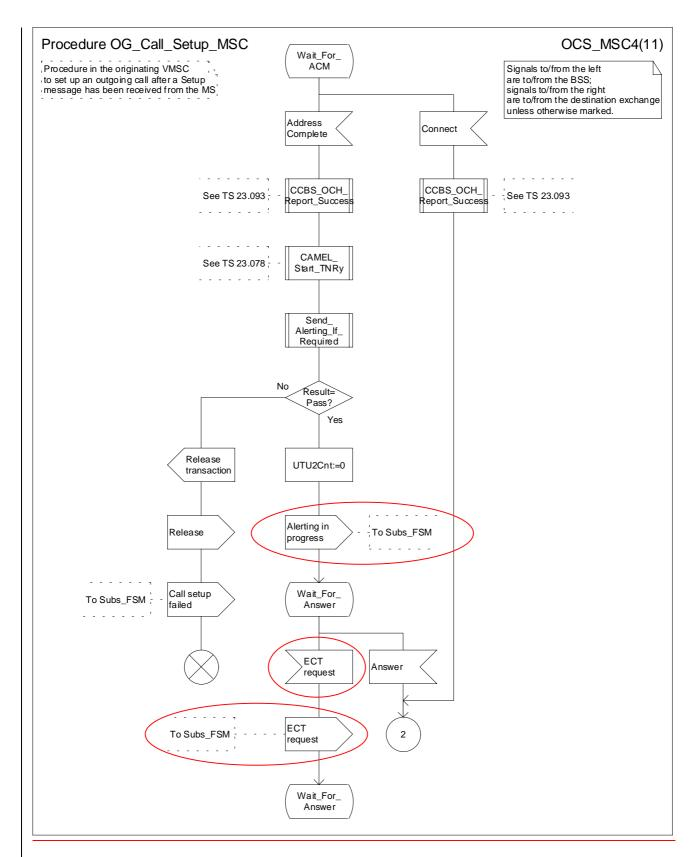
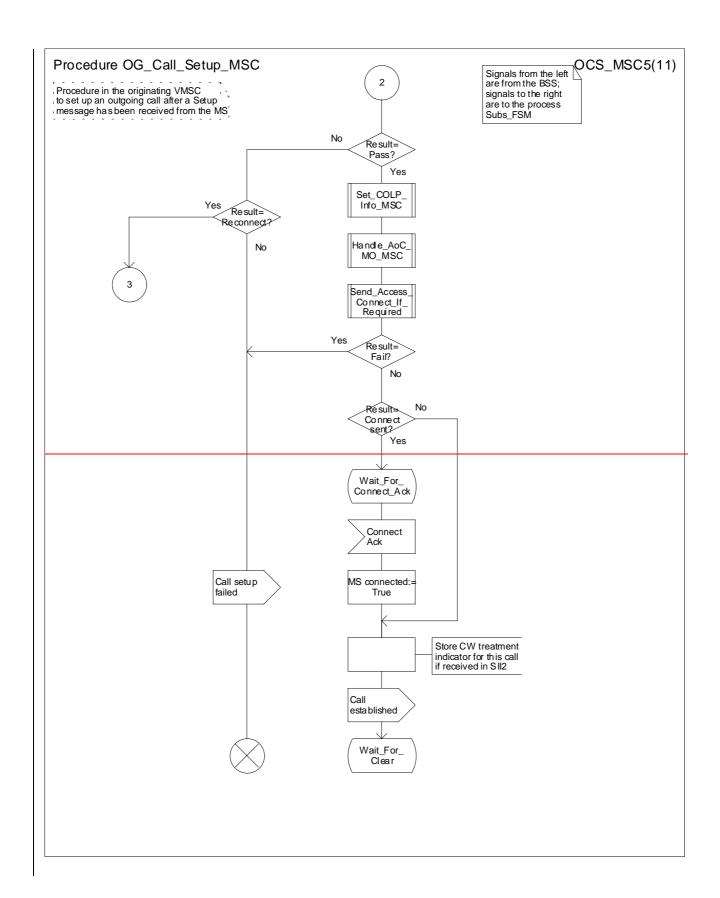


Figure 8d: Procedure OGutgoing_Call_Setup _MSC (sheet 4)



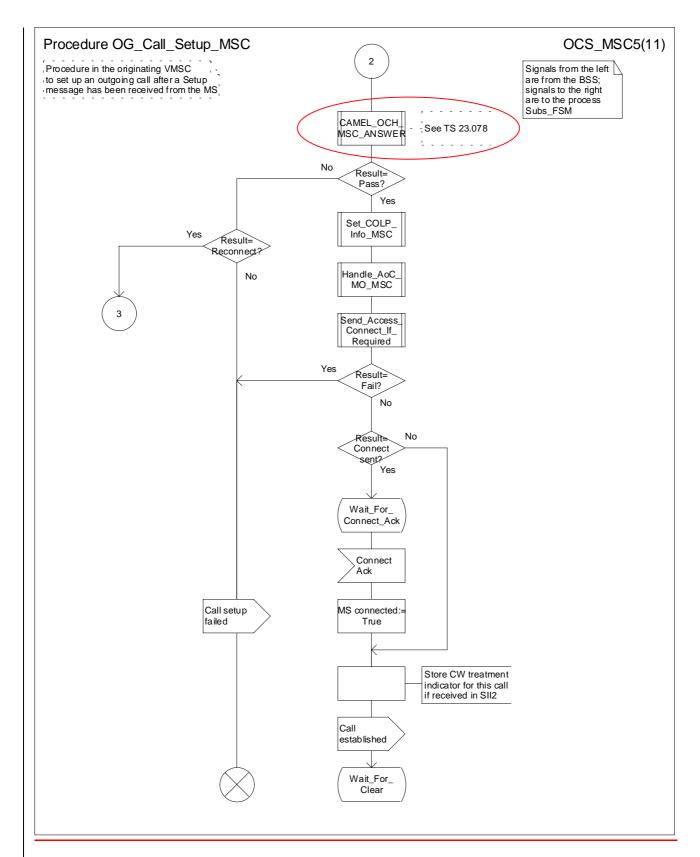
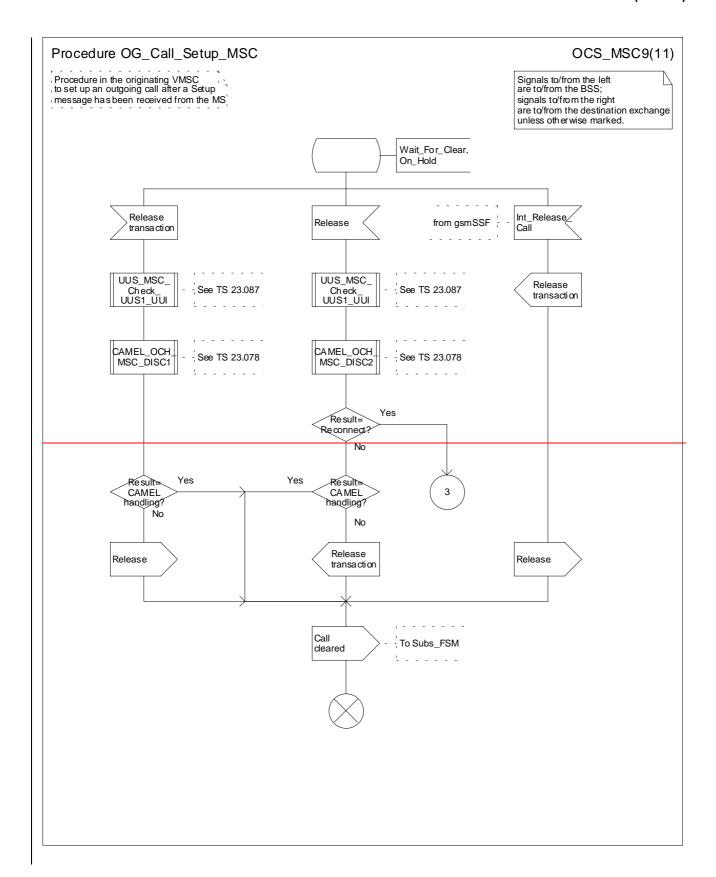


Figure 8e: Procedure OGutgoing_Call_Setup _MSC (sheet 5)



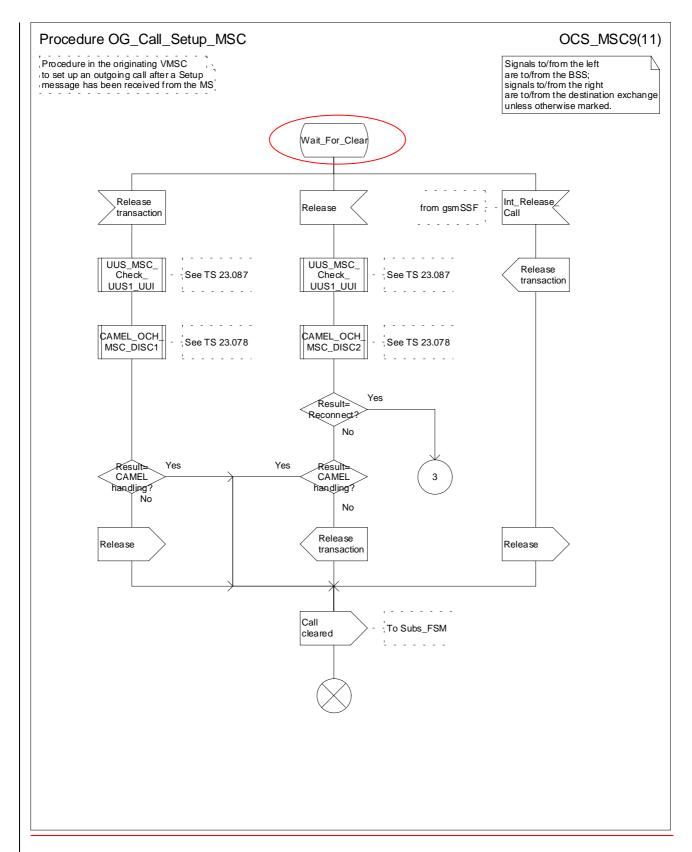
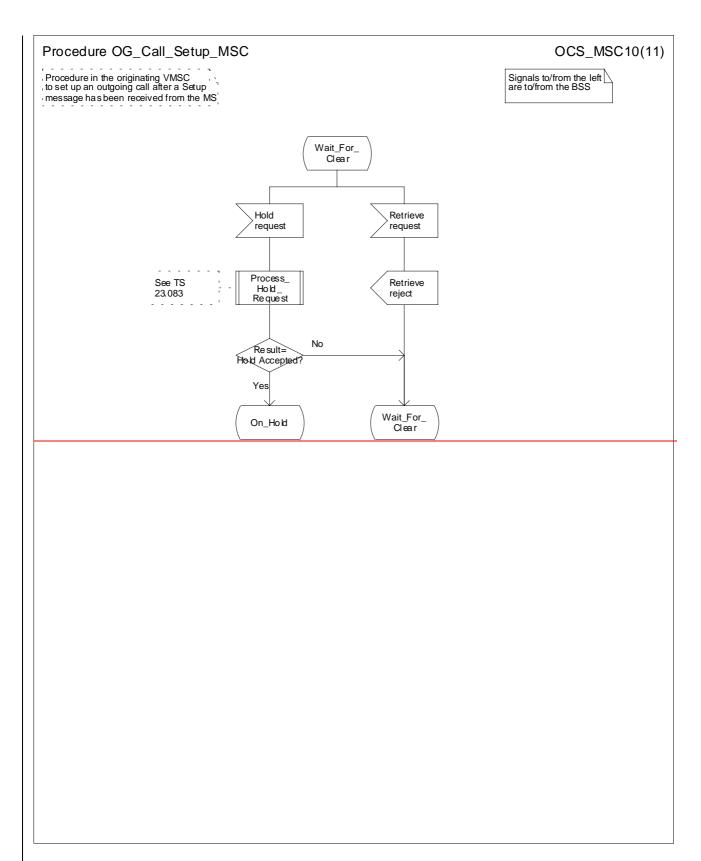


Figure 8i: Procedure OGutgoing_Call_Setup _MSC (sheet 9)



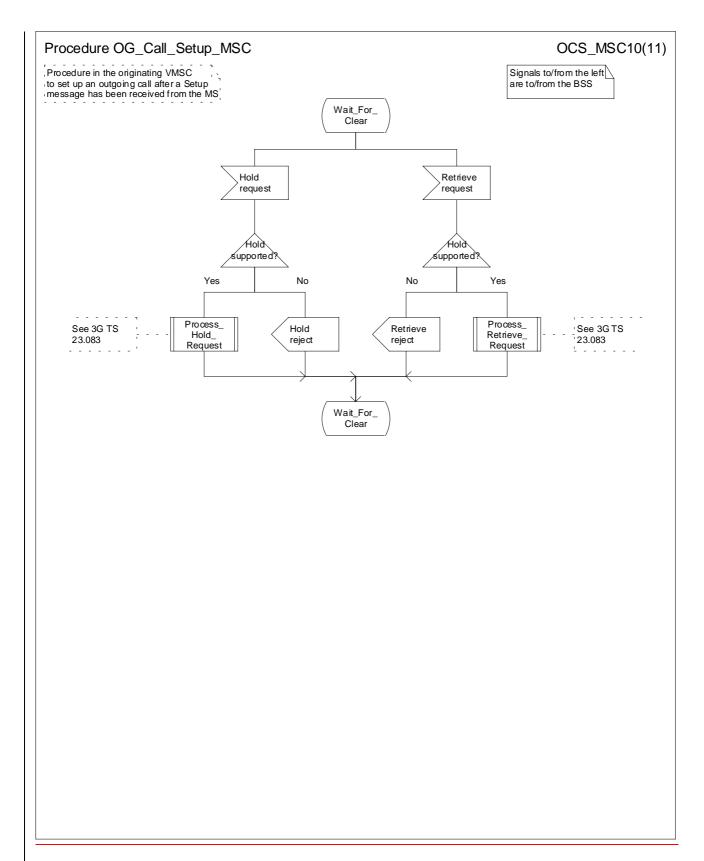
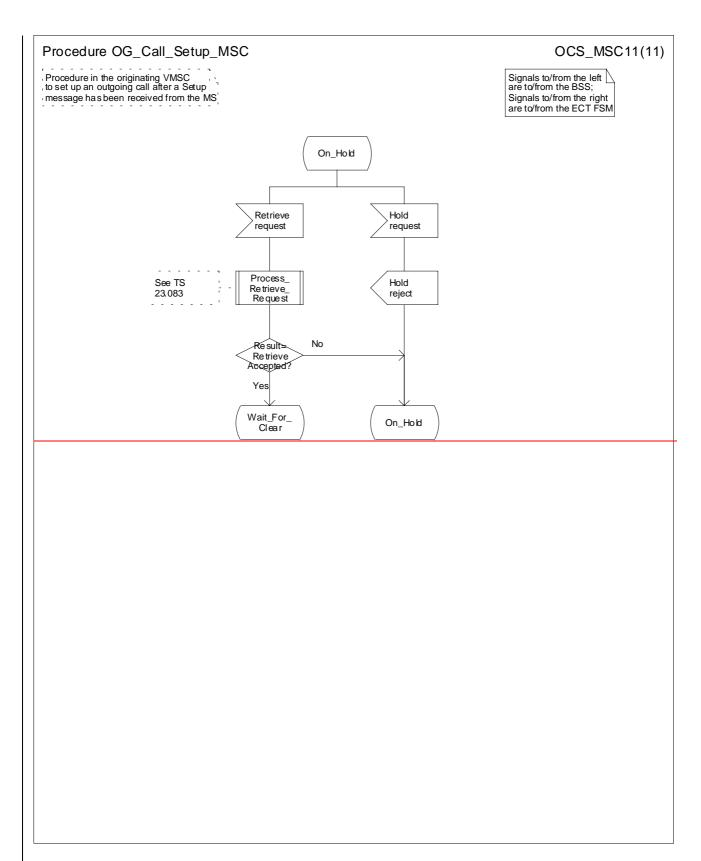


Figure 8j: Procedure OGutgoing_Call_Setup _MSC (sheet 10)



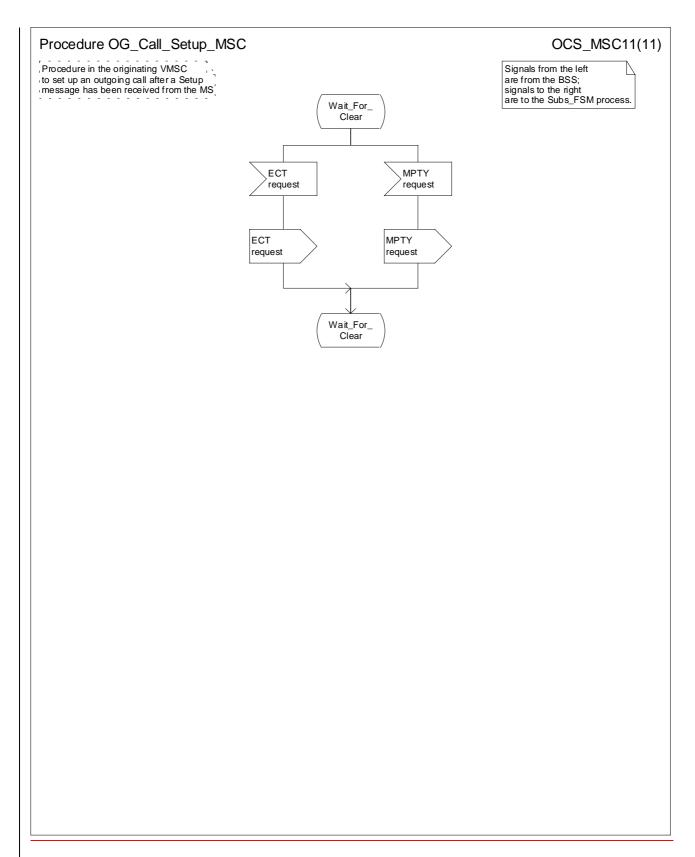
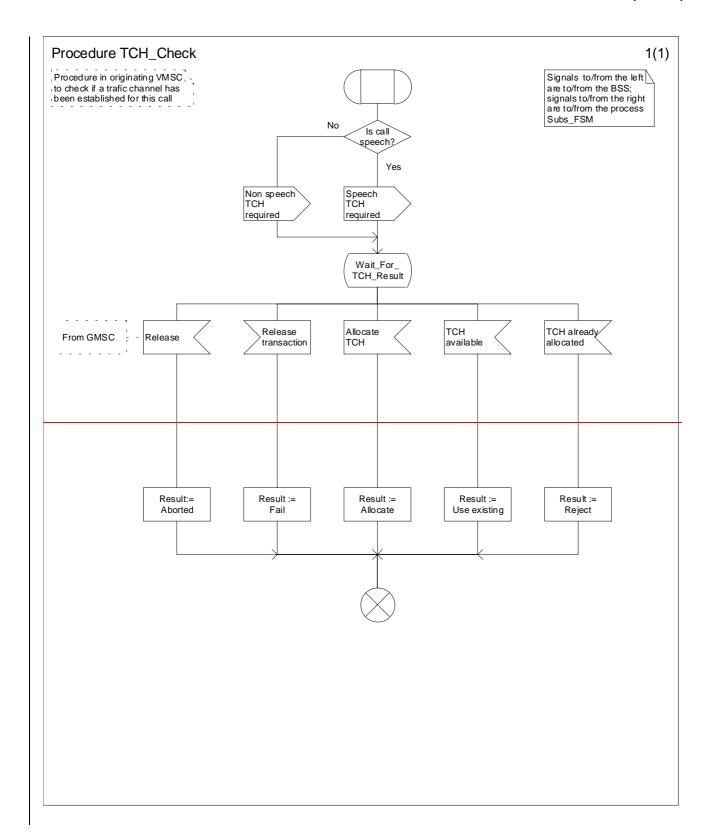


Figure 8k: Procedure OGutgoing_Call_Setup _MSC (sheet 11)



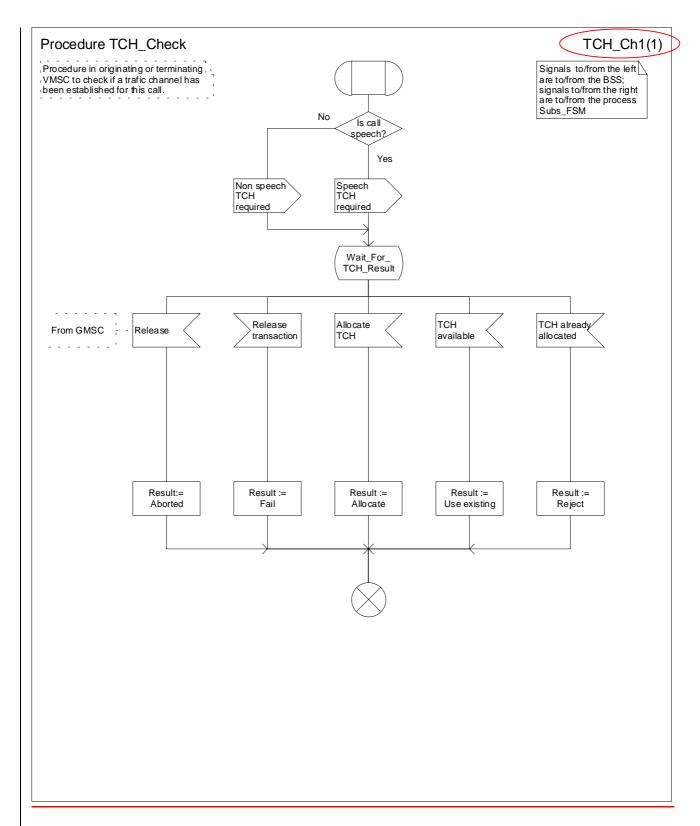


Figure 19: Procedure OCH_VLRTCH_Check

**** Next Modified Section ****

7.3 MT call

7.3.1 Functional requirements of serving MSC

7.3.1.1 Process ICH_MSC

. .

Sheet 1: the procedure CAMEL_ICH_MSC_INIT is specific to CAMEL phase 3 or later; it is specified in 3GPP TS 23.078 [12].

Sheet 1: The variable "On_Hold" is used only if the VMSC supports Call Hold.

. .

Sheet 11, sheet 12: the procedure CAMEL_MT_GMSC_DISC1 is called if the VMSC supports CAMEL phase 3 or later; it is specified in 3GPP TS 23.078 [12].

Sheet 11, sheet 12: the procedure CAMEL_MT_GMSC_ DISC2 is called if the VMSC supports CAMEL phase 3 or later; it is specified in 3GPP TS 23.078 [12]. If the VMSC does not support CAMEL phase 3 or later, processing continues from the "No" exit of the test "Result=Reconnect?".

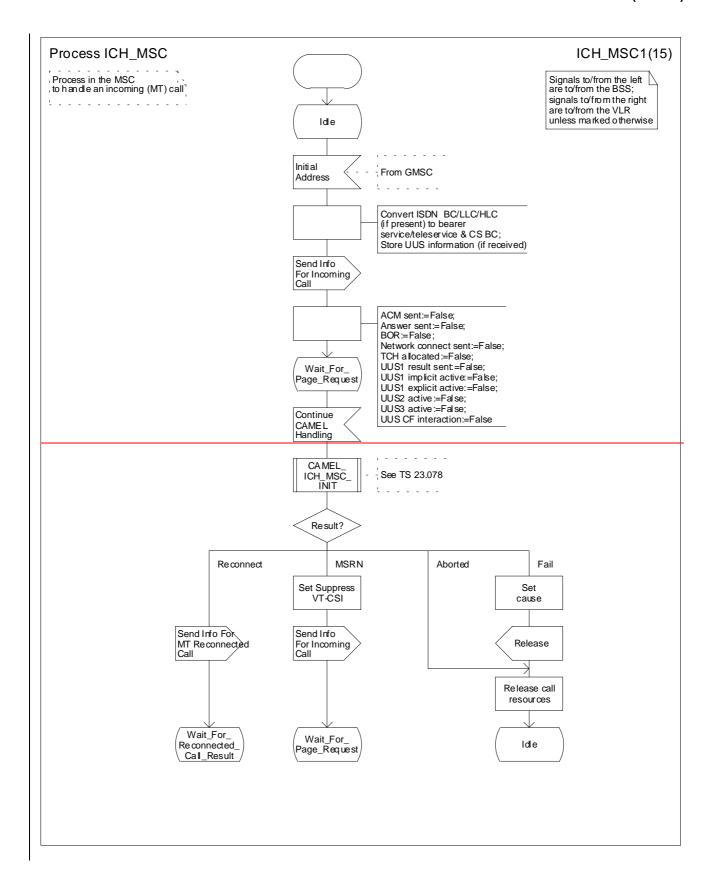
Sheet 11: the procedure UUS_MSC_Check_UUS1_UUI is specific to UUS; it is specified in 3GPP TS 23.087 [20].

Sheet 12: after the VMSC has sent an IAM to the process MT_CF_MSC, it acts as a transparent relay for messages received from the GMSC and the process MT_CF_MSC. Any message other than Address Complete, Connect, Answer or Release causes no change of state in the process ICH_MSC.

Sheet 13: The processing on this sheet is specific to CAMEL phase 3 or later. If the VMSC does not support CAMEL phase 3 or later, the input signal Int_Release Call will not be received.

Sheet 14: the procedure Process_Hold_Request is specific to Call Hold; it is specified in 3GPP TS 23.083[16].

Sheet 154: the procedure Process_Retrieve_request is specific to Call_Hold; it is specified in 3GPP TS 23.083[16].



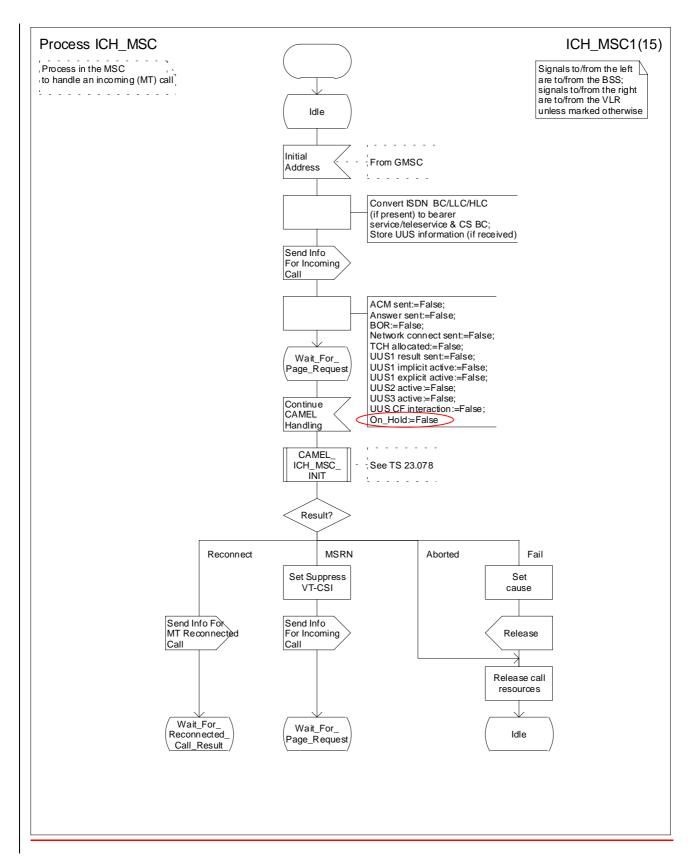
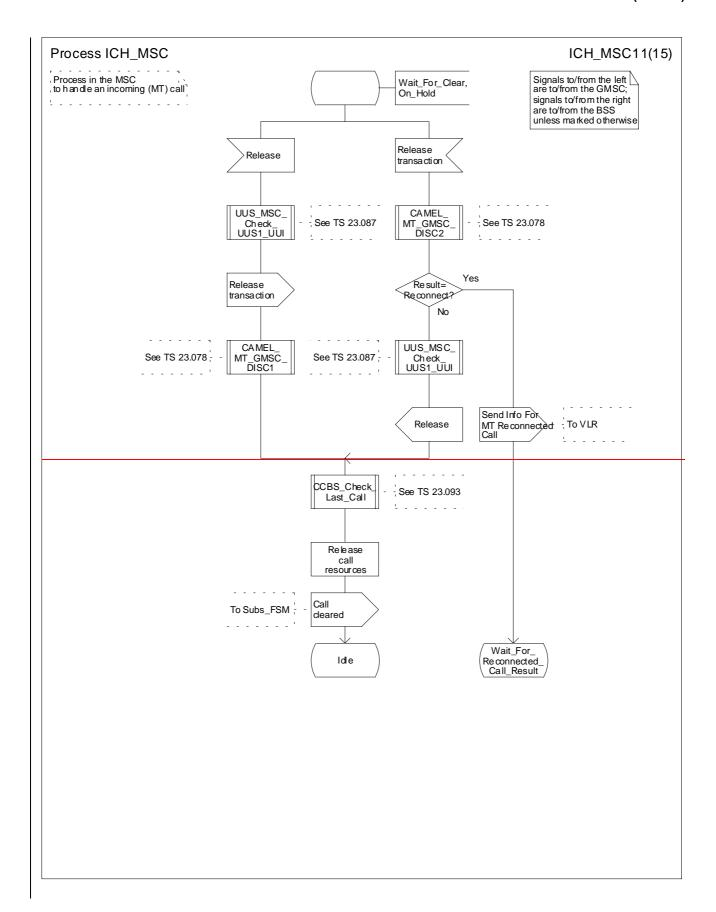


Figure 2a: Process ICH_MSC (sheet 1)



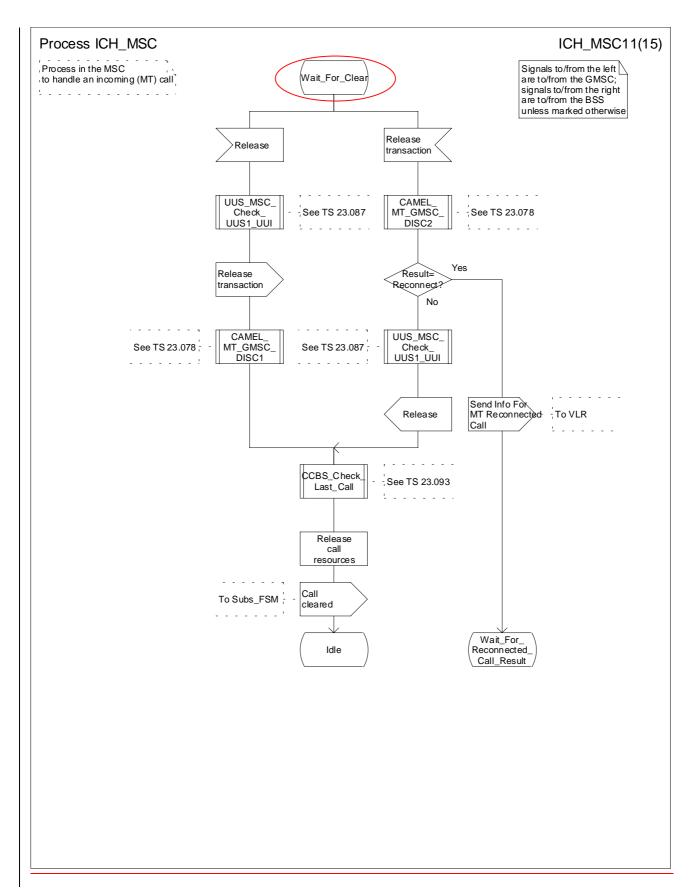
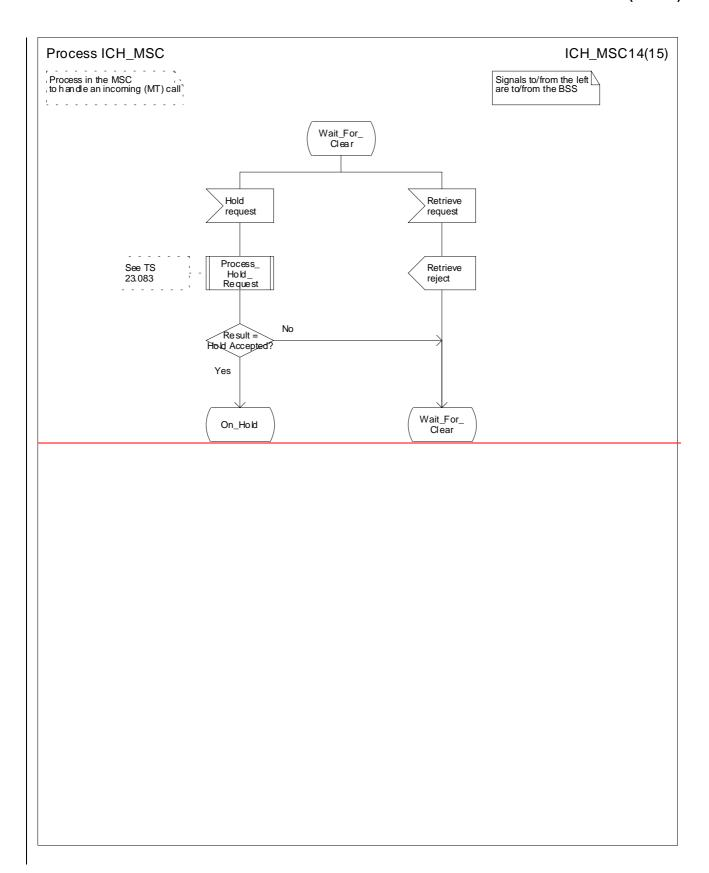


Figure 67k: Process ICH_MSC (sheet 11)



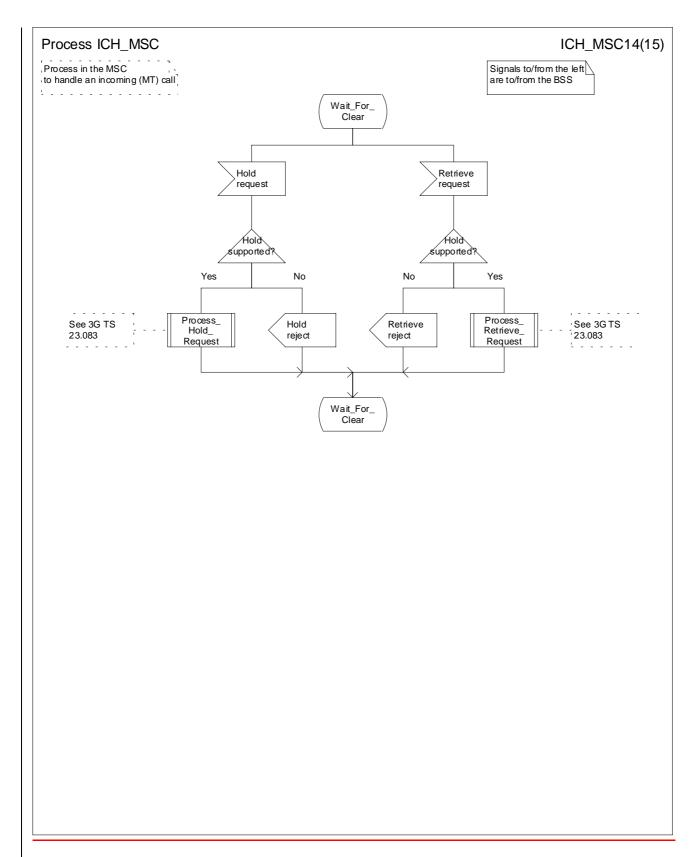
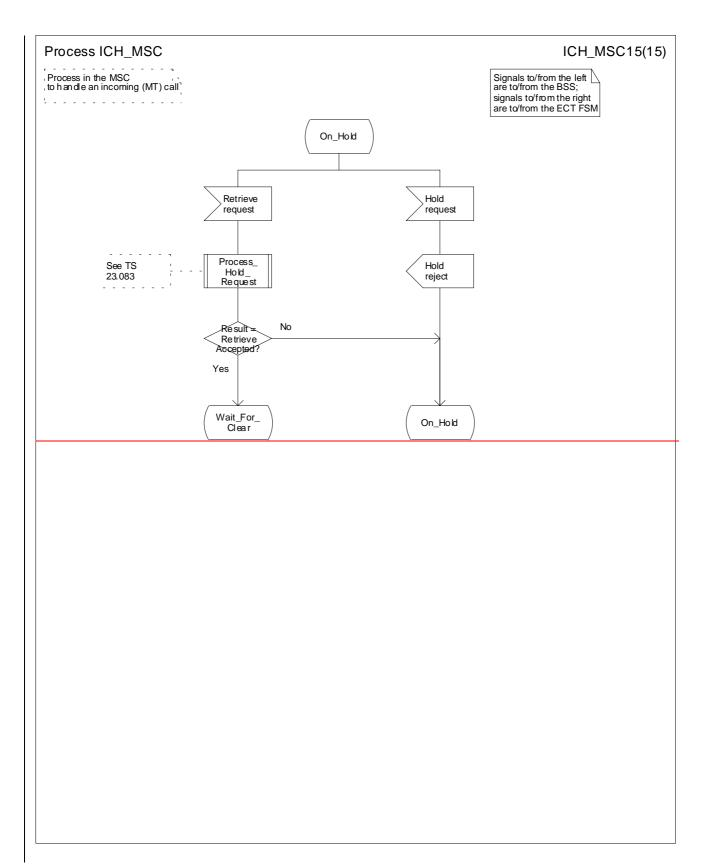


Figure 67n: Process ICH_MSC (sheet 14)



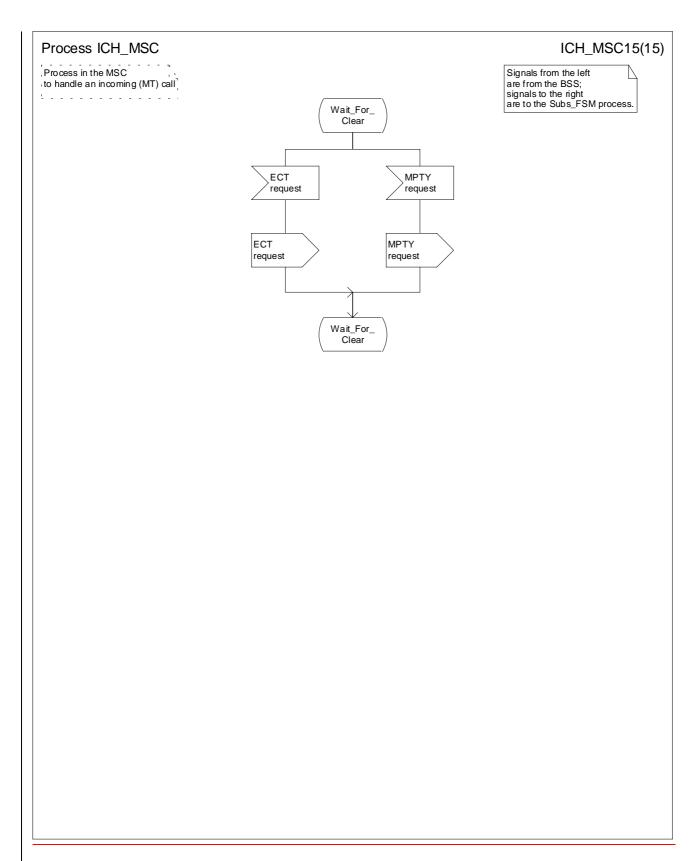
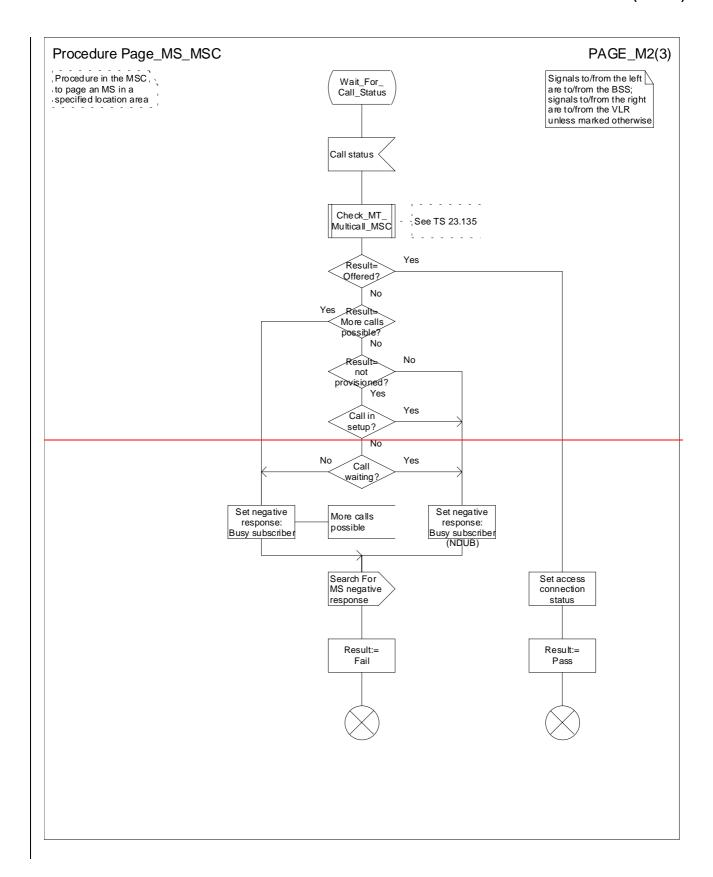


Figure 67o: Process ICH_MSC (sheet 15)



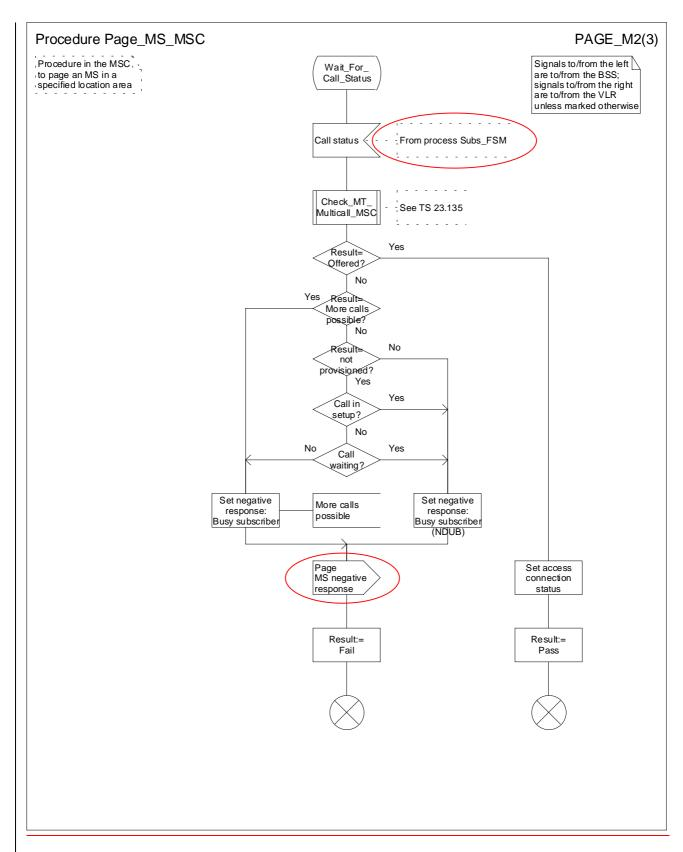
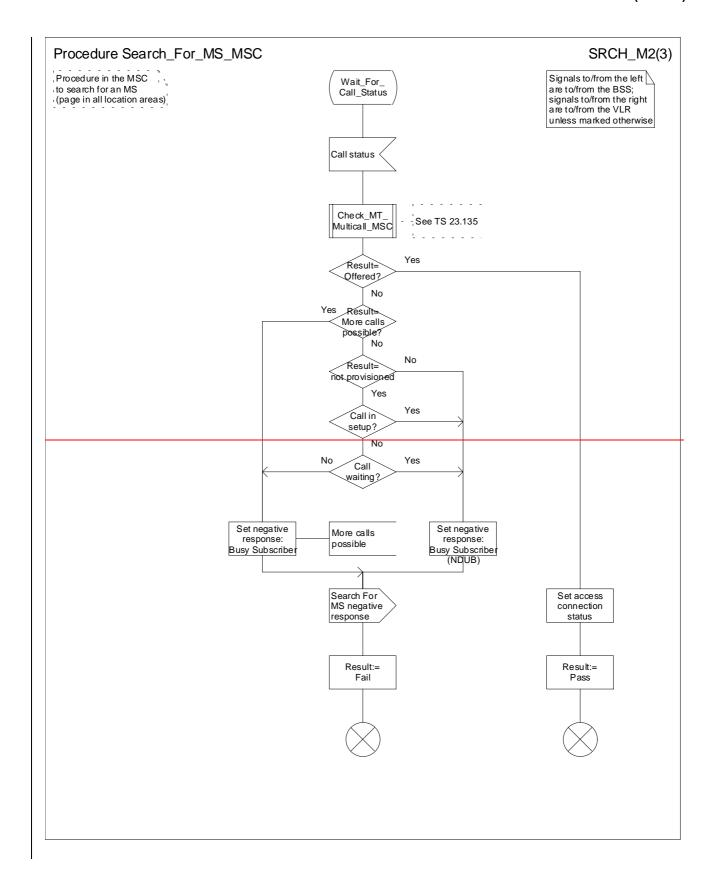


Figure 68b: Procedure Page_MS_MSC (sheet 2)



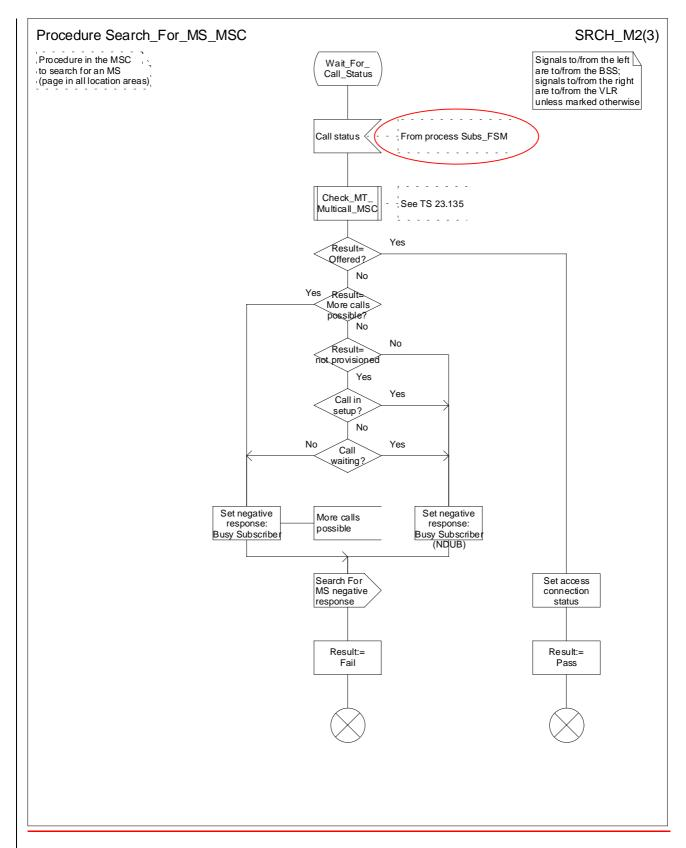


Figure 69b: Procedure Search_For_MS_MSC (sheet 2)

**** Next Modified Section ****

7.4 Subs_FSM

7.4.1 Functional requirements of serving MSC

7.4.1.1 Process Subs_FSM

One instance of the process Subs_FSM runs for each subscriber who is involved in at least one call. It monitors the state of any ongoing calls for that subscriber. The individual call control processes OCH_MSC and ICH_MSC submit supplementary service requests received from the MS to the process Subs_FSM, which then responds appropriately.

The process Subs_FSM interacts with the processes OCH_MSC and ICH_MSC as specified in subclauses 7.1.1 and 7.3.1.

Sheet 5, sheet 6, sheet 7, sheet 8, sheet 9, sheet 11, sheet 12, sheet 15: processing on this page will occur only if the VMSC supports HOLD.

Sheet 8: the procdure Handle_MPTY is specific to MPTY; it is specified in TS 23.084 [17].

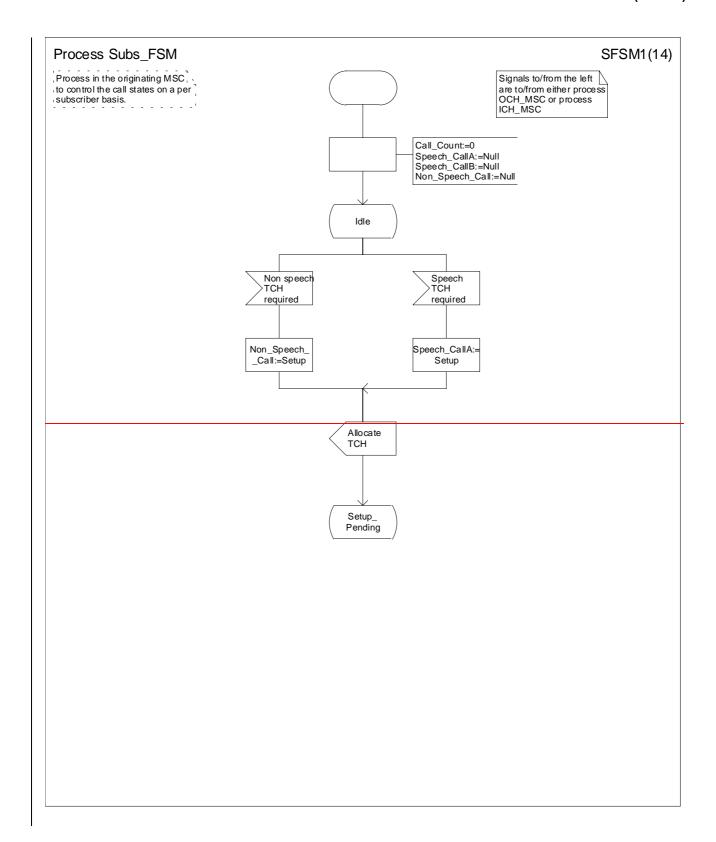
Sheet 8: the procedure Handle ECT Active is specific to ECT; it is specified in TS 23.091 [22].

Sheet 10: processing on this page will occur only if the VMSC supports Multicall.

Sheet 12: the procedure Handle_ECT_Alerting is specific to ECT; it is specified in TS 23.091 [22].

Sheet 13, sheet 14: processing on this page will occur only if the VMSC supports both HOLD and Multicall.

- 7.4.1.1.1 Macro Check_Ongoing_Calls
- 7.4.1.1.2 Update_Non_Speech_Calls_Status
- 7.4.1.1.1 Increment_Call_Counter
- 7.4.1.1.1 Decrement_Call_Counter



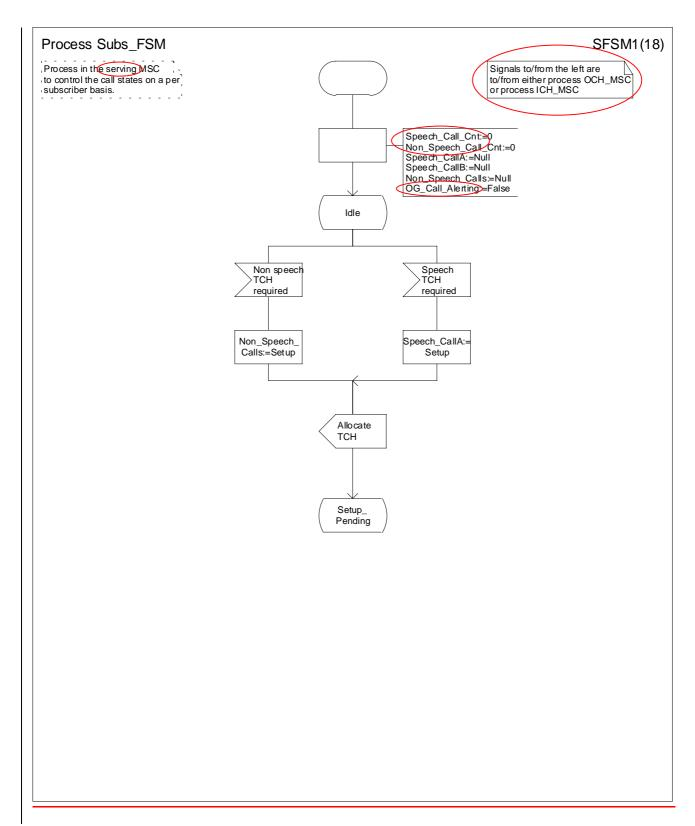
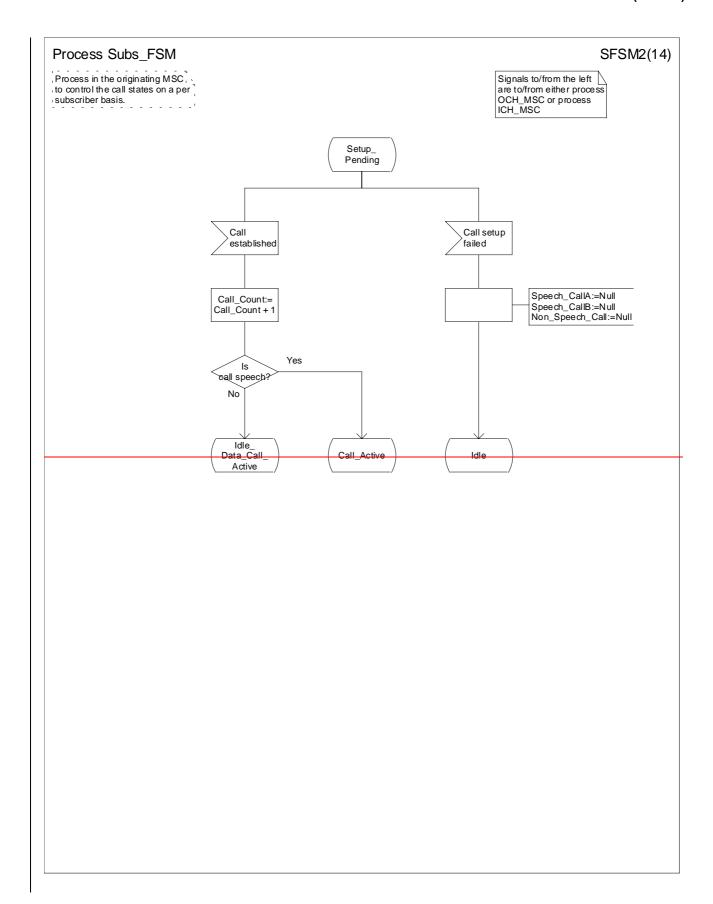


Figure 84a: Process Subs_FSM (sheet 1)



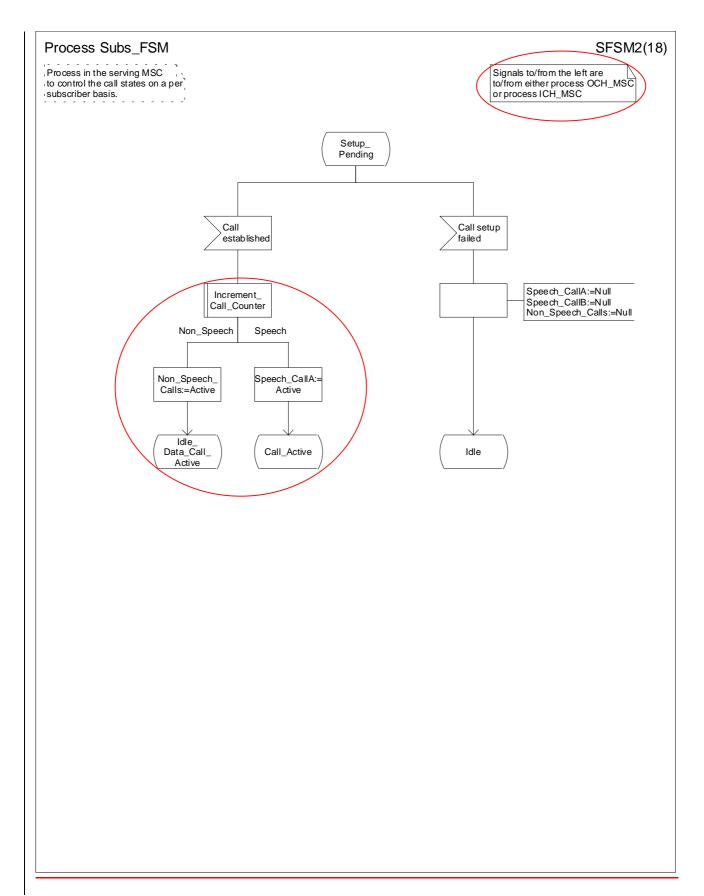
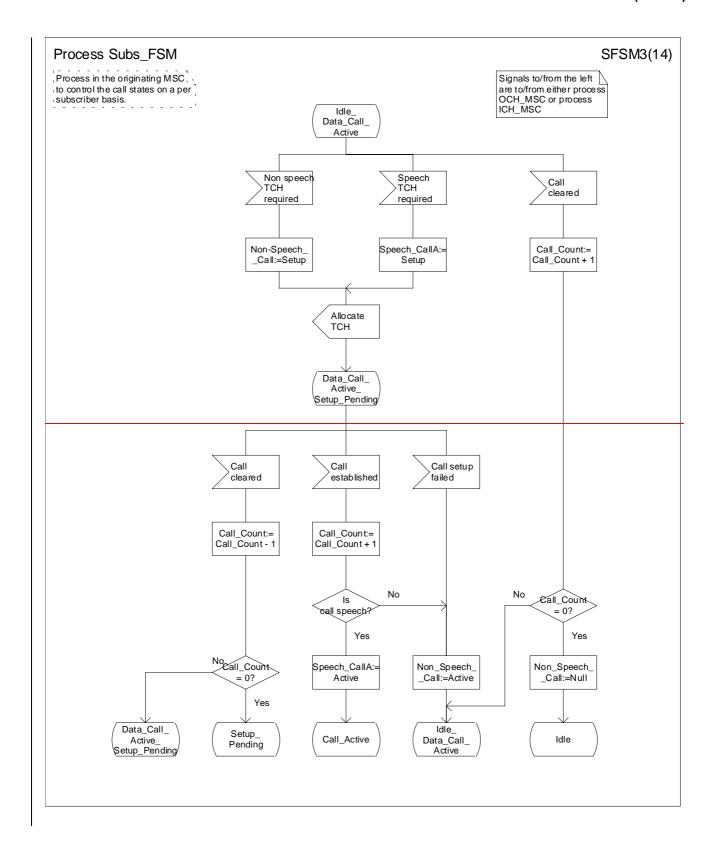


Figure 84b: Process Subs_FSM (sheet 2)



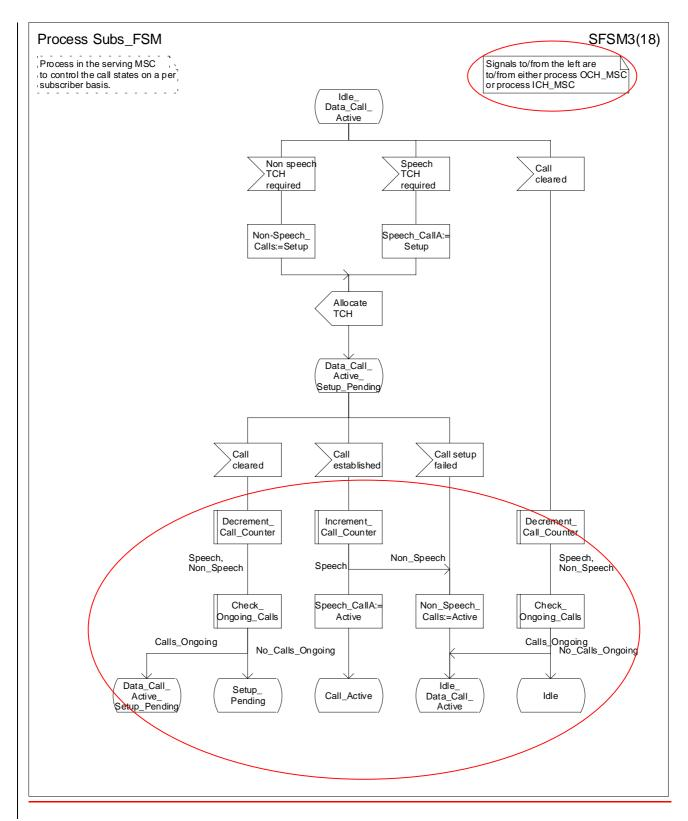
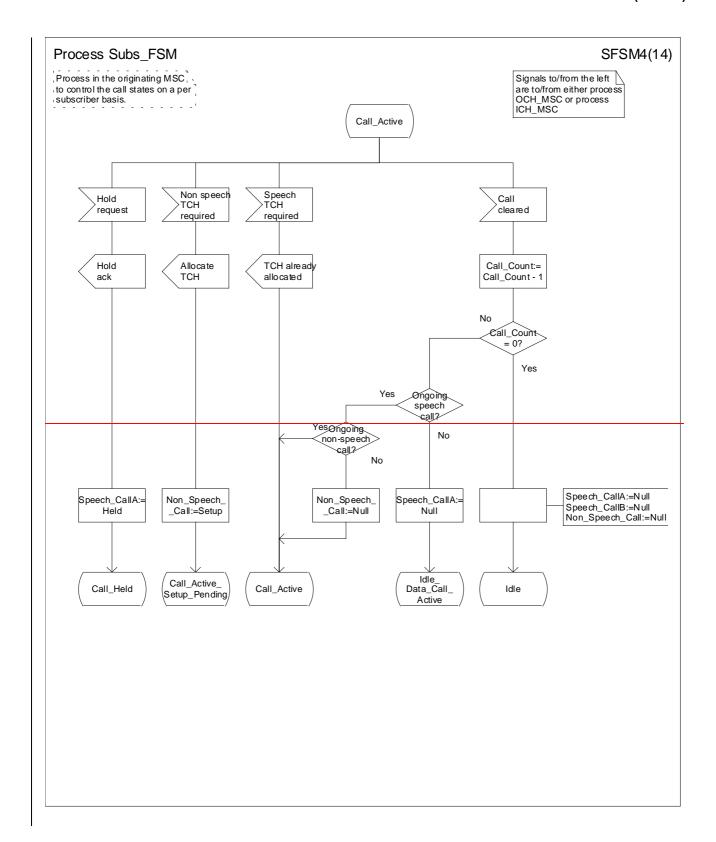


Figure 84c: Process Subs_FSM (sheet 3)



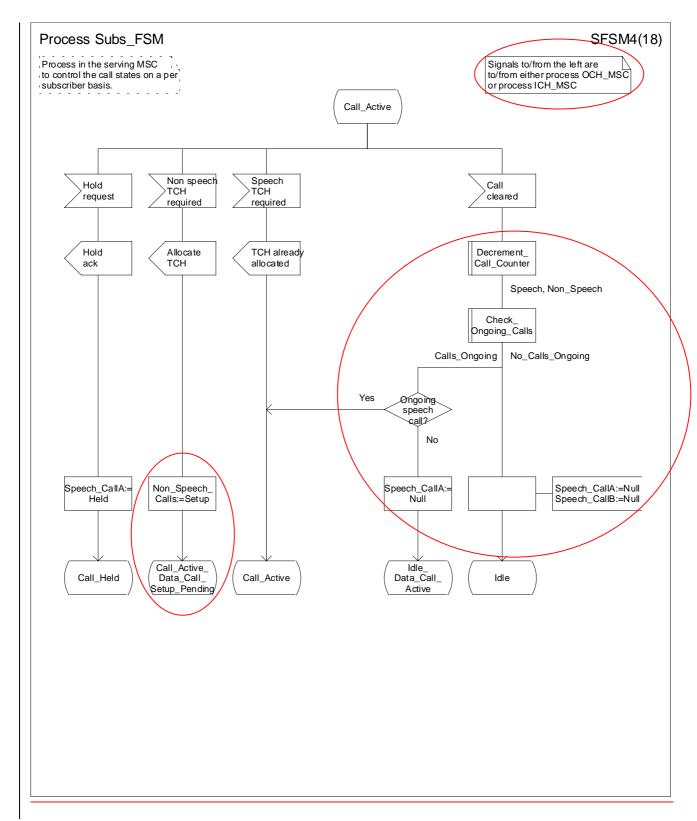
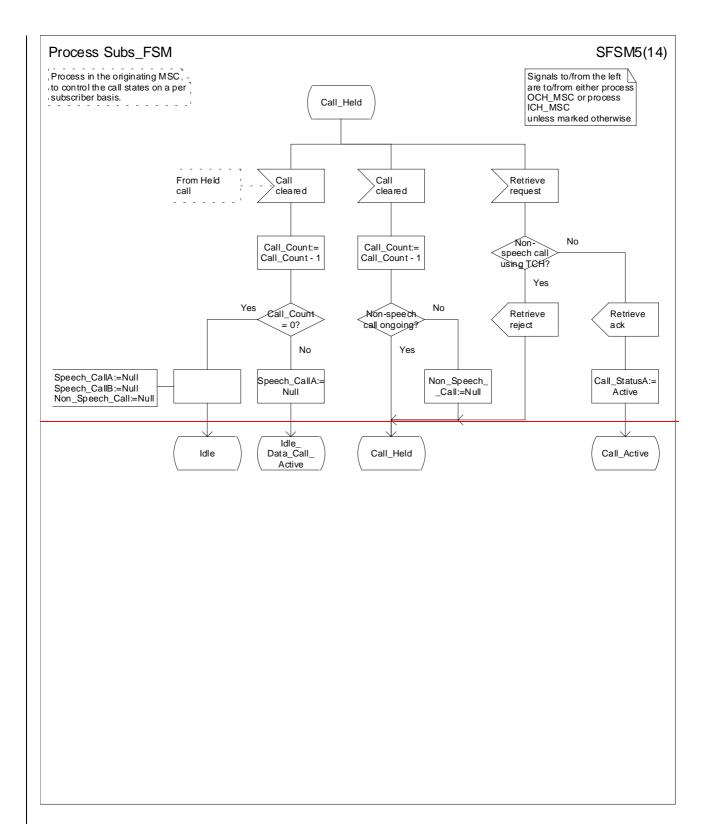


Figure 84d: Process Subs_FSM (sheet 4)



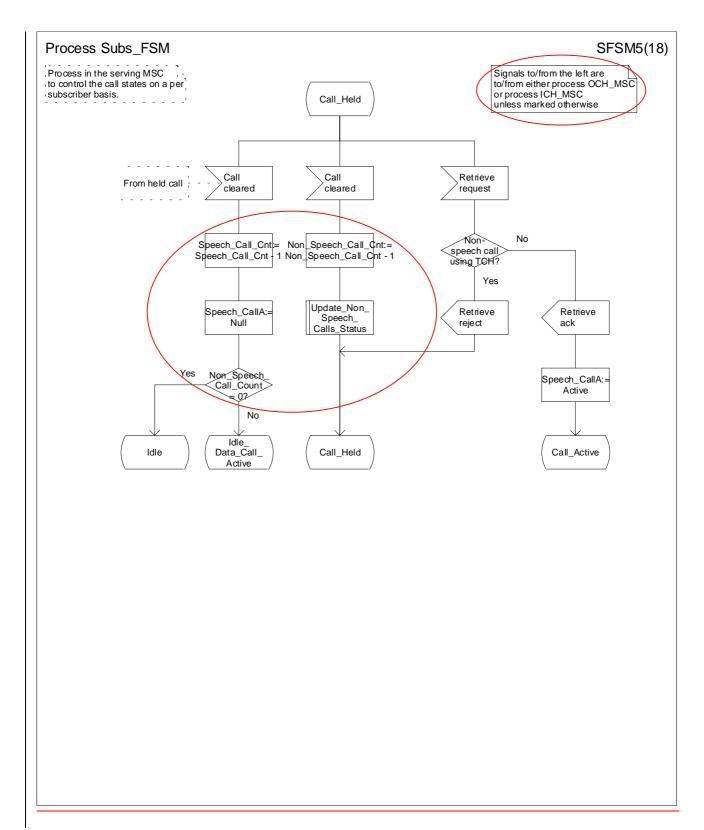
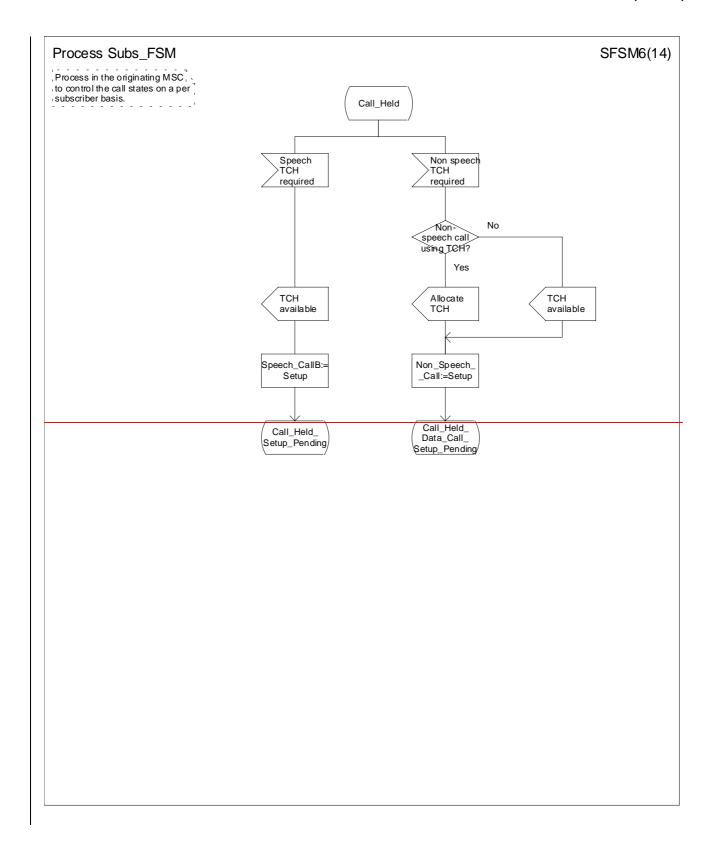


Figure 84e: Process Subs_FSM (sheet 5)



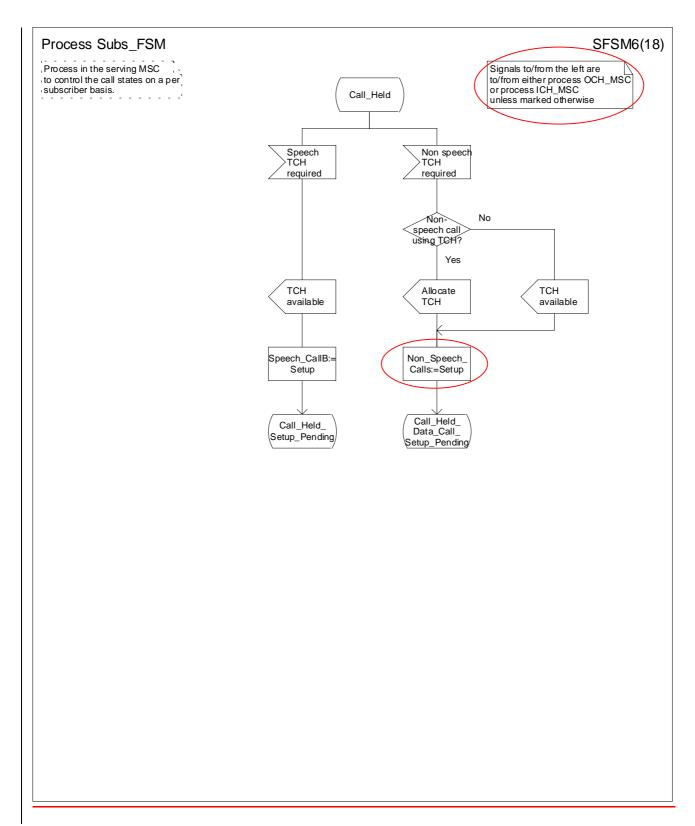



Figure 84f: Process Subs_FSM (sheet 6)



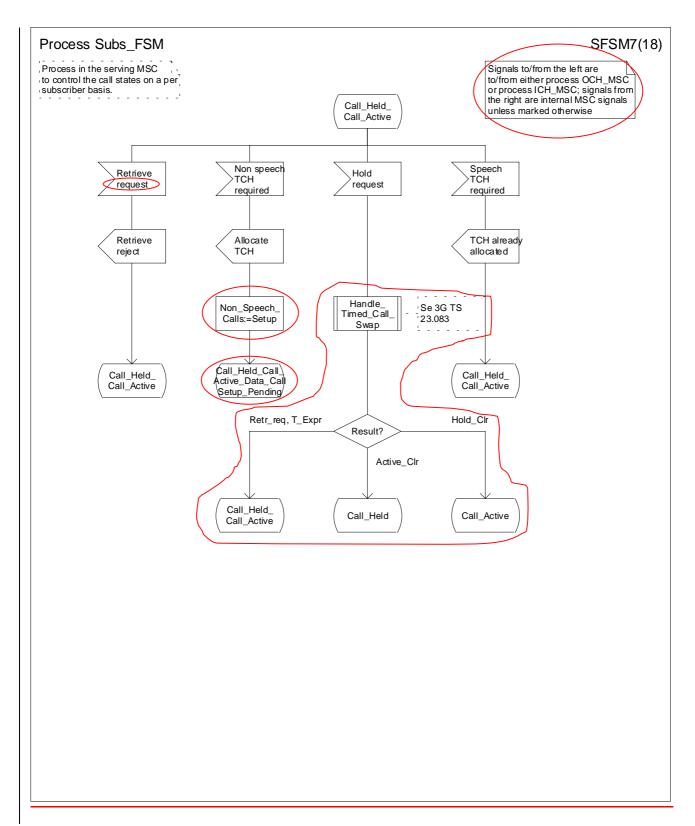


Figure 84g: Process Subs_FSM (sheet 7)

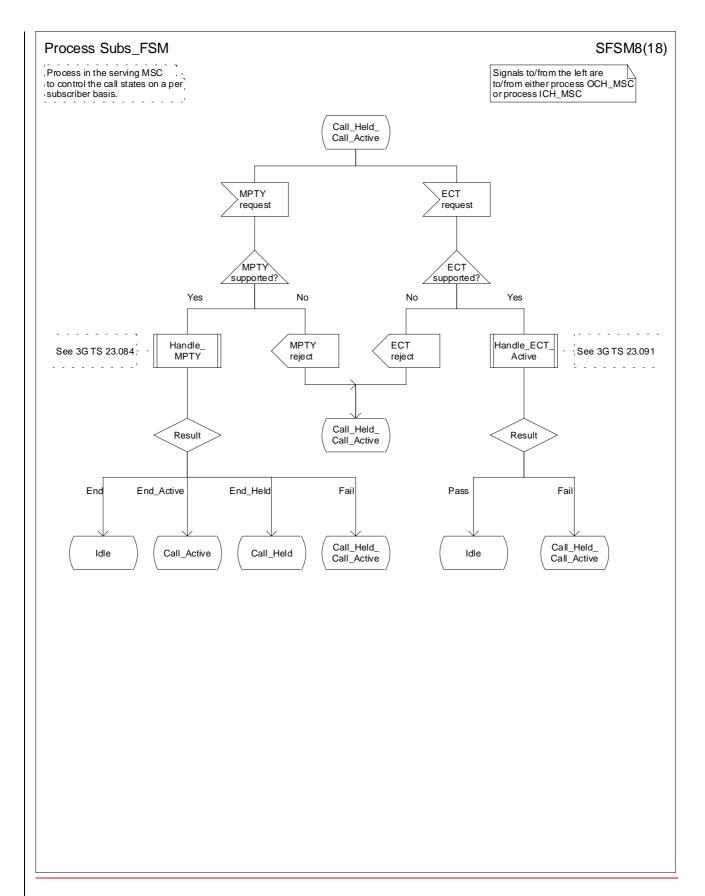
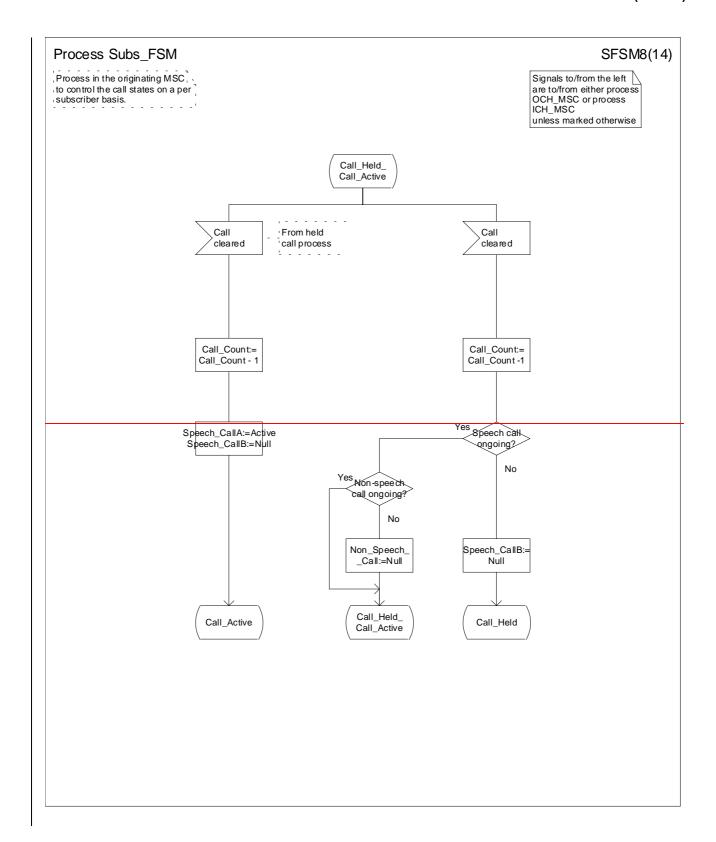


Figure 84h: Process Subs_FSM (sheet 8)



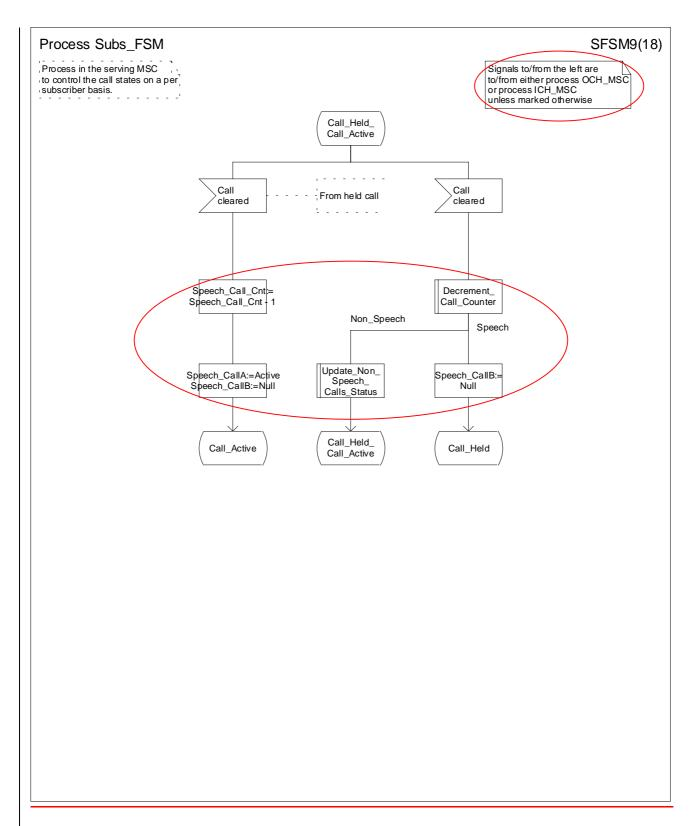
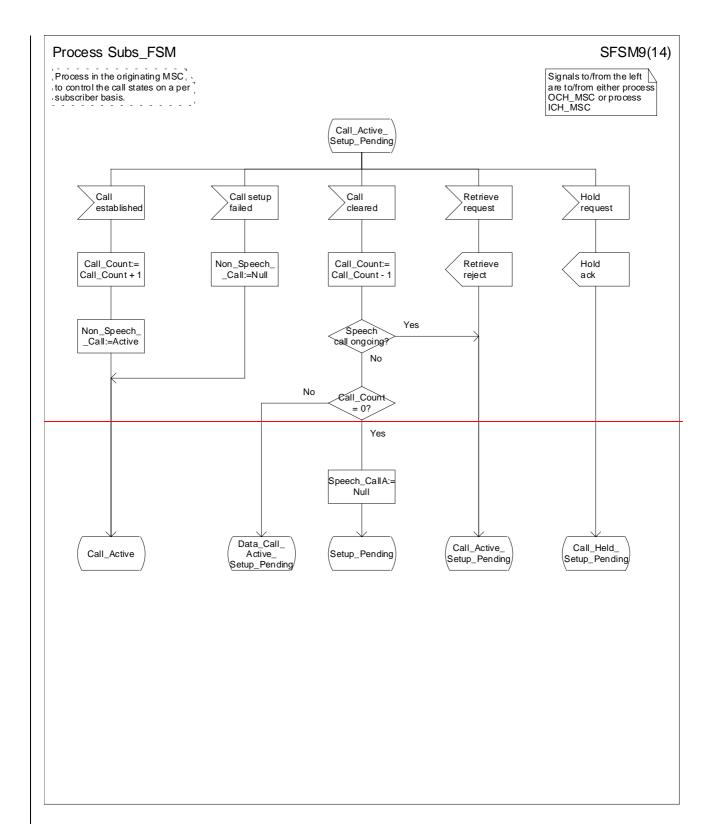


Figure 84ih: Process Subs_FSM (sheet 98)



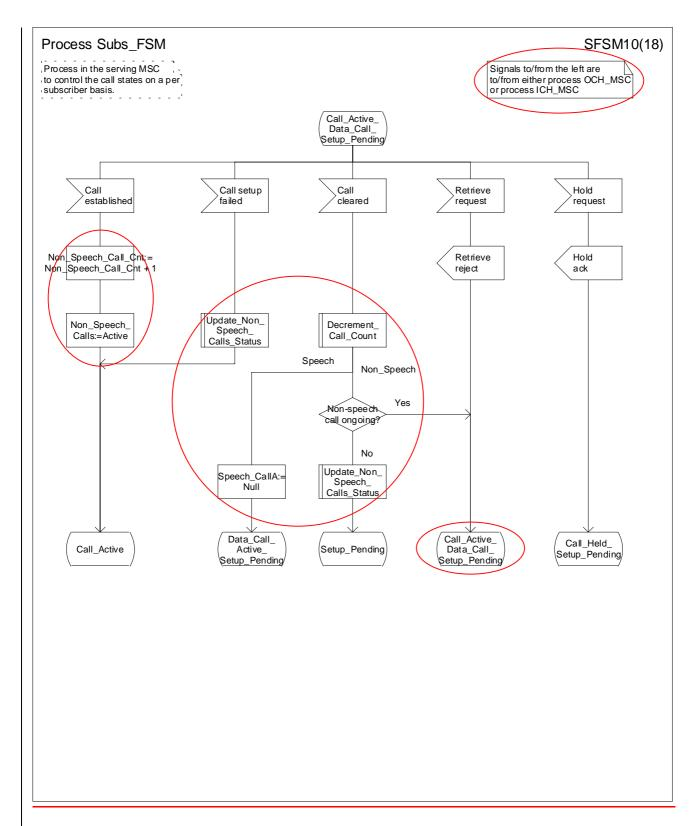
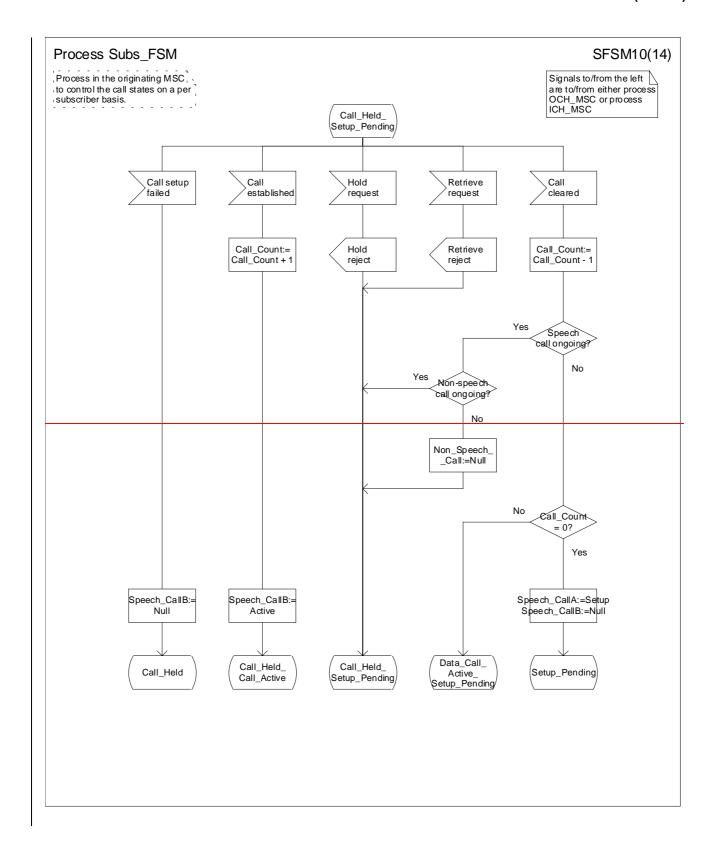


Figure 84ji: Process Subs_FSM (sheet 109)



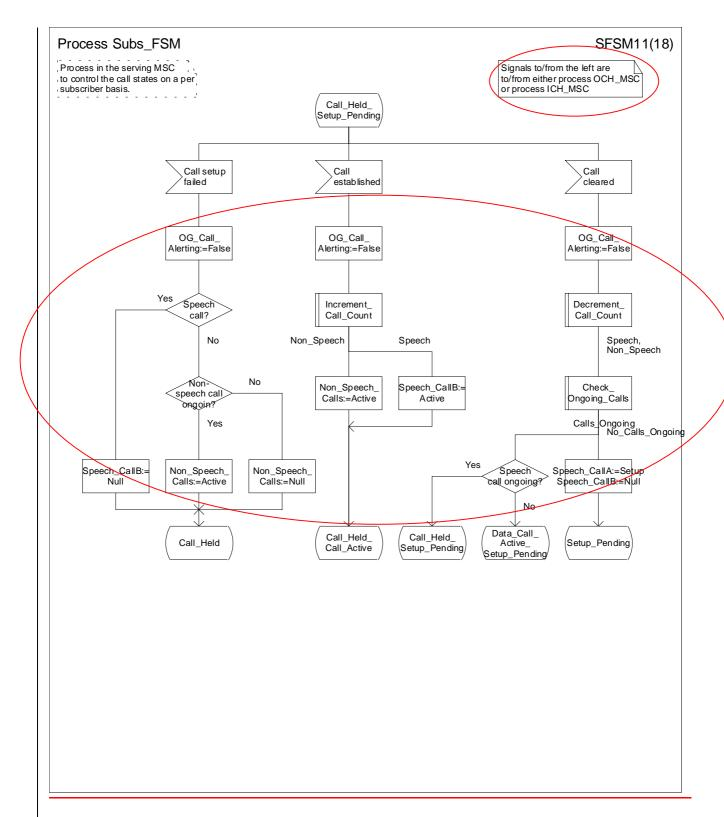


Figure 84kj: Process Subs_FSM (sheet 1140)

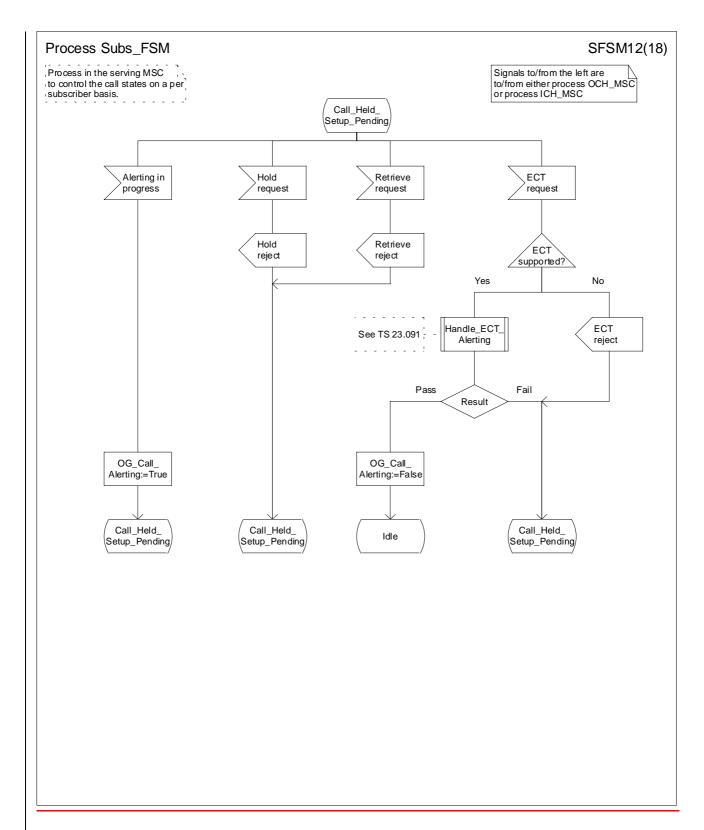



Figure 84I: Process Subs_FSM (sheet 12)



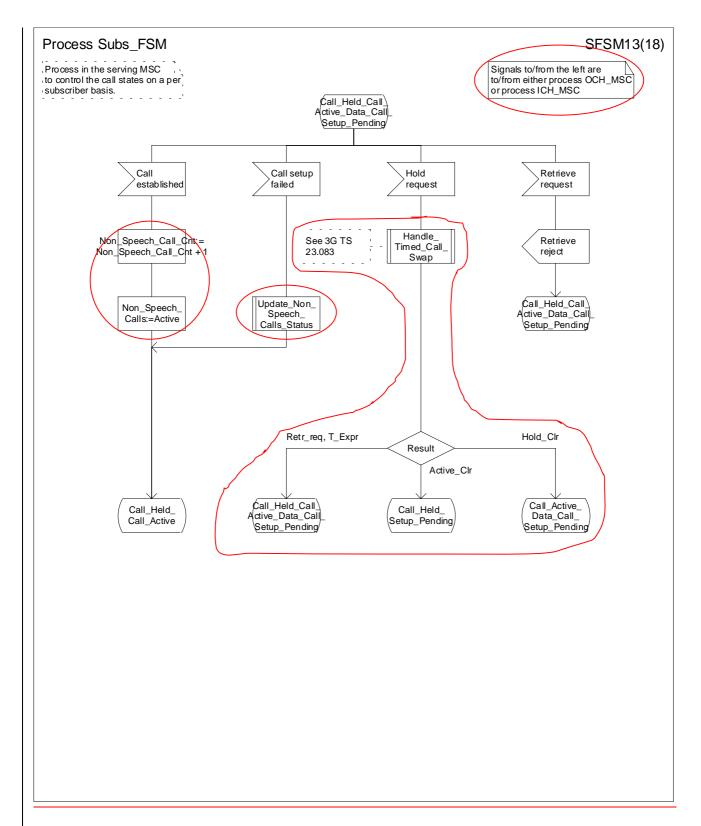
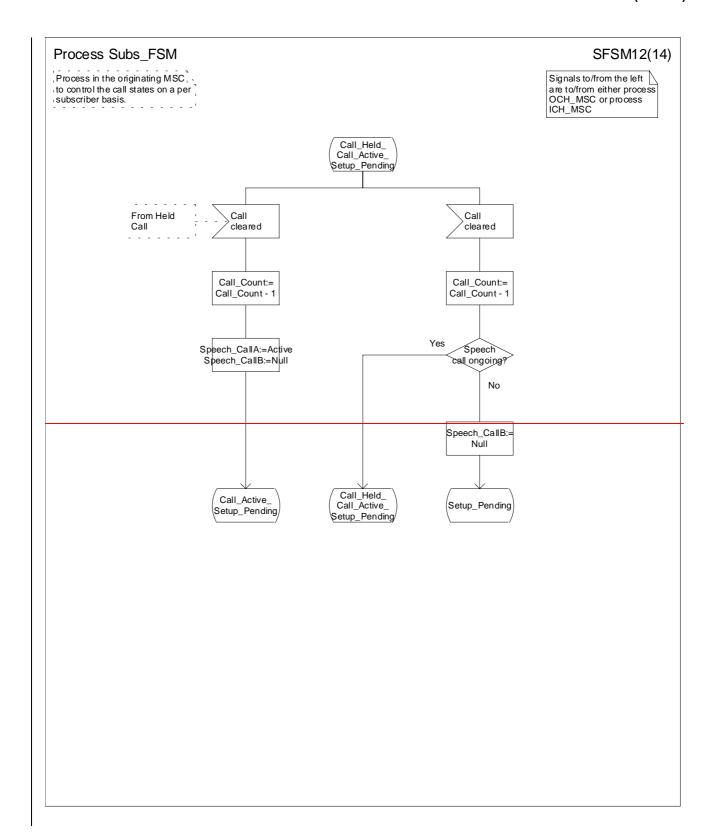


Figure 84mk: Process Subs_FSM (sheet 1311)



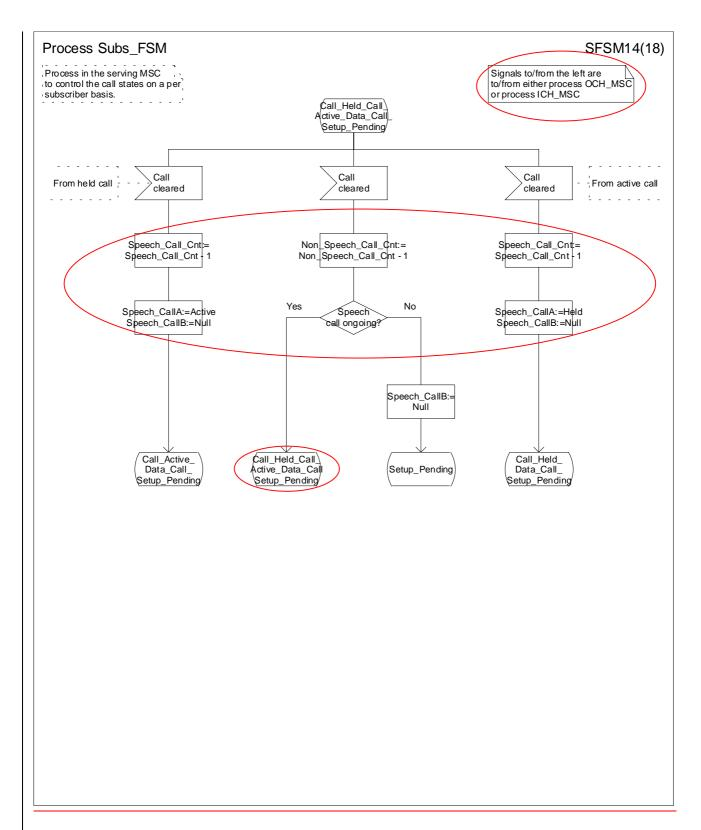
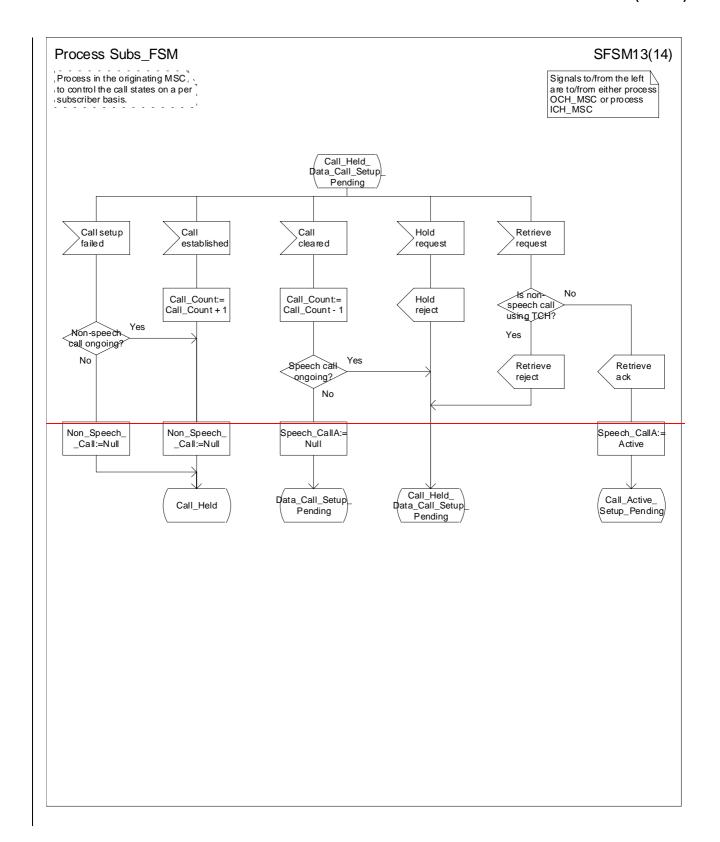


Figure 84nl: Process Subs_FSM (sheet 1412)



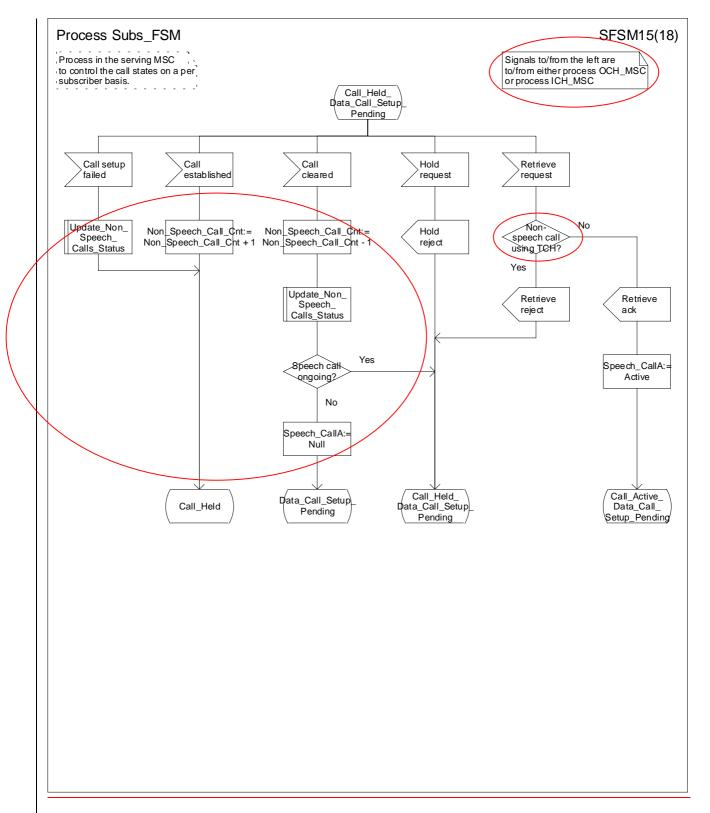
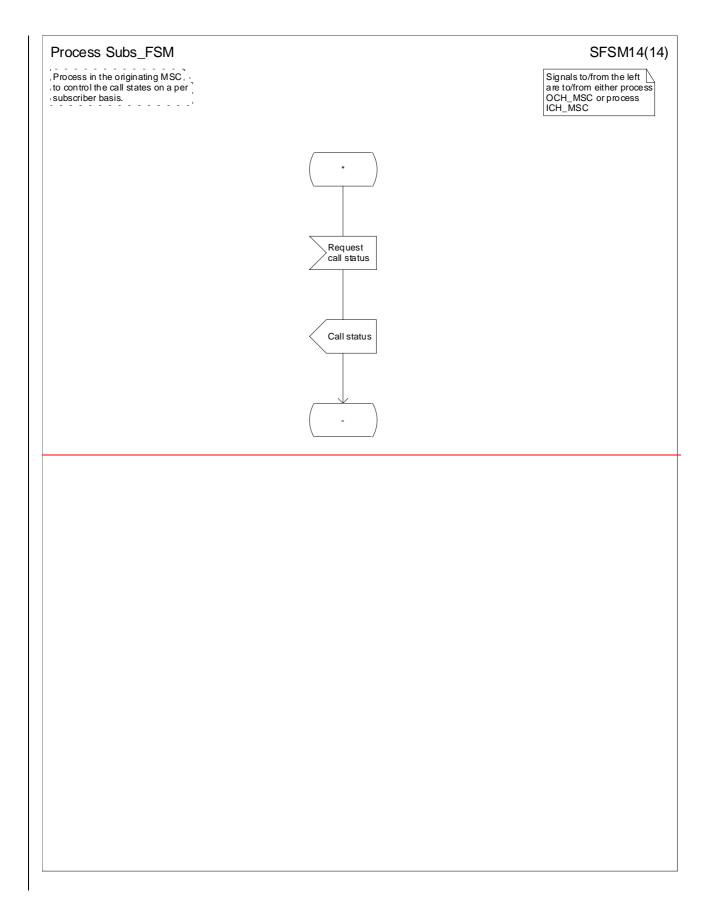


Figure 84om: Process Subs_FSM (sheet 1513)



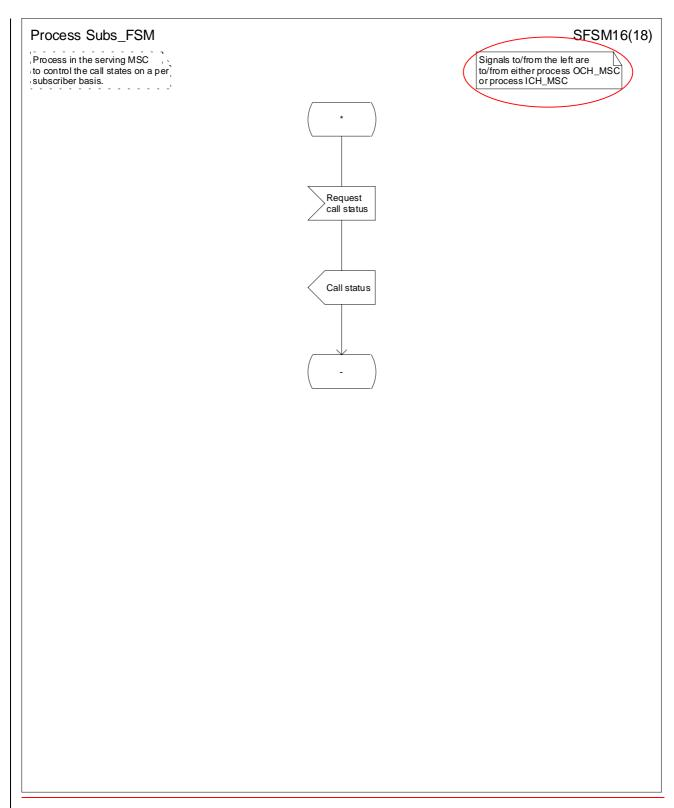


Figure 84pn: Process Subs_FSM (sheet 1614)

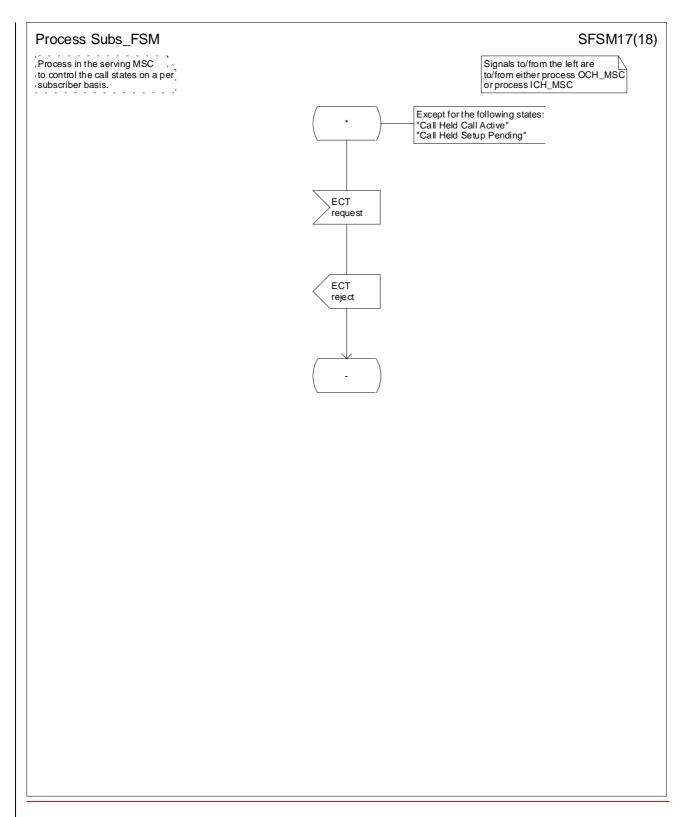


Figure 84q: Process Subs_FSM (sheet 17)

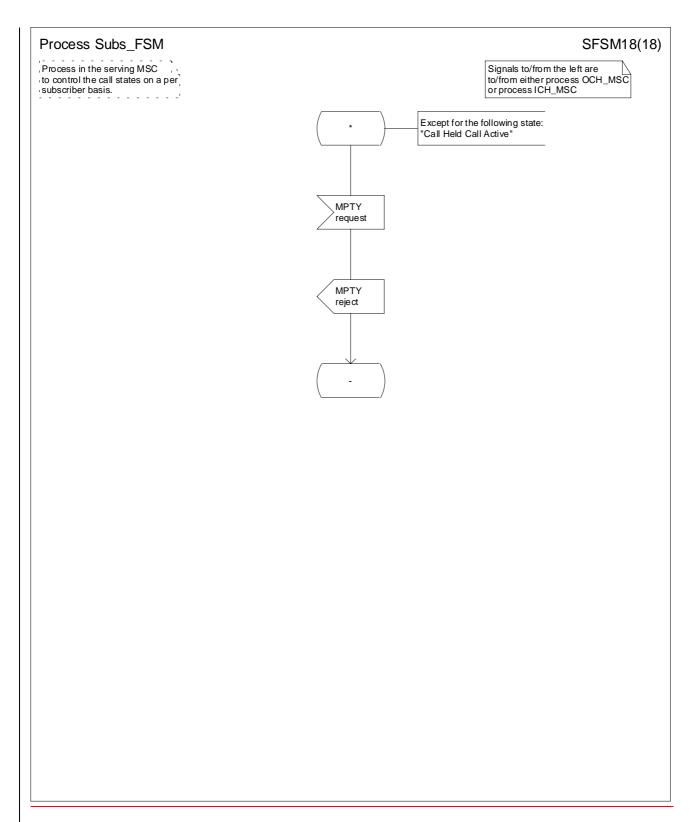


Figure 84r: Process Subs_FSM (sheet 18)

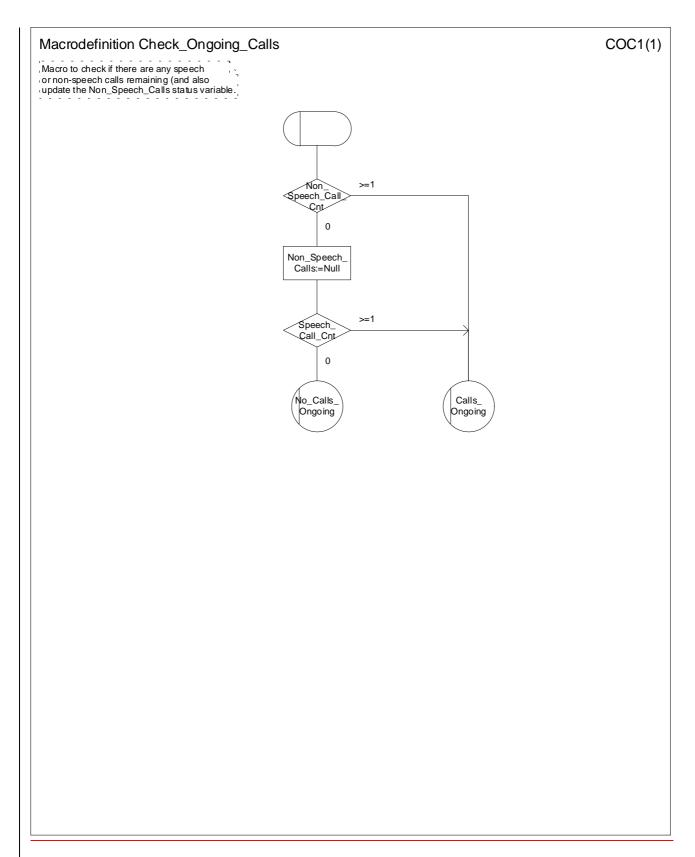


Figure 85: Macro Check_Ongoing_Calls

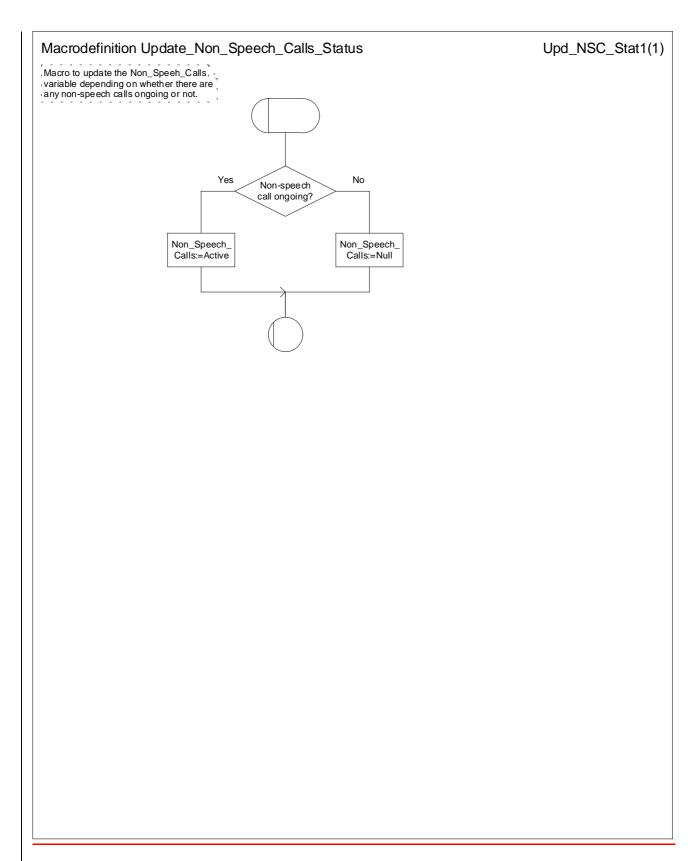


Figure 86: Macro Update_Non_Speech_Calls_Status

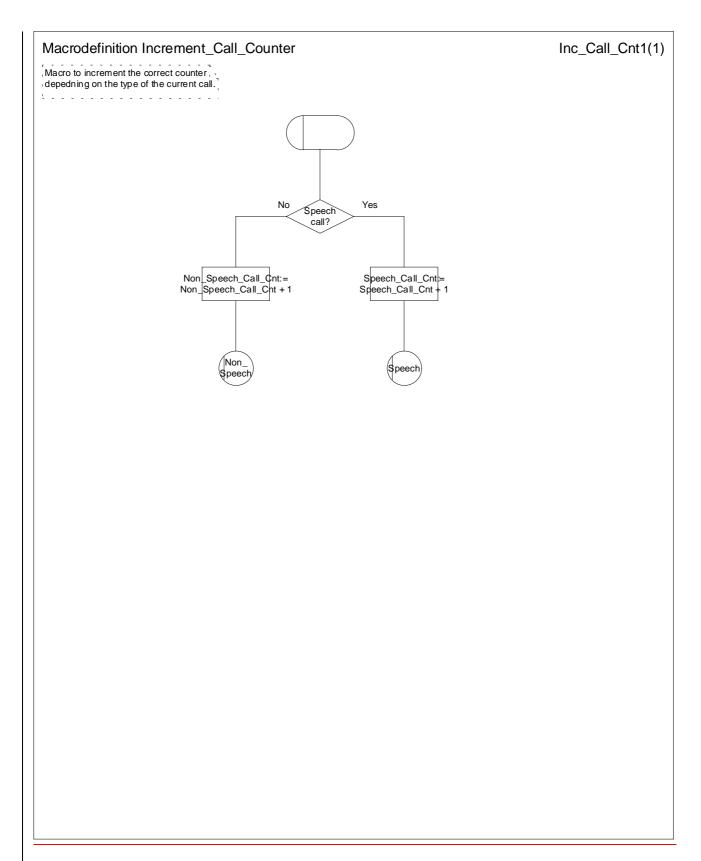


Figure 87: Macro Increment_Call_Counter

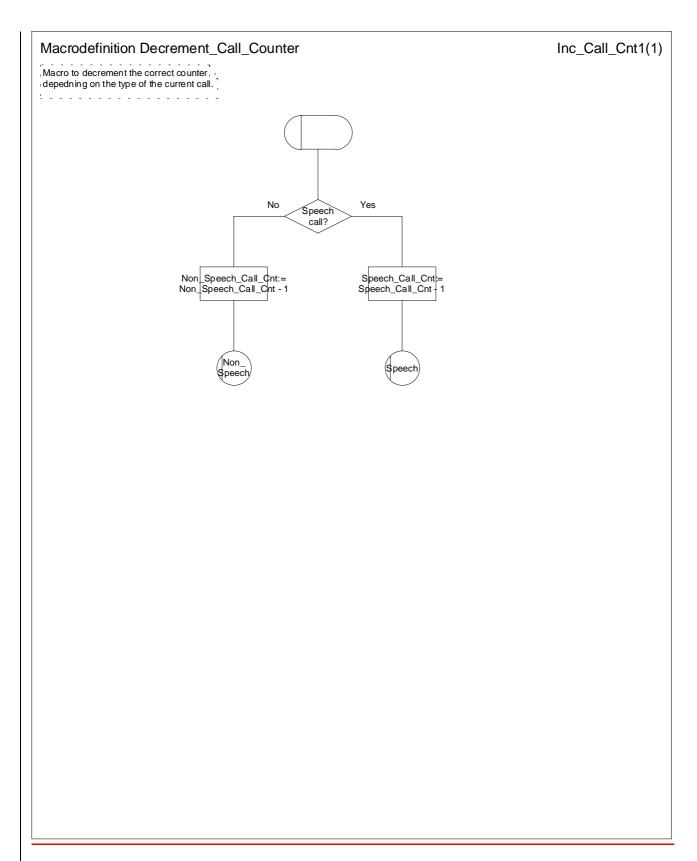


Figure 88: Macro Decrement_Call_Counter

3GPP TSG-CN4 Meeting #07 Sophia Antipolis, France, 26/2-2/3/01

CHANGE REQUEST		
*	23.018 CR 067 ** rev - **	Current version: 4.1.0 **
For <u>HELP</u> on using this form, see bottom of this page or look at the pop-up text over the # symbols.		
Proposed change affects: # (U)SIM ME/UE Radio Access Network Core Network X		
Title: Ж	Removal of CW descriptions	
Source: #	CN4	
Work item code: ₩	TEI	<i>Date:</i>
Category: #	С	Release: # REL-4
	Use one of the following categories: F (essential correction) A (corresponds to a correction in an earlier release) B (Addition of feature), C (Functional modification of feature) D (Editorial modification) Detailed explanations of the above categories can be found in 3GPP TR 21.900.	Use <u>one</u> of the following releases: 2 (GSM Phase 2) R96 (Release 1996) R97 (Release 1997) R98 (Release 1998) R99 (Release 1999) REL-4 (Release 4) REL-5 (Release 5)
Reason for change	The handling of Call Waiting should be specification Service TS (3G TS 23.083).	ied in the relevant Supplementary
Summary of chang	e: # Removal of the procedure Process_Call_Wait	ting_MSC from this TS.
Consequences if not approved:	*	
Clauses affected:	*	
Other specs affected:	# X Other core specifications # Linked to Test specifications O&M Specifications	23.083 (CR 007)
Other comments:	x	

7.3 MT call

7.3.1 Functional requirements of serving MSC

7.3.1.1 Process ICH MSC

. .

specified in 3GPP TS 23.078 [12]. If the VMSC does not support CAMEL phase 3 or later, processing continues from the "No" exit of the test "Result=Reconnect?".

Sheet 3: the task "Store CW treatment indicator for this call if received in SII2" is executed only if the VMSC supports CAMEL phase 3 or later.

Sheet 3: If the VMSC does not support CAMEL phase 3 or later, the procedure Complete_Call_In_MSC and the procedure Process_Call_Waiting_MSC will not return a "Reconnect" result.

Sheet 3: the processing in the branch starting with the input signal "Process Call Waiting" is specific to Call Wait. If the VMSC does not support CW this signal will not be received from the VLR.

Sheet 3: the procedure Process_Call_Waiting is specific to Call Waiting; it is specified in 3GPP TS 23.083 [16].

Sheet 3, sheet 8, the procedure CD_Reject is specific to Call Deflection; it is specified in 3GPP TS 23.072 [11].

Sheet 3, sheet 8: the procedure CCBS_Set_Diagnostic_For_Release is specific to CCBS; it is specified in 3GPP TS 23.093 [22].

Sheet 3, sheet 4, sheet 10, sheet 11: the procedure CCBS_Check_Last_Call is specific to CCBS; it is specified in 3GPP TS 23.093 [22].

Sheet 3, sheet 11, sheet 13: signals are sent to and received from the process Subs_FSM; it is specified in subclause 7.4.

Sheet 4: the procedure UUS_ICH_Check_Support is specific to UUS; it is specified in 3GPP TS 23.087 [20].

. . .

7.3.1.5 Procedure Process_Call_Waiting_MSC

Sheet 1: the procedure Set CLIP Info MSC is specific to CLIP.

Sheet 1: the VMSC and the MS may negotiate the bearer capability to be used for the call by the exchange of information in the Set-up and Call Confirmed messages.

Sheet 1: the Call Confirmed message indicates "busy" for the successful case.

Sheet 1: the procedure Establish_Terminating_TCH_Multicall1 is specific to Multicall; it is specified in 3GPP TS 23.135 [24]. If the VMSC does not support Multicall, processing continues from the "Yes" exit of the test "Result=Pass?".

Sheet 1: the procedure UUS_ICH_UUS1_Implicit_Active is specific to UUS; it is specified in 3GPP TS 23.087 [20].

Sheet 1: the procedure CCBS_Report_Not_Idle is specific to CCBS; it is specified in 3GPP TS 23.093 [22].

Sheet 2, sheet 3, sheet 5: the procedure UUS_ICH_Check_Support is specific to UUS; it is specified in 3GPP TS 23.087 [20]. If the VMSC does not support UUS, processing continues from the "Yes" exit of the test "Result=Pass?" where the test follows the procedure call.

Sheet 2: the procedure CCBS_ICH_MSC_Report_Success is specific to CCBS; it is specified in 3GPP TS 23.093 [22].

Sheet 2: the task "UTU2Cnt:=0" is executed only if the VMSC supports UUS.

Sheet 2: the procedure CAMEL_Start_TNRy is called if the VMSC supports CAMEL phase 3 or later; it is specified in 3GPP TS 23.078 [12].

Sheet 2: the procedure Send_ACM_If_Required is specified in subclause 7.2.1.3.

Sheet 2, sheet 8: the processing in the branch starting with the input "CD Request" is specific to Call Deflection; if the VMSC does not support Call Deflection the input is discarded.

Sheet 2, sheet 8: the procedure Handling_CD_MSC is specific to Call Deflection; it is specified in 3GPP TS 23.072 [11].

Sheet 2, sheet 3, sheet 6, sheet 7: the procedure CAMEL_MT_GMSC_DISC4 is called if the VMSC supports CAMEL phase 3 or later; it is specified in 3GPP TS 23.078 [12]. If the VMSC does not support CAMEL phase 3 or later, processing continues from the "No" exit of the test "Result=Reconnect?".

Sheet 2, sheet 3, sheet 4, sheet 8: the procedure CCBS_ICH_MSC_Report_Failure is specific to CCBS; it is specified in 3GPP TS 23.093 [22].

Sheet 3, sheet 7: the Release transaction (reject) message covers all unsuccessful cases not otherwise indicated.

Sheet 4, sheet 7: the procedure UUS_MSC_Check_UUS1_UUI is specific to UUS; it is specified in 3GPP TS 23.087 [20].

Sheet 4, sheet 8: the procedure CAMEL_MT_GMSC_DISC6 is called if the VMSC supports CAMEL phase 3 or later; it is specified in 3GPP TS 23.078 [12].

Sheet 5: the procedure CAMEL_Stop_TNRy is called if the VMSC supports CAMEL phase 3 or later; it is specified in 3GPP TS 23.078 [12].

Sheet 5: the procedure Establish_Terminating_TCH_Multicall is specific to Multicall; it is specified in 3GPP TS 23.135 [34].

Sheet 6: the procedure Handle_AoC_MT_MSC is specific to AoC. If the VMSC does not support AoC, processing continues from the "Yes" exit of the test "Result=Pass?".

Sheet 6: the procedure CAMEL_MT_GMSC_ANSWER is called if the VMSC supports CAMEL phase 3 or later; it is specified in 3GPP TS 23.078 [12]. If the VMSC does not support CAMEL phase 3 or later, processing continues from the "Yes" exit of the test "Result=Pass?" on sheet 6.

Sheet 6: the procedure Set_COL_Presentation_Indicator_MSC is specific to COLP.

Sheet 6: the procedure Send_Answer_If_Required is specified in subclause 7.2.1.4.

Sheet 7: the input signal "CAMEL TNRy expired" will be received only if the VMSC supports CAMEL phase 3 or later.

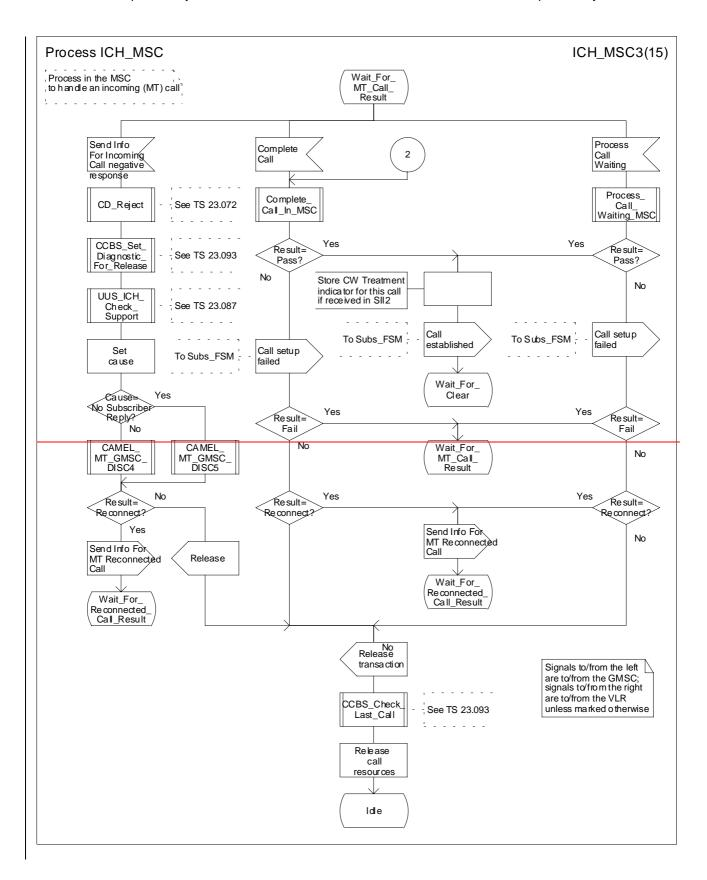
Sheet 7: the procedure CAMEL_MT_GMSC_DISC5 is called if the VMSC supports CAMEL phase 3 or later; it is specified in 3GPP TS 23.078 [12]. If the VMSC does not support CAMEL phase 3 or later, processing continues from the "No" exit of the test "Result=Reconnect?".

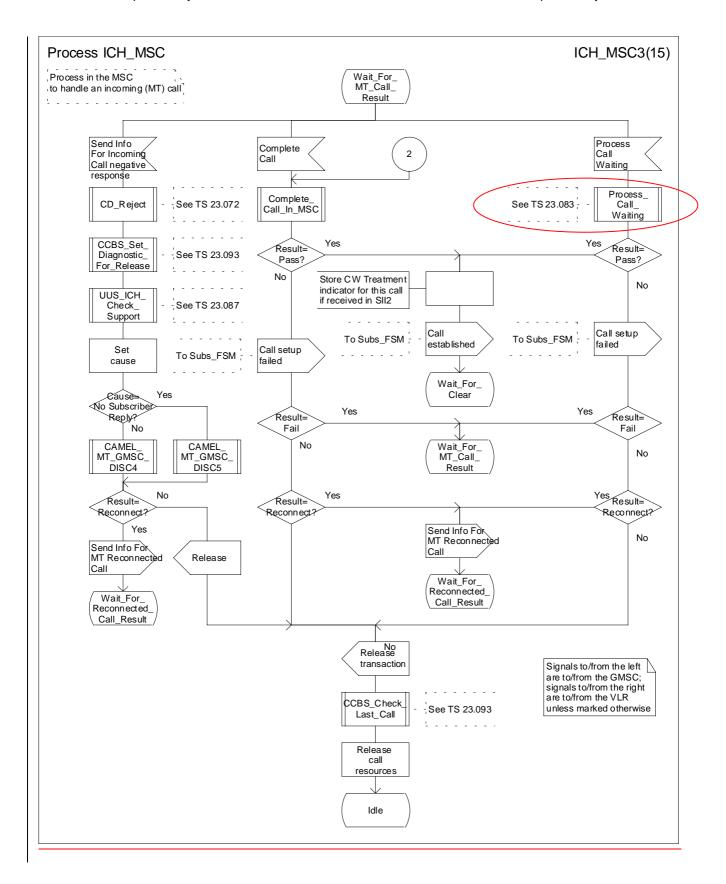
Sheet 7, sheet 8: the procedure UUS_ICH_Check_Forwarding is specific to UUS; it is specified in 3GPP TS 23.087 [20]. If the VMSC does not support UUS, processing continues from the "Yes" exit of the test "Result=Pass?".

Sheet 8: the procedures UUS_MSC_Check_UUS2_UUI_to_MS and UUS_MSC_Check_UUS2_UUI_to_NW are specific to UUS; they are specified in 3GPP TS 23.087 [20].

Sheet 8: the procedure CD_UUS_Interaction is specific to Call Deflection; it is specified in GSM 23.0 72 [11].

. . .





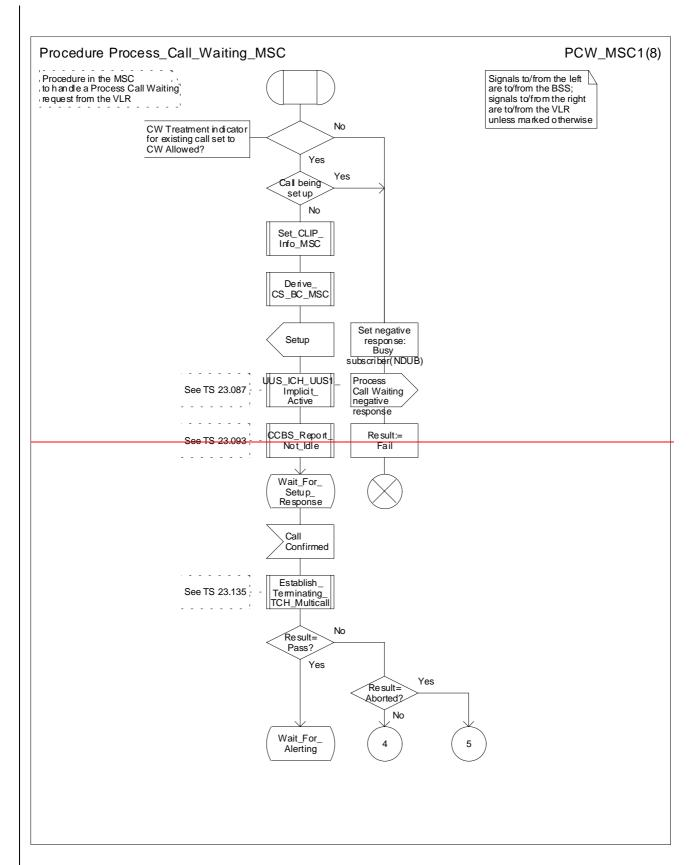


Figure 71a: Procedure Process_Call_Waiting_MSC (sheet 1)

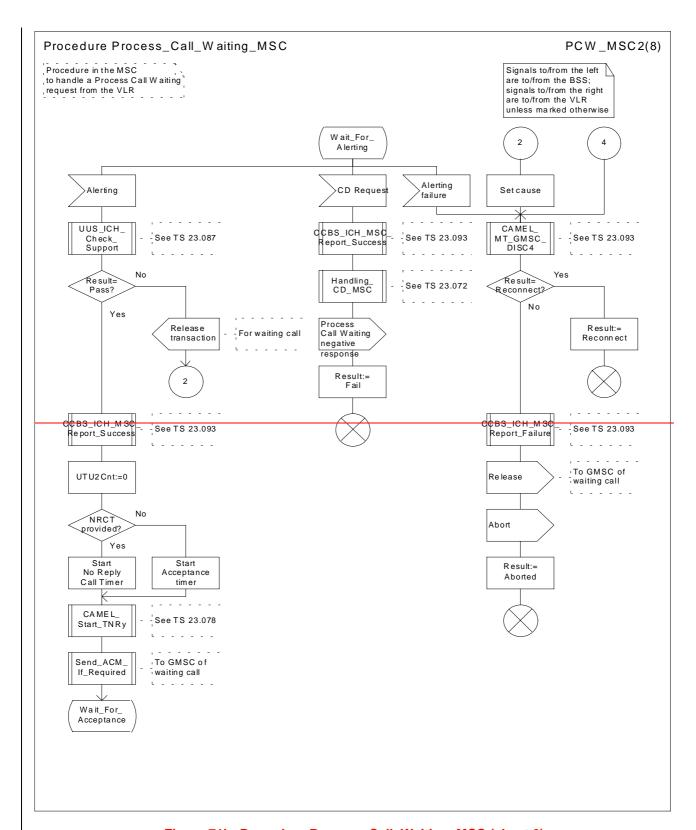


Figure 71b: Procedure Process_Call_Waiting_MSC (sheet 2)

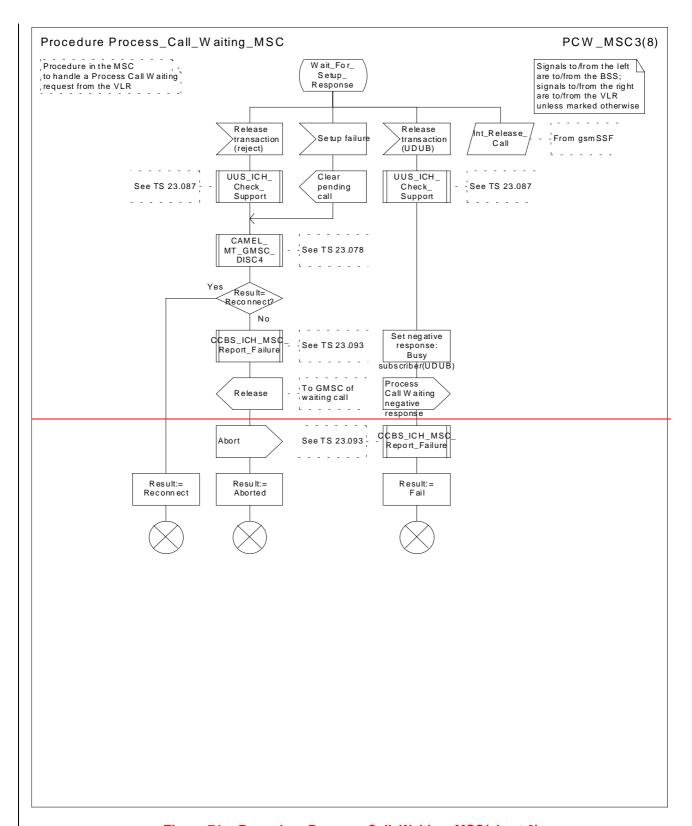


Figure 71c: Procedure Process_Call_Waiting_MSC(sheet 3)

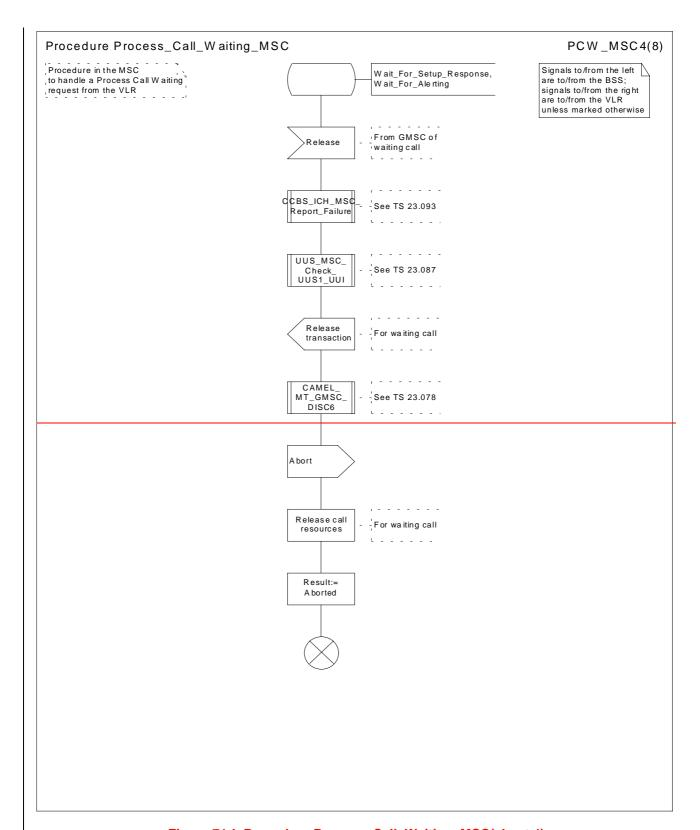


Figure 71d: Procedure Process_Call_Waiting_MSC(sheet 4)

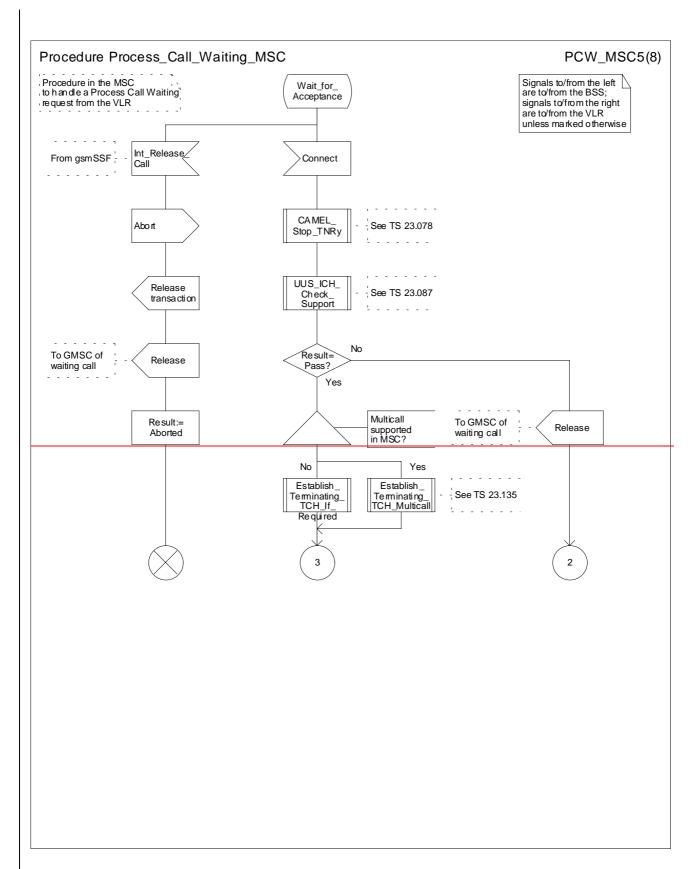


Figure 71e: Procedure Process_Call_Waiting_MSC(sheet 5)

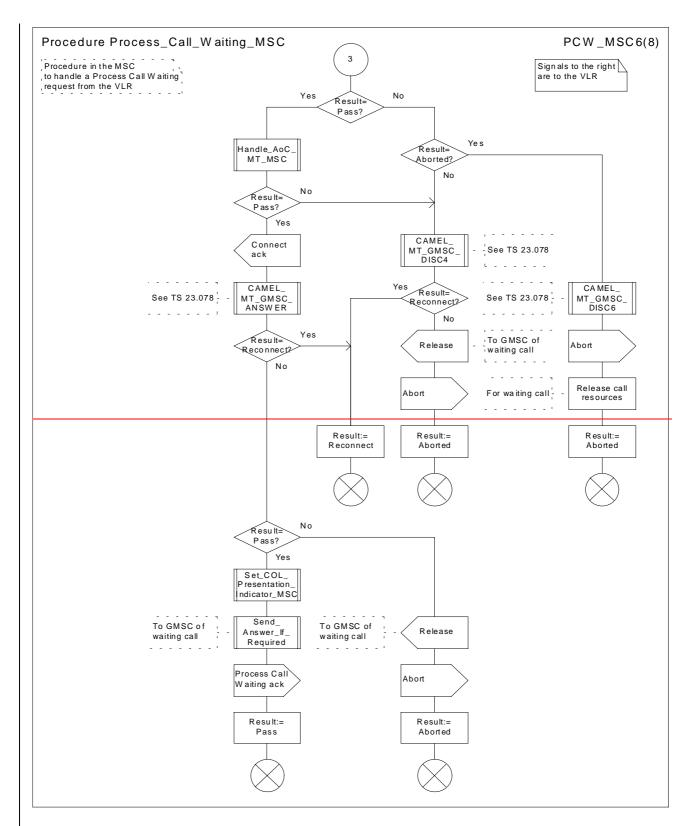


Figure 71f: Procedure Process_Call_Waiting_MSC(sheet 6)

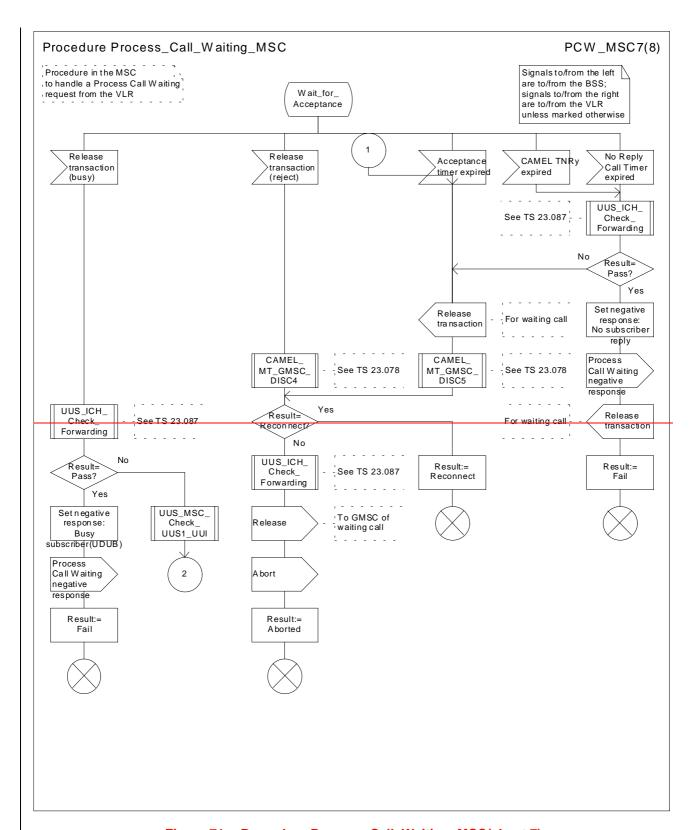


Figure 71g: Procedure Process_Call_Waiting_MSC(sheet 7)

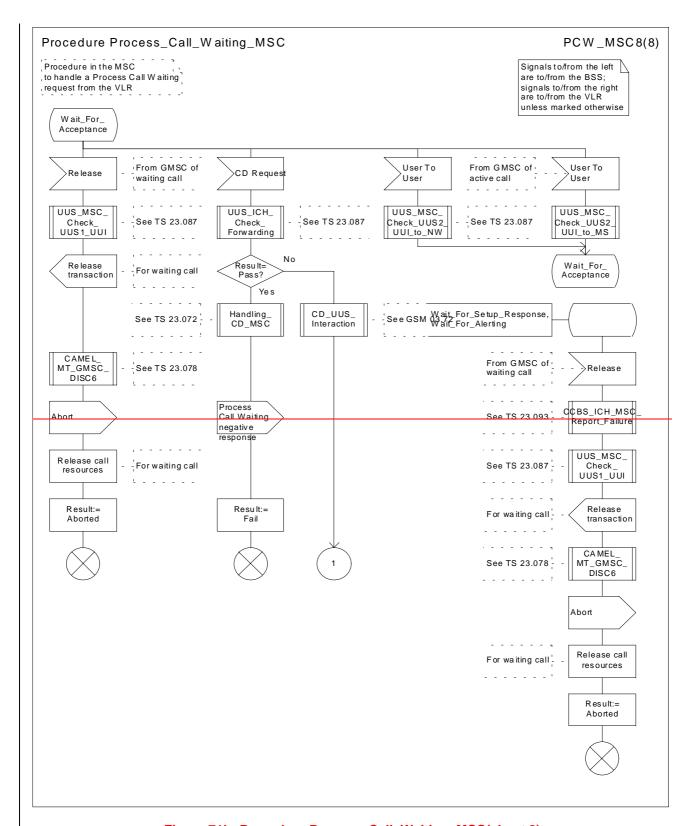


Figure 71h: Procedure Process_Call_Waiting_MSC(sheet 8)

CHANGE REQUEST														
ж	23	.083	CR	006		% 1	rev	2	¥	Current	vers	ion:	4.0.0	x
For <u>HELP</u> on u	For <u>HELP</u> on using this form, see bottom of this page or look at the pop-up text over the % symbols.													
Proposed change affects: (U)SIM														
Title: ૠ	Enl	nancer	ment of	f proced	ures fo	or Ca	II Ho	ld						
Source: #	CN	4												
Work item code: ₩	TE	l								Dat	e: ₩	26/	02/2001	
Category: 第	С									Releas	e: #	RE	L-4	
	Deta	F (ess A (cor B (Add C (Fur D (Edi iled exp	ential c respond dition of nctional torial m planatio	owing cate orrection, ds to a co f feature), modifica- modifications of the FR 21.900	orrection tion of an) above	n in a	re)		elease	2 R9 R9 R9 R9 RE	6 7 8	(GSM (Rele (Rele (Rele (Rele (Rele	llowing re. 1 Phase 2, ase 1996, ase 1997, ase 1999, ase 4) ase 5))))
Reason for change: To provide better interworking with the call hold procedures and Basic Call														
Reason for change	e: #			3G TS 2			WILI	me c	all n	ola proc	eaure	es an	u basic C	zali
Summary of chang	ge:₩												s_Hold_ for Call	Request Hold.
Consequences if not approved:	ж	Will I	oe out	of alignn	nent w	vith 30	G TS	3 23.0	018.					
Clauses affected:	*	0.1	0.2, 2.1	1										
Other specs affected:		X O:	ther co	re speci cification ecification	ns	ns	ж	Lin	iked t	to 23.01	8 (CF	R 065)	
Other comments:	ж	previ	ious re		this C	R. Ť	his cl	hang	je ha	s now be			de to it in d out of th	

[5]

**** First Modified Section ****

0.1 References

The following documents contain provisions which, through reference in this text, constitute provisions of the present document.

- References are either specific (identified by date of publication, edition number, version number, etc.) or non-specific.
- For a specific reference, subsequent revisions do not apply.
- For a non-specific reference, the latest version applies.
- [1] 3GPP TR 21.905: "3G Vocabulary".
 [2] 3GPP TS 22.082: "Call Forwarding (CF) Supplementary Services Stage 1".
 [3] 3GPP TS 23.011: "Technical realization of supplementary services General Aspects".
 [4] 3GPP TS 24.008: "Mobile radio interface layer 3 specification; Core Network Protocols Stage3".
 - **** Next Modified Section ****

0.2 Abbreviations

In addition to those below, Aabbreviations used in the present document are listed in TR 21.905.

3GPP TS 23.018: "Basic call handling".

HTI: Hold Transaction Treatment Indicator

**** Next Modified Section ****

2 Call hold (HOLD)

2.1 Functions and information flows

The following Mobile Additional Function has been identified for the call hold service:

MAF024

Call hold related authorizations examination

The ability of a PLMN component to determine the authorizations relating to call hold. See figure 2.1.

Location: VLR

The <u>overall SDL diagram_procedures Process_Hold_Request, Process_Retrieve_Request and Handle_Timed_Call_Swap of call hold is_are shown in figures 2.2a, 2.2b and 2.2c, respectively.</u>

Procedure Process_Retrieve_Request: the process Subs_FSM is defined in 3GPP TS 23.018 [5].

<u>Procedure Process_Hold_Request, procedure Process_Retrieve_Request: the variable On_Hold is set in the process OCH_MSC or the process ICH_MSC.</u>

Procedure Handle_Timed_Call_Swap: the macro Decrement_Call_Counter is defined in 3GPP TS 23.018 [5].

All procedures: to avoid having two calls on hold at the same time (except as a transient effect during the handling of retrieve), the reception of the retrieve request is supervised by a retrieve timer T (T = 5 s).

All procedures: the network may receive hold and retrieve requests not included in this overall SDL. These requests will be rejected by the network.

All procedures: the handling of requests other than hold and retrieve requests is defined in the appropriate supplementary service specification.

The information flows are shown in figure 2.3. In these flows it is assumed that the served user is a mobile user and that other users are fixed network users.

Description of overall SDL diagram for call hold

In the SDL diagrams the states are dimensioned in two dimensions. The first dimension is a normal basic call state e.g. null or active. The second dimension is an auxiliary state associated with hold.

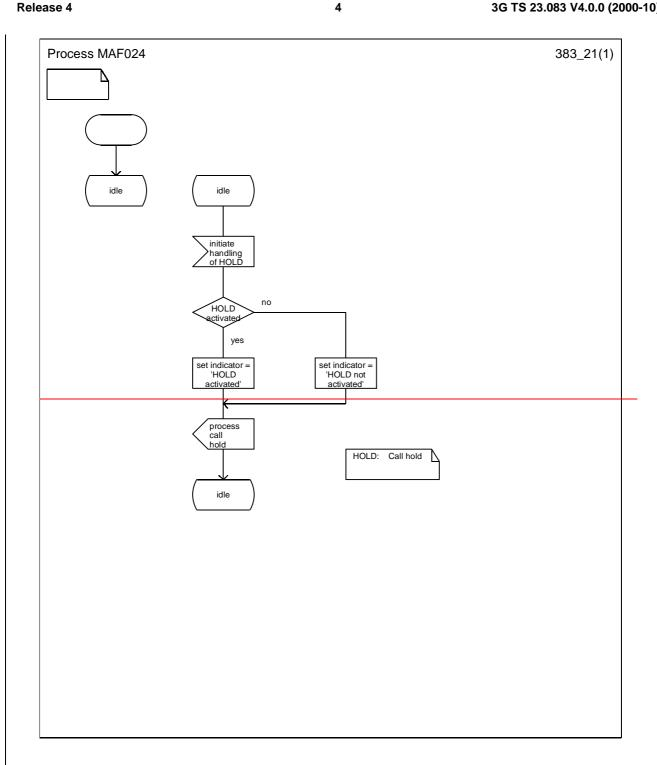
Three auxiliary states are used:

- i) idle;
- ii) hold request (abbreviated hold req);
 - a request has been made for the hold function
- iii)call held (abbreviated held):
 - the call is held.

Several two-dimensional states in connection with hold are possible e.g. (active, idle), (active, held) or (null, idle).

When the served user wants to shuttle between an (active, idle) call and an (active, held) call, this is achieved by a hold request for the first call immediately followed by a retrieve request for the second. To avoid having two calls on hold at the same time, the reception of the retrieve request is supervised by a timer T (T = 5 s).

The network may receive hold and retrieve requests not included in this overall SDL. These requests will be rejected by the network. For handling requests other then hold and retrieve requests look at descriptions of the other GSM supplementary services.



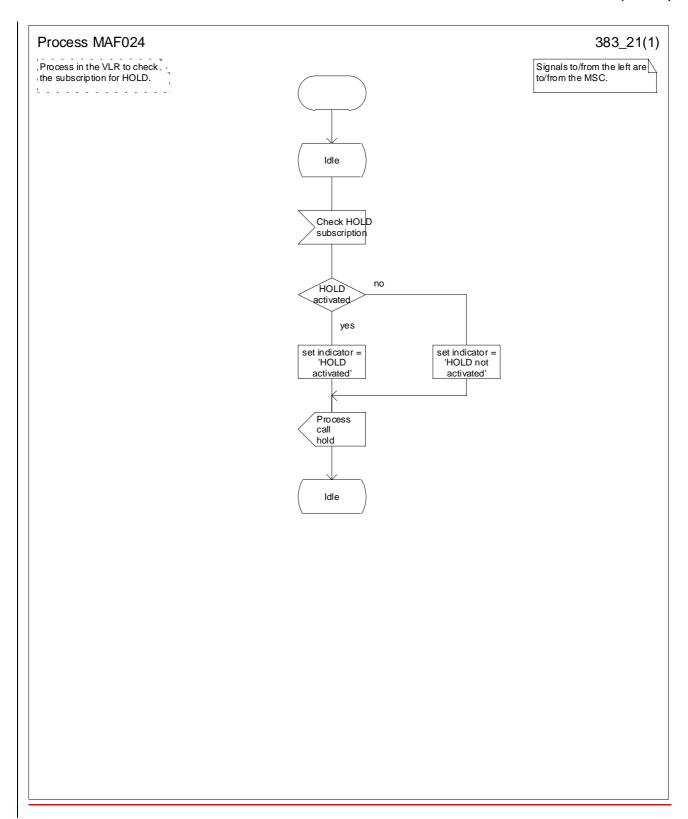
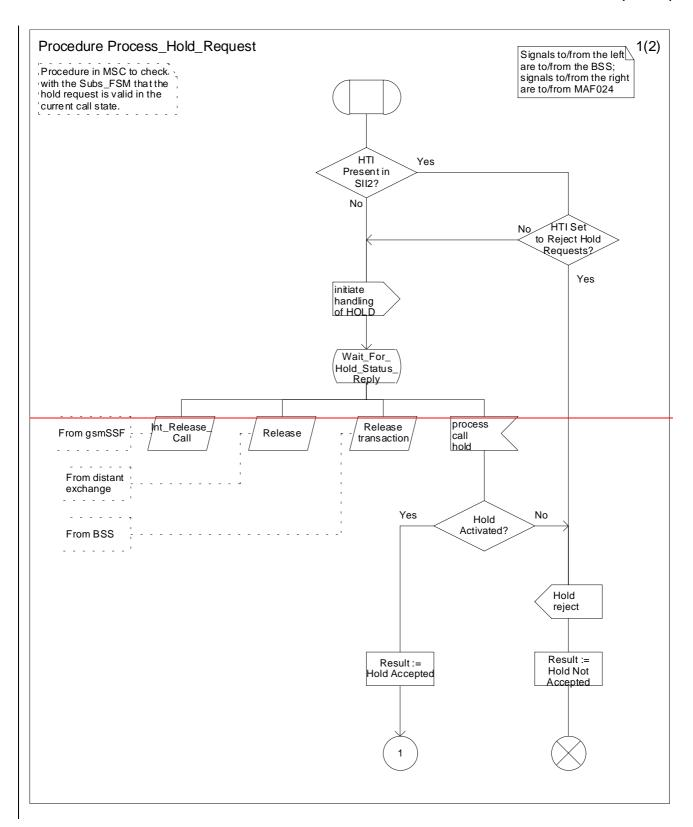


Figure 2.1: MAF024 Call hold related authorisations examination (VLR)



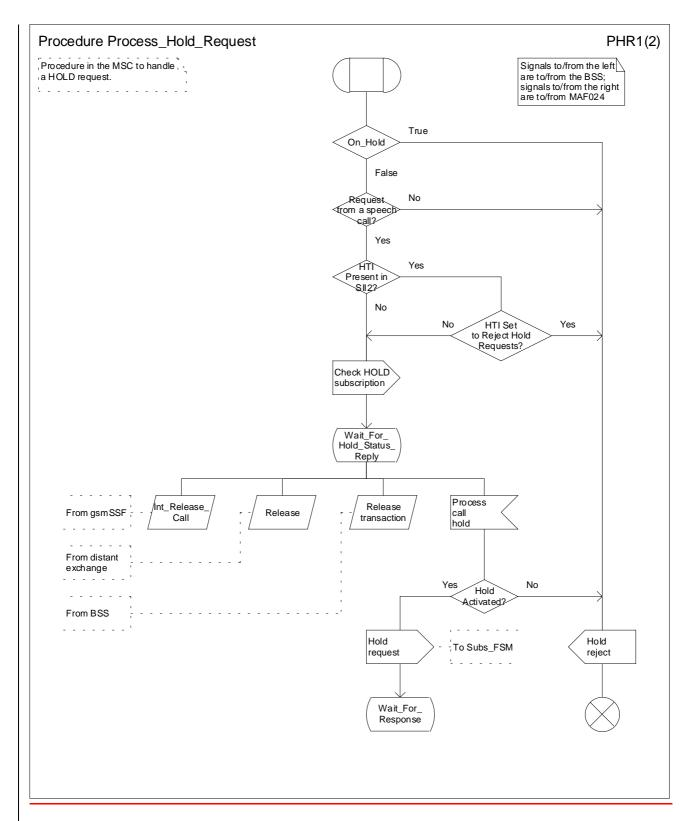
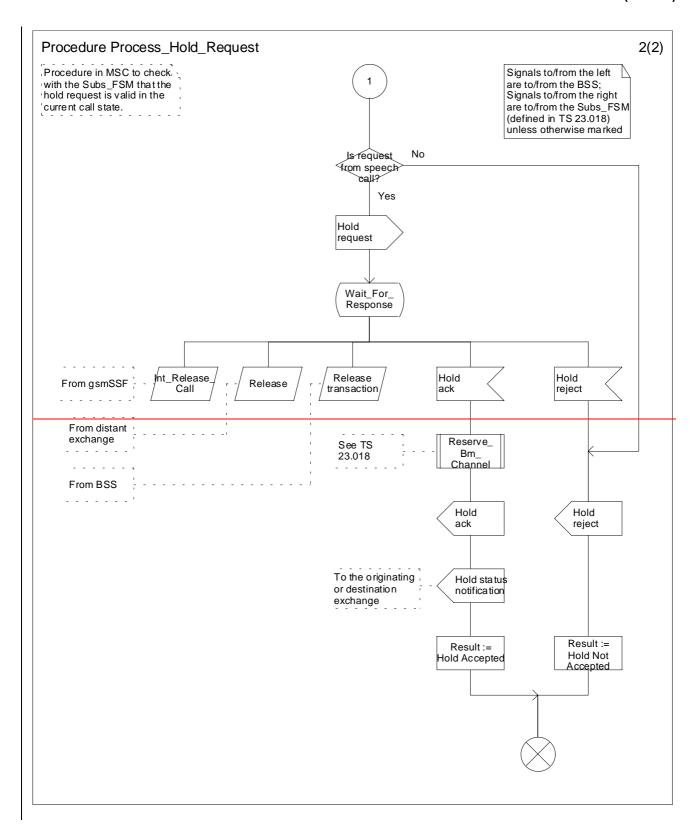


Figure 2.2a (sheet 1 of 2): Procedure Process_Hold_Request



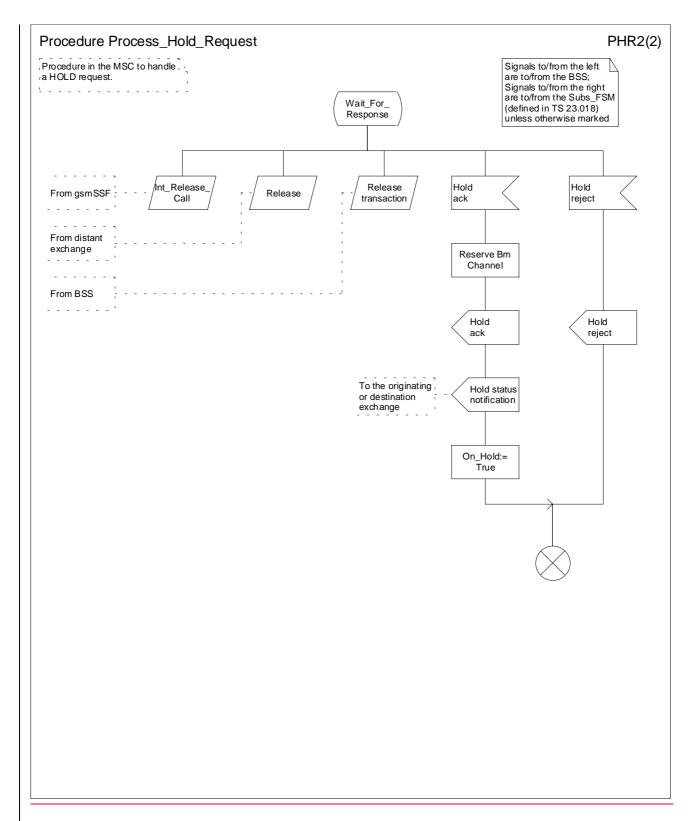
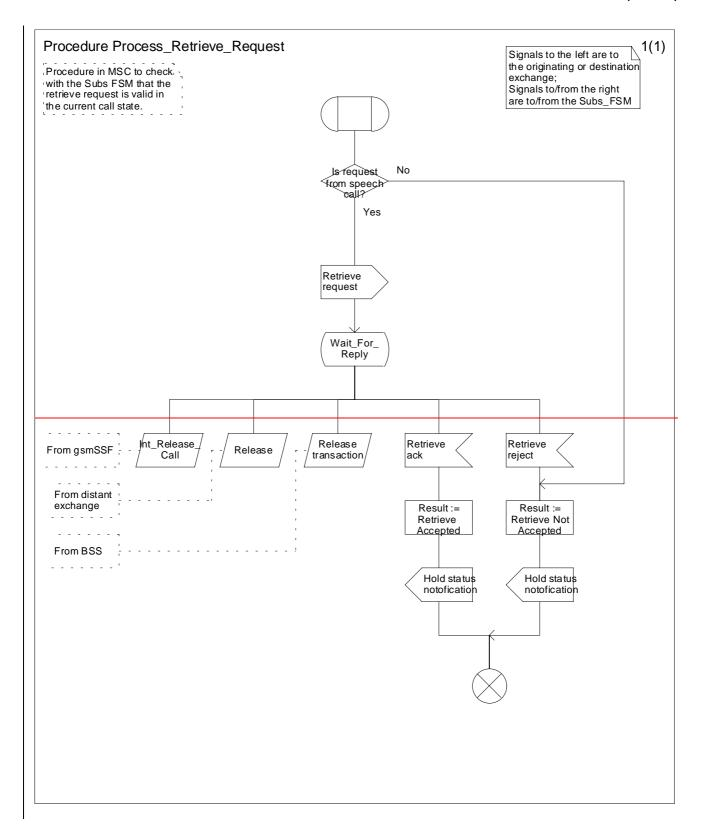


Figure 2.2a (sheet 2 of 2): Procedure Process_Hold_Request



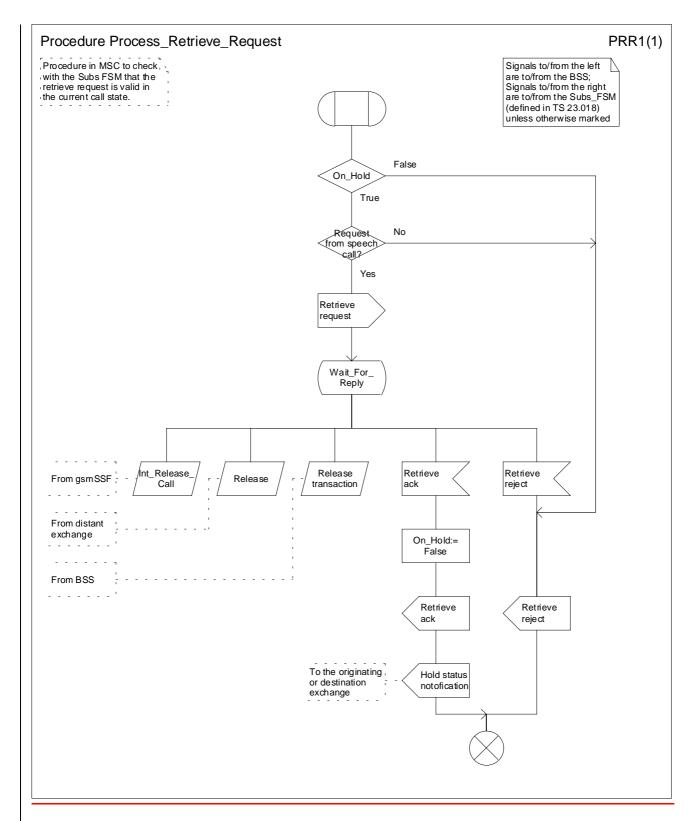


Figure 2.2b: Procedure Process_Retrieve_Request

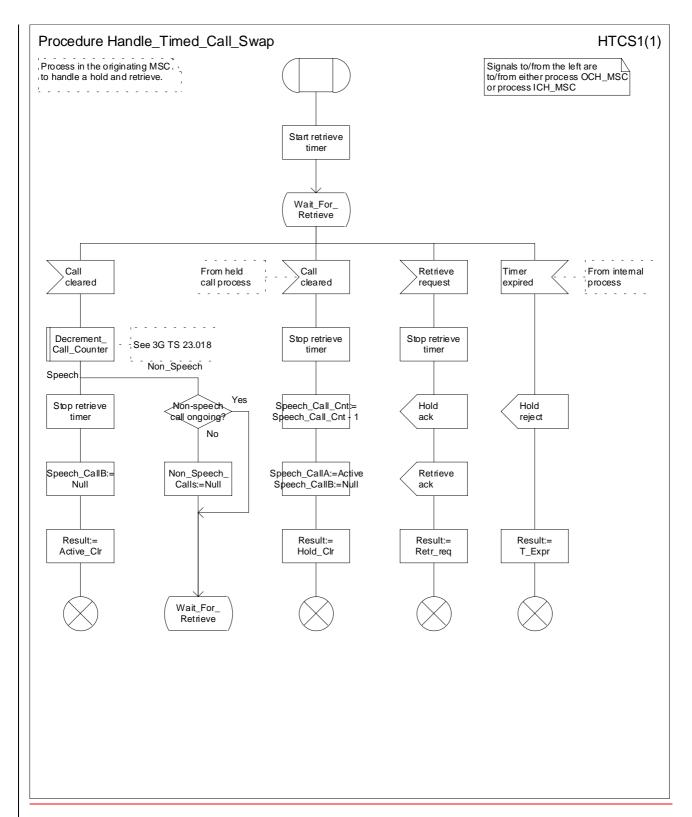


Figure 2.2c: Procedure Handle_Timed_Call_Swap

3GPP TSG-CN4 Meeting #07 Sophia Antipolis, France, 26/2-2/3/01

CHANGE REQUEST								
*	23.083 CR 007 # rev _ # Current version: 4.0.0	*						
For <u>HELP</u> on using this form, see bottom of this page or look at the pop-up text over the % symbols.								
Proposed change affects: \$\(\mathbb{H}\) (U)SIM ME/UE Radio Access Network Core Network X								
Title: #	Enhancement of CW procedures							
Source: #	CN4							
Work item code: ₩	TEI Date: # 20/02/01							
Category:	C Release: 第 REL-4							
Use one of the following categories: F (essential correction) A (corresponds to a correction in an earlier release) B (Addition of feature), C (Functional modification of feature) D (Editorial modification) Detailed explanations of the above categories can be found in 3GPP TR 21.900. Use one of the following releases: 2 (GSM Phase 2) R96 (Release 1996) R97 (Release 1997) R98 (Release 1998) R99 (Release 1999) REL-4 (Release 4) REL-5 (Release 5)								
Reason for change	Reason for change: # To provide better interworking with Basic Call Handling – 3G TS 23.018.							
Summary of chang	Removal of old, out of date CW SDLs and insertion of the Process_Call_Waiting_MSC procedure (which has been renamed to just Process_Call_Waiting) from 23.018. The references section has been up reflect the new documents referred to by this procedure.	dated to						
Consequences if not approved:	X							
Clauses affected:	₩ 0.1, 1.2							
Other specs affected:	# 0.1, 1.2 # X Other core specifications							
Other comments:	X							

**** First Modified Section ****

0.1 References

The following documents contain provisions which, through reference in this text, constitute provisions of the present document.

- References are either specific (identified by date of publication, edition number, version number, etc.) or non-specific.
- For a specific reference, subsequent revisions do not apply.
- For a non-specific reference, the latest version applies.

[1]	<u>3GPP</u> TR 21.905: "3G Vocabulary".
[2]	3GPP TS 22.082: "Call Forwarding (CF) Supplementary Services - Stage 1".
[3]	3GPP TS 23.011: "Technical realization of supplementary services - General Aspects".
[4]	3GPP TS 24.008: "Mobile radio interface layer 3 specification; Core Network Protocols - Stage3".
[5]	3GPP TS 23.018: "Basic call handling".
[6]	3GPP TS 23.078: "Customized Applications for Mobile network Enhanced Logic (CAMEL) - Phase 3; Stage 2".
[7]	3GPP TS 23.135: "Multicall supplementary service; Technical Realisation; Stage 2".
[8]	3GPP TS 23.087: "User -to-User Signalling (UUS) - Stage 2".
[9]	3GPP TS 23.093: "Technical realisation of Completion of Calls to Busy Subscriber (CCBS) - Stage 2".
[10]	3GPP TS 23.072: "Call Deflection (CD) supplementary service - Stage2".

**** Next Modified Section ****

1 Call waiting (CW)

. . .

1.2 Functions and information flows

TS 24.008 specifies the procedures for call control. These shall also be used for waiting calls when applicable.

The following Mobile Additional Function has been identified for the call waiting service:

MAF013

Call waiting related authorizations examination

The ability of a PLMN component to determine the authorizations relating to call waiting. See figure 1.4.

Location: VLR

Definitions:

Subscriber B: The subscriber who is provided by the network with the call waiting supplementary service. The subscriber B is always a mobile subscriber. User B: The user who reacts to call waiting at subscriber B. The user B is always a mobile user. User C: The user who has originated a call to subscriber B which causes the call waiting supplementary service to be invoked. The user C may be a mobile user. User A: The user who is engaged in a call with user B. The user A may be a mobile user. Timer T1: This timer corresponds to T303 + T310 (as defined in TS 24.008). Timer T2: Call Waiting Timer. This shall limit the duration of the call in the waiting condition. Timer T3: No Reply Condition Timer (see TS 22.082). **CFNRc:** Call Forwarding on Not Reachable (see TS 22.082). CFNRy: Call Forwarding on No Reply (see TS 22.082). CW: - Call Waiting.

The <u>overall SDL diagram of procedure Process_eCall-wW</u> aiting is shown in figure 1.5. This represents the network as a whole.

Sheet 1: the procedure Set_CLIP_Info_MSC is specific to CLIP; it is specified in 3GPP TS 23.018 [5].

Sheet 1: the procedure Derive_CS_BC_MSC is specified in 3GPP TS 23.018 [5].

Sheet 1: the VMSC and the MS may negotiate the bearer capability to be used for the call by the exchange of information in the Set-up and Call Confirmed messages.

Sheet 1: the Call Confirmed message indicates "busy" for the successful case.

Sheet 1: the procedure Establish_Terminating_TCH_Multicall1 is specific to Multicall; it is specified in 3GPP TS 23.135 [7]. If the VMSC does not support Multicall, processing continues from the "Yes" exit of the test "Result=Pass?".

Sheet 1: the procedure UUS ICH UUS1 Implicit Active is specific to UUS; it is specified in 3GPP TS 23.087 [8].

Sheet 1: the procedure CCBS Report Not Idle is specific to CCBS; it is specified in 3GPP TS 23.093 [9].

Sheet 2, sheet 3, sheet 5: the procedure UUS_ICH_Check_Support is specific to UUS; it is specified in 3GPP

TS 23.087 [8]. If the VMSC does not support UUS, processing continues from the "Yes" exit of the test "Result=Pass?" where the test follows the procedure call.

Sheet 2: the procedure CCBS_ICH_MSC_Report_Success is specific to CCBS; it is specified in 3GPP TS 23.093 [9].

Sheet 2: the task "UTU2Cnt:=0" is executed only if the VMSC supports UUS.

Sheet 2: the procedure CAMEL Start TNRy is called if the VMSC supports CAMEL phase 3 or later; it is specified in 3GPP TS 23.078 [6].

Sheet 2: the procedure Send_ACM_If_Required is specified in 3GPP TS 23.018 [5].

Sheet 2, sheet 8: the processing in the branch starting with the input "CD Request" is specific to Call Deflection; if the VMSC does not support Call Deflection the input is discarded.

Sheet 2, sheet 8: the procedure Handling_CD_MSC is specific to Call Deflection; it is specified in 3GPP TS 23.072 [10].

Sheet 2, sheet 3, sheet 6, sheet 7: the procedure CAMEL MT GMSC DISC4 is called if the VMSC supports CAMEL phase 3 or later; it is specified in 3GPP TS 23.078 [6]. If the VMSC does not support CAMEL phase 3 or later, processing continues from the "No" exit of the test "Result=Reconnect?".

Sheet 2, sheet 3, sheet 4, sheet 8: the procedure CCBS_ICH_MSC_Report_Failure is specific to CCBS; it is specified in 3GPP TS 23.093 [9].

Sheet 3, sheet 7: the Release transaction (reject) message covers all unsuccessful cases not otherwise indicated.

Sheet 4, sheet 7: the procedure UUS MSC Check UUS1 UUI is specific to UUS; it is specified in 3GPP TS 23.087 [8].

Sheet 4, sheet 8: the procedure CAMEL_MT_GMSC_DISC6 is called if the VMSC supports CAMEL phase 3 or later; it is specified in 3GPP TS 23.078 [6].

Sheet 5: the procedure CAMEL Stop TNRy is called if the VMSC supports CAMEL phase 3 or later; it is specified in 3GPP TS 23.078 [6].

Sheet 5: the procedure Establish Terminating TCH If Required is specified in 3GPP TS 23.018 [5].

Sheet 5: the procedure Establish_Terminating_TCH_Multicall is specific to Multicall; it is specified in 3GPP TS 23.135 [7].

Sheet 6: the procedure Handle AoC MT MSC is specific to AoC; it is specified in 3GPP TS 23.018 [5]. If the VMSC does not support AoC, processing continues from the "Yes" exit of the test "Result=Pass?".

Sheet 6: the procedure CAMEL_MT_GMSC_ANSWER is called if the VMSC supports CAMEL phase 3 or later; it is specified in 3GPP TS 23.078 [6]. If the VMSC does not support CAMEL phase 3 or later, processing continues from the "Yes" exit of the test "Result=Pass?" on sheet 6.

Sheet 6: the procedure Set_COL_Presentation_Indicator_MSC is specific to COLP; it is specified in 3GPP TS 23.018 [5].

Sheet 6: the procedure Send_Answer_If_Required is specified in 3GPP TS 23.018 [5]

Sheet 7: the input signal "CAMEL TNRy expired" will be received only if the VMSC supports CAMEL phase 3 or later.

Sheet 7: the procedure CAMEL MT GMSC DISC5 is called if the VMSC supports CAMEL phase 3 or later; it is specified in 3GPP TS 23.078 [6]. If the VMSC does not support CAMEL phase 3 or later, processing continues from the "No" exit of the test "Result=Reconnect?".

Sheet 7, sheet 8: the procedure UUS_ICH_Check_Forwarding is specific to UUS; it is specified in 3GPP TS 23.087 [8]. If the VMSC does not support UUS, processing continues from the "Yes" exit of the test "Result=Pass?".

Sheet 7, sheet 8, sheet 9: the procedure UUS MSC Check UUS1 UUI is specified UUS; it is specified in 3GPP TS 23.087 [8].

Sheet 8: the procedures UUS_MSC_Check_UUS2_UUI_to_MS and UUS_MSC_Check_UUS2_UUI_to_NW are specific to UUS; they are specified in 3GPP TS 23.087 [8].

Sheet 8: the procedure CD UUS Interaction is specific to Call Deflection; it is specified in GSM 23.072 [10].

Sheet 9: the procedure CCBS_ICH_MSC_Report_Failure is specific to CCBS; it is specified in 23.093 [9].

Sheet 9: the procedure CAMEL_MT_GMSC_DISC6 is specific to CAMEL; it is specified in 23.078 [6].

The information flows are shown in figure 1.6. In these flows it is assumed that user A and user C are fixed users and that user B is a mobile user. Functions to be performed by the fixed ISDN are not shown in the information flows. Only the functions to be performed by the PLMN are shown.

1.2.1 Description of overall SDL-diagram of call waiting

In the SDL-diagrams the states are dimensioned in two dimensions. The first dimension is a normal basic call state, e.g. null or active. The second dimension is an auxiliary state associated with hold, e.g. idle or held. Active call is represented by (active, idle) state, held call by (active, held) state.

When call waiting is active and the subscriber is connected to at least one call (active or held), the arrival of a subsequent incoming call from user C to user B shall, if no other call is waiting, be signalled to the mobile equipment at B as described in TS 24.008. The network shall then await an acknowledgement from the mobile termination at user B within a specific time period T1. In figure 1.5, the mobile terminated call from user C is described as being in the "Pending Ack" state during this period. The call waiting service is suspended for further incoming calls.

1.2.1.1 Behaviour during the "Pending Ack" state

Expiry of call control timers in T1

If no acknowledgement is received by the network from the mobile termination at user B within the time period T1 (timer T1 expires) then the network shall initiate clearing towards the calling user C and served user B in accordance with TS 24.008. Following the expiry of call control timers in T1 the call waiting service shall be resumed for further incoming calls.

Release of active call

User A or B may release the active call between them in the normal manner. This does not change the state of the call from user C. Note that the MS has to indicate a normal ringing tone to the served subscriber.

Release of call by user C

User C may release the call to user B. In this case, call clearing shall take place in the normal manner, and the call waiting service shall be resumed for further incoming calls.

Call hold service

User B can operate the call hold service on any active calls in the normal manner.

Indication of UDUB

User B may release the call from user C using the indication of UDUB. In this case, if CFB is active the call from user C shall be forwarded, if CFB is not active the call from user C shall be cleared. The call waiting service is resumed for further incoming calls.

Rejection of call from user C

User B may reject the call from user C. In this case, the call from user C shall be cleared. The call waiting service is resumed for further incoming calls.

Acknowledgement of call from user C

If the mobile termination at user B acknowledges the incoming call within the time period T1, a call is waiting indication shall be sent towards calling user C. Timer T1 is stopped. Upon reception of alerting the network shall await an acceptance from the controlling user B within the time period T2. In figure 1.5, the mobile terminated call is described as being in the "Waiting" state during this period. In case the controlling subscriber B has call forwarding on no reply active the network shall await an acceptance from user B within the time period T3 < T2. The call waiting service is still suspended for further incoming calls.

1.2.1.2 Behaviour during the "Waiting" State

Expiry of Timer T3

If no acceptance is received by the network within the time period T3 (timer T3 expires) the waiting call shall be forwarded on no reply and clearing shall be initiated towards the controlling user B. The call waiting service is resumed for further incoming calls.

Expiry of Timer T2

If call forwarding on no reply is not active and no acceptance is received within the time period T2 (timer T2 expires), the waiting call shall be cleared by the network towards the controlling user B and the calling user C. The call waiting service is resumed for further incoming calls.

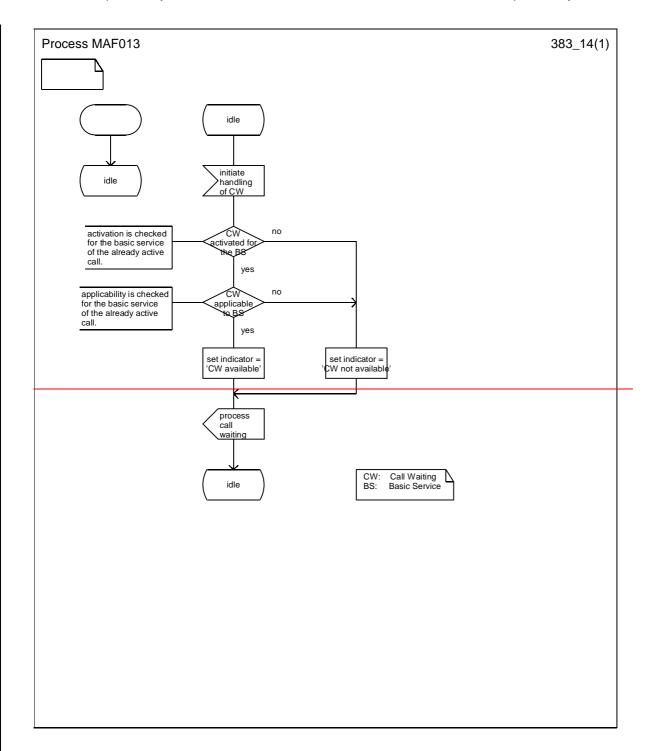
Other Events

The following ave				
The following eve	ms are treated	as acserroca m	Buociause 1.2	

- release of active call;
- release of call by user C;
- call hold service;
- indication of UDUB;
- rejection of call from user C.

Acceptance of waiting call

A precondition for the acceptance of the waiting call is that there is no other call in the (active, idle) state. The user can achieve this by releasing active calls, or using the call hold service. When user B accepts the call from user C it becomes the (active, idle) call. Timer T2 or T3 is stopped. The call waiting service is resumed for further incoming calls.



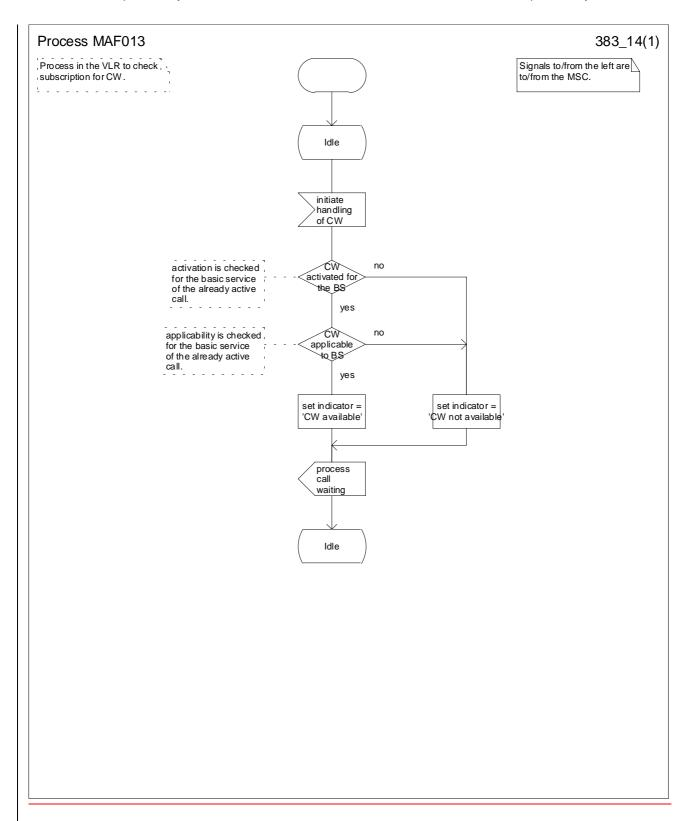
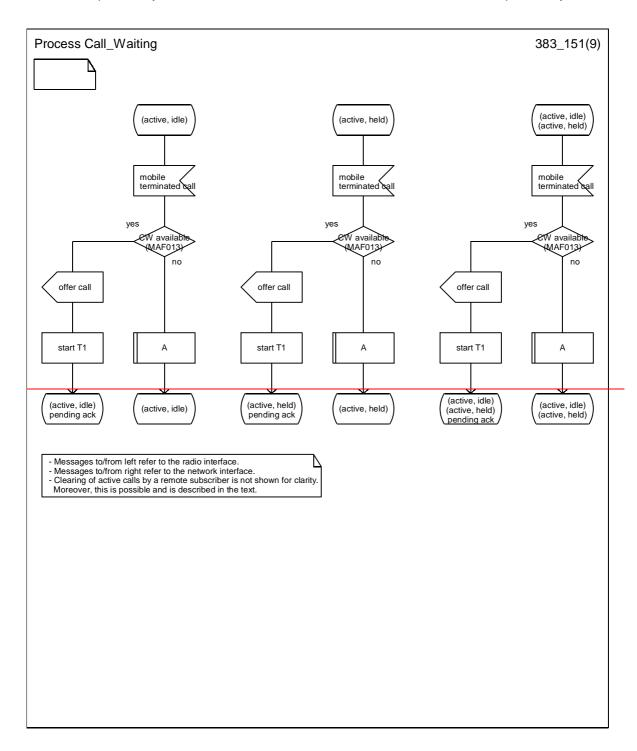


Figure 1.4: MAF013 Call waiting related authorisations examination (VLR)



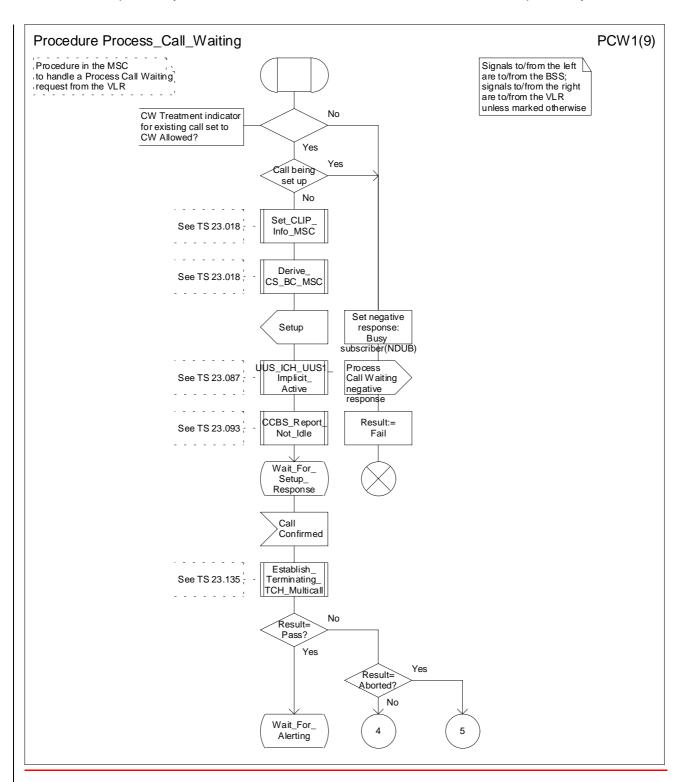
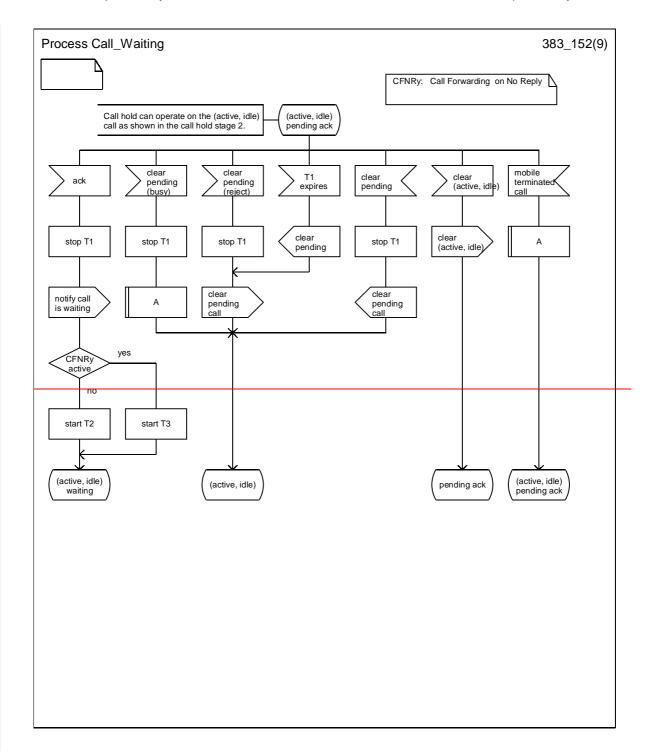


Figure 1.5 (sheet 1 of 910): Procedure Process_Call_WaitingOverall SDL diagram of call waiting



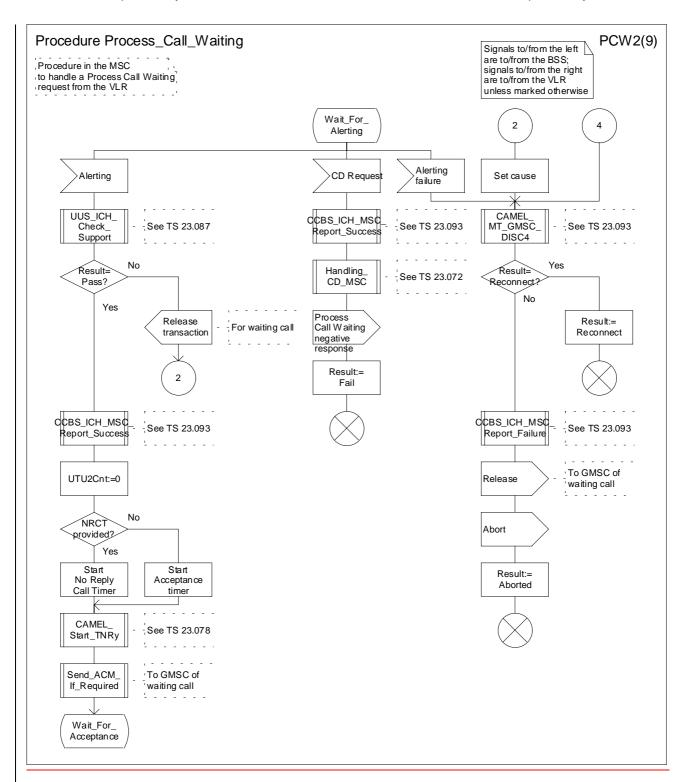
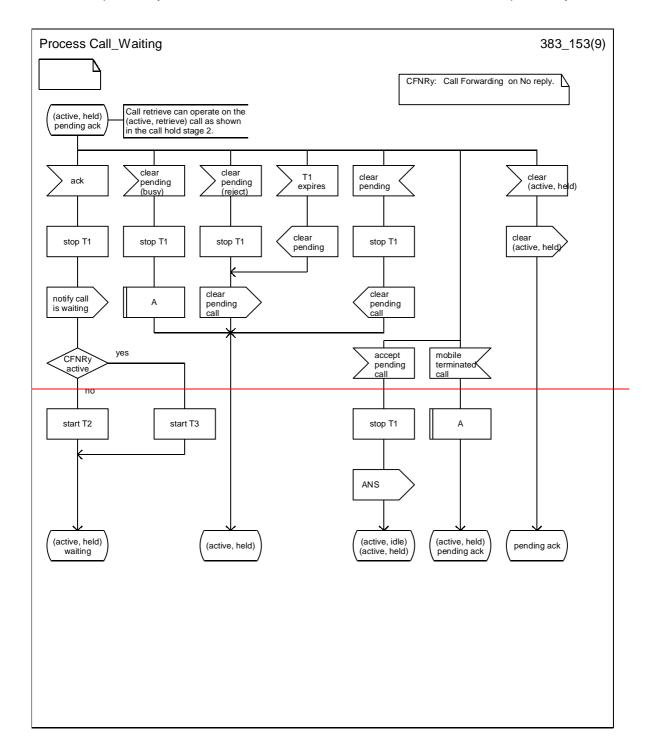


Figure 1.5 (sheet 2 of 910): Procedure Process_Call_WaitingOverall SDL diagram of call waiting



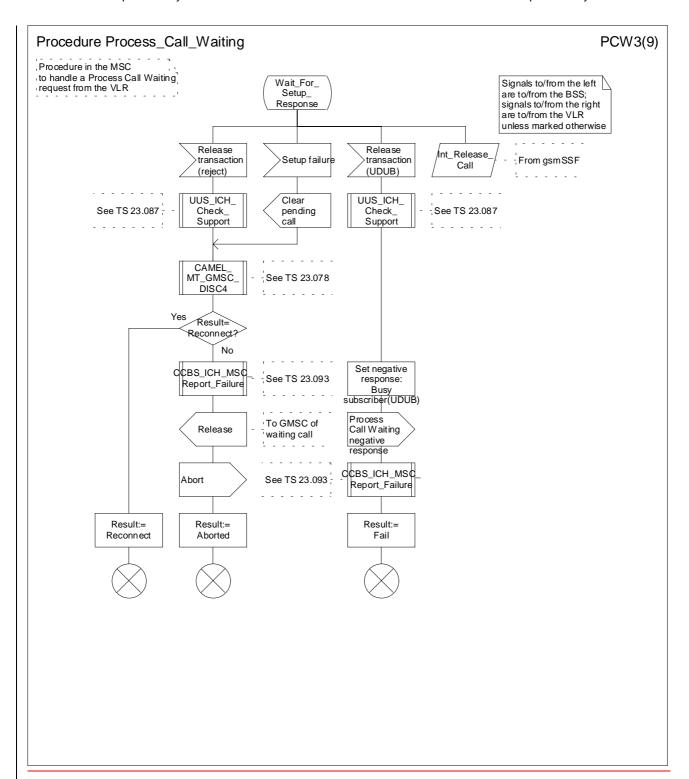
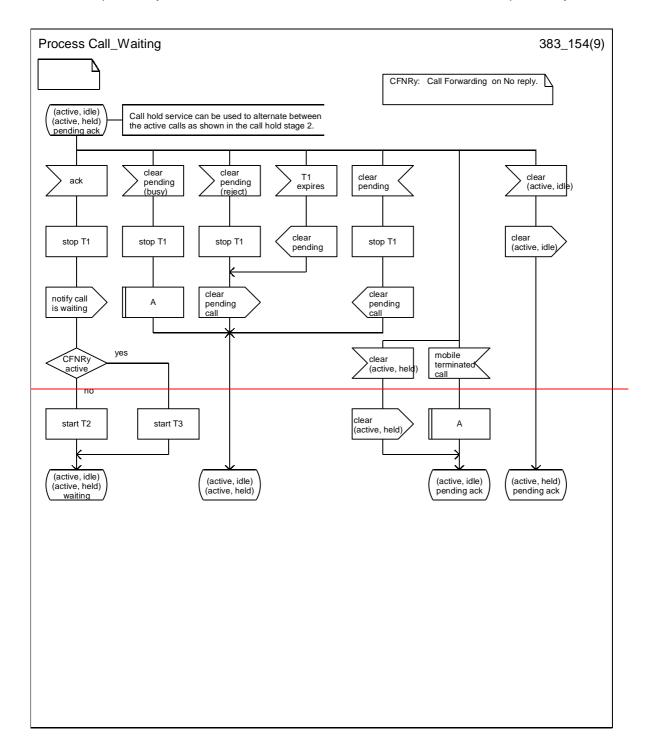


Figure 1.5 (sheet 3 of 910): Procedure Process_Call_WaitingOverall SDL diagram of call waiting



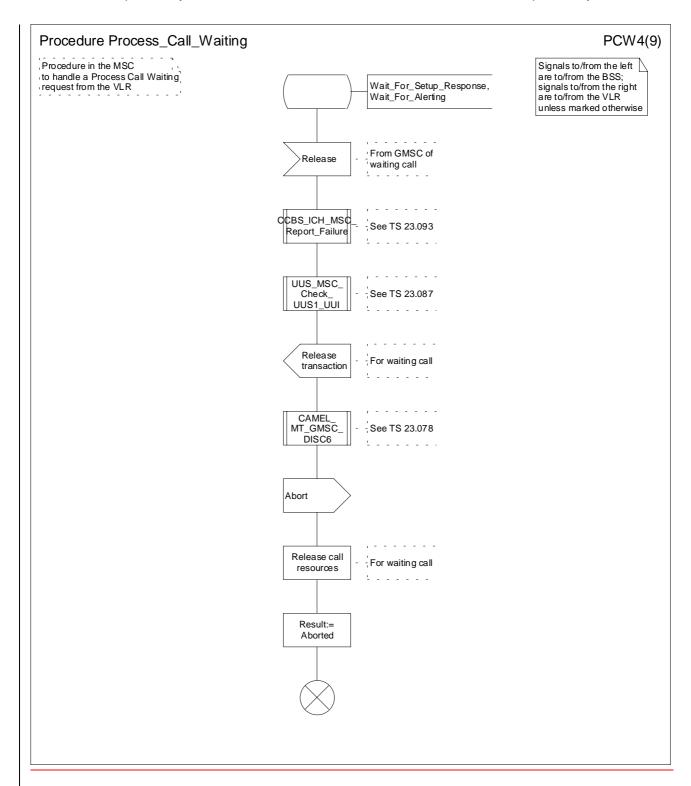
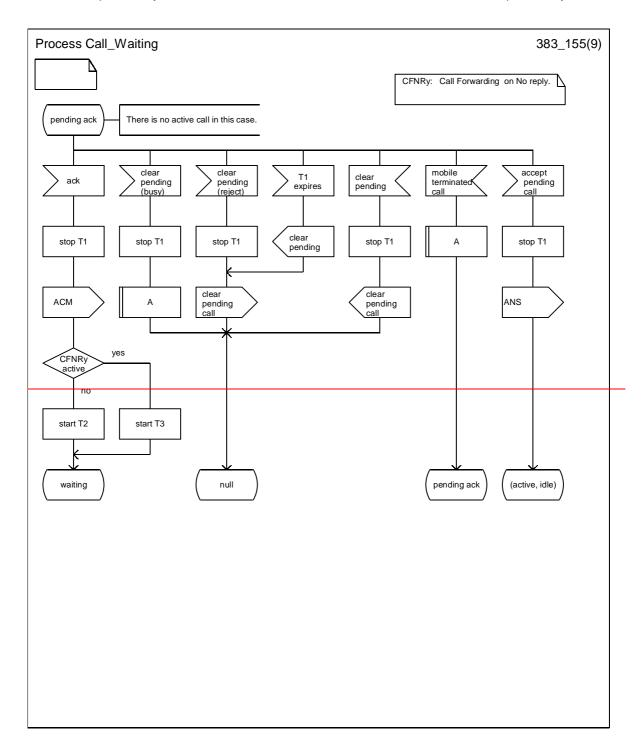


Figure 1.5 (sheet 4 of 910): Procedure Process_Call_WaitingOverall SDL diagram of call waiting



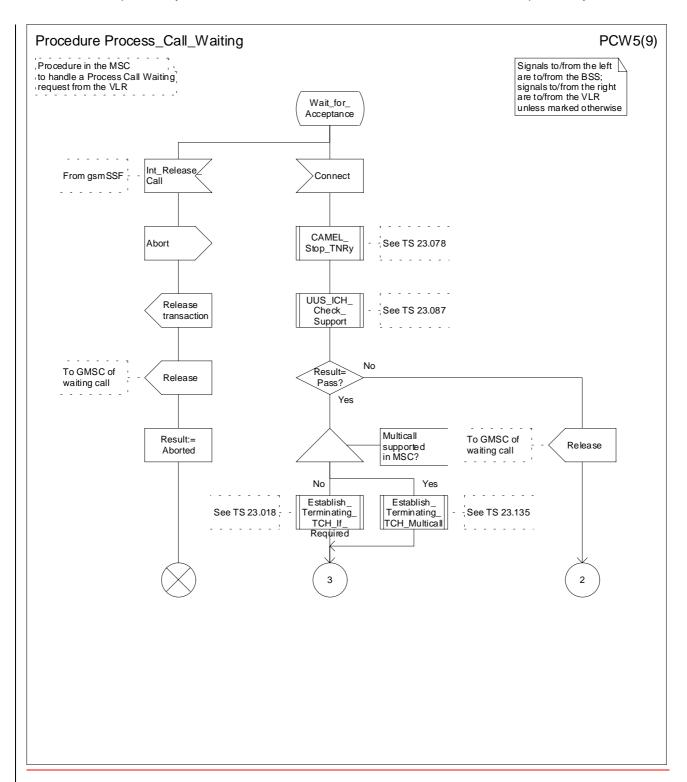
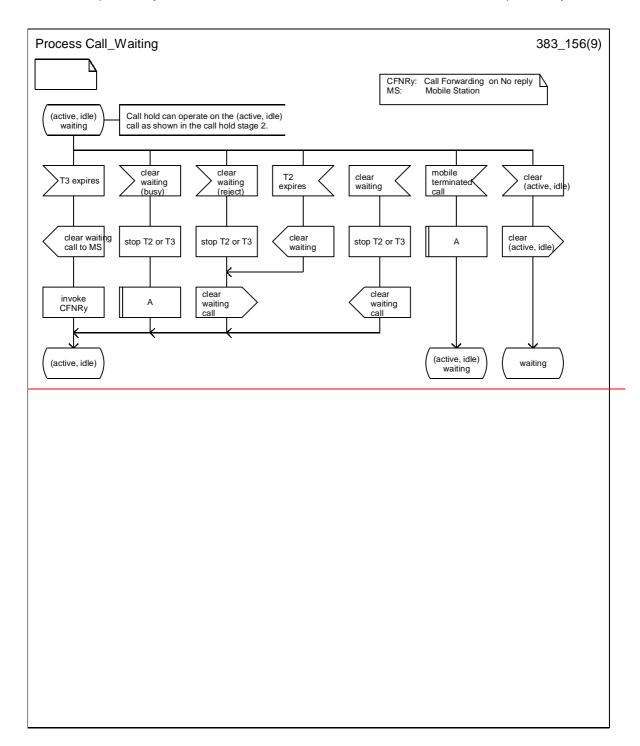


Figure 1.5 (sheet 5 of 910): Procedure Process_Call_WaitingOverall SDL diagram of call waiting



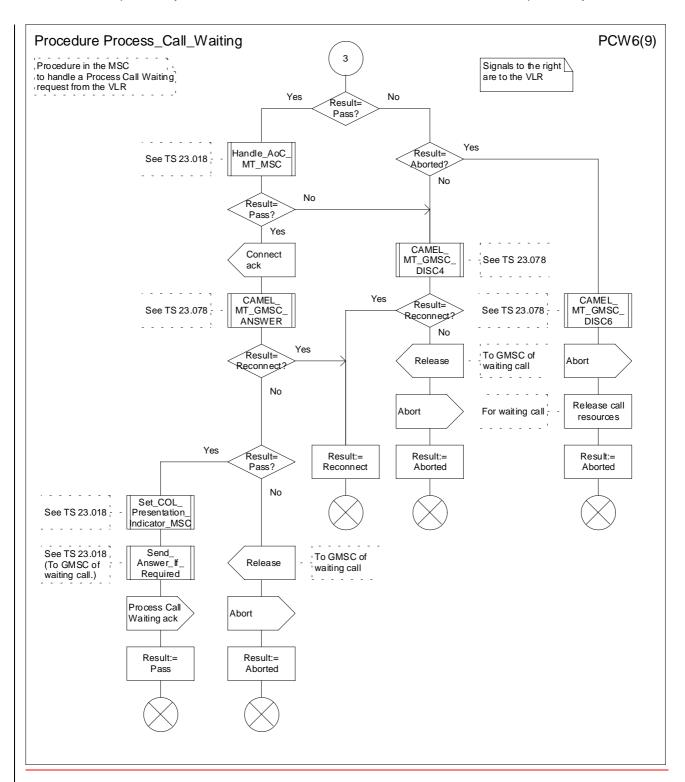
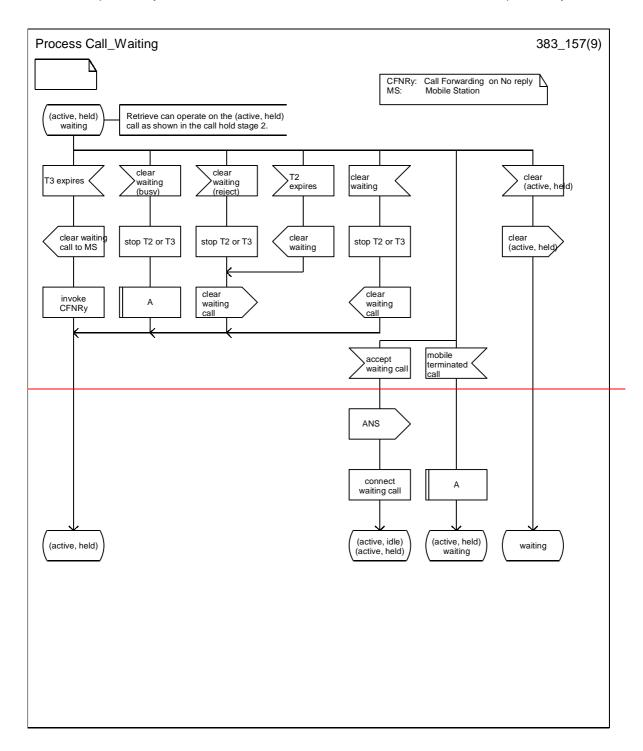


Figure 1.5 (sheet 6 of 910): Procedure Process_Call_WaitingOverall SDL diagram of call waiting



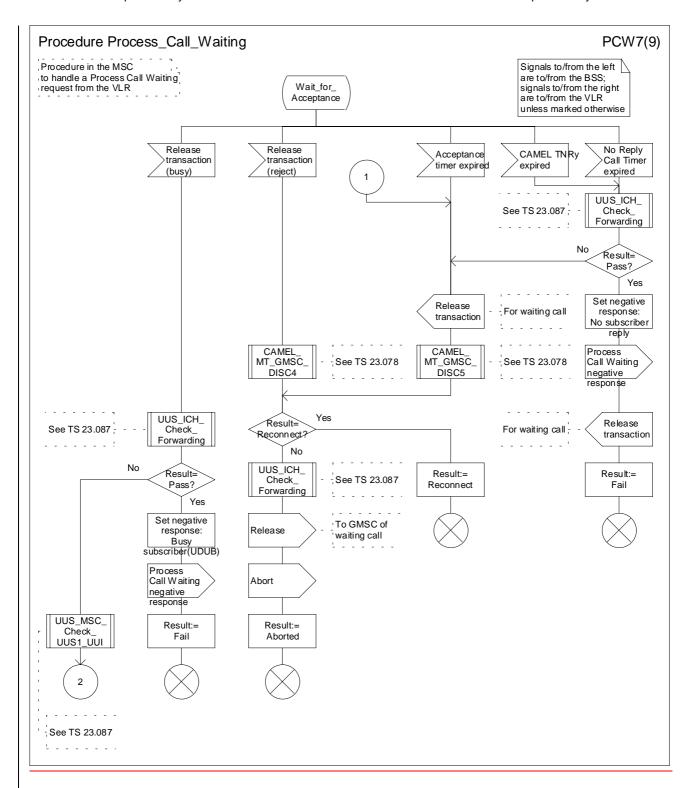
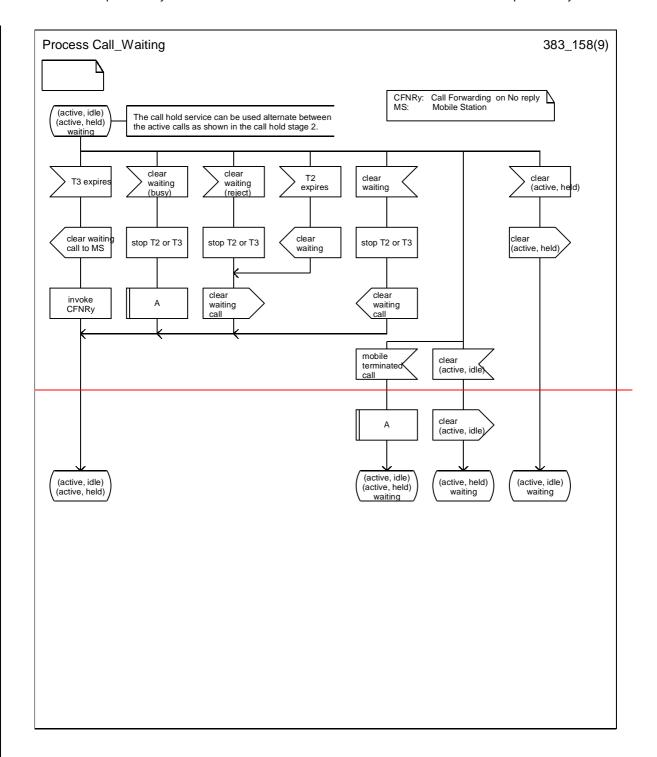


Figure 1.5 (sheet 7 of 910): Procedure Process_Call_WaitingOverall SDL diagram of call waiting



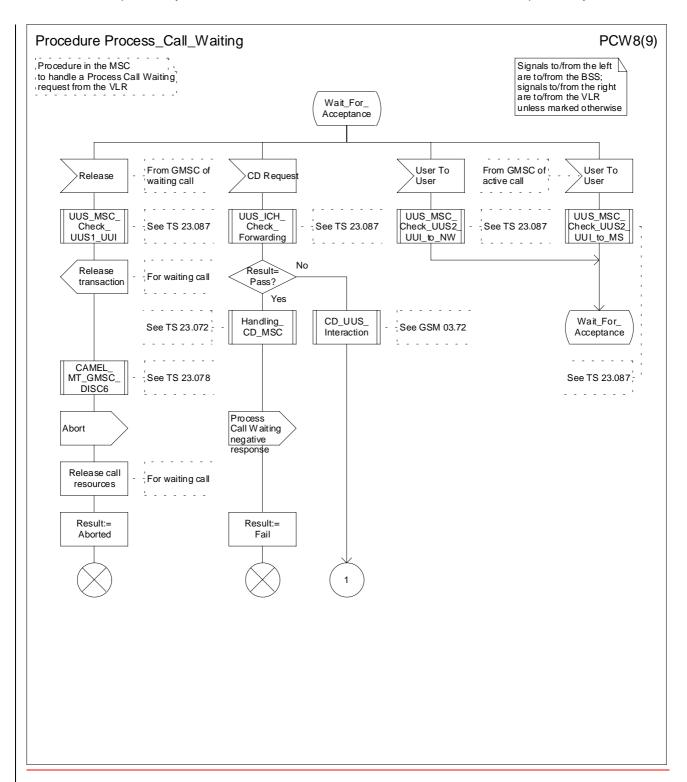
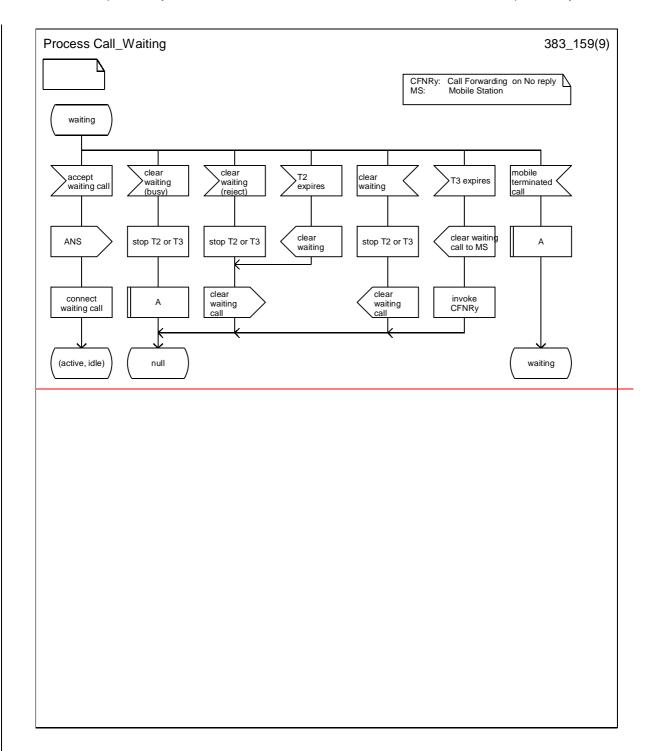


Figure 1.5 (sheet 8 of 910): Procedure Process_Call_WaitingOverall SDL diagram of call waiting



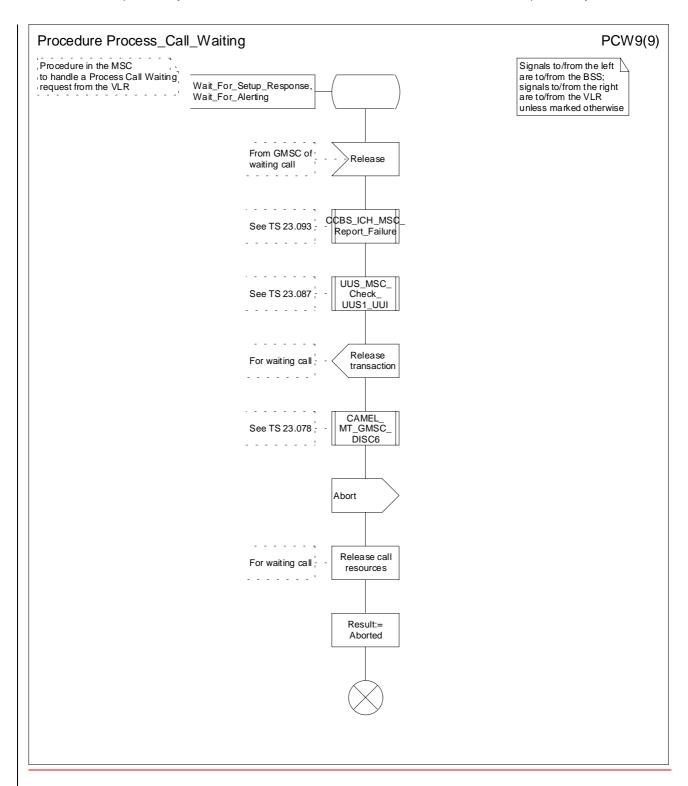


Figure 1.5 (sheet 9 of 910): Procedure Process_Call_WaitingOverall SDL diagram of call waiting

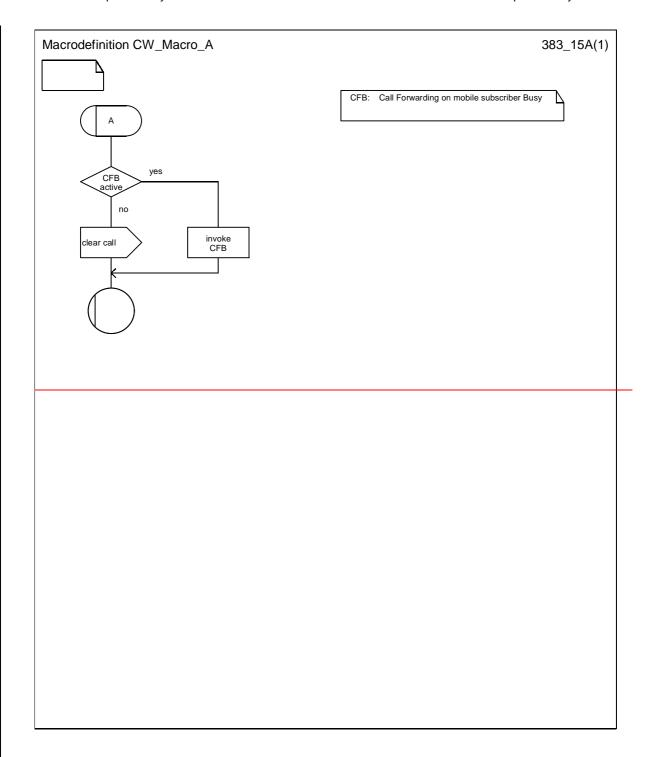


Figure 1.5 (sheet 10 of 10): Overall SDL diagram of call waiting

. . .

CHANGE REQUEST											
*	23	.084	CR 00	3	æ	rev	- #	Current	vers	ion: 3.2.0	¥
For HELP on using this form, see bottom of this page or look at the pop-up text over the x symbols.											
Proposed change affects: # (U)SIM ME/UE Radio Access Network Core Network X											
Title: Ж	Ent	nancer	ment of Mi	PTY SDL	s and (CAME	L funct	ionality.			
Source: #	CN	4									
Work item code: ∺	TEI							Dat	e: #	4/12/00	
Category: Ж	С							Releas	e: #	REL-4	
	Deta	F (ess A (cor B (Add C (Fur D (Edi iled exp	the followin ential corre responds to dition of fea nctional mo torial modif blanations of 3GPP TR 2	ction) o a correct ture), dification of ication) of the above	tion in a	ıre)		2 se) R9 R9 R9 R9 RE	6 7 8	the following rele (GSM Phase 2) (Release 1996) (Release 1997) (Release 1998) (Release 1999) (Release 4) (Release 5)	ases:
D	- 00	الممال	. into avativ	~ MDTV	:	a Cula	- FCM		- 20	TC 22 040 it is	
Reason for change	Upon integrating MPTY into the Subs_FSM process in 3G TS 23.018, in necessary to convert the original "overall" SDLs into a proper Procedure alignment with 23.078 (CAMEL) is needed.										
Summary of chang	ummary of change: Changed the "overall SDLs" into a proper procedure, added CSI interactions align with 23.078) and updated references from GSM documents to 3GPP TS Some correcting of references and grammar have also been done.										
Consequences if not approved:	ж	This	TS will be	out of lin	e with	23.07	8.				
Clauses affected:	¥	0.1.	0.2, 1.1								
Other specs affected:	*	X O:	ther core s est specific &M Specif	ations	ions	¥	23.018	3, 23.078			
Other comments:	ж										

**** First Modified Section ****

0 Scope

The present document gives the stage 2 description of the multi party supplementary services.

Only one multi party supplementary service has been defined, this is the Multi Party (MPTY) service, and is described in clause 1.

0.1 References

The following documents contain provisions which, through reference in this text, constitute provisions of the present document.

- References are either specific (identified by date of publication, edition number, version number, etc.) or non-specific.
- For a specific reference, subsequent revisions do not apply.
- For a non-specific reference, the latest version applies.
- A non-specific reference to an ETS shall also be taken to refer to later versions published as an EN with the same number.
- [1] <u>3GPP</u> TR 21.905: "3G Vocabulary".
- [2] <u>3GPP</u> TS 23.011: "Technical realization of supplementary services General Aspects".
- [3] <u>3GPP</u> TS 23.083: "Call Waiting (CW) and Call Hold (HOLD) supplementary services Stage 2".
- [4] 3GPP TS 23.018: "Basic Call Handling"

**** Next Modified Section ****

0.2 Abbreviations

In addition to those below, Aabbreviations used in the present document are listed in 3GPP TR 21.905 [1].

SII2 Service Interaction Indicators Two

**** Next Modified Section ****

1 Multi Party service (MPTY)

1.1 Functions and information flows

The following Mobile Additional Function has been identified for the Multi Party service:

MAF026

Multi Party service related authorizations examination

The ability of a PLMN component to determine the authorizations relating to Multi Party service. See figure 2.1. Location: VLR

The overall-SDL_diagrams for the of Multi Party service is are shown in figures 1.2 and 1.3.

This overall SDL diagram represents the network as a whole. The overall SDL diagram procedure Handle_MPTY shows the status of the service as perceived by the served mobile subscriber, as well as the status as perceived by any of the other parties. Beside this, the overall SDL-diagrams shows the actions to be taken by the network and the information provided by the network to the users.

In figure 1.2, sheet 3 (state "Held_MPTY") it is also possible to initiate a new call or process a call waiting request while in this state (see 3GPP TS 23.083) [3]. In either case, this is likely to result in the call handling state machine going into the state "Held_MPTY_and_active_call".

Within the authorization examinations diagram, the messages shown to and from the left are to and from the VLR. Within the overall SDL diagram, messages to and from the served mobile subscriber are indicated to and from the left, whereas messages to and from remote parties are indicated to and from the right.

The information flow for the MPTY Multi Party service is shown in figure 1.34.

In the information flow it is assumed that the served subscriber is a mobile subscriber and that the other parties are all fixed ISDN subscribers. For the purposes of the information flow diagrams it is assumed that there are only two remote parties. Where there are more than two remote parties, signals to any party connected to the MPTY bridge shall be sent apply to all other parties connected to the MPTY bridge, except where a single remote party is to be selected for a private communication.

As a consequence of this assumption, after the MPTY is split (to establish a private communication) it only contains only one remote party. However, the end state for disconnection of or by that remaining remote party is shown as A-B ACTIVE / MPTY HELD. This is to indicate that the disconnection by a single remote party will not necessarily cause the MPTY call to be released. This will-only happen only when that remote party is the only remaining party in the MPTY call.

Party A is the subscriber controlling the MPTY call (serviced mobile subscriber). Party B is the first remote party called. Party C is the second remote party called.

Remote parties are disconnected by the generic disconnect/release procedure. Any scenario requiring disconnection of remote parties shown in the SDL diagrams but not explicitly shown in the flow diagrams shall follow the procedure shown in the flow diagrams for similar scenarios.

Functions to be performed by the fixed ISDN (for example hold authorizations examination) are not shown in the information flow; only the functions to be performed by the PLMN are shown.

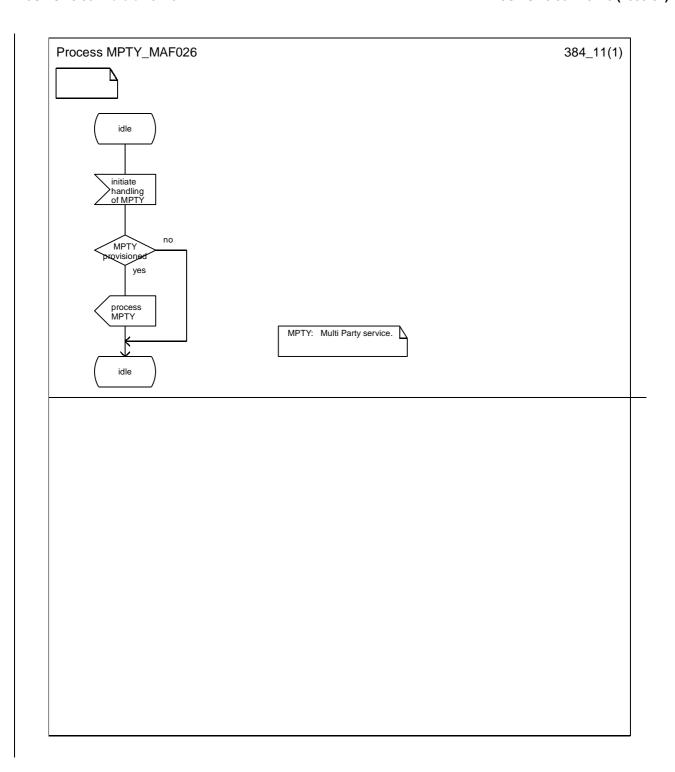
It is assumed that the MPTY Multi Party bridge is located in the MSC.

In the SDL diagrams a two dimensional state in conjunction with call hold is used: (active, hold request).

- The first dimension is a normal basic call state "active".
- The second dimension is "hold request" (abbreviated hold req) meaning that a request has been made for the hold function.

To avoid having two calls on hold at the same time the reception of the retrieve request is supervised by <u>a retriever</u> timer T as defined in TS 23.083.

Note that while the MPTY Multi Party is on hold, the remote parties can continue to communicate with each other.



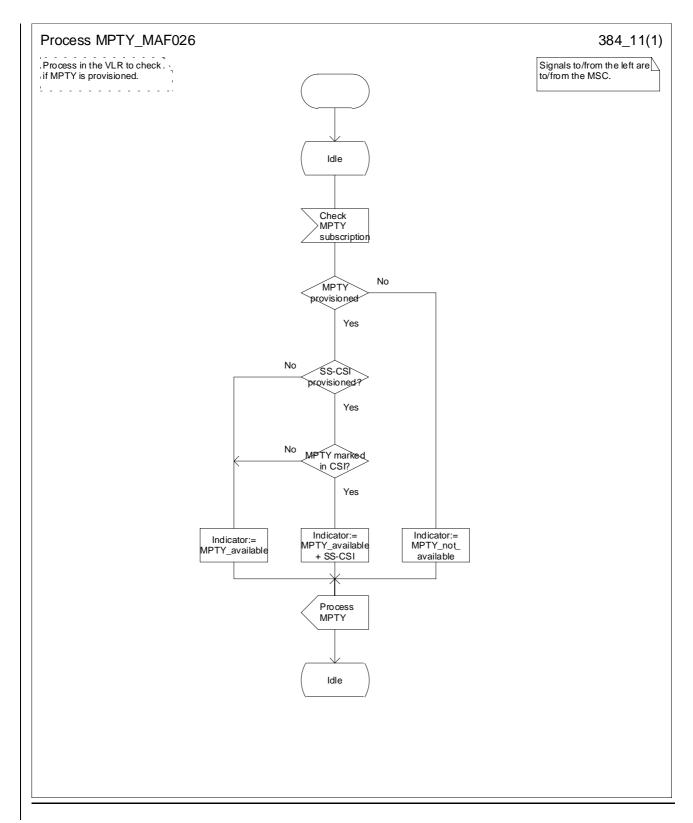
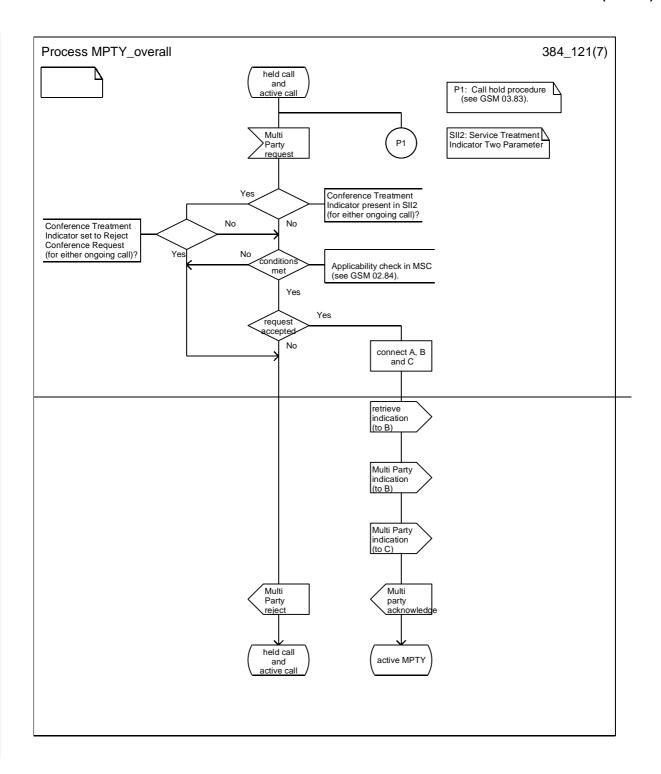


Figure 1.1: MAF026 Multi Party service related authorisations examination (VLR)



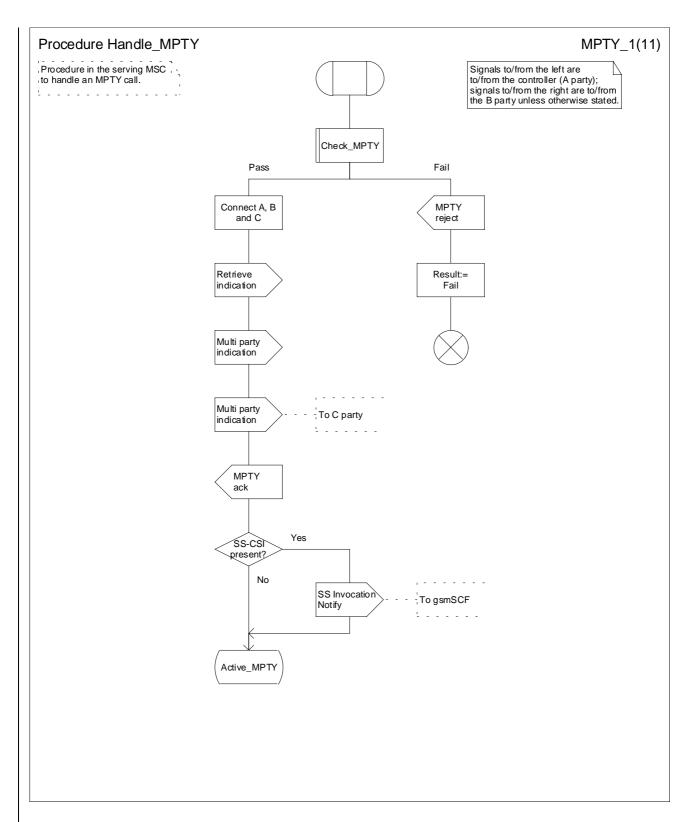
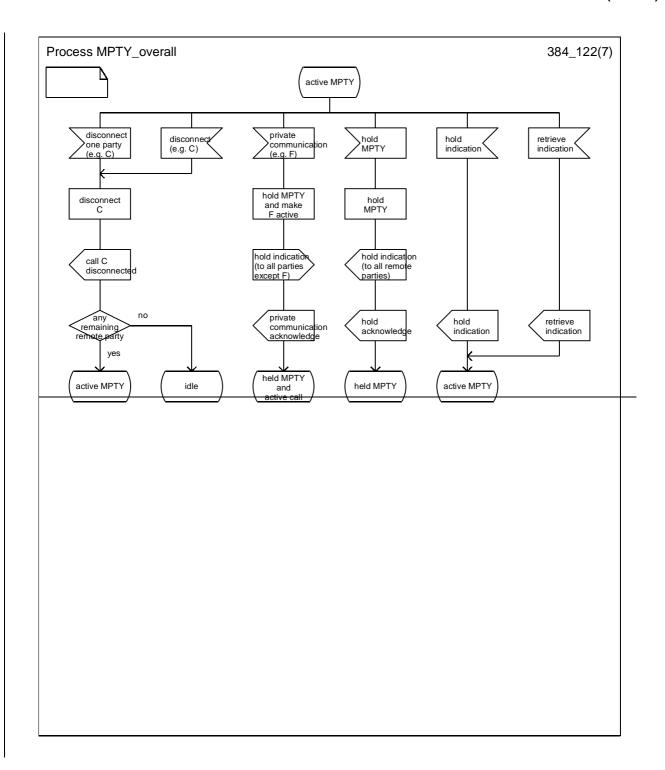


Figure 1.2 (sheet 1 of 117): Procedure Handle MPTYOverall SDL diagram of Multi Party service



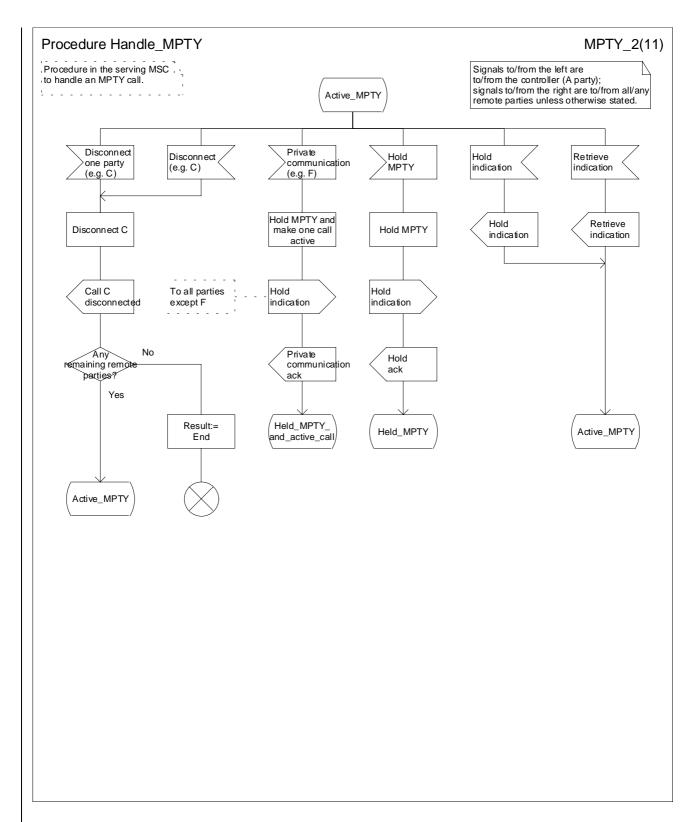
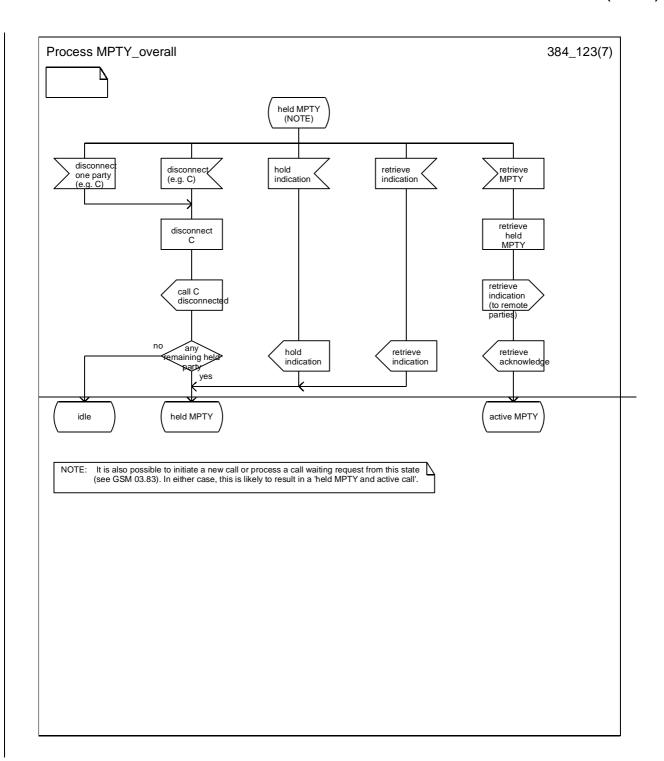


Figure 1.2 (sheet 2 of 117): Procedure Handle MPTYOverall SDL diagram of Multi Party service



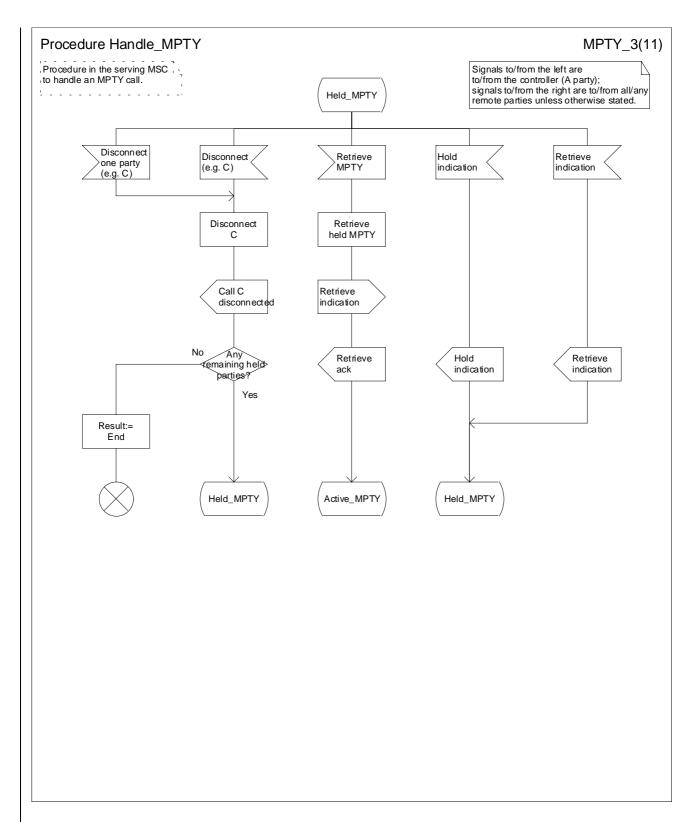
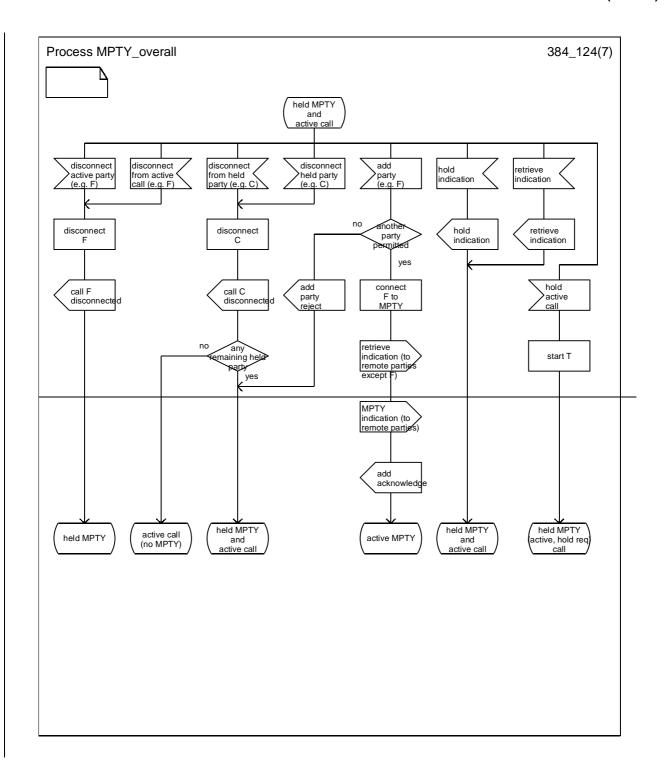


Figure 1.2 (sheet 3 of 117): Procedure Handle MPTYOverall SDL diagram of Multi Party service



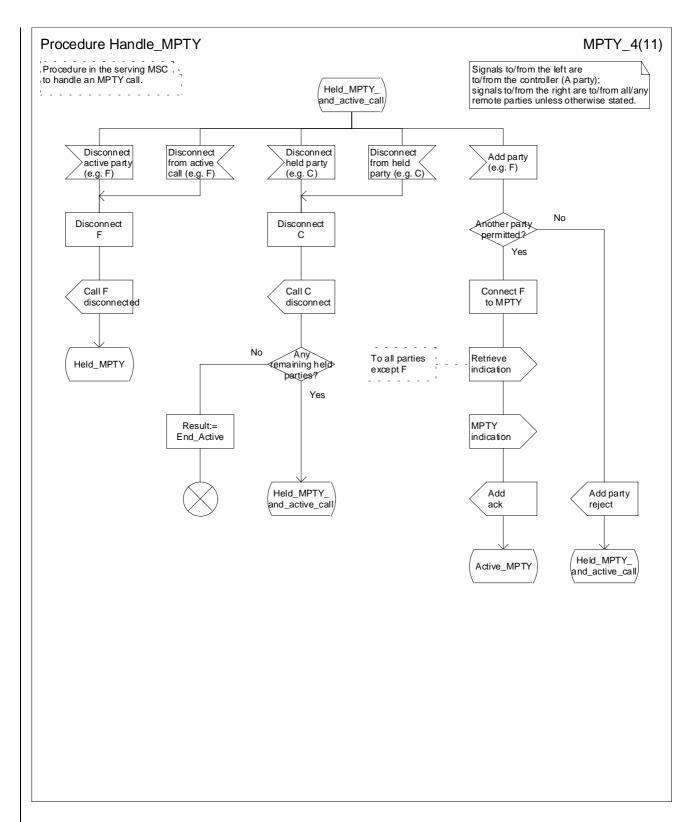
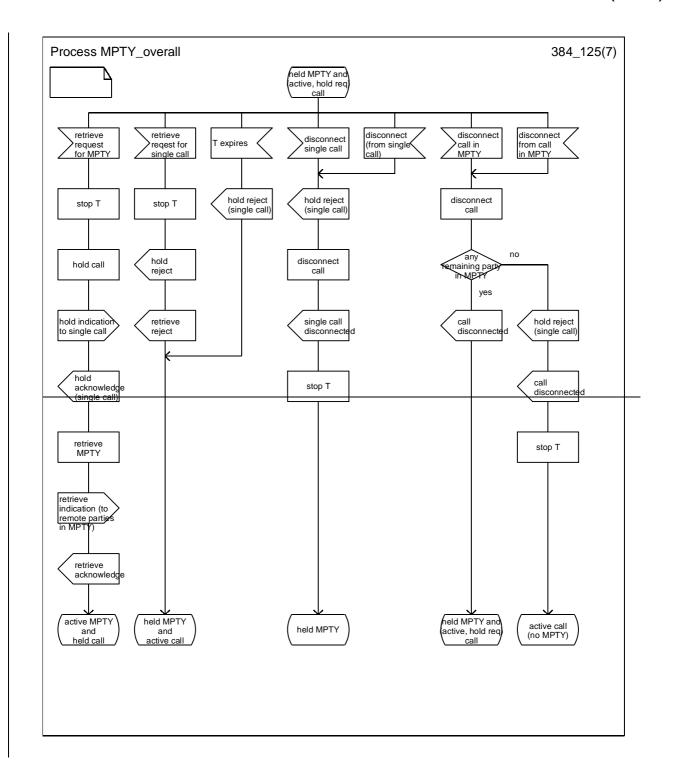


Figure 1.2 (sheet 4 of 117): Procedure Handle MPTYOverall SDL diagram of Multi Party service



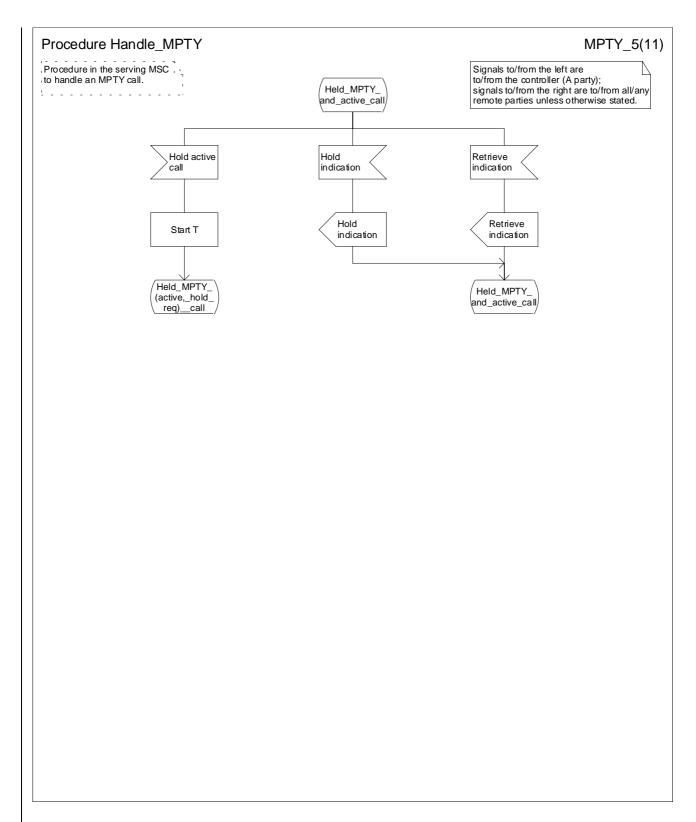
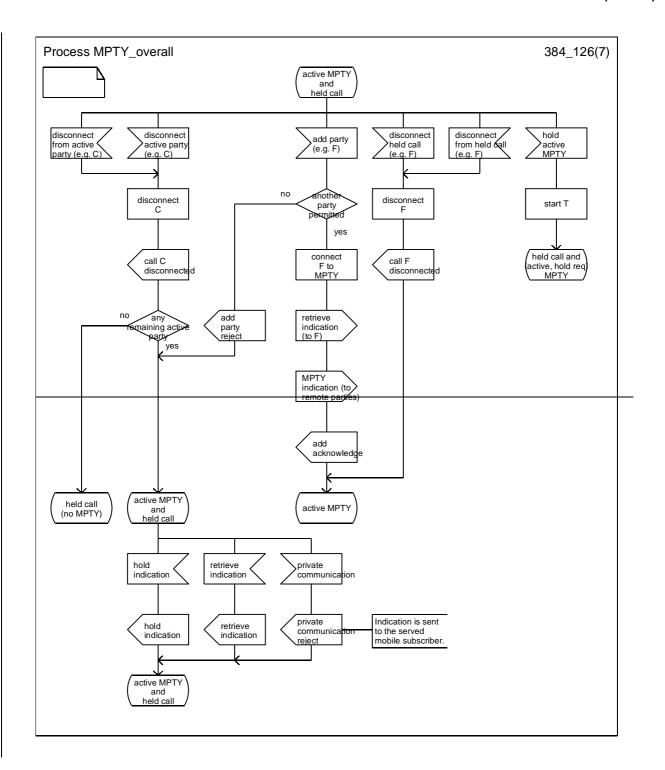


Figure 1.2 (sheet 5 of 117): Procedure Handle MPTYOverall SDL diagram of Multi Party service



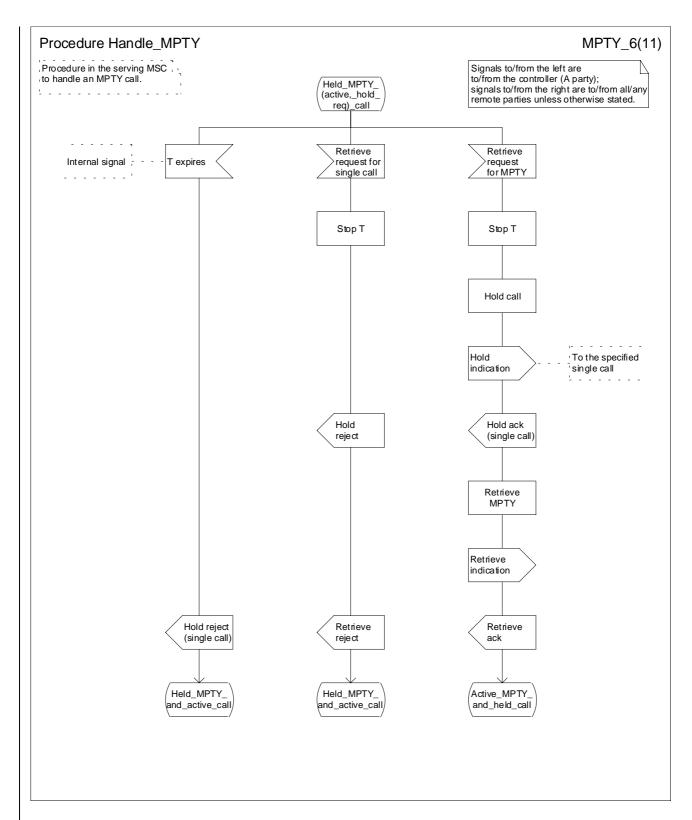
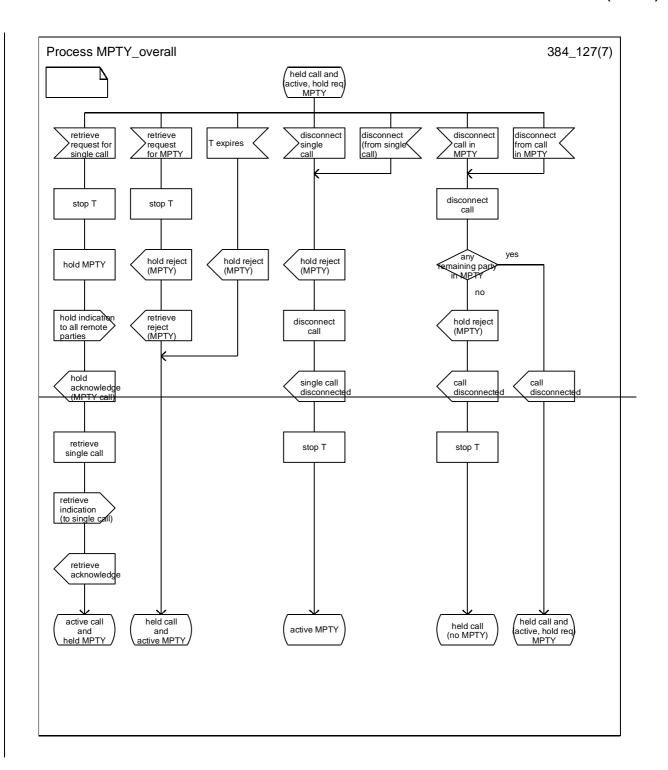


Figure 1.2 (sheet 6 of 117): Procedure Handle MPTYOverall SDL diagram of Multi Party service



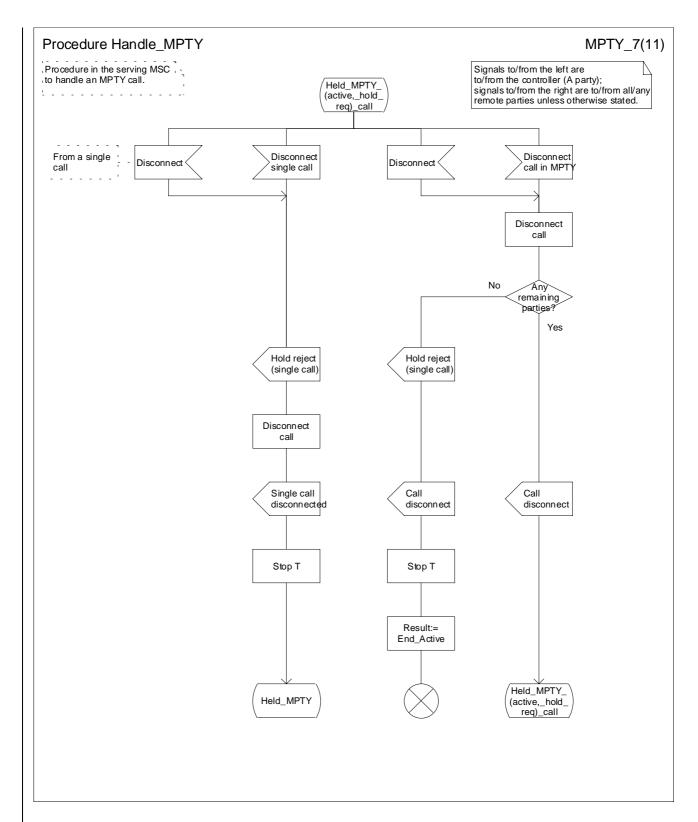


Figure 1.2 (sheet 7 of 117): Procedure Handle MPTYOverall SDL diagram of Multi Party service

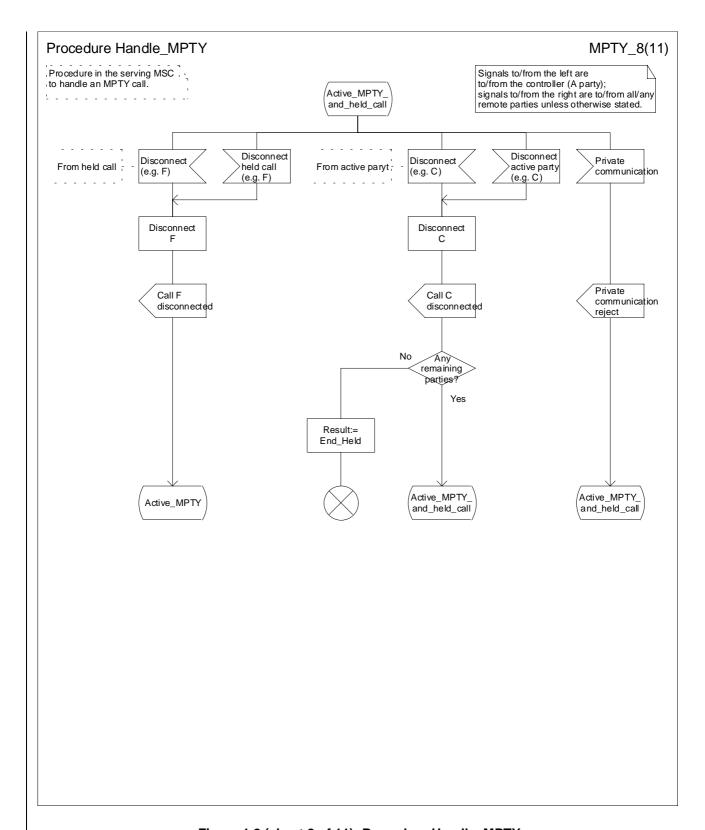


Figure 1.2 (sheet 8 of 11): Procedure Handle MPTY

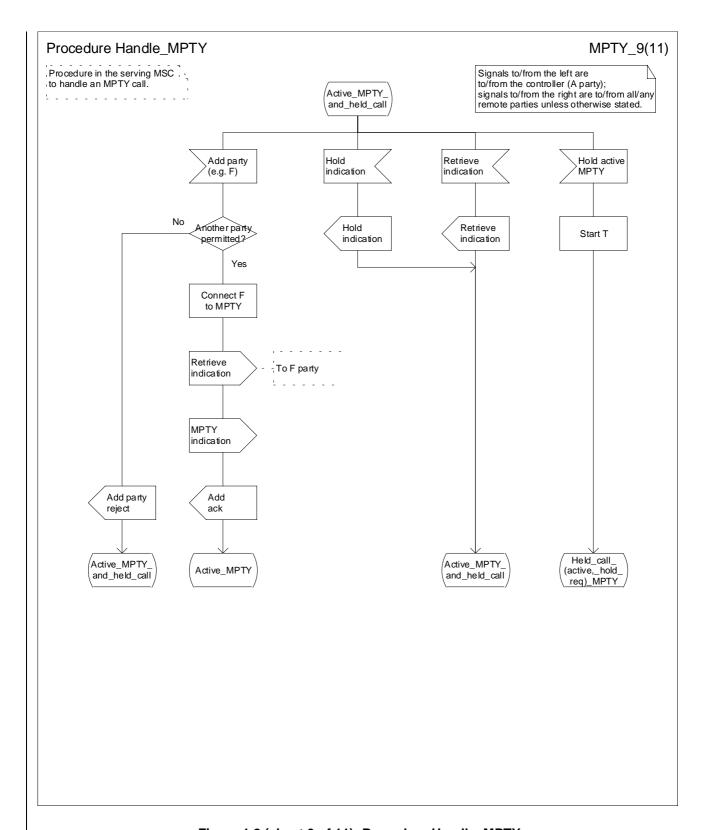


Figure 1.2 (sheet 9 of 11): Procedure Handle MPTY

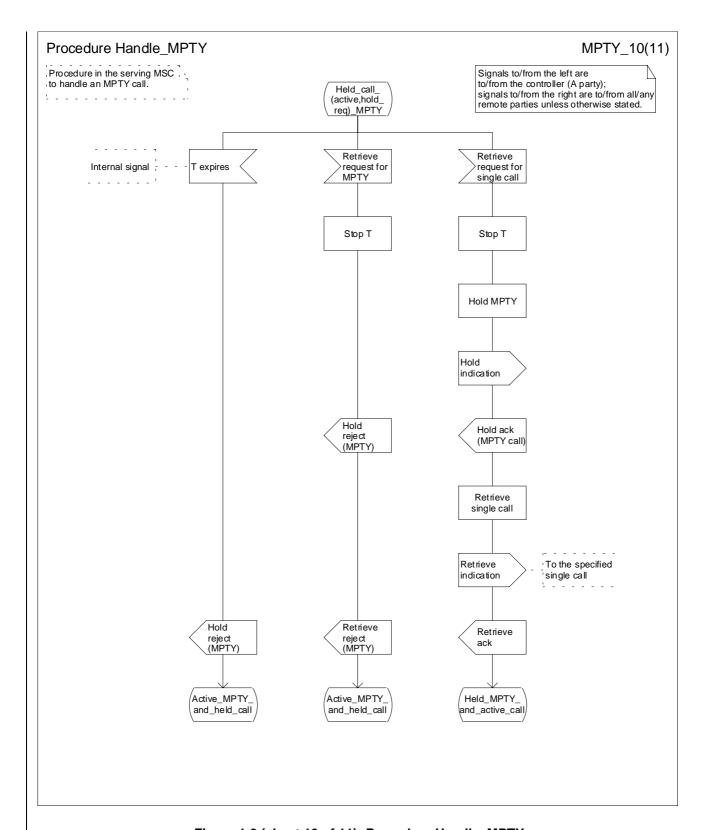


Figure 1.2 (sheet 10 of 11): Procedure Handle MPTY

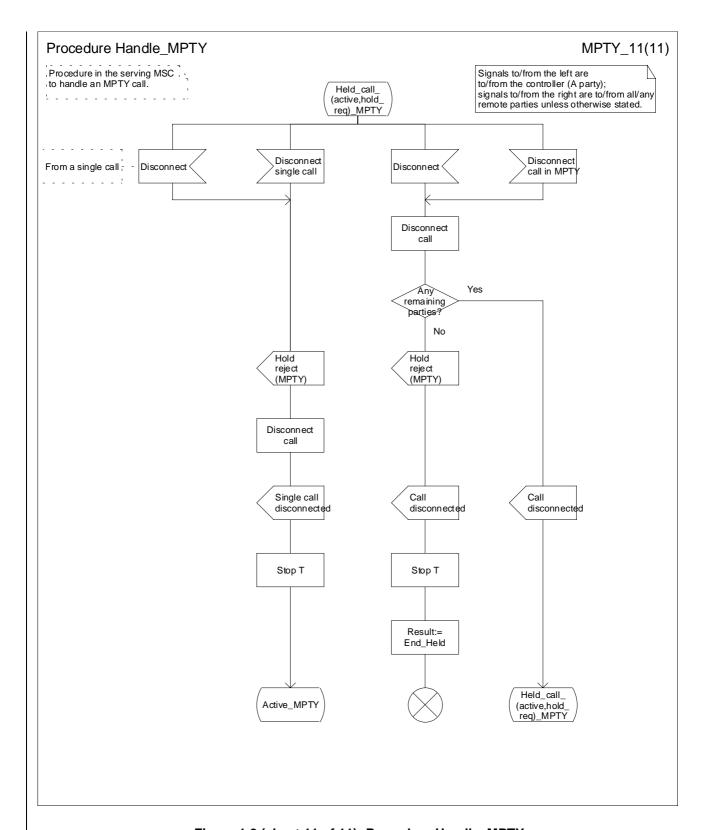


Figure 1.2 (sheet 11 of 11): Procedure Handle MPTY

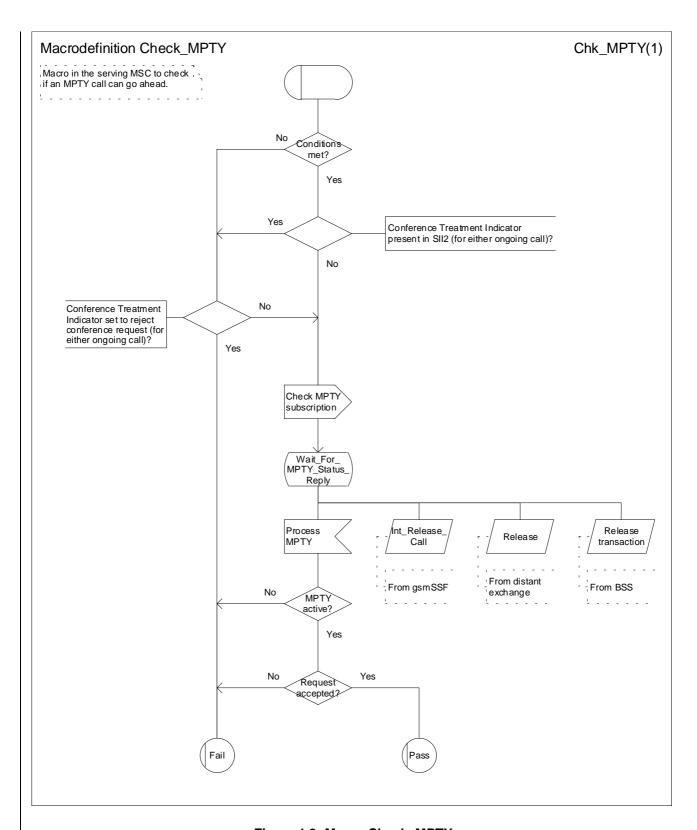


Figure 1.3: Macro Check MPTY

CHANGE REQUEST												
*	23.	091	CR 0	03	æ	rev	-	¥	Current vers	sion: 3	.2.0	*
For <u>HELP</u> on using this form, see bottom of this page or look at the pop-up text over the x symbols.												
Proposed change affects: (U)SIM ME/UE Radio Access Network Core Network ▼												
Title: 第	Enh	ancer	nent of E	CT SD	Ls and C	CAMEL	func	tion	ality.			
Source: #	CN4											
Work item code: ₩	TEI								Date: ₩	4/12/0	0	
Category: Ж	С								Release: #	REL-4	ļ	
	F A E C Detaile	(ess (corr (Add (Fur (Edi ed exp	the follownential corniesponds lition of feational motorial modellanations BGPP TR	rection) to a correcture), odification of the a	rection in on of feat) lbove cate	ure)		lease	Use <u>one</u> on 2 R96 R97 R98 R99 REL-4 REL-5	f the follow (GSM PI (Release (Release (Release (Release (Release	hase 2) e 1996) e 1997) e 1998) e 1999) e 4)	eases:
Reason for change	· ¥	Linor	integrat	ing EC	T into the	s Subs	FSN	M nr	ocess in 3G	TS 23 01	I R it ic	
Reason for Change	. . ••	nece		convert	the orig	inal "o	verall	ı" SE	OLs into a pro			Also,
Summary of chang	Changed the "overall SDLs" into a proper procedure, added CSI interactions (to align with 23.078) and updated references from GSM documents to 3GPP TSs. Some correcting of references and grammar have also been done.											
Consequences if not approved:	ж	This	TS will b	e out of	f line witl	n 23.0	78.					
Clauses affected:	ж	2, 3.2	2, 4.1, 4.	2.1, 4.2	.2, 4.2.3	, 4.4						
Other specs affected:	#	X Ot	her core est specif &M Spec	specifications	cations	*	23.0	018,	23.078			
Other comments:	ж											

**** First Modified Section ****

2 References

The following documents contain provisions which, through reference in this text, constitute provisions of the present document.

- References are either specific (identified by date of publication, edition number, version number, etc.) or non-specific.
- For a specific reference, subsequent revisions do not apply.
- For a non-specific reference, the latest version applies.
- A non-specific reference to an ETS shall also be taken to refer to later versions published as an EN with the same number.

	[1]	<u>3GPP</u> TR 21.905: "3G Vocabulary".
	[2]	3GPP TS 23.083: "Call Waiting (CW) and Call Hold (HOLD) supplementary services - Stage 2".
	[3]	3GPP TS 24.008: "Mobile ₱Radio ₱Interface ₱Layer 3 specification; Core Network Protocols - Stage 3".
[[4]	T/S 22 21 (version 9)EN 300 368: "Integrated Services Digital network (ISDN); Explicit Call Transfer (ECT) supplementary service; Functional capabilities and information flows".
	[5]	DE/SPS-6001.22 (version 9)EN 300 356-14: "Integrated Services Digital network (ISDN); Explicit Call Transfer (ECT) supplementary service; Signalling System No. 7; Integrated services digital network User Part (ISUP) protocol ISDN User Part (ISUP) version 3 for the international interface; Part 14: Explicit Call Transfer (ECT) supplementary service".

**** Next Modified Section ****

3GPP TS 23.011: "Technical realization of Supplementary Services".

3.2 Abbreviations

In addition to those below, abbreviations used in the present document are listed in 3GPP TR 21.905 11.

ECT: Explicit Call Transfer supplementary service

3GPP TS 23.018: "Basic Call Handling".

LI: Line Identity
NI: Notification Ind

NI: Notification Indicator Rdn: Redirection number

RdnB: Redirection number of the party B
RdnD: Redirection number of the party D

4 Explicit Call Transfer (ECT)

4.1 Functions

The following function has been identified for the explicit call transfer service:

MAF027

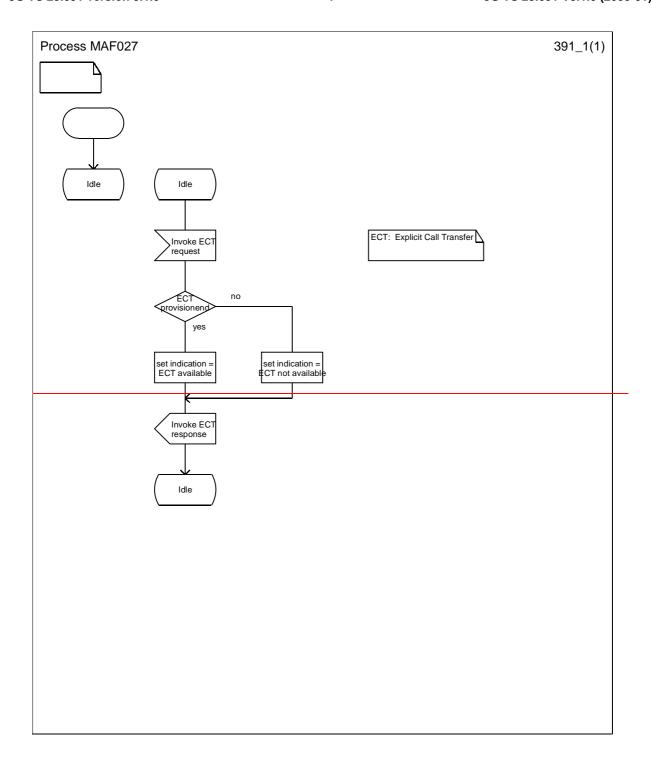
Explicit Call Transfer related authorizations examination

The ability of a PLMN component to determine the authorizations relating to explicit call transfer. See figure 1.

Location: VLR

Within the authorization examinations diagram, the messages shown to and from the left are to and from the MSC.

After receiving a "invoke ECT request" the VLR will check if the Explicit Call Transfer service is provisioned for the service subscriber. If the service is provisioned the VLR send back to the MSC "Explicit Call Transfer available". If the service is not provisioned the VLR will send back to the MSC "Explicit Call Transfer not available". When the response has been sent back to the MSC the process will return to the idle state.



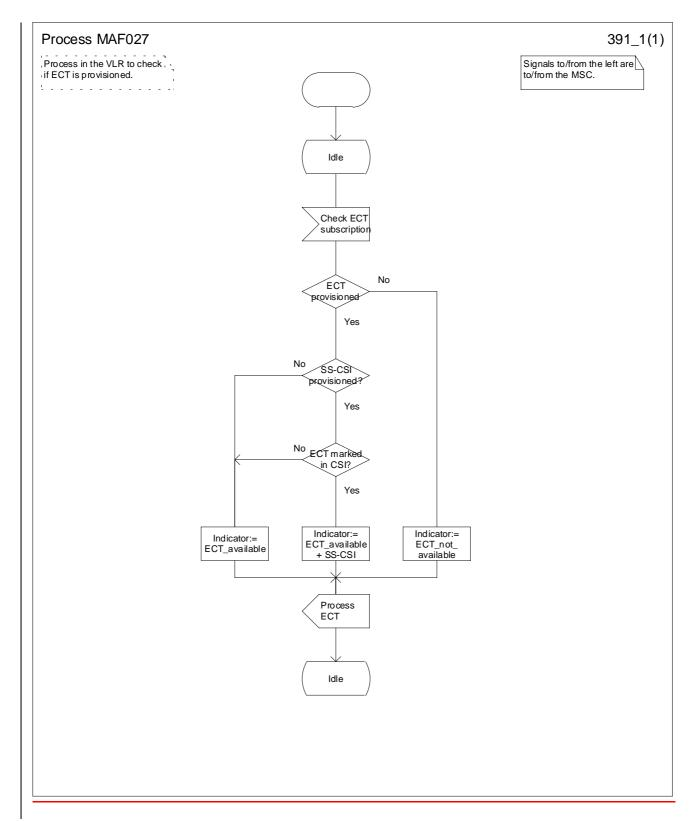


Figure 1: Explicit Call Transfer related authorizations examination (VLR)

4.2 Overall-SDL-diagrams and information flows

4.2.1 General description

The overall SDL diagrams represent the network as a whole. The overall SDL diagrams procedures

Handle ECT Active and Handle ECT Alerting show the status behaviour of the service as perceived by the served mobile subscriber, as well as the status as perceived and by any of the other parties involved in the transfer. Besides this, the overall SDL diagrams These procedures and the macro Check ECT show the actions to be taken by the network and the information provided by the network to the users.

Within the overall SDL-diagrams, messages to and from the served mobile subscriber are indicated to and from the left, whereas messages to and from remote parties are indicated to and from the right.

The following states for the invocation of the ECT supplementary service are defined:

- a) First Call (Active, Held), Second Call (Active, Idle);
- b) Second Call (Active, Held), First Call (Active, Idle);
- eb) First Call (Active, Held), Second Call (Call Delivered, Idle).

These two dimensional states are also used in the SDLs and information flows:

- the first dimension is a normal basic call state "active" or "call delivered";
- the second dimension is "held" meaning that the call is set on hold.

NOTE: The call state "call delivered" means that an ALERT<u>ING</u> message has been sent to received in the MS, but no ANSWER MESSAGE Message (ANM) is has been received.

In the information, flows it is assumed that the served subscriber is a mobile subscriber and that the other parties are mobile or fixed subscribers.

Party A is the subscriber controlling the Explicit Call Transfer Call (served mobile subscriber). Party B is the first remote party called. Party C is the second remote party called.

The served party is disconnected by the generic disconnect/release procedure after a successful transfer request. The connection of the remote partiesy ealls in a new call (transferred call) is located in the <u>served subscriber's MSC</u>.

The <u>first figures of the information flows in (figures 4 and 7)</u> show the unsuccessful case <u>of the transfer request (i.e. the</u> check in the VLR or in the MSC fails).

The <u>information flows in second figures</u> (figures 5 and 8) show the successful case of the transfer request.

4.2.2 ECT (both calls answered)

After receipt of a ECT request from the served subscriber, the MSC/VLR will check if the Explicit Call Transfer supplementary service is provisioned for the served subscriber (see also MAF027).

If the ECT Supplementary Service is provisioned, then the MSC/VLR will check if the transfer is barred by virtue of call states or supplementary service interactions (see also figure 3 and subclause 4.3).

If there are no such barring causes then the MSC/VLR also checks if CUG restrictions are infringed (see also figure 3 and subclause 4.3).

If the outcome of these checks are successful and the loop prevention option is supported, an endless loop prevention check shall be performed according to T/S 22 21 (version 9) and DE/SPS6001.22 (version 9).

If the result of this check is also successful the both calls shall be connected in the MSC (without including the served subscriber in this connection), the held party will be retrieved and both remote parties will be notified that call transfer was done.

With this notification the both subscribers will be informed about the state of the other remote party in which call transfer was done ("call transferred, active") and if possible about the identity (Redirection number) of each other (for details see also subclause 4.3).

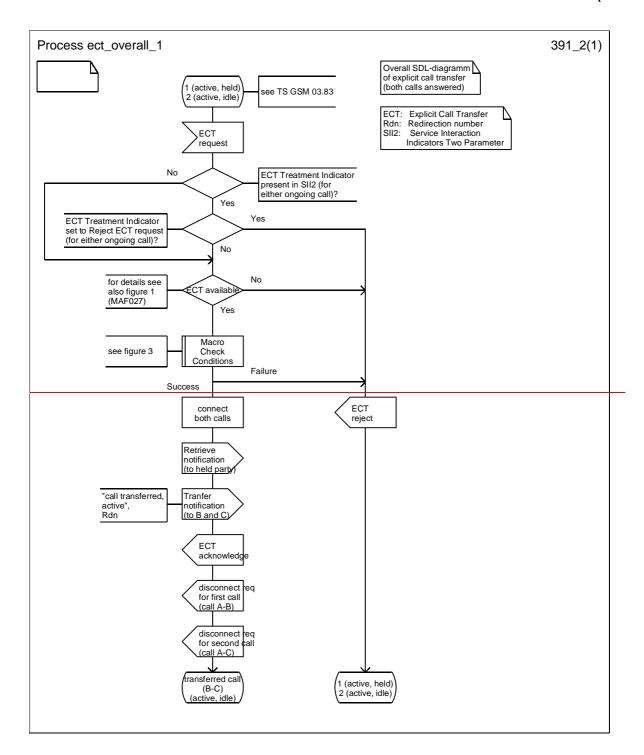
After that the served mobile subscriber will be disconnected from both calls.

If the checks fail the ECT request will be rejected and the two calls remain in the call states in which they were before ECT was attempted.

The <u>overall-SDL</u> for <u>the procedure Handle_ECT_Active</u> (Explicit Call Transfer_ (both calls <u>are have been</u> answered) is shown in figure 2.

The checks **if of whether** Explicit Call Transfer is barred or not are shown in figure 3.

The corresponding information flows are given in figure 4 and figure 5.



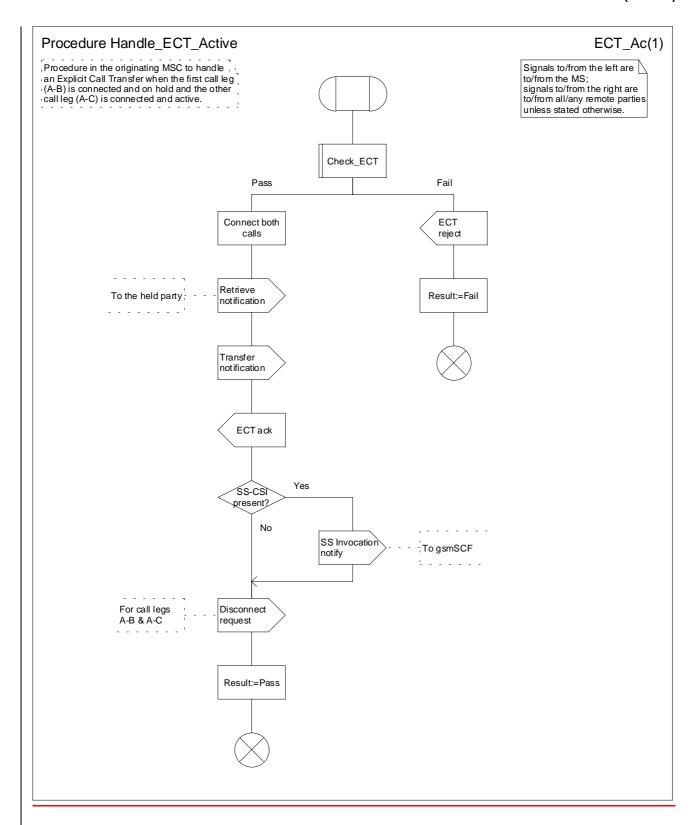
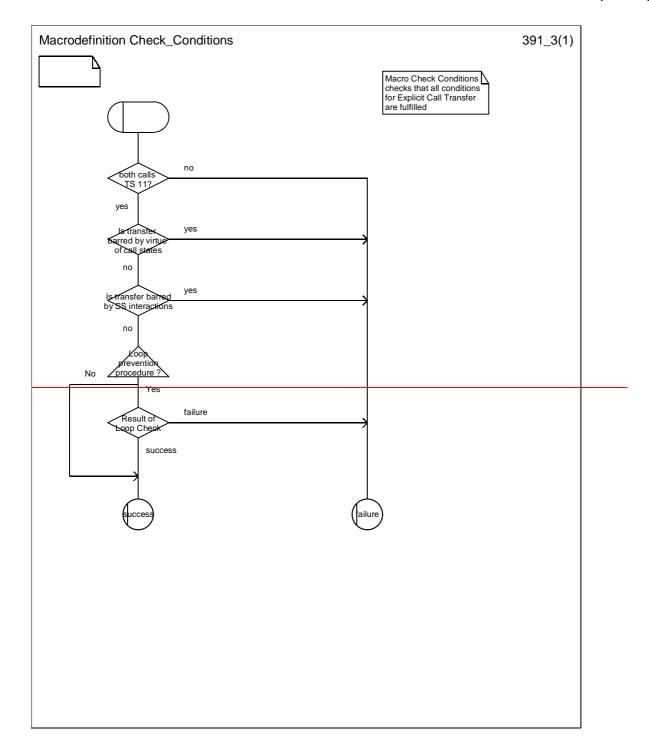


Figure 2: Procedure Handle ECT ActiveOverall SDL-diagram of Explicit Call Transfer (both calls answered)



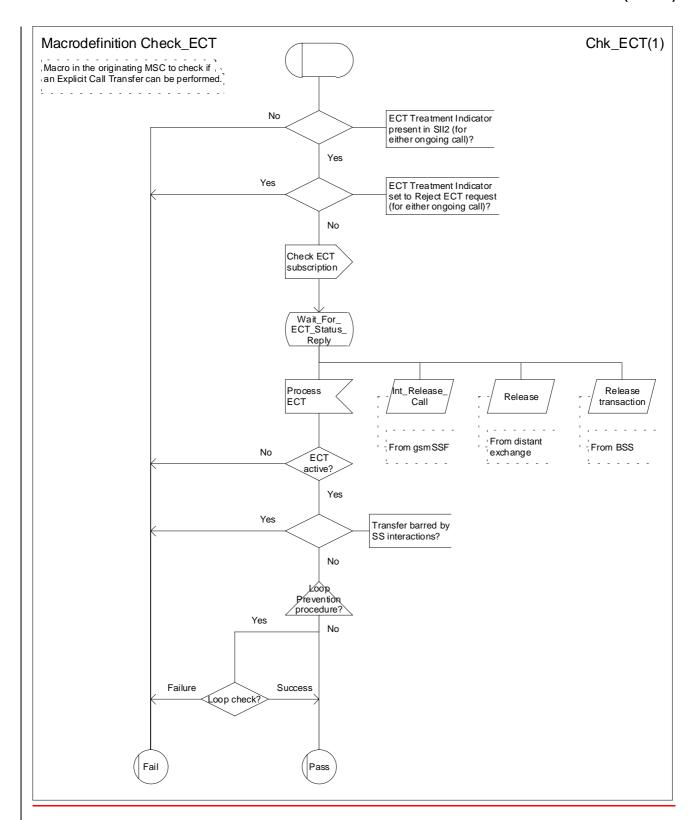


Figure 3: Macro Check <u>ECT-Conditions</u>

4.2.3 ECT (one call answered, the other alerting)

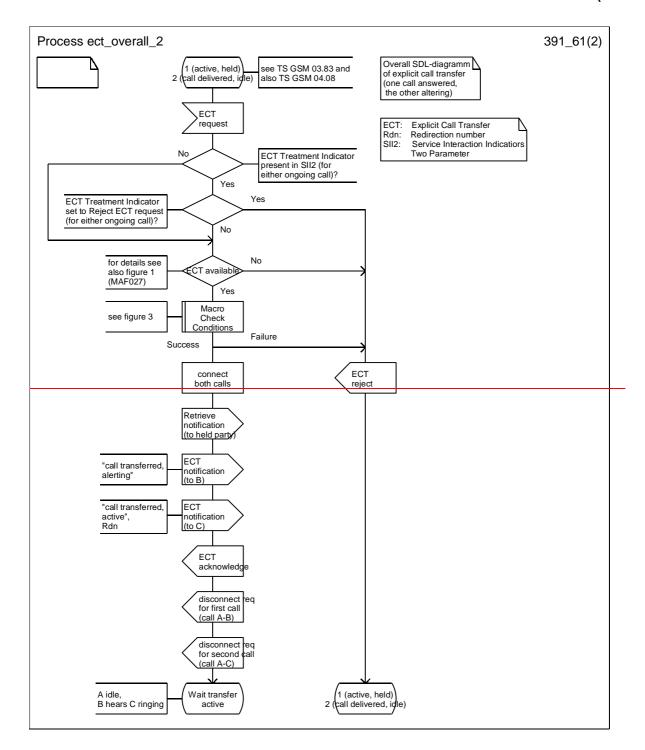
In this case, generally the same procedures will apply as in the other case (both calls answered). The same checks shall be performed and if all checks are fulfilled both calls shall be connected together (without including the served subscriber in this connection). After the connection of the both calls, both subscriber (B and C) will be notified about the call transfer invocation in the same way as in the case where the two calls are answered.

The transfer notification to the subscriber B will include the information that the transfer was done in the altering state of subscriber C ("call transferred, alerting"). After receipt of the answer message from subscriber C, the subscriber B will be notified again, indicating that answer has taken place subsequent to the alerting transfer ("call transferred, active").

The <u>overall-SDL</u> for <u>the procedure Handle_ECT_Alerting</u> (Explicit Call Transfer_- (one call answered, the other alerting) is shown in figure 6.

The checks of whether Explicit Call Transfer is barred or not are shown in figure 3.

The corresponding information flows are given in figure 7 and figure 8.



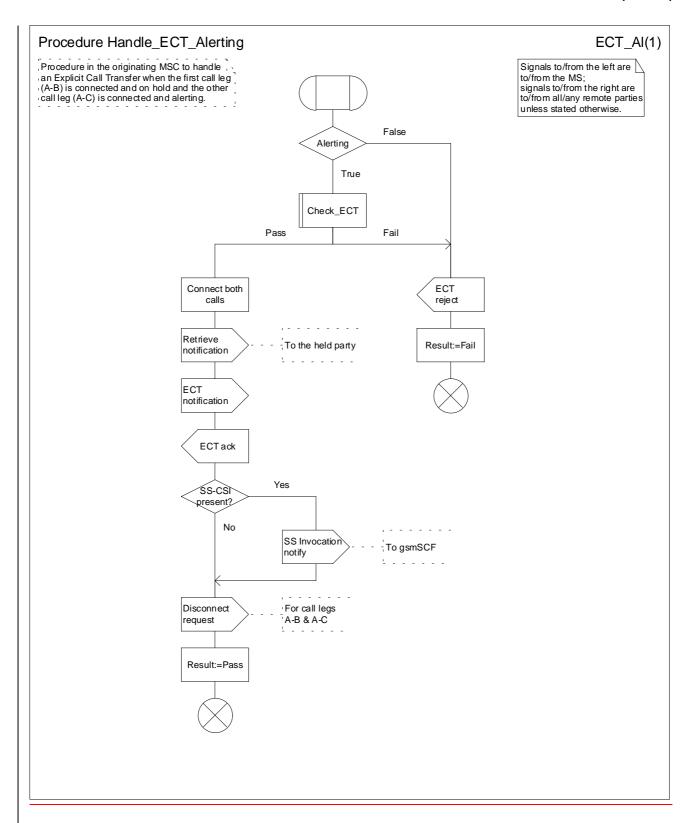


Figure 6: Procedure Handle ECT AlertingOverall SDL-diagram of explicit call transfer (one call answered, the other alerting)

(page 1 of 21)

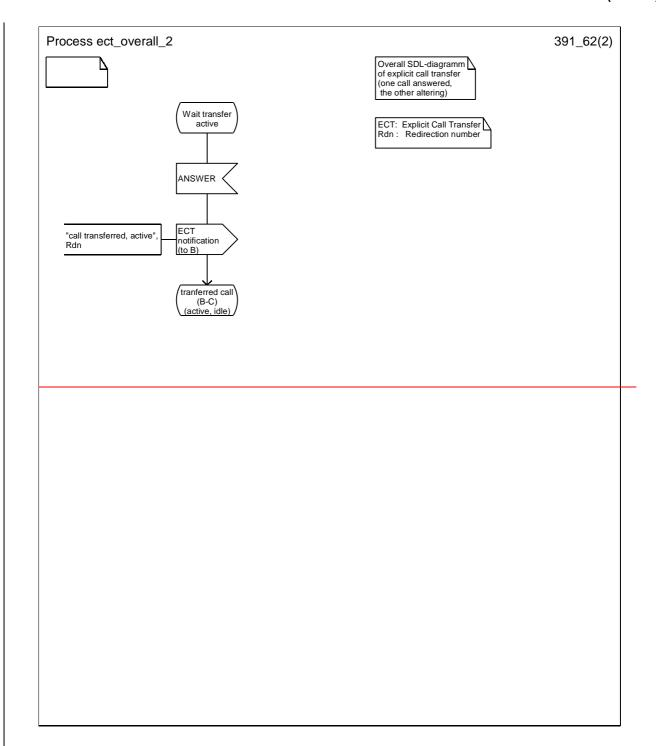


Figure 6: Overall SDL-diagram of explicit call transfer (one call answered, the other alerting) (page 2 of 2)

4.4 Information stored in the HLR

The following logical states are applicable for the Explicit Call Transfer service (refer to GSM 03.11 3GPP TS 23.011 61 for an explanation of the notation):

Provisioning State	Registration State	Activation State	HLR Induction State
(Not Provisioned,	Not Applicable,	Not Active,	Not Induced)
(Provisioned,	Not Applicable,	Active and Operative,	Not Induced)

The HLR shall store the logical state of the Explicit Call Transfer service (which shall be one of the valid states listed above) on a per subscriber basis.