3GPP TSG_CN Plenary Meeting #9, Oahu, Hawaii 20th – 22nd September 2000.

Source:	TSG_N WG2
Title:	CRs to R99 Work Item CAMEL phase 3 - corrections to 23.078
Agenda item:	8.2.2
Document for:	APPROVAL

Introduction:

This document contains 15 CRs on R99 Work Item **CAMEL phase 3** that has been agreed by TSG_N WG2, and is forwarded to TSG_N Plenary meeting #9 for approval.

Spec	CR	Rev	Doc-2nd-Level	Phase	Subject	Cat	Ver_C	Ver_N
23.078	192		N2-000287	R99	Editorial corrections and enhancements	D	3.5.0	3.6.0
23.078	203	1	N2-000342	R99	Move of processing rules for GPRS context.	D	3.5.0	3.6.0
23.078	134	4	N2-000327	R99	Interworking of Call Forwardings and new CAMEL3 trigger detection points	F	3.4.0	3.6.0
23.078	137	4	N2-000418	R99	E-parameter handling of distinct CAP dialogues/TDPs	F	3.5.0	3.6.0
23.078	185	1	N2-000336	R99	Addition of the Handle_FCI_GPRS procedure	F	3.5.0	3.6.0
23.078	186		N2-000275	R99	Correction to Procedure CAMEL_ICH_MSC_INIT	F	3.5.0	3.6.0
23.078	187	1	N2-000358	R99	Transfer of Procedure Check_CD_SII2 from TS 23.072	F	3.5.0	3.6.0
23.078	188	2	N2-000411	R99	Update of References for the Location Information IE	F	3.5.0	3.6.0
23.078	190		N2-000283	R99	Removal of duplicate SGSN address/number from IDP-GPRS	F	3.5.0	3.6.0
23.078	191		N2-000286	R99	Clean-up the Monitoring state User Interaction	F	3.5.0	3.6.0
23.078	193	1	N2-000335	R99	GPRS Change of Position Procedure for Session and Context	F	3.5.0	3.6.0
23.078	194	3	N2-000438	R99	Corrections on GPRS	F	3.5.0	3.6.0
23.078	198	3	N2-000378	R99	Location Number GPRS	F	3.5.0	3.6.0
23.078	200	7	N2-000439	R99	ACR/AC supervision for GPRS	F	3.5.0	3.6.0
23.078	201	1	N2-000326	R99	Correction to Proceure CAMEL_Modify_CUG_Info	F	3.5.0	3.6.0

3GPP TSG CN WG2#12 Helsinki, Finland 17 - 21 July 2000

e.g. for 3GPP use the format TP-99xxx or for SMG, use the format P-99-xxx

			REQI	JEST			ile at the bottom of ti to fill in this form cor	
		23.078	CR	192		Current Versi	on: <u>3.5.0</u>	
GSM (AA.BB) or 3G	(AA.BBB) specifica	ation number \uparrow		↑ CR	? number as	allocated by MCC	support team	
For submission t	eeting # here ↑	for infor		X		strate non-strate	gic use o	only)
Form	m: CR cover sheet, ve	rsion 2 for 3GPP and SMG	The latest	version of this fo	orm is availab	ble from: ftp://ftp.3gpp.c	org/Information/CR-Form	n-v2.doc
Proposed chang (at least one should be m		(U)SIM	ME	U	JTRAN /	Radio	Core Networ	k X
Source:	N2					Date:	30.06.2000	
Subject:	Editorial cor	rections and enha	ancemer	nts				
Work item:	CAMEL Pha	ase 3						
Category:FA(only one categoryshall be markedCwith an X)D	Addition of	modification of fea		lier releas	Se X	Release:	Phase 2 Release 96 Release 97 Release 98 Release 99 Release 00	X
Reason for change:	Various edito	orial correction and	enhancer	ments				
Clauses affected	l: 4.6.9.1	<mark>.2, 7.6.3.2.2, 7.6.</mark> 5	5.2.2					
affected:		cifications	-	$\begin{array}{l} \rightarrow \text{ List of } (\\ \rightarrow \text{ List of } () \end{array}$	CRs: CRs: CRs:			
Other comments:								

4.6.9 HLR to GMSC information flows

4.6.9.1 Send Routeing Info ack

4.6.9.1.1 Description

This IF is specified in 3G TS 23.018 [3] and is used by the HLR to transfer the requested routeing information to the GMSC.

4.6.9.1.2 Information Elements

Send Routeing Info ack contains the following CAMEL specific IE:

Information element name	Required	Description
Location Information	C	This IE indicates the location of the served subscriber.
O-CSI	С	This IE identifies the subscriber as having originating CAMEL services.
		Shall be sent if O-CSI is active, and CFU or CFNRc has been invoked, or if both O-CSI and T-CSI are active.
D-CSI	C	This IE identifies the subscriber as having originating CAMEL dialled services.
		Shall be sent if D-CSI is active, and CFU or CFNRc has been invoked, or if both D-CSI and T-CSI are active.
Subscriber State	С	This IE indicates the status of the MS. The possible values of the IE are:
		- CAMELBusy: The VLR has indicated that the MS is engaged on a transaction for a mobile originating or terminated circuit-switched call.
		- NetworkDeterminedNotReachable: The VLR has indicated that the network can determine from its internal data that the MS is not reachable.
		 AssumedIdle: The VLR has indicated that the state of the MS is neither "CAMELBusy" nor "NetworkDeterminedNotReachable".
		- NotProvidedFromVLR: The VLR did not provide any information on subscriber state even though it was requested.
T-CSI	С	This IE identifies the subscriber as having terminating CAMEL services.
		Shall be sent if T-CSI is active and no Suppress T-CSI indicator is present in the SRI.
Basic Service Code	С	This IE indicates the type of basic service i.e., teleservice or bearer service.
CUG Subscription Flag	С	This IE indicates if the called party has a CUG subscription. It shall only be sent if the T-CSI is active and included in the Send Routing Information ack.

C Conditional (The IE shall be sent, if available).

Location Information contains the following information:

Information element name	Required	Description
Location Number	С	See 3G TS 23.018 [3]. The IE shall be sent, if available and indicated by Subscriber Information in Send Routeing Information ack indicator.
CellGlobalIdOrServiceAreaIdOrL AI	С	See 3G TS 23.018 [3]. The IE shall be sent, if available and indicated by Subscriber Information in Send Routeing Information ack indicator.
Geographical Information	С	See 3G TS 23.018 [3]. The IE shall be sent, if available and indicated by Subscriber Information in Send Routeing Information ack indicator.
Geodetic Information	С	See 3G TS 23.018 [3]. The IE shall be sent, if available and indicated by Subscriber Information in Send Routeing Information ack indicator.
Age Of Location Information	С	See 3G TS 23.018 [3]. The IE shall be sent, if available and indicated by Subscriber Information in Send Routeing Information ack indicator.
VLR number	С	See 3G TS 23.018 [3].
Selected LSA Identity	С	See 3G TS 23.018 [3]. The IE shall be sent, if available and indicated by Subscriber Information in Send Routeing Information ack indicator.

C Conditional (The IE shall be sent, if available. Further conditions are in the description column).

O-CSI is defined in subclause 4.3.1.

D-CSI is defined in section-subclause 4.3.2.

T-CSI contains the following information:

Information element name	Required	Description
gsmSCF Address	М	This IE is described in subclause 4.3.3.
Service Key	М	This IE is described in subclause 4.3.3.
Default Call Handling	М	This IE is described in subclause 4.3.3.
TDP List	М	This IE is described in subclause 4.3.3.
CAMEL Capability Handling	С	This IE is described in subclause 4.3.3. If this IE is absent, this indicates that CAMEL phase 1 is asked.

M Mandatory.

C Conditional.

- Next modified section -

7.6.3 HLR to VLR information flows

•••

7.6.3.2 Insert Subscriber Data

7.6.3.2.1 Description

This IF is specified in 3G TS 29.002 [4] and is used by the HLR to insert subscriber data in the VLR.

7.6.3.2.2 Information Elements

The Insert Subscriber Data contains the following CAMEL specific IE for MO SMS:

Information element name	Required	Description
SMS-CSI	С	This IE identifies the subscriber having MO SMS CAMEL services.

C Conditional (The IE shall be sent, if required).

SMS-CSI contains the following information:

Information element name	Required	Description
gsmSCF Address	М	See subclause 7.3.1.1.
Service Key	М	See subclause 7.3.1.2.
Default SMS Handling	М	See subclause 7.3.1.3.
CAMEL Capability Handling	М	See subclause 7.3.1.5.
SMS Triggers	М	See subclause 7.3.1.4. This IE is described in section x. It includes the following trigger:
		- SMS_Collected_Info

M Mandatory (the IE shall always be sent).

– Next modified section —

7.6.5 HLR – SGSN information flows

...

7.6.5.2 Insert Subscriber data

7.6.5.2.1 Description

This IF is specified in 3G TS 29.002 [4] and used by the HLR to insert subscriber data in the SGSN.

7.6.5.2.2 Information Elements

Insert Subscriber Data contains the following MO SMS specific IE:

Information element name	Required	Description
SMS-CSI	С	This IE identifies the subscriber having MO SMS CAMEL services.

C Conditional (The IE shall be sent, if required).

SMS-CSI contains the following information:

Information element name	Required	Description
gsmSCF Address	М	See subclause 7.3.1.1.
Service Key	М	See subclause 7.3.1.2.
Default SMS Handling	М	See subclause 7.3.1.3.
CAMEL Capability Handling	М	See subclause 7.3.1.5.
SMS Triggers	М	<u>See subclause 7.3.1.4.</u> This IE is described in section x. It includes the following trigger:
		SMS_Collected_Info

M Mandatory (The IE shall always be sent).

3GPP TSG CN WG2#12 Helsinki, Finland 17 - 21 July 2000

Document rev N2-000307 e.g. for 3GPP use the format TP-99xxx or for SMG, use the format P-99-xxx

	С	HANGE I	REQI	JEST		see embedded help t or instructions on how		
		23.078	CR	203r	1	Current Versi	on: <u>3.5.0</u>	
GSM (AA.BB) or 3G	(AA.BBB) specification	n number 1		↑ C	R number a	as allocated by MCC	support team	
For submission t	eeting # here ↑	for infor		X		strate non-strate	gic use o	nly)
Form	m: CR cover sheet, version	n 2 for 3GPP and SMG	The latest	version of this	form is avail	able from: ftp://ftp.3gpp.c	org/Information/CR-Forn	1-v2.doc
Proposed chang (at least one should be m		(U)SIM	ME	(UTRAN	/ Radio	Core Network	< <mark>X</mark>
Source:	N2					Date:	20 July 2000)
Subject:	Move of proce	ssing rules for	GPRS c	ontext.				
Work item:	CAMEL Phase	93						
Category:FA(only one categoryshall be markedCwith an X)D	Addition of fea	dification of fea		rlier relea		Release:	Phase 2 Release 96 Release 97 Release 98 Release 99 Release 00	X
<u>Reason for</u> <u>change:</u>	-	of the GPRS dia ilar DP processio	U		ved from	the 29.078 to th	e 23.078, as the	re
Clauses affected	6.4.4 GP	RS CAMEL Sce	enarios					
affected: (Other 3G core s Other GSM core MS test specific BSS test specifi O&M specificati	e specifications ations cations	-	$ \begin{tabular}{lllllllllllllllllllllllllllllllllll$	CRs: CRs: CRs:	29.078 CR 108	3	
<u>Other</u> comments:								

– Modified section —

6.4.4 GPRS CAMEL Scenarios

Two different scenarios are applicable for CAMEL control of GPRS.

Scenario 1:

Scenario 1 allows CAMEL control of the GPRS session and of multiple PDP contexts related to this session within a single GPRS dialogue.

Scenario 2:

Scenario 2 allows CAMEL control of single PDP contexts. Multiple PDP contexts are controlled in this scenario via multiple GPRS dialogues.

Scenario 1 and scenario 2 are mutually exclusive, i.e. it is not possible to use both for one GPRS session at the same time in one SGSN. A GPRS session is involved in GPRS CAMEL at one moment in time either by using scenario 1 or by using possible multiple instances of scenario 2. GPRS sessions in different SGSNs are independent from a CAMEL perspective.

A GPRS dialogue exists between gprsSSF and gsmSCF if at least one of the following conditions is fulfilled:

- There is at least one EDP armed.

- At least one report is pending.

- gprsSSF is in state WaitingForInstructions.

6.4.4.1 GPRS CAMEL Scenario 1

Scenario 1 allows CAMEL control of the GPRS session and of multiple PDP contexts related to this session within a single GPRS dialogue (Session dialogue).

•••

Document N2-000327 e.g. for 3GPP use the format TP-99xxx or for SMG, use the format P-99-xxx

		CHANGE I	REQI	JEST			e at the bottom of this o fill in this form corre	
		23.078	CR	134r4	Current	Versio	n: <mark>3.4.0</mark>	
GSM (AA.BB) or 30	G (AA.BBB) specifica	ation number \uparrow		↑ CR ni	umber as allocated b	by MCC si	ipport team	
For submission	neeting # here \uparrow	for a for infor rsion 2 for 3GPP and SMG		X version of this form		strateg -strateg	· · · · ·	y)
Proposed changes (at least one should be r		(U)SIM	ME	UT	RAN / Radio		Core Network	X
Source:	N2				<u> </u>	Date:	18-07-00	
Subject:	Interworking	<mark>g of Call Forwardi</mark> i	ngs and	new CAME	L3 trigger dete	ection p	oints	
Work item:	CAMEL pha	ise 3						
Category: F (only one category E shall be marked C with an X) C Reason for C change: C	Correspond Addition of Functional Editorial mo When Call I the GMSC/ makes CAM reason" to T TS 23.078 r T_Busy DP The revision	modification of fea odification Forwarding is invo /MSC shall use th IEL3 more compa DP triggering crit need to be update	ature oked, and ne new T atiple with eria is cu ed. This (d there is no DPs of CAI h CAMEL2. urrently not CR propose	p existing CAP MEL phase 3. The mapping specified. In a s that Call Def	dialog This ki from th ddition, ilection	nd of functiona ne "forwarding , the SDLs of 3 is mapped to	lity
Clauses affecte	<u>d:</u>							
Other specs affected:		cifications		$ \begin{tabular}{lllllllllllllllllllllllllllllllllll$	Rs: Rs: Rs:			
<u>Other</u> comments:	by Alcatel).	incorporates the 0	_			087r6 ((tdoc N2A0003	91

**** FIRST MODIFIED SECTION ****

4.2.1.2.5 Criteria at DP T_Busy and T_No_Answer

The HLR may store a list of up to 5 cause values.

The criteria for a mobile terminating call are checked in the GMSC or in MSC.

For mobile terminating calls in the GMSC, the HLR shall include the trigger criteria in the subscriber data sent to the GMSC. Reason is that the cause code received from ISUP is used in the trigger criteria check. The cause code is not known at the time of sending the T-CSI to the GMSC.

If SRI-Ack includes the Not Reachable FTN, then HLR may decide not to include the trigger criteria, if the HLR has identified that T-CSI includes DP T Busy with cause code Not Reachable.

If SRI-Ack includes the Not Reachable FTN and also T-CSI, including DP T Busy with cause code, then the not reachable condition shall be mapped to an ISUP release code, which shall be used for triggering check.

For Mobile terminating calls in the VMSC, the trigger criteria are received in the VT-CSI from the HLR in Insert Subscriber Data IF. The triggering is based on the ISUP release cause code (call set up result).

The following criteria are applicable for DP T_Busy and T_No_Answer:

- Release cause code

The trigger criteria are met if the cause code received from ISUP or MAP is equal to at least one of the cause codes in the trigger criteria list.

If trigger criteria are satisfied, either in GMSC or VMSC, then the corresponding Service Logic shall be invoked. If a T-BCSM was already invoked and there is a control relationship at that moment, then no Service Logic shall be invoked.

When a RCH message is received in the GMSC and the subscriber has T-CSI then the forwarding reason in the RCH message shall be used to perform trigger criteria check for DP T Busy or DP T No Answer. If a match is found, then the corresponding Service Logic shall be invoked.

If a T-BCSM was already invoked and there is a relationship at that moment, then no Service Logic shall be invoked.

<u>Table 4.x: Mapping of Send Info For Incoming Call (SIFIC) response, Send Routeing Info Ack (SRI-Ack) or Resume Call Handling (RCH) to ISUP release causes for triggering criteria check</u>

SIFIC response / SRI-Ack / RCH	ISUP release cause number	ISUP release cause name
"forwarding reason"		
MS not reachable	<u>20</u>	Subscriber absent
MS Busy	<u>17</u>	<u>User busy</u>
Call deflection (note)	21	Call rejected
No reply	<u>19</u>	No answer from user (user alerted)

Note: Call Deflection is used only in the RCH operation, and in the Visited MSC. The same code point in the SIFIC response indicates CFU. However, the CFU invokation in the GMSC triggers in the Terminating Attempt Authorised DP; thus the reason code mapping is not needed in the CFU case.



**** NEXT MODIFIED SECTION ****

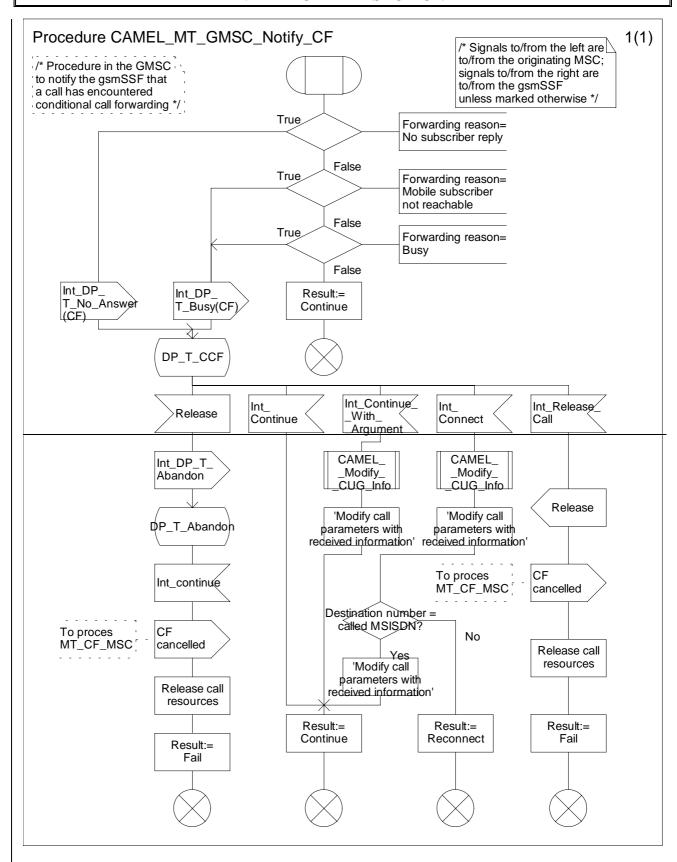
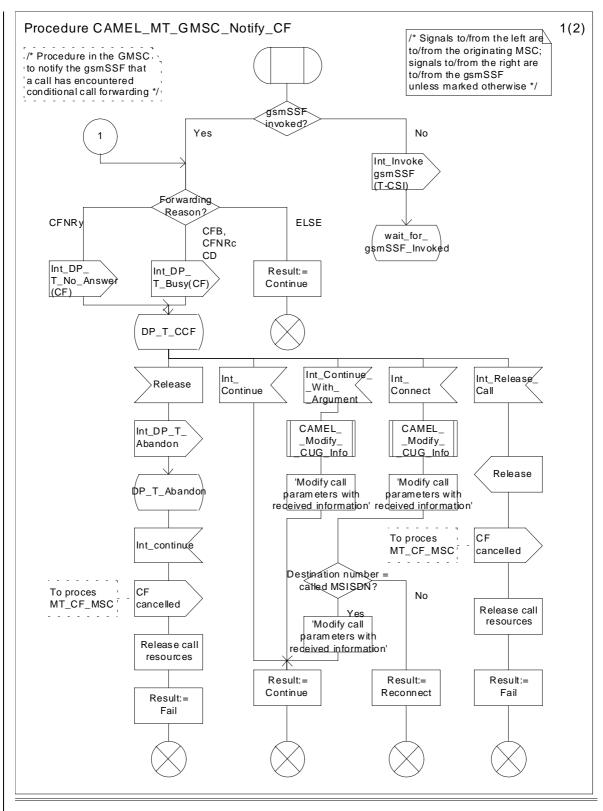
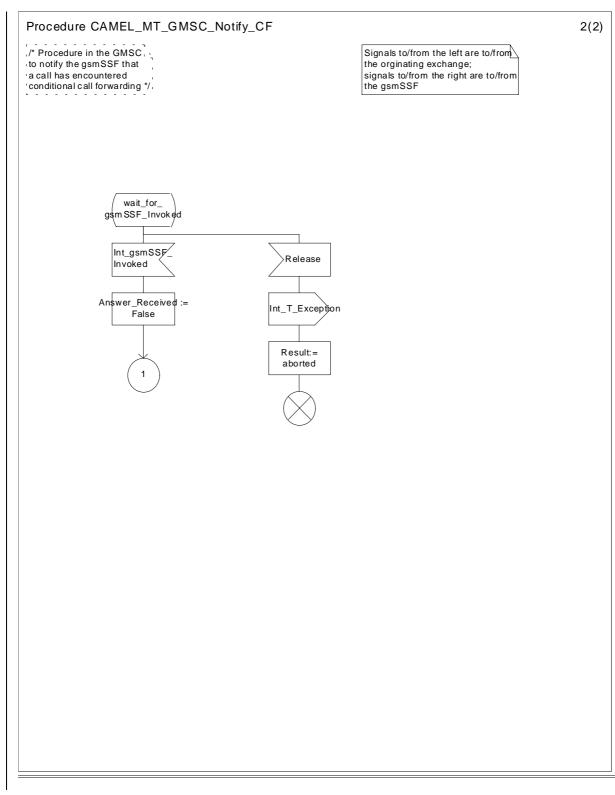


Figure 4.41: Procedure CAMEL_MT_GMSC_Notify_CF (sheet 1)

23078cr134r4.doc

3G TS 23.078 Version 3.4.0 (2000-03)





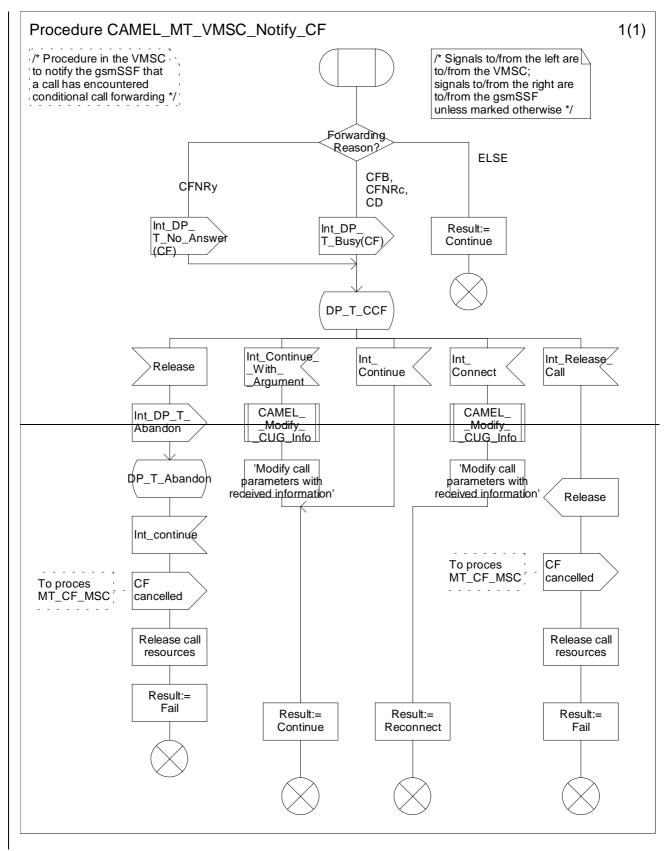
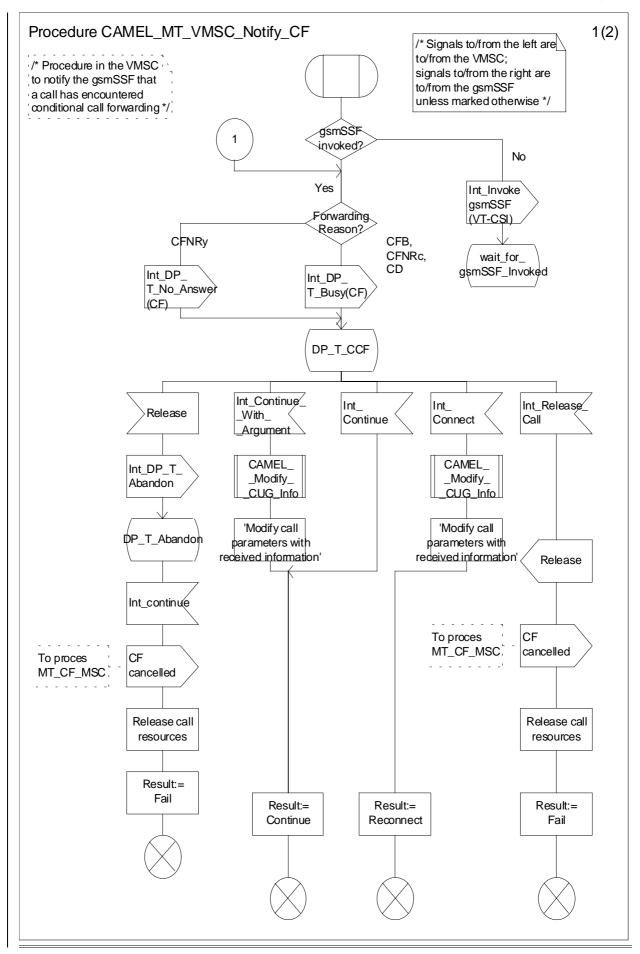
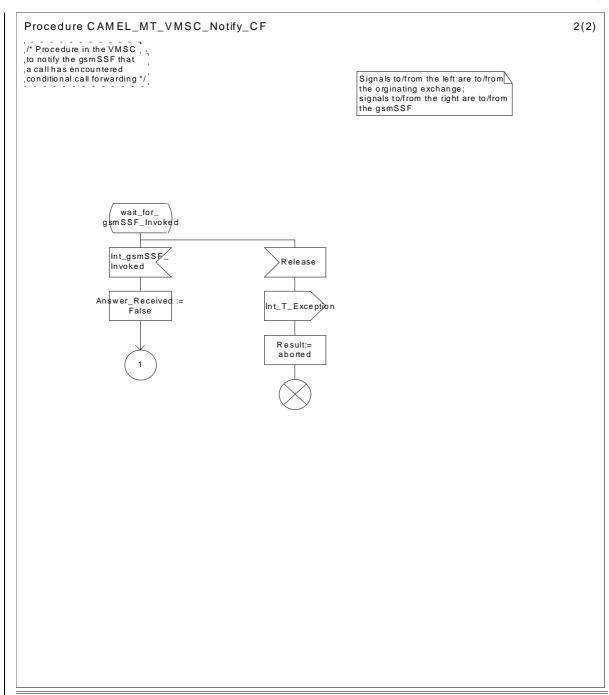


Figure 4.51: Procedure CAMEL_MT_VMSC_Notify_CF (sheet 1)



23078cr134r4.doc



23078cr134r4.doc

**** NEXT MODIFIED SECTION ****

4.6.1.5 Initial DP

4.6.1.5.1 Description

This IF is generated by the gsmSSF when a trigger is detected at a DP in the BCSM, to request instructions from the gsmSCF.

4.6.1.5.2 Information Elements

The following information elements are required:

Information element name	<u>MO</u>	MF	MT	VT	Description
Additional Calling Party Number	-	С	С	С	The calling party number provided by the access signalling system of the calling user.
Bearer Capability	М	С	С	С	This IE indicates the type of the bearer capability connection to the user.
Called Party Number	<u>C</u> -	М	М	М	This IE contains the number used to identify the called party in the forward direction. For the MO and MF calls this parameter is used in the case of TDP Route_Select Failure (this is the destination number used to route the call) and in the case of TDP Busy and TDP No Reply(this is the MSISDN when the destination number used for the call is a MSRN, or in the case of unsuccessful establishement establishment received from the HLR via MAP interface, otherwise it is the number used to route the call). ² For the VT calls when there is no forwarding pending this is the MSISDN received in the Provide Roaming Number; if the MSISDN is not available, the basic MSISDN is used. For the MT and VT call case when there is call forwarding or call deflection pending, this is the MSISDN, i.e. not the forwarded-to or deflected-to number.
Called Party BCD Number	<u>C</u> M	-	-	-	This IE contains the number used to identify the called party in the forward direction. <u>It is used for MO call in all</u> <u>cases except in the case of TDP Route_Select_Failure.</u> <u>For the TDP Collected Information : t</u> The number contained in this IE shall be identical to the number received over the access network. It may e.g. include service selection information, such as * and # digits, or carrier selection information dialled by the subscriber. For the TDP Analysed_Information : the number contained in this IE shall be the dialled number received over the <u>network access or received from a gsmSCF in a</u> <u>CONNECT operation, service selection information, such as * and # digits may be present (refer paragraf-see subclause 4.2.1.2.2), or carrier selection information dialled by the subscriber is not present..</u>
Calling Party Number	М	С	С	C	This IE carries the calling party number to identify the calling party or the origin of the call.
Calling Partys Category	М	С	С	С	Indicates the type of calling party (e.g., operator, pay phone, ordinary subscriber).

Information element name	<u>MO</u>	<u>MF</u>	<u>MT</u>	<u>VT</u>	Description
CallGap Encountered	C	С	С	C	This parameter indicates the type of gapping the related call have been subjected to.
					This parameter shall be present only if a call gapping context is applicable to the initialDP operation.
Call Reference Number	М	М	М	М	This IE may be used by the gsmSCF for inclusion in a network optional gsmSCF call record. It has to be coupled with the identity of the MSC which allocated it in order to define unambiguously the identity of the call.
					For MO calls, the call reference number is set by the serving VMSC and included in the MO call record.
					For MT calls, the call reference number is set by the GMSC and included in the RCF call record in the GMSC and in the MT call record in the terminating MSC.
					For VT calls, the call reference number is set by the GMSC and included in the RCF call record in the GMSC and in the MT call record in the terminating MSC.
					For CF calls, the call reference number is set by the GMSC and included in the CF record in the forwarding MSC.
Cause	C	С	С	С	This IE indicates the cause specific to the armed BCSM DP event. This IE is applicable to DP Route_Select_Failure and DP T_Busy. The cause may be used by the SCF to decide about the further handling of the call.
Event Type BCSM	М	М	М	М	This IE indicates the armed BCSM DP event, resulting in the Initial DP IF.
Ext-Basic Service Code	C	С	C	C	This IE indicates the type of basic service i.e., teleservice or bearer service.
High Layer Compatibility	C	С	С	C	This IE indicates the type of the high layer compatibility, which will be used to determine the ISDN-teleservice of a connected ISDN terminal.
IMSI	М	М	М	М	This IE identifies the mobile subscriber.
IP SSP Capabilities	C	С	С	C	This IE indicates which SRF resources are supported within the gsmSSF and are available. If this IE is absent, this indicates that no gsmSRF is attached and available.
Location Information	М	-	С	М	This IE is described in the next table.
Location Number	М	С	С	C	For mobile originated calls this IE represents the location of the calling party. For all other call scenarios this IE contains the location number received in incoming ISUP signalling.
MSC Address	М	М	М	М	For MO calls, the MSC Address carries the international E.164 address of the serving VMSC.
					For MT calls, the MSC Address carries the international E.164 address of the GMSC.
					For \underline{VT} calls, the MSC Address carries the international E.164 address of the serving VMSC.
					For CF calls, the MSC Address carries the international E.164 address of the forwarding MSC.

Information element name	<u>MO</u>	MF	<u>MT</u>	<u>VT</u>	Description
GMSC Address	-	М	-	М	For CF calls, the GMSC Address carries the international E.164 address of the GMSC.
					For \underline{VT} calls, the GMSC Address carries the international E.164 address of the GMSC.
NA Carrier Information	C	С	С	С	The content of this IE is described in the next table.
					The IE may be sent when the VPLMN and the HPLMN of the subscriber are both North American.
					For MO calls, this IE shall contain any carrier that was dialed by the calling subscriber. If no carrier was dialed, the IE shall contain the calling subscriber's subscribed carrier.
					For MT and VT calls, the IE shall contain the carrier subscribed to by the called subscriber.
					For CF calls, the IE shall contain the carrier subscribed to by the forwarding subscriber.
Original Called Party ID	-	С	С	C	This IE carries the dialled digits if the call has met call forwarding on the route to the gsmSSF.
Redirecting Party ID	-	М	С	C	This IE indicates the directory number the call was redirected from.
Redirection Information	-	М	С	C	This IE contains forwarding related information, such as redirection counter.
Service Key	М	М	М	М	This IE indicates to the gsmSCF the requested CAMEL Service. It is used to address the required application/SLP within the gsmSCF.
Subscriber State	-	-	С	С	This IE indicates the status of the MS. The states are:
					- CAMELBusy: The MS is engaged on a transaction for a mobile originating or terminated circuit-switched call.
					- NetworkDeterminedNotReachable: The network can determine from its internal data that the MS is not reachable.
					 AssumedIdle: The state of the MS is neither "CAMELBusy" nor "NetworkDeterminedNotReachable".
					- Not provided from VLR.
Time And Timezone	М	М	М	М	This IE contains the time that the gsmSSF was triggered, and the time zone the gsmSSF resides in.

Information element name	MO	MF	MT	VT	Description
GSM Forwarding Pending	-	-	С	С	 This parameter indicates that a forwarded-to-number was received and the call will be forwarded due to GSM supplementary service call forwarding in the GMSC/VMSC. <u>This parameter is present in the following cases:</u> When the FTN is received from the HLR prior to triggering in the Terminating_Attempt_Authorised <u>DP</u>. When a conditional call forwarding or call deflection is invoked in the GMSC/MSC, and T_Busy or <u>T_NO</u> answer is reported as a TDP.
Service Interaction Indicators Two	C	C	C	C	This IE is sent if it is received in the ISUP message or due to previous CAMEL processing. The IE is described in a table below.
CUG Index	С	-	-	-	See 3G TS 23.085 [9] for details of this IE.
CUG Interlock Code	С	С	С	С	See 3G TS 23.085 [9] for details of this IE. In the MO case this IE is received from the VLR.
Outgoing Access Indicator	С	С	С	С	See 3G TS 23.085 [9] for details of this IE. In the MO case this IE is received from the VLR.

M Mandatory (The IE shall always be sent)

C Conditional (The IE shall be sent, if available)

- Not applicable

Location Information contains the following information:

Information element name	MO	MF	MT	<u>VT</u>	Description
Location Number	-	-	С	С	See 3G TS 23.018 [3].
CellGlobalIdOrServiceAreaId OrLAI	М	-	С	С	See 3G TS 23.018 [3].
Geographical Information	С	-	С	С	See 3G TS 23.018 [3].
Geodetic Information	С	-	С	С	See 3G TS 23.018 [3].
Age Of Location Information	М	-	С	С	See 3G TS 23.018 [3].
VLR number	М	-	С	М	See 3G TS 23.018 [3].
Selected LSA Identity	С	-	С	С	This IE indicates the LSA identity associated with the current position of the MS. Send if the LSA ID of subscription and LSA ID of the used cell matches. In the case of multiple matches the one with the highest priority is sent. See 3G TS 23.073 [23]. The IE shall only be sent, if SoLSA is supported.

M Mandatory (The IE shall always be sent)

C Conditional (The IE shall be sent, if available. Further conditions are in the description column.)

- Not applicable

Document N2-000418 e.g. for 3GPP use the format TP-99xxx or for SMG, use the format P-99-xxx

	CHANGE REQUEST Please see embedded help file at the bottom of this page for instructions on how to fill in this form correctly	1.								
	23.078 CR 137r4 Current Version: 3.5.0									
GSM (AA.BB) or	3G (AA.BBB) specification number ↑ ↑ CR number as allocated by MCC support team									
For submission	al meeting # here ↑ for information non-strategic use only)									
Form: CR cover sheet, version 2 for 3GPP and SMG The latest version of this form is available from: ttp://ttp.3gpp.org/Information/CR-Form-v2.doc										
Proposed change affects: (U)SIM ME UTRAN / Radio Core Network X (at least one should be marked with an X) (U)SIM ME UTRAN / Radio Core Network X										
Source:	N2 Date: 30 Aug 2000									
Subject:	E-parameter handling of distinct CAP dialogues/TDPs									
Work item:	CAMEL phase 3									
Category: (only one category shall be marked with an X)	Release 00	×								
<u>Reason for</u> change:	 The terminology on AoC needed some clarification. Especially, term "stored e-parameters" have been used with ambiguous meanings. 	'								
<u>onange.</u>	 have been used with ambiguous meanings. In the DP3 Tariff Switch Timer (Tsw) can not be running, if the operator has followed the rules of the 3G TS 23.078. In addition, there should be no pending e-parameters from other CAP dialogues. Thus these issues need not to be checked at DP3. Due to new TDPs of CAMEL phase 3 it is possible that each CAP dialogue gives new set(s) of e-parameters. The interworking of these different dialogues shall be defined. From the service creation point of view it is feasible that each dialogue can do rerouteing, and can give new e-parameters which take the new routeing into account. Therefore Nokia proposes to stop Tsw, when a CAP dialogue / gsmSSF is deleted. From the modelling point of view the Tsw is located in the gsmSSF and thus stopped. Delete any pending (=stored) e-parameters, when the CAP dialogue that has given them is finished. Although CAP dialogue is terminated, the valid e-parameters shall be used (The ones that are not pending). If a new CAP dialogue gives 1 or 2 sets of e-parameters, the valid e-parameters of the previous CAP dialogues shall be overwritten and replaced by the new dialogue. 									
Clauses affect	ted:									
Other specs affected:	Other 3G core specifications \rightarrow List of CRs:Other GSM core specifications \rightarrow List of CRs:MS test specifications \rightarrow List of CRs:BSS test specifications \rightarrow List of CRs:O&M specifications \rightarrow List of CRs:									

23078cr137r4.doc

<u>Other</u> <u>comments:</u> From the modelling point of view gsmSSF/gprsSSF sends e-parameters to the MSC/SGSN when

- SCI/SCI-GPRS arrives, and
- Tariff switch occurs.

Therefore, there is no need to send e-parameters to the MSC at answer DP, nor at the beginning of a user interaction. It is MSC/SGSN that "remembers" the currently valid set of e-parameters, and sends them to the MS if and when appropriate. The CSE provided e-parameters overwrite MSC/SGSN provided e-parameters (e.g. from digit analysis).

Due to this modelling, the e-parameters received in the DP Analyzed_Information can be used when the call is answered, although the gsmSSF does not exist any more.

**** FIRST MODIFIED SECTION ****

4.5.6.3 Procedure Handle_SCI

The following terminology has been used for e-parameters:

- Applicable and in use. The set of e-parameters is currently applicable and the set has been sent to the MS.
- Applicable but waiting. The set of e-parameters is currently applicable but the set has not yet been sent to the MS.
- Applicable but not in use. The set of e-parameters is currently applicable but it is not sent to the MS, e.g. because the Advice of Charge supplementary service is not subscribed.
- Stored. The set of e-parameters is not yet applicable. The stored set of e-parameters becomes applicable when a tariff switch occurs.
 - 1) Precondition: before an answer event is detected and no Tsw running at DP Collected_Info:
 - if 1 set of e-parameters received --> send to the MSC
 - if 2 sets e-parameters received --> error
 - if 1 set of e-parameters and Tariff Switch received --> error
 - if 2 sets of e-parameters and Tariff Switch received --> send 1st to the MSC/start Tsw/store 2nd
 - 2) Precondition: before an answer event is detected and Tsw running and no e-parameters at DP Collected_Info:
 - if 1 set of e-parameters received --> error, no e-parameters stored
 - if 2 sets e-parameters received --> send 1st to the MSC /store 2nd
 - if 1 set of e-parameters and Tariff Switch received --> error
 - if 2 sets of e-parameters and Tariff Switch received --> error
 - 3) Precondition: before an answer event is detected and Tsw running and e-parameters stored at DP Collected_Info:
 - if 1 set of e-parameters received --> error
 - if 2 sets e-parameters received --> error
 - if 1 set of e-parameters and Tariff Switch received --> error
 - if 2 sets of e-parameters and Tariff Switch received --> error
 - 4) Precondition: after an answer event is detected and no Tsw running:
 - if 1 set of e-parameters received --> send to the MSC
 - if 2 sets e-parameters received --> error
 - if 1 set of e-parameters and Tariff Switch received --> start Tsw/store set
 - if 2 sets of e-parameters and Tariff Switch received --> error
 - 5) Precondition: after an answer event is detected and Tsw running and no e-parameters
 - if 1 set of e-parameters received --> store e-parameters
 - if 2 sets e-parameters received --> error
 - if 1 set of e-parameters and Tariff Switch received --> error
 - if 2 sets of e-parameters and Tariff Switch received --> error
 - 6) Precondition: after an answer event is detected and Tsw running and e-parameters stored:

23078cr137r4.doc

- if 1 set of e-parameters received --> error
- if 2 sets e-parameters received --> error
- if 1 set of e-parameters and Tariff Switch received --> error
- if 2 sets of e-parameters and Tariff Switch received --> error
- 7) Precondition: before an answer event is detected and no Tsw runningcall processing is suspended at DP Analysed_Information:
 - if 1 set of e-parameters received --> send to the MSC
 - if 2 sets e-parameters received --> error
 - if 1 set of e-parameters and Tariff Switch received --> error
 - if 2 sets of e-parameters and Tariff Switch received --> send 1st to the MSC/start Tsw/store 2nd
- 8) Precondition: before an answer event is detected and Tsw running and no e parameters at DP Analysed_Information:

if 1 set of e parameters received > error

if 2 sets e parameters received -> error

if 1 set of e-parameters and Tariff Switch received --> error

if 2 sets of e parameters and Tariff Switch received > error

9) Precondition: before an answer event is detected and Tsw running and e parameters stored at DP Analysed Information:

if 1 set of e parameters received > error

if 2 sets e parameters received -> error

if 1 set of e parameters and Tariff Switch received > error

if 2 sets of e parameters and Tariff Switch received > error

- NOTE 1: The MSC shall store the received e-parameters to be sent subsequently to the MS. The MSC shall send these e parameters to the MS in a Connect message or in a Facility message.
- NOTE 2: Dialled service gsmSCF can only give e-parameter(s)/Tsw when it is not given previously by Subscriber Service gsmSCF. After Dialled service gsmSCF gives e-parameter(s)/Tsw, Subscriber Service gsmSCF shall not give further on-line charging instructions (i.e. Send Charging Information and Apply Charging)

For D-CSI, this is ensured by service subscription restriction by a home network operator. For N-CSI, this is ensured by a roaming agreement between home network operator and visited network operator or is only applicable within a home network.

<u>NOTE 3:</u> When a CSE relationship is closed then the *stored* e-parameters given by that dialogue are discarded. Any <u>Tariff Switch timer (Tsw) is also stopped when the CSE relationship is closed. If the CSE has given any</u> <u>e-parameters which are not *stored* but which are applicable (regardless of whether they are *applicable* <u>and in use, applicable but waiting, or applicable but not in use</u>) when the CSE relationship is closed. <u>those e-parameters are also valid after the CSE relationship is closed. If any subsequent CAP dialogues</u> <u>give e-parameters those new e-parameters shall overwrite the applicable e-parameters given by the</u> <u>preceding CAP dialogues.</u></u>

**** ****** NEXT MODIFIED SECTION**

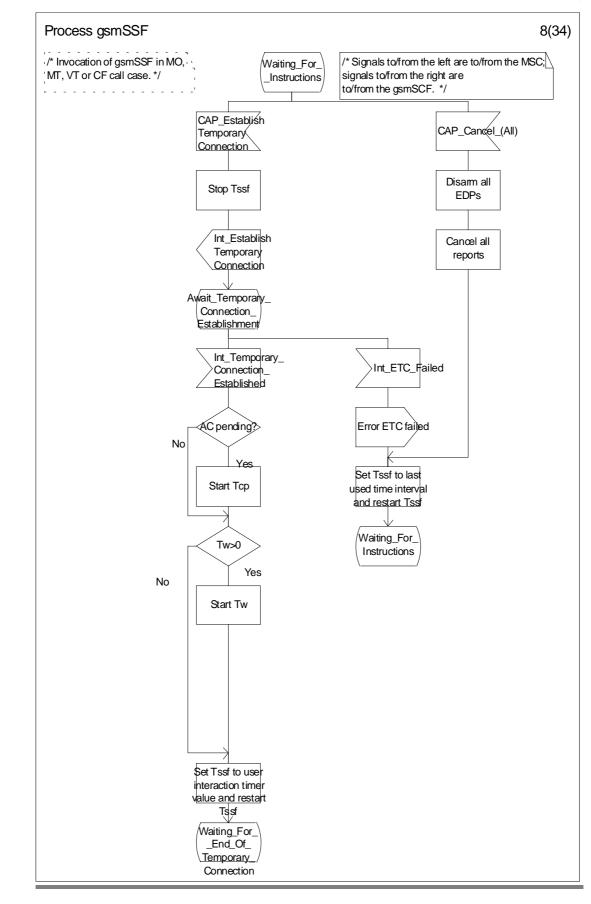
Process gsmSSF and procedures 4.5.6.4

. . . .

8(34) Process gsmSSF /* Invocation of gsmSSF in MO, /* Signals to/from the left are to/from the MSC Waiting_For_ MT, VT or CF call case. */ signals to/from the right are to/from the gsmSCF. */ Instructions CAP_Establish CAP_Cancel_(All) Temporary Connection Disarm all Stop Tssf EDPs Int_Establish Cancel all Temporary reports Connection Await_Temporary_ Connection Establishment Int_Temporary_ Int_ETC_Failed Connection Established AC pending Error ETC failed No Yes Set Tssf to last Start Tcp used time interval and restart Tssf Waiting_For Tw>0 Instructions No Yes Start Tw Stored E parameters? No Yes Send E parameters Set Tssf to user interaction timer value and restart Tsşf Waiting_For_ End_Of_ Temporary_ Connection

Figure 4.63h: Process gsmSSF (sheet 0)

23078cr137r4.doc



3G TS 23.078 Version 3.5.0 (2000-06)

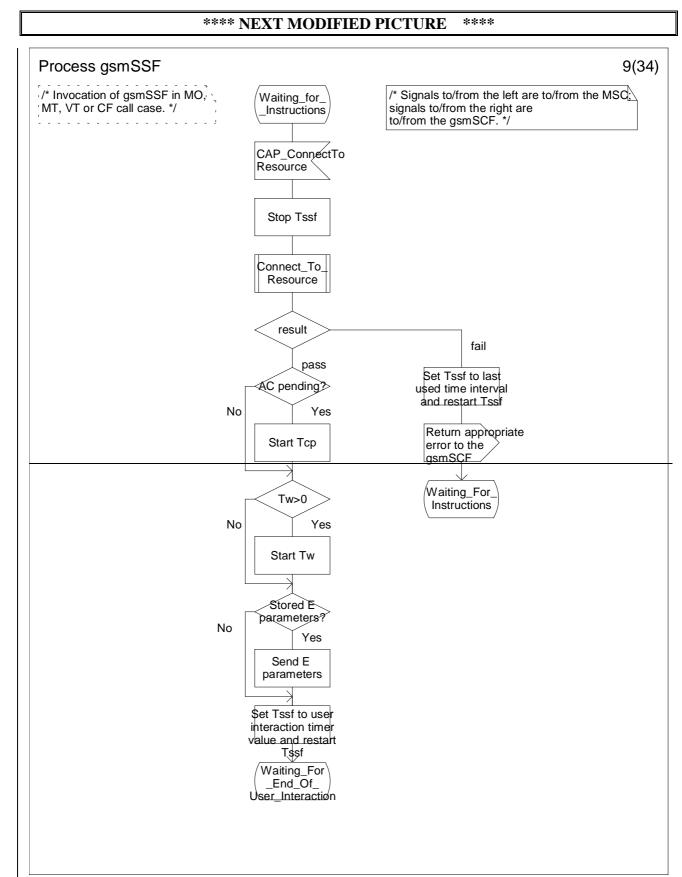
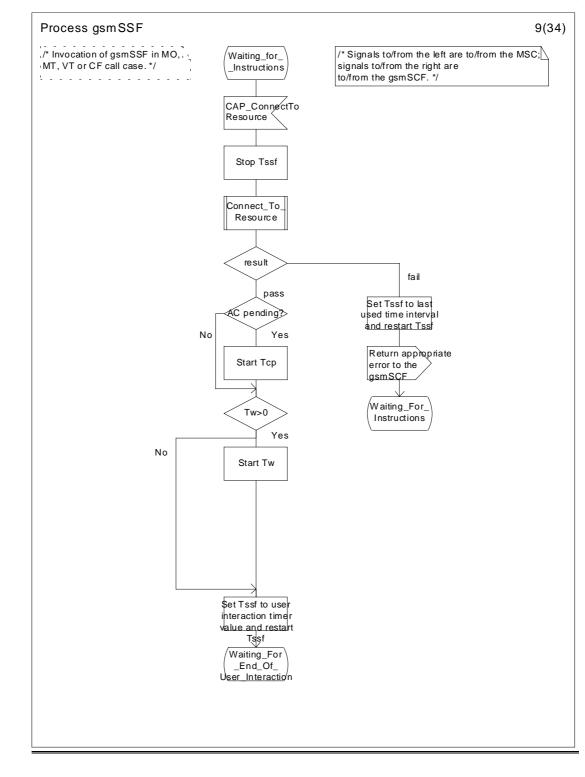


Figure 4.63i: Process gsmSSF (sheet 0)



3G TS 23.078 Version 3.5.0 (2000-06)



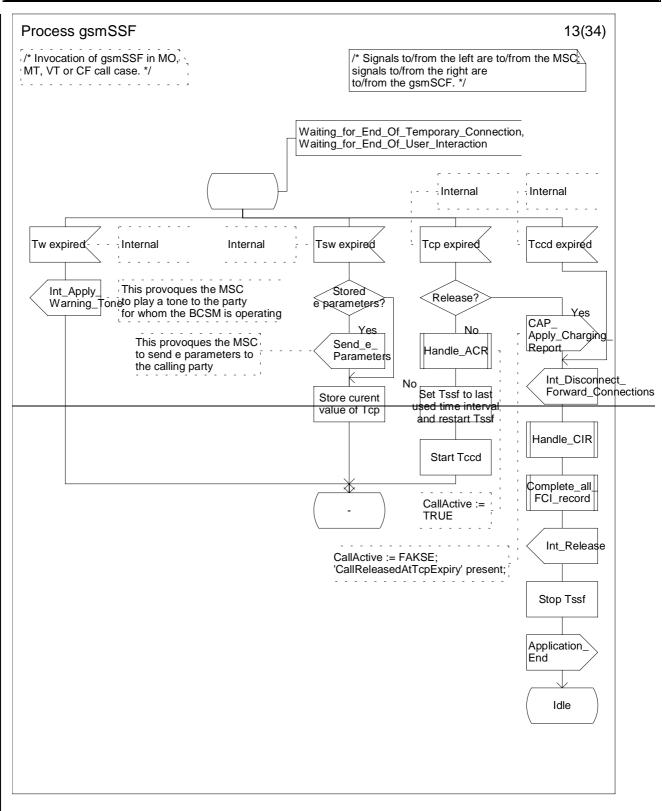
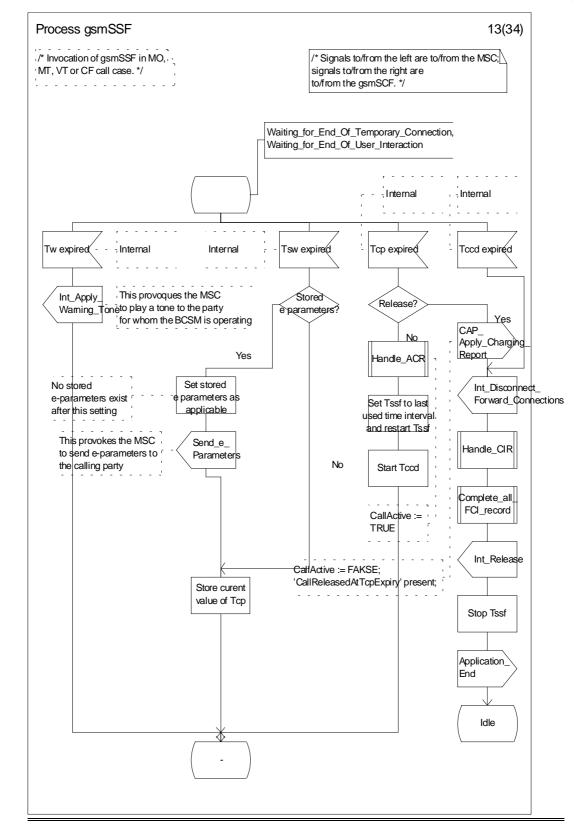


Figure 4.63m: Process gsmSSF (sheet 0)



3G TS 23.078 Version 3.5.0 (2000-06)

**** NEXT MODIFIED PICTURE ****

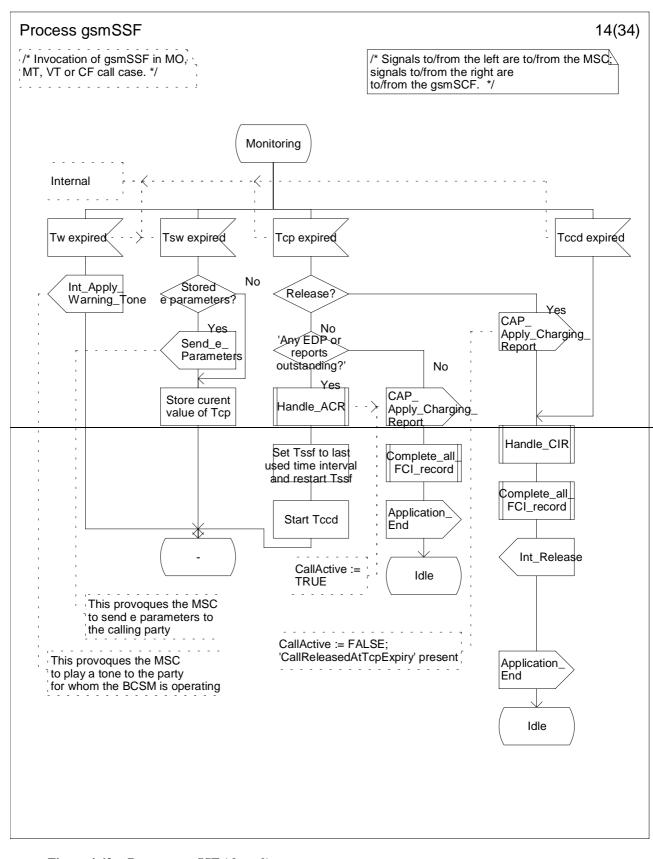
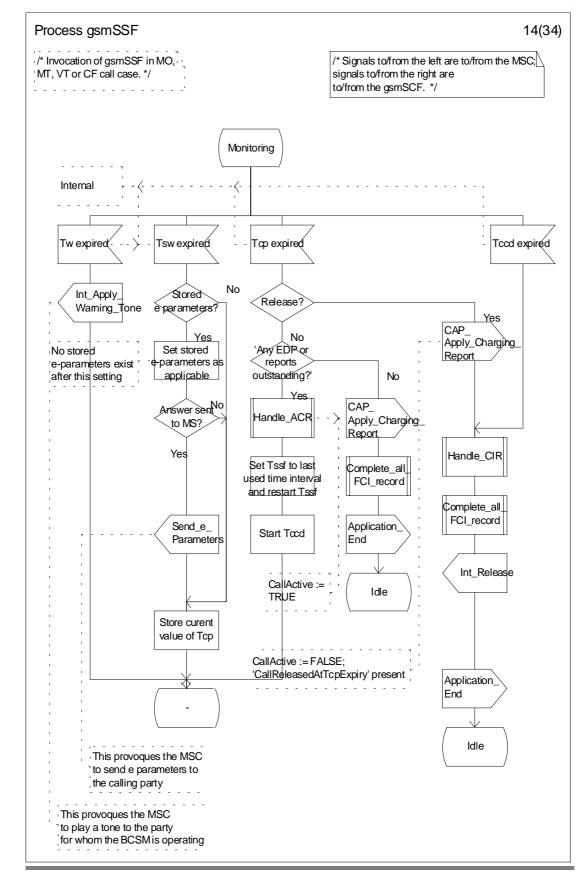


Figure 4.63n: Process gsmSSF (sheet 0)

23078cr137r4.doc



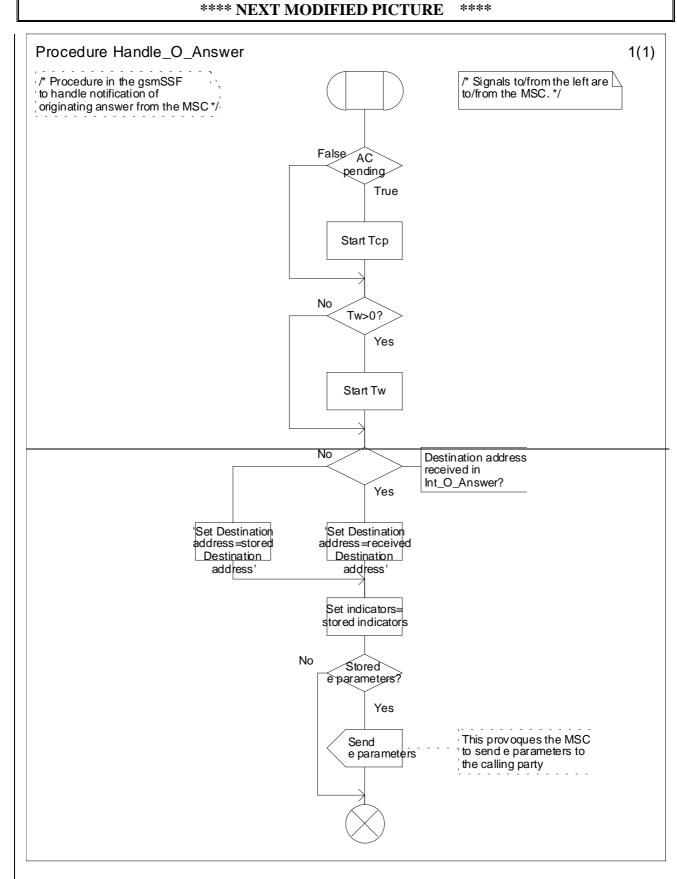
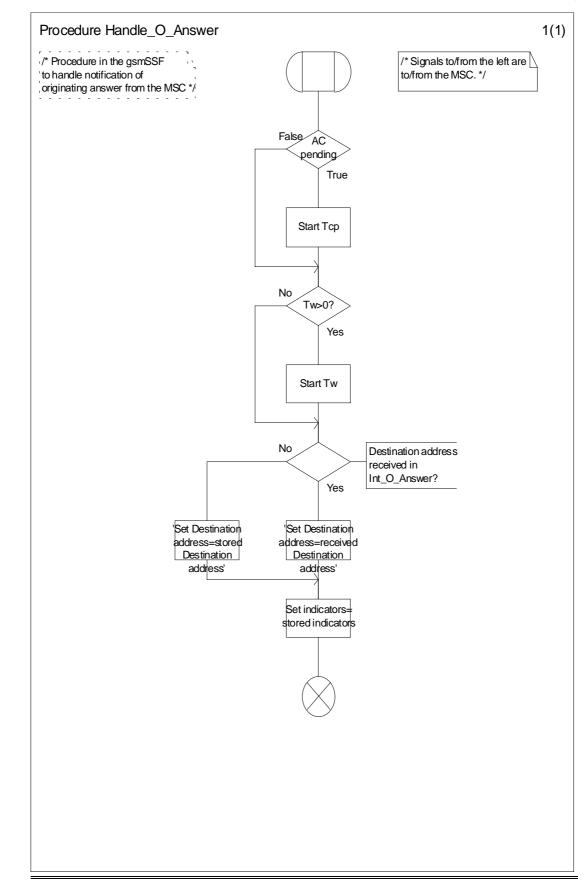


Figure 4.79a: Procedure Handle_O_Answer (sheet 1)

23078cr137r4.doc





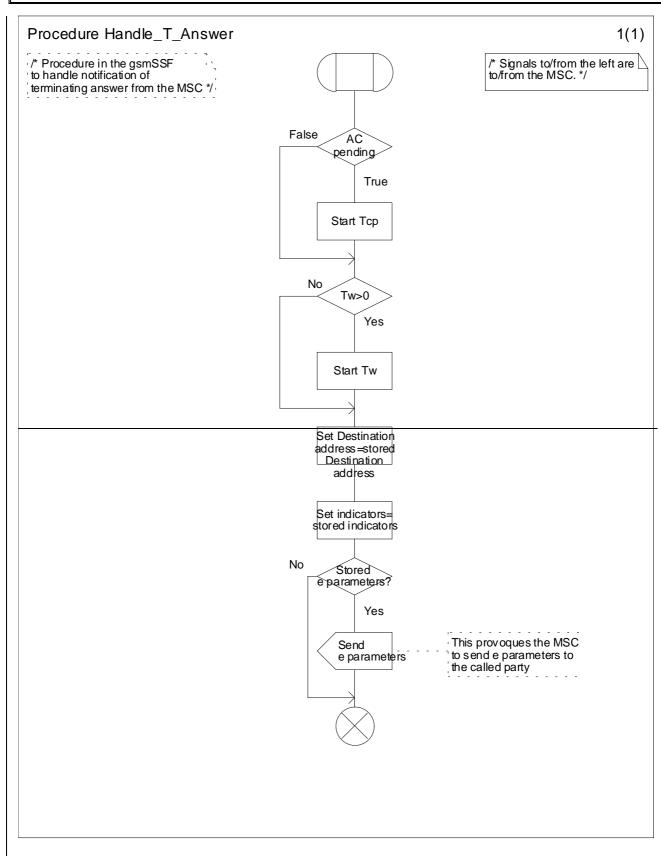
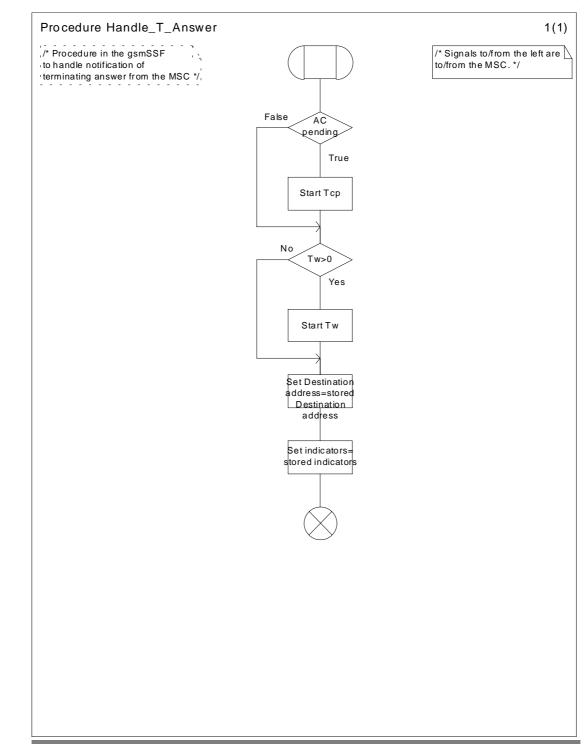


Figure 4.80a: Procedure Handle_T_Answer (sheet 1)



**** NEXT MODIFIED SECTION ****

6.5.3 Handling GPRS in the gprsSSF

6.5.3.1 Procedure Handle_SCI_GPRS

For terminology see subclause 4.5.6.3.


- 1) Precondition: before an answer event is detected and no Tsw running:
 - if 1 set of e-parameters received --> send to the SGSN;
 - if 2 sets e-parameters received --> error;
 - if 1 set of e-parameters and Tariff Switch received --> error;
 - if 2 sets of e-parameters and Tariff Switch received --> send 1st to the SGSN/start Tsw/store 2nd;
- 2) Precondition: before an answer event is detected and Tsw running and no e-parameters;
 - if 1 set of e-parameters received --> error, no e-parameters stored;
 - if 2 sets e-parameters received --> send 1st to the SGSN /store 2nd;
 - if 1 set of e-parameters and Tariff Switch received --> error;
 - if 2 sets of e-parameters and Tariff Switch received --> error.
- 3) Precondition: before an answer event is detected and Tsw running and e-parameters stored:
 - if 1 set of e-parameters received --> error;
 - if 2 sets e-parameters received --> error;
 - if 1 set of e-parameters and Tariff Switch received --> error;
 - if 2 sets of e-parameters and Tariff Switch received --> error.
- 4) Precondition: after an answer event is detected and no Tsw running:
 - if 1 set of e-parameters received --> send to the SGSN;
 - if 2 sets e-parameters received --> error;
 - if 1 set of e-parameters and Tariff Switch received --> start Tsw/store set;
 - if 2 sets of e-parameters and Tariff Switch received --> error;
- 5) Precondition: after an answer event is detected and Tsw running and no e-parameters;
 - if 1 set of e-parameters received --> store e-parameters;
 - if 2 sets e-parameters received --> error;
 - if 1 set of e-parameters and Tariff Switch received --> error;
 - if 2 sets of e-parameters and Tariff Switch received --> error.
- 6) Precondition: after an answer event is detected and Tsw running and e-parameters stored:
 - if 1 set of e-parameters received --> error;
 - if 2 sets e-parameters received --> error;
 - if 1 set of e-parameters and Tariff Switch received --> error;
 - if 2 sets of e-parameters and Tariff Switch received --> error.

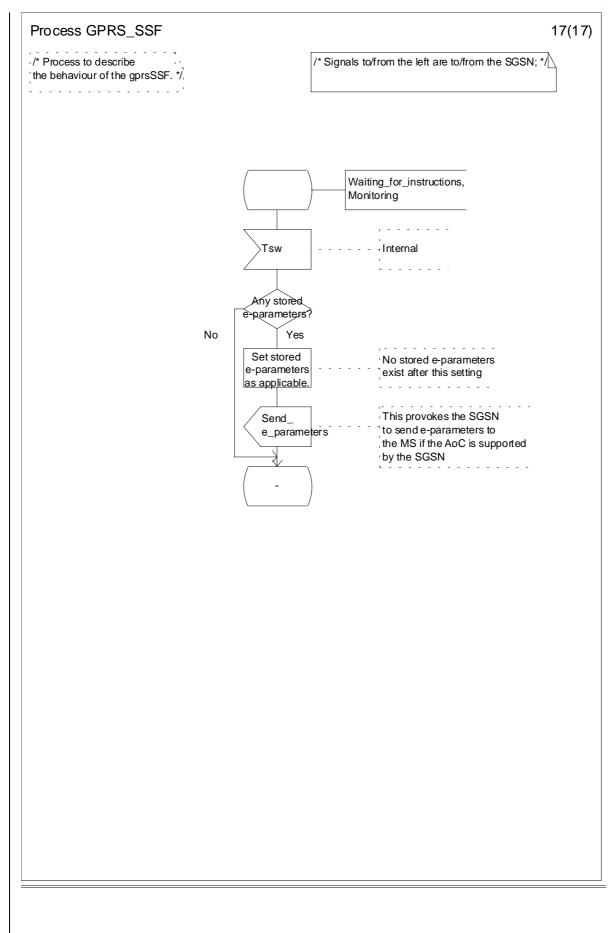
23078cr137r4.doc

NOTE: The SGSN shall store the received e-parameters to be sent subsequently to the MS. The SGSN shall send these e parameters to the MS in a Connect message or in a Facility message.

**** NEXT MODIFIED SECTION ****

6.5.3.2 Process GPRS_SSF and procedures





e.g. for 3GPP use the format TP-99xxx or for SMG, use the format P-99-xxx

		CHANGE F	REQI	JEST			ile at the bottom of t to fill in this form cor	
		23.078	CR	185r1	Cur	rent Versio	on: <u>3.5.0</u>	
GSM (AA.BB) or 3G	(AA.BBB) specifica	tion number \uparrow		↑ CR n	umber as alloc	ated by MCC s	support team	
For submission t	eeting # here ↑	for infor		X		strate non-strate	gic use o	nly)
Form Proposed chang (at least one should be m	e affects:	rsion 2 for 3GPP and SMG (U)SIM	The latest		n is available from		rg/Information/CR-Form	
Source:	N2					Date:	19/07/2000	
Subject:	Addition of t	he Handle_FCI_0	SPRS pr	ocedure				
Work item:	CAMEL pha	ise 3						
Category:FA(only one categoryshall be markedCwith an X)D	Addition of	modification of fea		rlier release		<u>Release:</u>	Phase 2 Release 96 Release 97 Release 98 Release 99 Release 00	x
<u>Reason for</u> change:	WaitingForl	landle_FCI_GPR nstruction and in I cation is added to	Monitorii	ng states of	the gprsS	SF.	GPRS.	
Clauses affected	l: <u>6.5.3.2</u>							
affected:		cifications	-	$\begin{array}{l} \rightarrow \text{ List of C} \\ \rightarrow \text{ List of C} \end{array}$	Rs: Rs: Rs:			
Other comments:								

**** FIRST MODIFIED SECTION ****

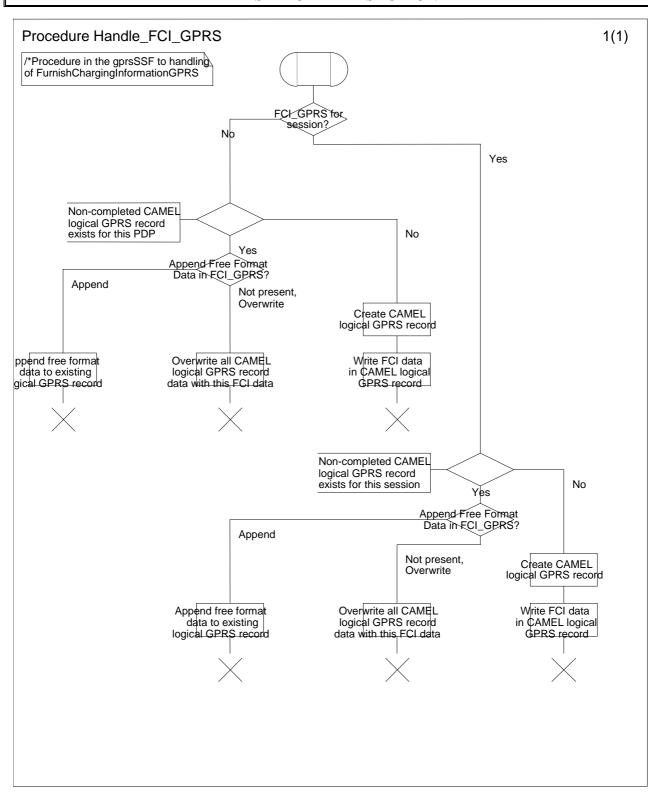
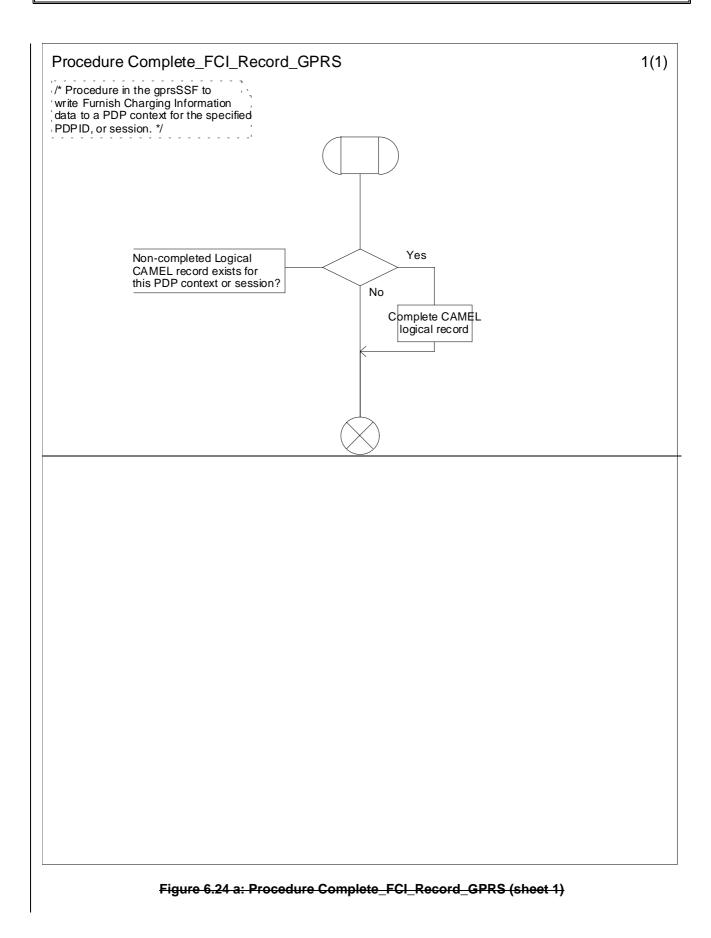


Figure 6.xx: Procedure Handle_FCI_GPRS (sheet 1) *New figure*

**** NEXT MODIFIED SECTION ****



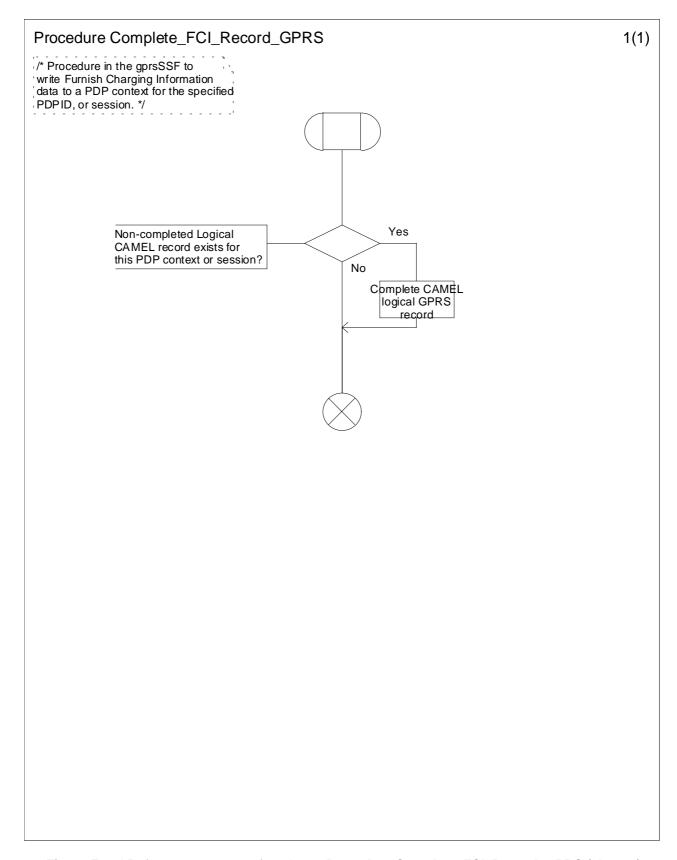


Figure Error! Reference source not found..2 a: Procedure Complete_FCI_Record_GPRS (sheet 1)

3GPP TSG-N2 #3 Helsinki, Finland, 17-21 July 2000

CHANGE REQUEST								
		23.078	CR	186	Curr	ent Versi	on: <u>3.5.0</u>	
For submission to: TSG-N #9 for approval X strategic for information non-strategic								
Proposed chan	ge affects:	(U)SIM	ME	UT	RAN / Rad	lio	Core Network	X
Source:	N2					Date:	10 th July 200	0
Subject:	Correction	to Procedure CAN	IEL_ICH	I_MSC_INIT	Г			
Work item:	CAMEL ph	ase 3						
/ E	3 Addition of	modification of fea		rlier release		elease:	Phase 2 Release 96 Release 97 Release 98 Release 99 Release 00	X
<u>Reason for</u> change:		and "No" branches vay around.	of the to	est "Destina	tion Numb	er = Calle	ed MSISDN" ai	е
Clauses affecte	ed: 4.5.4.							
<u>Other specs</u> affected:	Other 3G con Other GSM of specificat MS test spec BSS test spec O&M specific	ions ifications cifications	-	$\begin{array}{l} \rightarrow \text{ List of CF} \\ \rightarrow \text{ List of CF} \end{array}$	Rs: Rs: Rs:			
<u>Other</u> comments:	The SDL has	also been tidied u	up.					

Procedure CAMEL_ICH_MSC_INIT 3(5)/* Signals to/from the left are to/from the originating exchange; signals to/from the right are to/from /* Process in the VMSC-B to handle a the gsmSSF; terminating call request */ if not otherwise stated. */ DP_Termination Attempt Authorised Int_Continue_ Int_Continue Int_Connect _With_ Argument - - - - -CAMEL Send ACM Procedure defined _Modify_ _CUG_Info _lf_Required in TS 23.018 Ŀ - - - - -Modify call Yes Destination Number = parameters with 1 Called MSISDN? received information No Original Yes Modify call parameters with Called Party Subscribed deived information to CUG? redeived information CAMEL No _Modify_ CUG_Info Set VT-CSI suppression No CUG info received in incoming call? Modify call Result := Yes parameters with MSRN redeived information FTN := Int_Exception Destination Routing Address Result := Result := Reconnect Fail

4.5.4.1 Handling of mobile terminating calls in the terminating VMSC

2

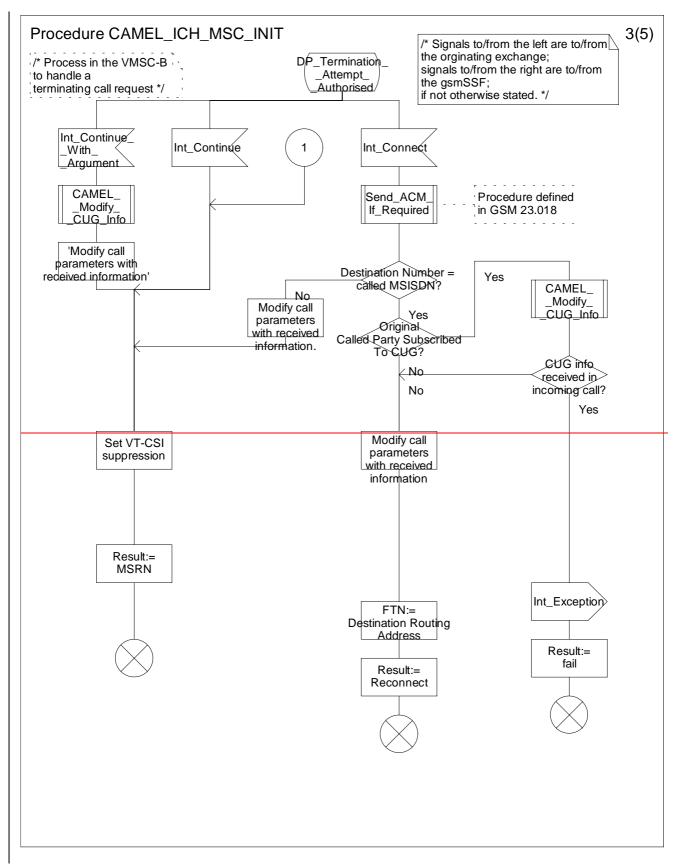


Figure 4.51c: Procedure CAMEL_ICH_MSC_INIT (sheet 3)

3GPP

3GPP TSG-N2 #4 Seattle, USA, 28 Aug - 1 Sep 2000 Tdoc 3GPP **N2-000358**

(Revision of N2-000276)

	, <u>-</u> o , kag : cop <u>-</u> ooo		· · · · · ·
	CHANGE	REQUEST	
	23.078	CR 187r1	Current Version: 3.5.0
For submissio		approval X prmation	strategic non-strategic
Proposed cha	nge affects: (U)SIM	ME UTR/	AN / Radio Core Network X
Source:	N2		Date: 21 st August 2000
Subject:	Transfer of Procedure Chec	k_CD_SII2 from TS 23	.072
Work item:	CAMEL Phase 3		
	 F Correction A Corresponds to a correction B Addition of feature C Functional modification of fe D Editorial modification 		XRelease:Phase 2Release 96Release 96Release 97Release 97Release 98Release 98Release 99XRelease 00Release 00
<u>Reason for</u> change:	The procedure Check_CD_S prohibited by the Service Int procedure should also be us prohibited, and hence should	teraction Indicators Two sed to check if the invol	cation of Call Forwarding is
Clauses affect	ed: 4.5.3.2		
Other specs	Other 3G core specifications	$\mathbf{X} \rightarrow \text{List of CRs}$: 23.018-057 (N4-000577) 23.072-004 (N4-000534) 23.072-005 (N4-000578) 23.078-205 (N2-000357) 23.093-004 (N4-000579)
affected:	Other GSM core specifications MS test specifications BSS test specifications O&M specifications	$\begin{array}{c c} \rightarrow & \text{List of CRs} \\ \hline \rightarrow & \text{List of CRs} \end{array}$	
<u>Other</u> <u>comments:</u>	The procedure name has bee confusion.	en changed to CAMEL_	CHECK_SII2_CDTI to avoid

4.5.3.2 Retrieval of routeing information in the HLR

The functional behaviour of the HLR is specified in 3G TS 23.018 [3]. The procedures specific to CAMEL are specified in this subclause-:

2

- CAMEL_HLR_INIT;
- CAMEL_CSI_Check_HLR;
- CAMEL_O_CSI_CHECK_HLR;
- CAMEL_D_CSI_CHECK_HLR;
- CAMEL_T_CSI_CHECK_HLR:
- CAMEL_CHECK_SII2_CDTI.

The procedure CAMEL_Provide_Subscriber_Info is specified in subclause 4.5.8.

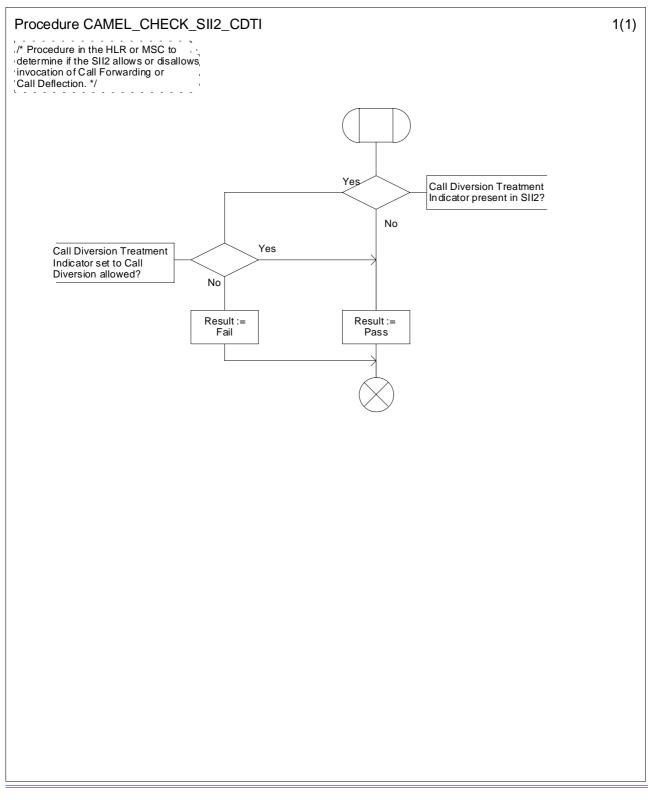


Figure 4.x: Procedure CAMEL_CHECK_SII2_CDTI (sheet 1)

3GPP TSG-N2 #3 Helsinki, Finland, 17-21 July 2000 Tdoc 3GPP N2-000411

(Revision of N2-000329)

	,							
	CHANGE REQUEST							
		23.078	CR	188r2	Current Versi	on: <mark>3.5.0</mark>		
For submissio	n to: TSG-		ipproval rmation	X	strate non-strate	-		
Proposed cha	nge affects:	(U)SIM	ME	UTR	AN / Radio 📃	Core Network	< X	
Source:	N2				Date:	29 August 20	000	
Subject:	Update of	of References for the	e Locatio	n Information	IE			
Work item:	CAMEL	Phase 3						
	B Addition C Function	on onds to a correction of feature aal modification of fe modification		rlier release	X <u>Release:</u>	Phase 2 Release 96 Release 97 Release 98 Release 99 Release 00	X	
<u>Reason for</u> change:	Location	ation Information IE Information IE ever ds only to state whe	y time it i	is used, 3G T	S 23.078 should re	efer back to 23	018	
Clauses affect	ed: 4.6.	<mark>1.5, 4.6.9.1, 7.6.1.2</mark> ,	<mark>, 9.4.1.1</mark> ,	11.3.2.1 and	11.3.4.1			
Other specs affected:	Other GSN specifi MS test sp	cations pecifications pecifications	-	→ List of CRs → List of CRs	с с с			
<u>Other</u> comments:								

**** First Modified Section ****

4.6.1.5 Initial DP

4.6.1.5.2 Information Elements

•••

Location Information is defined in 3G TS 23.018 [3]. The following differences apply: contains the following information:

Information element name	MO	MF	МТ	VT	Description
Location Number	-	-	С	С	See 3G TS 23.018 [3].
CellGlobalIdOrServiceArealdOr	<u>C2</u> ₩	-	С	С	See 3G TS 23.018 [3].
LAI Service area ID					
Cell ID	<u>C2</u>	=	<u>C</u>	<u>C</u>	See 3G TS 23.018 [3]
Geographical Linformation	С	-	С	С	See 3G TS 23.018 [3].
Geodetic Linformation	С	-	С	С	See 3G TS 23.018 [3].
VLR number	Μ	=	C	M	See 3G TS 23.018 [3].
Age Of Location Linformation	М	-	С	С	See 3G TS 23.018 [3].
Current Location Retrieved	- 11	=	-	1	Not applicable
VLR number	₩	-	Ф	M	See 3G TS 23.018 [3].
Location area ID	<u>C2</u>	-	C	<u>C</u>	<u>See 3G TS 23.003 [37].</u>
Selected LSA Identity	C <u>1</u>	-	C <u>1</u>	C <u>1</u>	This IE indicates the LSA identity associated with the
					current position of the MS. SendShall be present if the
					LSA ID in the subscriber dataof subscription and LSA ID
					of the used cell matches the LSA ID of the current cell.
					In the case of multiple matches the one LSA ID with the
					highest priority isshall be sent. See 3G TS 23.073 [23].
					The IE shall only be sent, if SoLSA is supported.

M Mandatory (The IE shall always be sent).

C Conditional (The IE shall be sent, if available. Further conditions are in the description column.).

C1 Conditional (The IE shall be sent, if available and SoLSA is supported).

C2 Conditional (One and only one of the three conditional IEs shall be sent).

- Not applicable.

•••

**** Next Modified Section ****

- 4.6.9.1 Send Routeing Info ack
- 4.6.9.1.2 Information Elements

•••

Location Information <u>is defined in 3G TS 23.018</u>. The following differences apply: contains the following information:

3

Information element name	Required	Description
Location Number	C	See 3G TS 23.018 [3]. The IE shall be sent, if available and indicated
		by Subscriber Information in Send Routeing Information ack indicator.
Current Location Retrieved	=	Not applicable
CellGlobalIdOrServiceArealdOrLA	C	See 3G TS 23.018 [3]. The IE shall be sent, if available and indicated
ŧ		by Subscriber Information in Send Routeing Information ack indicator.
Geographical Information	C	See 3G TS 23.018 [3]. The IE shall be sent, if available and indicated
		by Subscriber Information in Send Routeing Information ack indicator.
Geodetic Information	C	See 3G TS 23.018 [3]. The IE shall be sent, if available and indicated
		by Subscriber Information in Send Routeing Information ack indicator.
Age Of Location Information	C	See 3G TS 23.018 [3]. The IE shall be sent, if available and indicated
		by Subscriber Information in Send Routeing Information ack indicator.
VLR number	C	See 3G TS 23.018 [3].
Location area ID	<u>C</u>	See 3G TS 23.003 [37]. Only one of the following conditional IEs shall
		be sent:
		<u>Cell ID</u>
		Service area ID
		Location area ID
Selected LSA Identity	С	This IE indicates the LSA identity associated with the current position
		of the MS. Shall be present if the LSA ID in the subscriber data
		matches the LSA ID of the current cell. In the case of multiple matches
		the LSA ID with the highest priority shall be sent. See 3G TS 23.073
		[23].See 3G TS 23.018 [3]. The IE shall be sent, if available and
		indicated by Subscriber Information in Send Routeing Information ack
		indicator.

Not applicable

...

**** Next Modified Section ****

7.6.1.2 Initial DP SMS

7.6.1.2.2 Information Elements

...

Location Information in MSC is based on the Location Information IE defined in 3G TS 23.018. The following differences apply: contains the following information:

Information element name	Required	Description
Location number	-	Not applicable
CellGlobalIDOrServiceArealdOrLAI	M	See 3G TS 23.018 [3].
Geographical Information	C	See 3G TS 23.018 [3].
Geodetic Information	C	See 3G TS 23.018 [3].
VLR number	М	See 3G TS 23.018 [3].
Age of location information	-	Not applicable
Current Location Retrieved	=	Not applicable
Location area ID	C	See 3G TS 23.003 [37]. Only one of the following conditional IEs shall
		be sent:
		<u>Cell ID</u>
		Service area ID
		Location area ID
Selected LSA Identity	C1	This IE indicates the LSA identity associated with the current position of
		the MS. SendShall be sent if the LSA ID of subscription in the
		subscriber data and LSA ID of the used cell matches the LSA ID of the
		current cell. In the case of multiple matches the oneLSA ID with the
		highest priority shall beis sent. See 3GPP TS 23.073[23]

4

M Mandatory (The IE shall always be sent).

C Conditional (The IE shall be sent, if available).

C1 Conditional (The IE shall be sent, if available and SoLSA is supported).

- Not applicable

Location Information in the GPRS case contains the following information SGSN is based on the Location Information IE defined in 3G TS 23.018. The following differences apply:

Information element name	Required	Description
CellGlobalIDOrServiceArealdOrR	M	See 3G TS 23.018 [3] and 3G TS 23.060 [11].
AI		
Location number	-	Not applicable
Geographical ilnformation	С	See 3G TS 23.018 [3].
Geodetic information	=	Not applicable
VLR number	-	Not applicable
Age of location information	=	Not applicable
Current Location Retrieved	-	Not applicable
Location area ID	C -	Not applicableSee 3G TS 23.003 [37]. Only one of the following
		conditional IEs shall be sent:
		<mark>⊐<u>Cell ID</u></mark>
		<u> </u>
		Location area ID
SGSN number	М	Global Title of the Serving GPRS Service Node. See 3G TS 23.060 [11].

M Mandatory (The IE shall always be sent).

- C Conditional (The IE shall be sent, if available).
- Not applicable

**** Next Modified Section ****

9.4.1.1 Mobility Management event Notification

•••

9.4.1.1.2 Information Elements

• • •

Location Information contains the following information is defined in 3G TS 23.018 [3]. The following differences apply:

Information element name	Required	Description
Location Number	C	See 3G TS 23.018 [3].
CellGloballdOrServiceArealdOrLA	¢	See 3G TS 23.018 [3].
Geographical Information	C	See 3G TS 23.018 [3].
Geodetic Information	C	See 3G TS 23.018 [3].
Age Of Location Information	Ç	See 3G TS 23.018 [3].
VLR number	¢	See 3G TS 23.018 [3].
Current Location Retrieved	=	Not applicable
Location area ID	<u>C</u>	See 3G TS 23.003 [37]. Only one of the following conditional IEs shall be sent: Cell ID Service area ID Location area ID
Selected LSA Identity	С	This IE indicates the LSA identity associated with the current position of the MS. Send-Shall be sent if the LSA ID in the subscriber dataof subscription and LSA ID of the used cell matches the LSA ID of the current cell. In the case of multiple matches the LSA Idone with the highest priority shall be sent. See 3G TS 23.073 [23]. The IE shall only be sent if SoLSA is supported.

C Conditional (The IE shall be sent, if available <u>and SoLSA is supported</u>. Further conditions are in the description column).

- Not applicable

**** Next Modified Section ****

11.3.2.1 Any Time Interrogation ack

•••

11.3.2.1.2 Information Elements

•••

Location Information contains the following information is defined in 3G TS 23.018 [3]. The following differences apply:

Information element name	Required	Description
Location number	-	Not applicable
Service area ID	=	Not applicable
Cell ID	-	Not applicable
Geographical information	C	See 3G TS 23.032 [34]. The GMLC receives Extended Geographical Information from the MSC. The Extended Geographical Information shall be converted to the Geographical Information by the GMLC.
Geodetic Information	C	See 3G TS 23.018 [3].
VLR number	=	Not applicable
Age Of Location Information	e	See 3G TS 23.018 [3].
Current Location Retrieved	-	Not applicable
MSC number	Ĉ	See 3G TS 23.032 [34]. The GMLC receives the MSC number from the HLR in the SendRoutingInfoForLCS MAP message.

C Conditional (The IE shall be sent, if available).

- Not applicable

**** Last Modified Section ****

6

11.3.4.1 Any Time Interrogation ack

•••

11.3.4.1.2 Information Elements

•••

Location Information is defined in 3G TS 23.018 [3]. The contains the following information differences apply:

Information element name	Required	Description
Location Number	e	See 3G TS 23.018 [3].
CellGlobalIDOrServiceArealdOrLA	¢	See 3G TS 23.018 [3].
Geographical Information	¢	See 3G TS 23.018 [3].
Geodetic Information	Φ	See 3G TS 23.018 [3].
Age Of Location Information	¢	See 3G TS 23.018 [3].
VLR number	Ф	See 3G TS 23.018 [3].
Location area ID	<u>C</u>	See 3G TS 23.003 [37]. Only one of the following conditional IEs shall be sent: Cell ID Service area ID Location area ID
Selected LSA Identity	С	See 3G TS 23.018 [3] This IE indicates the LSA identity associated with the current position of the MS. Shall be sent if the LSA ID in the subscriber data matches the LSA ID of the current cell. In the case of multiple matches the LSA Id with the highest priority shall be sent. See 3G TS 23.073 [23].
Current Location Retrieved	C	See 3G TS 23.018 [3]
C Conditional (The IE shall be	sent, if avai	lable and SoLSA is supported).

**** End of Document ****

			REQI	JEST			le at the bottom of this to fill in this form corre	
		23.078	CR	190		Current Versio	on: <u>3.5.0</u>	
GSM (AA.BB) or 3G	(AA.BBB) specifica	tion number ↑		↑ CI	R number as	allocated by MCC s	upport team	
For submission	neeting # here ↑	for infor		X		strateg non-strateg	gic use on	ly)
Proposed chang	Form: CR cover sheet, version 2 for 3GPP and SMG The latest version of this form is available from: ftp://ftp.3gpp.org/Information/CR-Form-v2.doc Proposed change affects: (U)SIM ME UTRAN / Radio Core Network X (at least one should be marked with an X) (U)SIM ME UTRAN / Radio Core Network X							
Source:	N2					Date:	10 July 2000	
Subject:	Removal of	duplicate SGSN a	address/	<mark>number f</mark>	rom IDP	-GPRS		
Work item:	CAMEL pha	se 3						
Category:FA(only one categoryshall be marked(only one categorywith an X)DReason for change:	Correspond Addition of f Functional r Editorial mo Currently the duplication i SGSN N servin	e SGSN SS7 add s removed. The c umber = g this MS. ddress = The	ature ress is to correct te The	wice in th erminolog SS7 num	e InitialD y is: nber of	P-GPRS CAP	currently	
Clauses affected	<u>d:</u>							
affected:		ifications	-		CRs: CRs: CRs:	29.078-CR102	(N2-000270)	
Other comments:								

**** NON MODIFIED SECTION **** **** For Your Information ****

7.6.1.3 Initial DP SMS

7.6.1.3.1 Description

This IF is generated by the gsmSSF/gprsSSF when a trigger is detected at a DP in the state model, to request instructions from the gsmSCF.

7.6.1.3.2 Information Elements

The following information elements are required:

4	ł		
	٢		

Information element name	Requir ed	Description
Destination Subscriber Number	М	This IE contains a number to identify the Destination short message entity.
		The Destination Subscriber Number shall be retrieved from the SMS-SUBMIT TPDU which is specified in 3G TS 23.040 [21].
Calling Party Number	М	This IE carries the MSISDN of the subscriber who sent the short message.
Event Type	М	This IE indicates the armed event (i.e., <i>SMS_Collected_Info</i>) resulting in the Initial DP SMS IF.
IMSI	М	This IE identifies the mobile subscriber.
Location Information in MSC	С	This IE is described in the next table.
Location Information in SGSN	С	This IE is described in the table below.
Service Key	М	This IE indicates to the gsmSCF the requested CAMEL Service. It is used to address the required application/SLP within the gsmSCF.
Time And Timezone	М	This IE contains the time that the gsmSSF/gprsSSF was triggered, and the time zone the gsmSSF/gprsSSF resides in.
TP Short Message Submission Specific Information	М	This IE contains the 1 st octect of the SMS-SUBMIT TPDU which is specified in 3G TS 23.040 [21].
		The 1 st octet includes the following information:
		- Message Type Indicator
		- Reject Duplicates
		- Validity Period Format
		Status Report RequestUser Data Header Indicator
		 Oser Data Header Indicator Reply Path
TP Protocol Identifier	М	This IE indicates the protocol used above SM-Transfer Layer.
		The TP Protocol Identifier shall be retrieved from the SMS- SUBMIT TPDU which is specified in 3G TS 23.040 [21].
TP Data Coding Scheme	М	This IE indicates the data coding scheme of the TP-User Data field, and may indicate a message class. The message class may indicate e.g. the originator of Short Message.
		The TP Data Coding Scheme shall be retrieved from the SMS- SUBMIT TPDU which is specified in 3G TS 23.040 [21].
TP Validity Period	C	This IE indicates the length of the validity period or the absolute time of the validity period termination.
		The TP Validity Period shall be retrieved from the SMS- SUBMIT TPDU which is specified in 3G TS 23.040 [21].
SMSC Address	М	This I.E defines the address of the SMSC to which the MO short message is intended to be submitted.

M Mandatory (The IE shall always be sent).

C Conditional (The IE shall be sent, if available).

Location Information in MSC contains the following information:

Information element name	Requi red	Description
CellGlobalIDOrServiceAreaIdOrLAI	М	See 3G TS 23.018 [3].
Geographical Information	С	See 3G TS 23.018 [3].
Geodetic Information	С	See 3G TS 23.018 [3].
VLR number	М	See 3G TS 23.018 [3].
Selected LSA Identity	C1	This IE indicates the LSA identity associated with the current position of the MS. Send if the LSA ID of subscription and LSA ID of the used cell matches. In the case of multiple matches the one with the highest priority is sent. See 3GPP TS 23.073[23]

M Mandatory (The IE shall always be sent).

C Conditional (The IE shall be sent, if available).

C1 Conditional (The IE shall be sent, if available and SoLSA is supported).

Location Information in the GPRS case contains the following information:

Information element name Re		Description		
CellGlobalIDOrServiceAreaIdOrRAI	М	See 3G TS 23.018 [3] and 3G TS 23.060 [11].		
Geographical Information	С	See 3G TS 23.018 [3].		
SGSN number		Global Title of the Serving GPRS Service Node. See 3G TS 23.060 [11].		

M Mandatory (The IE shall always be sent).

C Conditional (The IE shall be sent, if available).

**** FIRST and LAST MODIFIED SECTION ****

6.6.1.5 Initial DP GPRS

6.6.1.5.1 Description

This IF is generated by the gprsSSF when a trigger is detected at a DP in the GPRS state models, to request instructions from the gsmSCF.

6.6.1.5.2 Information Elements

The following information elements are required:

Information element name	Required	Description
SGSN Address	M	This IE contains the international E.164 address of the SGSN.
Gprs Reference Number	М	This IE consists of a number assigned by the gprsSSF. It is used for TCAP dialogue segmentation. Refer to 3G TS 29.078 [5] for the usage of this element.
ServiceKey	М	This IE indicates to the gsmSCF the requested CAMEL Service. It is used to address the required application/SLP within the gsmSCF.
GPRS Event Type	М	This IE indicates the armed GPRS DP event resulting in the Initial Data Event IF.
MSISDN	М	This IE contains the basic MSISDN of the MS.
IMSI	М	This IE identifies the mobile subscriber.
Time and Time zone	М	This IE contains the time that the gprsSSF was triggered, and the time zone the gprsSSF resides in.
GPRS MS Class	С	This IE contains the MS network and radio access capabilities.
PDP Type	С	This IE identifies the PDP Type, e.g. X.25 or IP.
Quality of Service	С	This IE is described in the table below.
Access Point Name	С	This IE identifies the address Access Point Name the MS has requested to connect to.
Routeing Area Identity	С	This IE contains the location information of the MS.
Charging ID	С	This IE contains the Charging ID received from the GGSN for the PDP context.
SGSN Capabilities	С	This IE specifies the capabilities of the SGSN node to support the CAMEL interwork, e.g. support of Advice of Charge.
Location Information <u>in SGSN</u>	М	This IE is described in the subclause 7.6.1.3.2.

M Mandatory (The IE shall always be sent).

- 6
- C Conditional (The IE shall be sent, if available).

Information element name	Required	Description
Requested QoS	С	This IE identifies the QoS requested by the subscriber for a new PDP Context. It shall be included if the InitialDPGPRS is sent at PDP Context Establishment, at PDP Context Establishment Acknowledgement and at Change of Position Context.
Subscribed QoS	С	This IE identifies the subscribed QoS. It shall be included if the InitialDPGPRS is sent at PDP Context Establishment, at PDP Context Establishment Acknowledgement and at Change of Position Context.
Negotiated QoS	С	This IE identifies the QoS which was negotiated between the user, the SGSN and the GGSN. It shall be included if the InitialDPGPRS is sent at PDP Context Establishment Acknowledgement and at Change of Position Context.

Quality of Service contains the following information elements:

C Conditional (The IE shall be sent, if available)

3GPP TSG CN WG2#12 Helsinki, Finland 17 - 21 July 2000

			REQUE	ST Please se page for i	,	le at the bottom of th to fill in this form cori	
		23.078	CR 1	91	Current Versio	on: <u>3.5.0</u>	
GSM (AA.BB) or 3	G (AA.BBB) specific			↑ CR number as	allocated by MCC s	upport team	
For submission	meeting # here ↑	for infor	oproval X mation]	strate non-strate		
For Proposed chan (at least one should be	ge affects:	ersion 2 for 3GPP and SMG	The latest versio	n of this form is availabl		rg/Information/CR-Form	
Source:	N2				Date:	30.06.2000	
Subject:	Clean-up th	e Monitoring state	User Intera	ction			
Work item:	CAMEL Ph	ase 3					
(only one category [shall be marked (3 Addition of	modification of fea		release	<u>Release:</u>	Phase 2 Release 96 Release 97 Release 98 Release 99 Release 00	X
<u>Reason for</u> change:		up phase User Intera ld be corrected acco		ot exists in Stage	e 1 3G TS 22.0	78 version 3.3.0).
Clauses affecte	ed: 4.5.6.4	Process gsi	mSSF and p	rocedures			
<u>Other specs</u> affected:		cifications	$\begin{array}{c} \rightarrow L \\ \rightarrow L \\ \rightarrow L \end{array}$	ist of CRs: ist of CRs: ist of CRs: ist of CRs: ist of CRs: ist of CRs:			
<u>Other</u> comments:	23.078 CR 15- during Monito names. 'Figure 4.63s:	o phase User Interac 4 in TDoc N2-00012 ring, i.e. to remove Process gsmSSF (sh R proposes to delete	22 introduces the state xxx_ neet 19)' has r	the final remov MON and to de ot been deleted	al of the the Us elete '_WFI_' ir in this CR.	ser Interaction a the the other st	

- First modified section -

4.5.6.4 Process gsmSSF and procedures

The call gap operation can only be received for an opened transaction between the gsmSSF and the gsmSCF.

•••

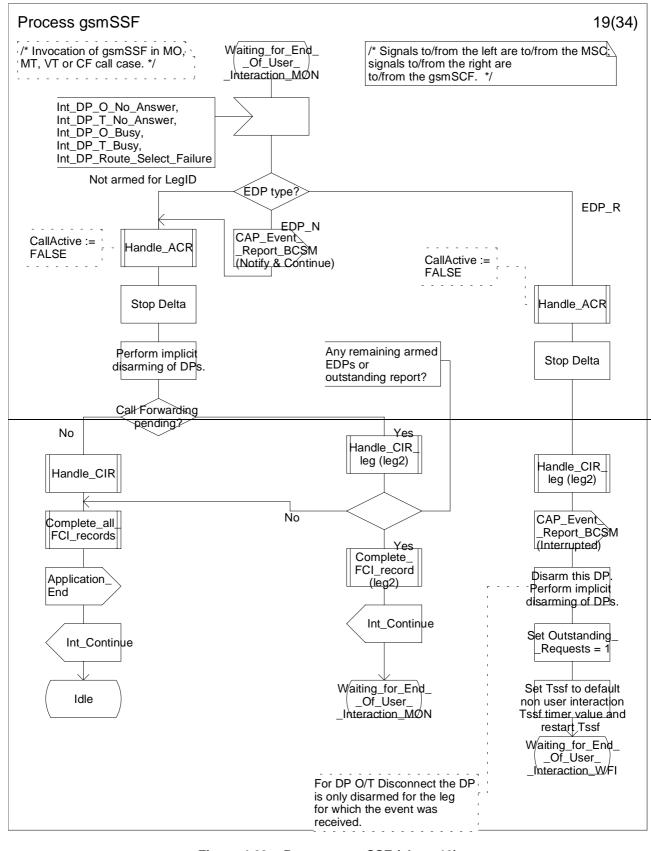


Figure 4.63s: Process gsmSSF (sheet 19)

3GPP TSG CN ... Helsinki, Finland 17 - 21 July 2000 Document rev N2-000288 e.g. for 3GPP use the format TP-99xxx or for SMG, use the format P-99-xxx

		CHANGE	REQI	JEST	Please see page for in		ile at the bottom of th to fill in this form cori	
		23.078	CR	193r	'1 (Current Versi	on: 3.5.0	
GSM (AA.BB) or 3G	(AA.BBB) specifica	tion number \uparrow		↑ C	CR number as a	allocated by MCC s	support team	
For submission t list expected approval me	eeting # here ↑		pproval rmation	X version of this	s form is available	strate non-strate	-	nly)
Proposed chang (at least one should be m		(U)SIM	ME		UTRAN / I		Core Network	
Source:	N2					Date:	19.07.2000	
Subject:	GPRS Char	<mark>ge of Position Pr</mark>	ocedure	for Sess	sion and C	ontext		
Work item:	CAMEL Pha	se 3						
Category:FA(only one categoryshall be markedCwith an X)D	Addition of f	nodification of feat		rlier relea	x ase	Release:	Phase 2 Release 96 Release 97 Release 98 Release 99 Release 00	X
<u>Reason for</u> <u>change:</u>	 "Figure 6.10 a: Procedure CAMEL_GPRS_Routeing_Area_Update (sheet 1)" is using "Int_DP_Change_Of_Position". However this signal is not received by the gprsSSF but only the signals "Int_DP_Change_Of_Position_Session" and "Int_DP_Change_Of_Position_Context". It is proposed that the two issues Change of Position Session and Change of Position Context should be distinguished and the corresponding signals send. Furthermore it is proposed to use better values to be reported for error and detach situations. For the context corresponding results should apply. Int_error from gprsSSF: Result := Abort_session Detach from MS: Result := Release_session Int_Release_Session from gprsSSF: Result := Release_session 							
Clauses affected	<u>6.5.2.4</u>	Handling of	F GPRS	Routeing	Area Upd	ate		
affected:		ifications	5 - -	$\begin{array}{l} \rightarrow \ \text{List of} \\ \rightarrow \ \text{List of} \end{array}$	f CRs: f CRs: f CRs:			
<u>Other</u> comments:	In some figure	s 'Contest' shall be	replaced	by 'Conte	ext'.			

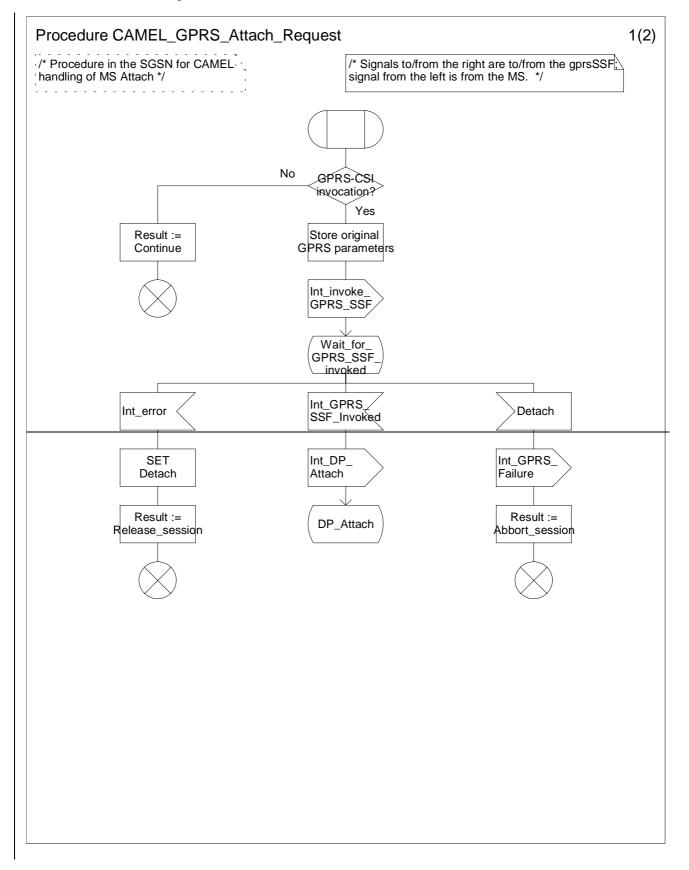
6.5.2 Handling GPRS in the SGSN

The functional behaviour of the SGSN is specified in 3G TS 23.060 [11]. The procedures specific to CAMEL are specified in this subclause :

- Procedure CAMEL_GPRS_Attach_Request;
- Procedure CAMEL_GPRS_Detach_Indication;
- Procedure CAMEL_GPRS_Routeing_Area_Update_Session;
- Procedure CAMEL_GPRS_Routeing_Area_Update_Context;
- Procedure CAMEL_GPRS_Context_Acknowledge;
- Procedure CAMEL_GPRS_Activate_PDP_Context;
- Procedure CAMEL_GPRS_Create_PDP_Context;
- Procedure CAMEL_GPRS_Modify_PDP_Context;
- Procedure CAMEL_GPRS_Deactivate_PDP_Context.

– Next modified section —

6.5.2.3 Handling of GPRS Attach/Detach



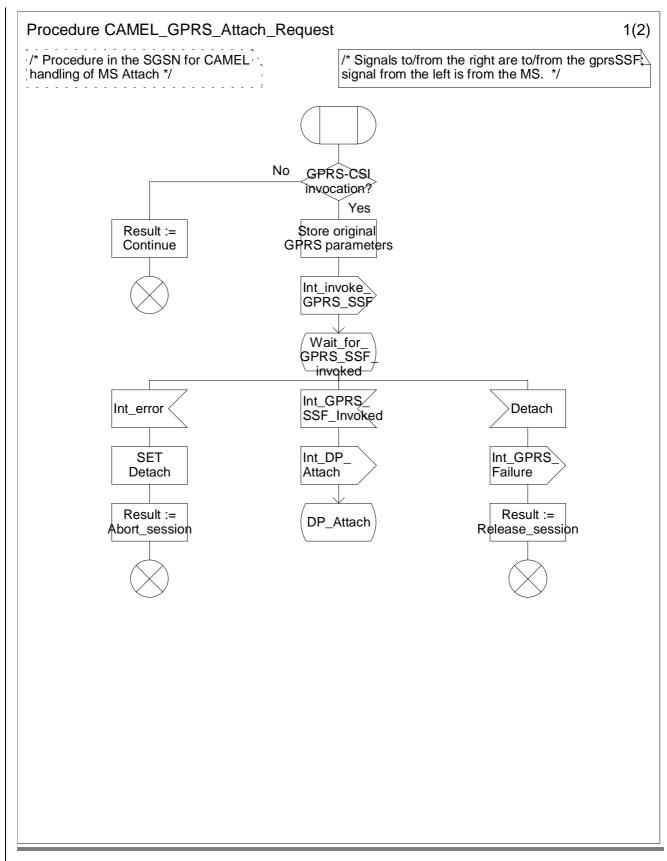
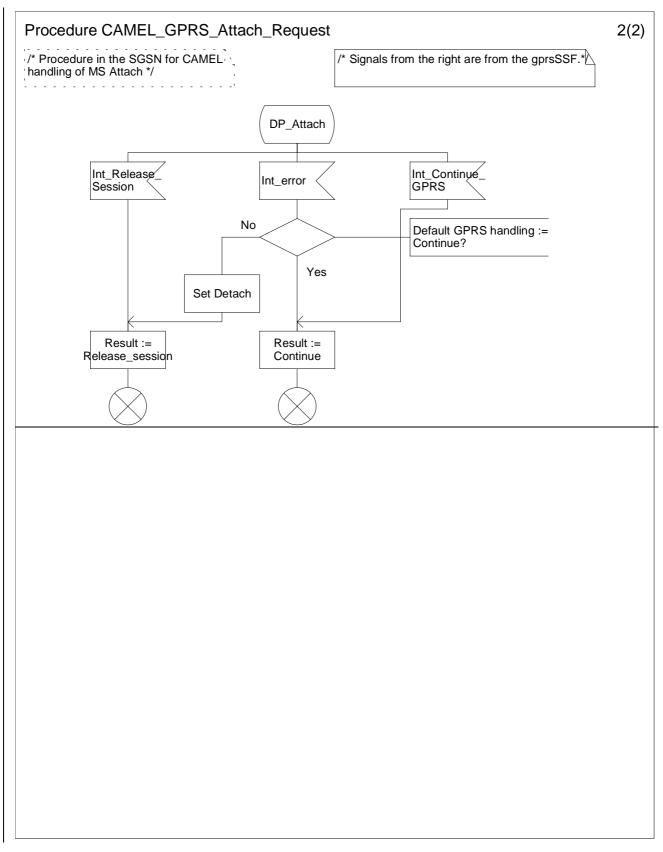


Figure 6.1 a: Procedure CAMEL_GPRS_Attach_Request (sheet 1)



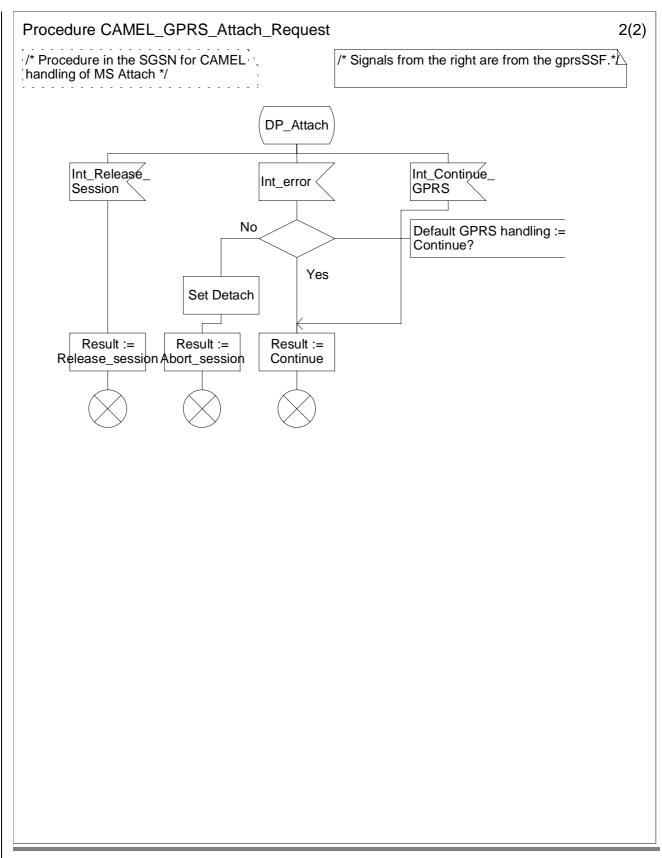


Figure 6.1 b: Procedure CAMEL_GPRS_Attach_Request (sheet 2)

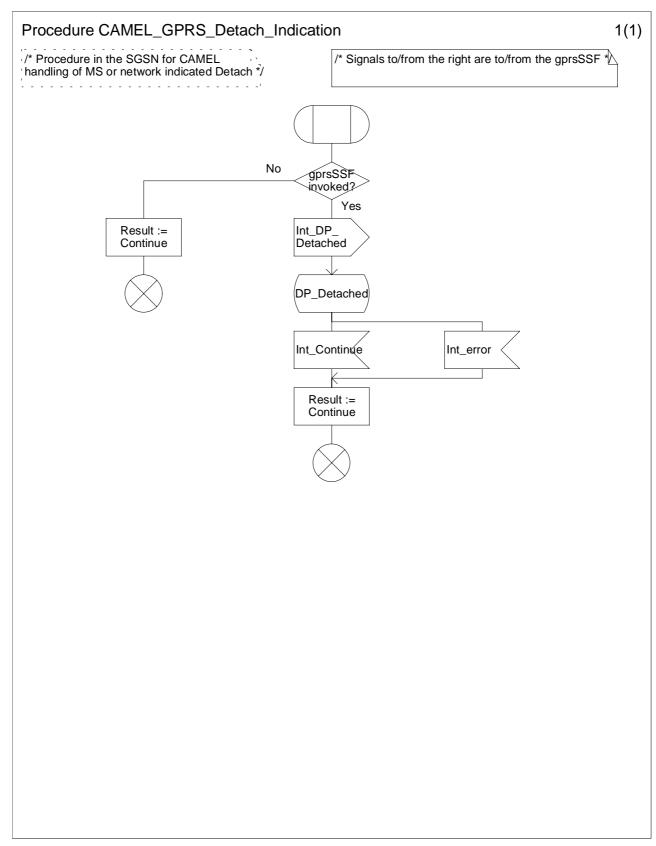
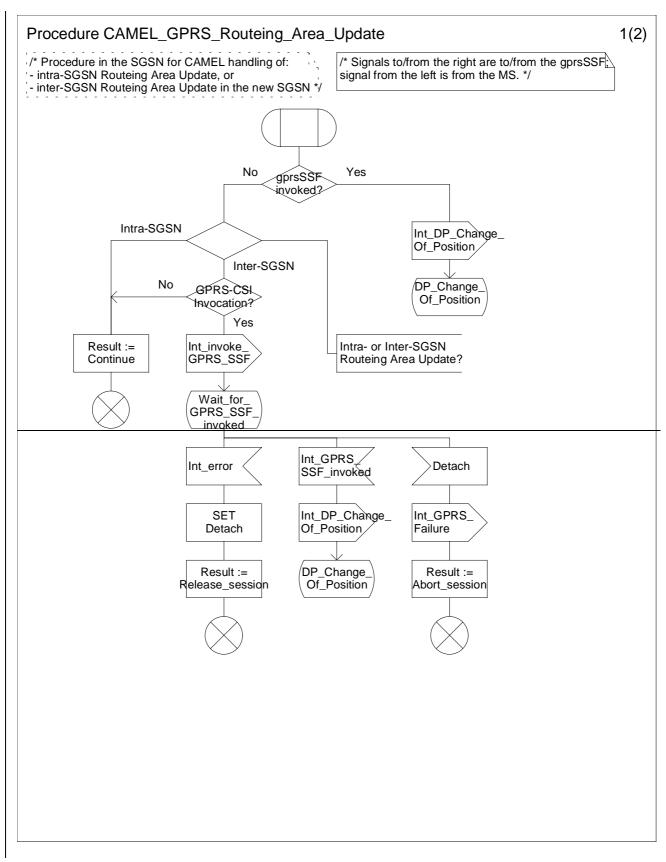


Figure 6.2: Procedure CAMEL_GPRS_Detach_Indicaton (sheet 1)





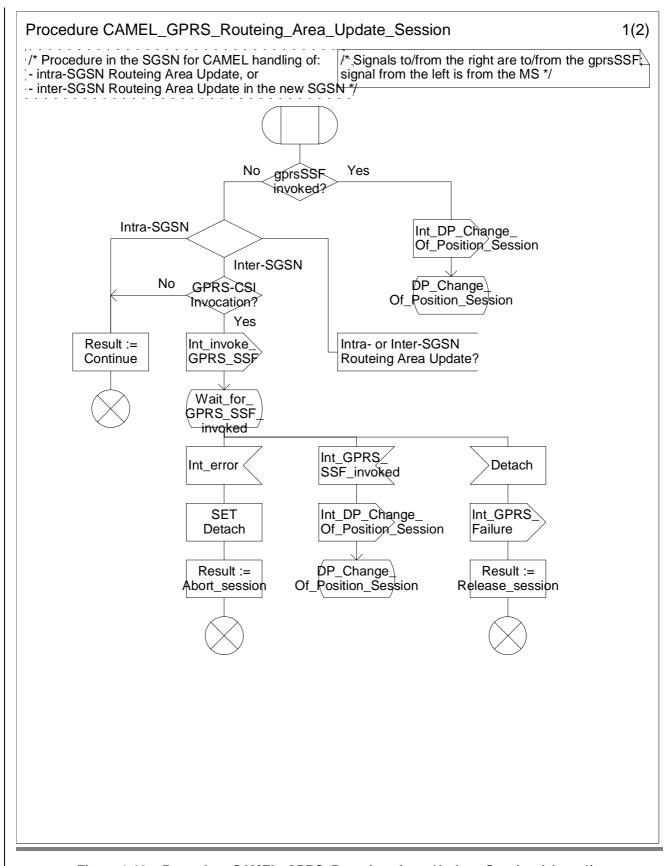
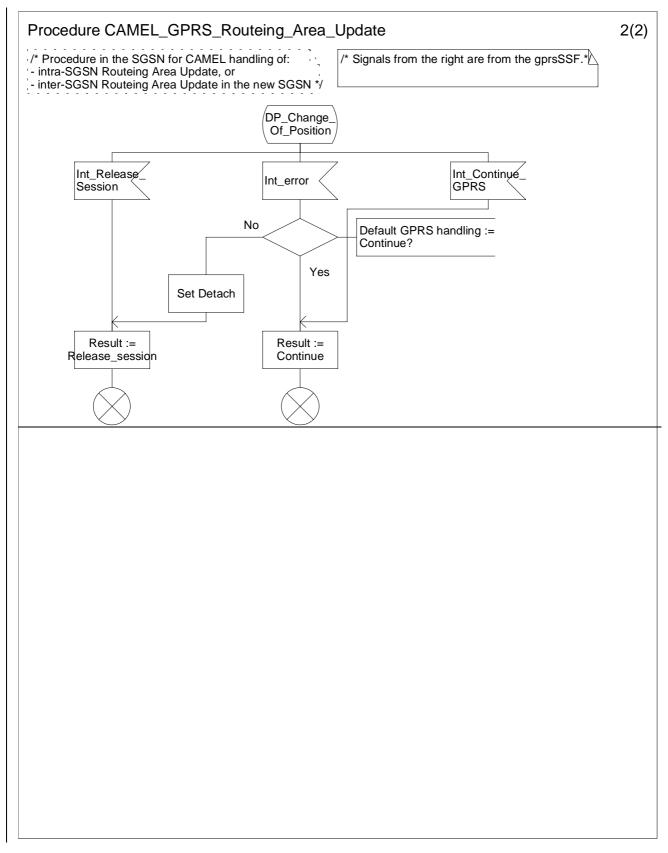


Figure 6.10a: Procedure CAMEL_GPRS_Routeing_Area_Update_<u>Session</u> (sheet 1)



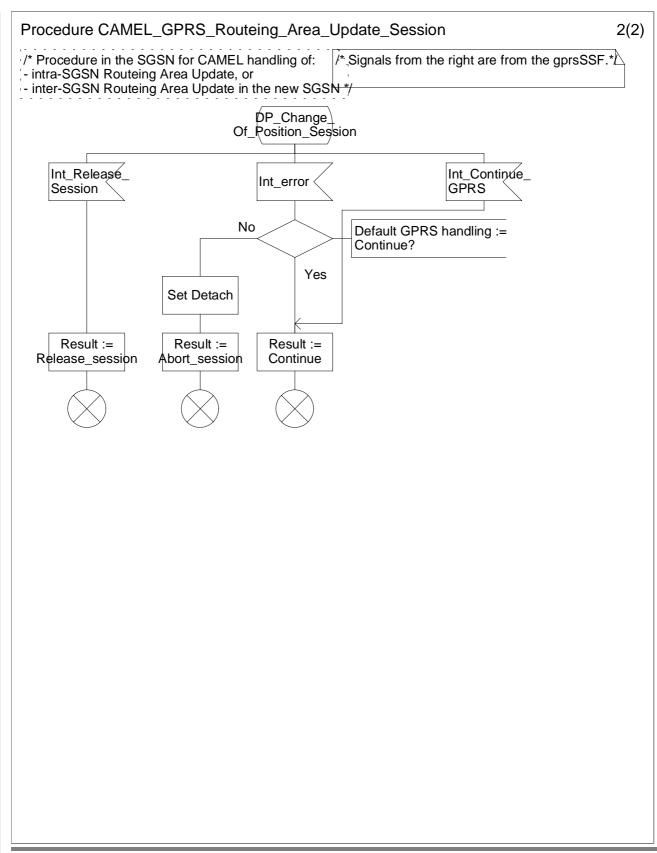


Figure 6.10b: Procedure CAMEL_GPRS_Routeing_Area_Update_<u>Session</u> (sheet 2)

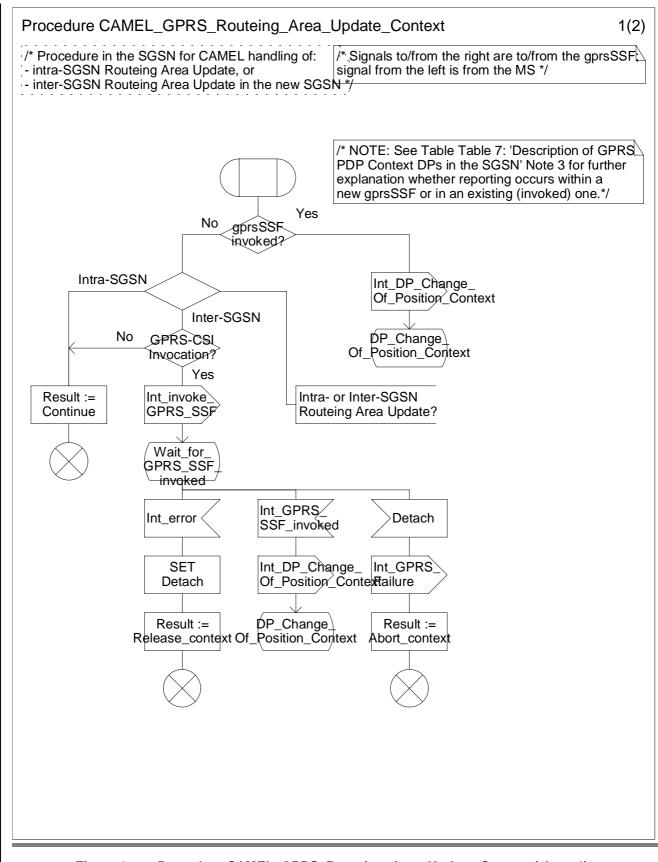


Figure 6.x a: Procedure CAMEL_GPRS_Routeing_Area_Update_Context (sheet 1)

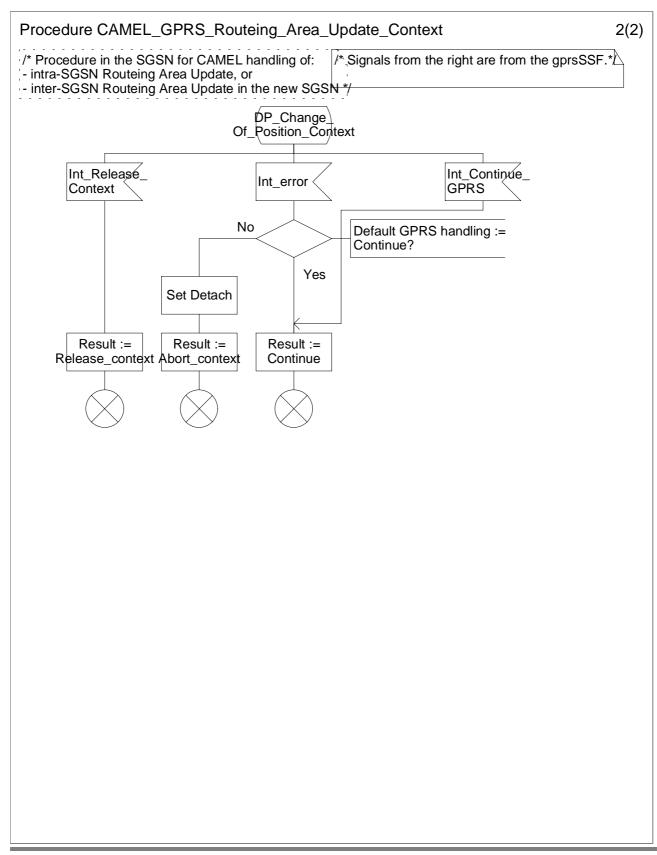


Figure 6.x b: Procedure CAMEL_GPRS_Routeing_Area_Update_Context (sheet 2)

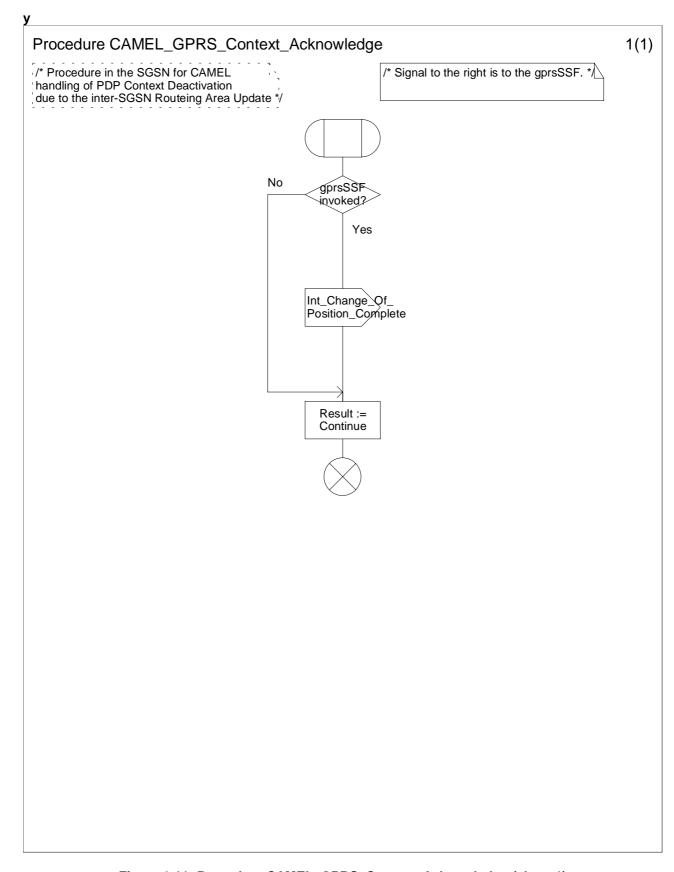
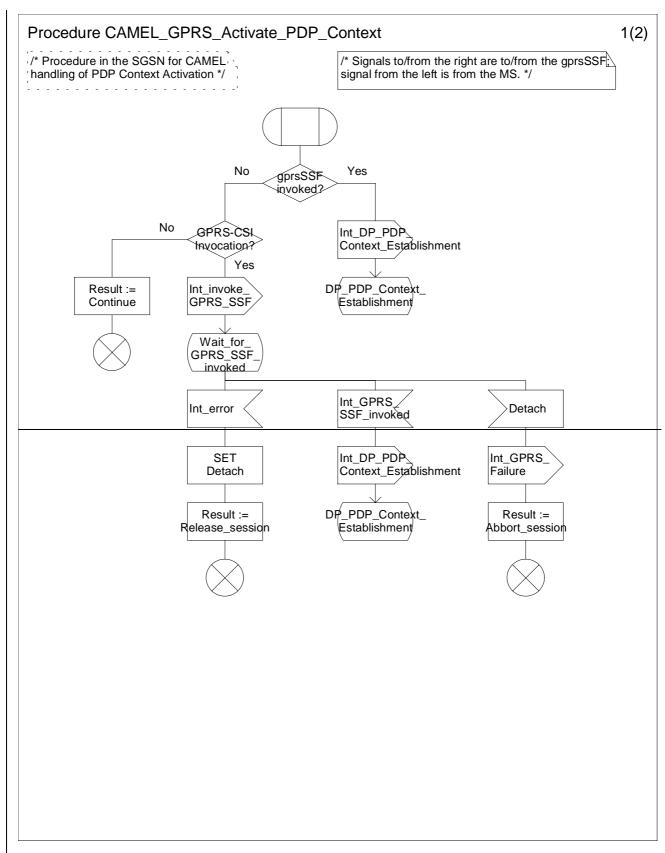


Figure 6.11: Procedure CAMEL_GPRS_Context_Acknowledge (sheet 1)





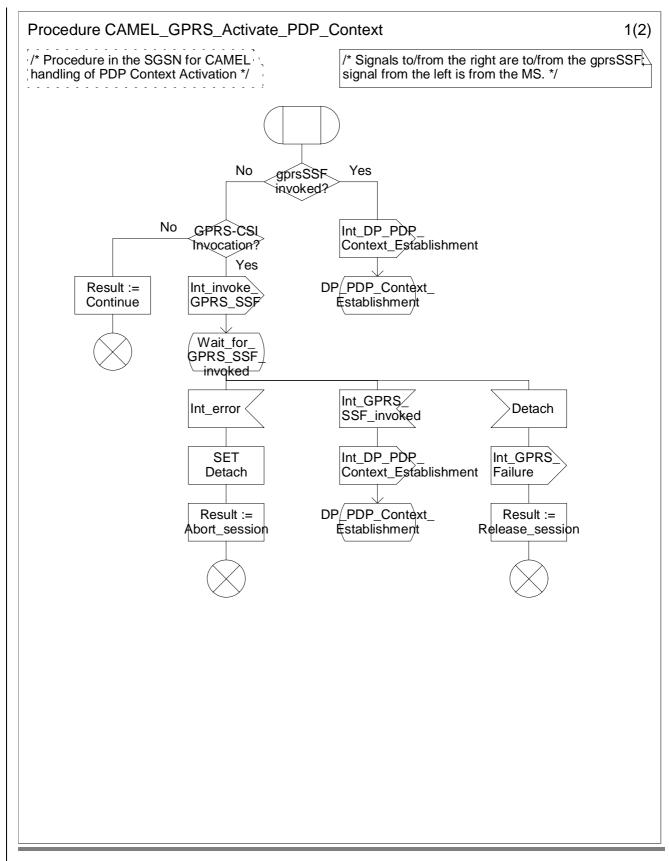
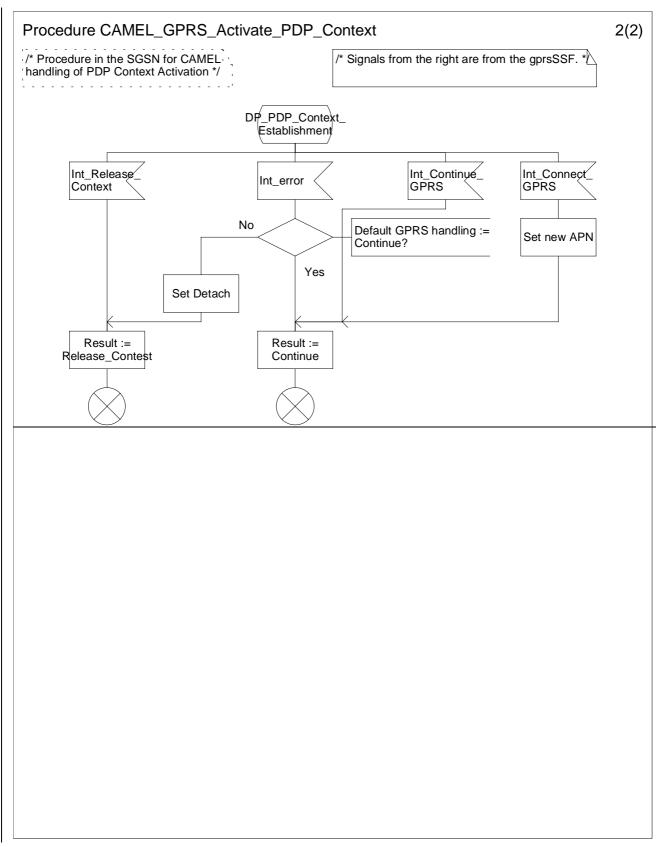


Figure 6.3 a: Procedure CAMEL_GPRS_Activate_PDP_Context (sheet 1)

16



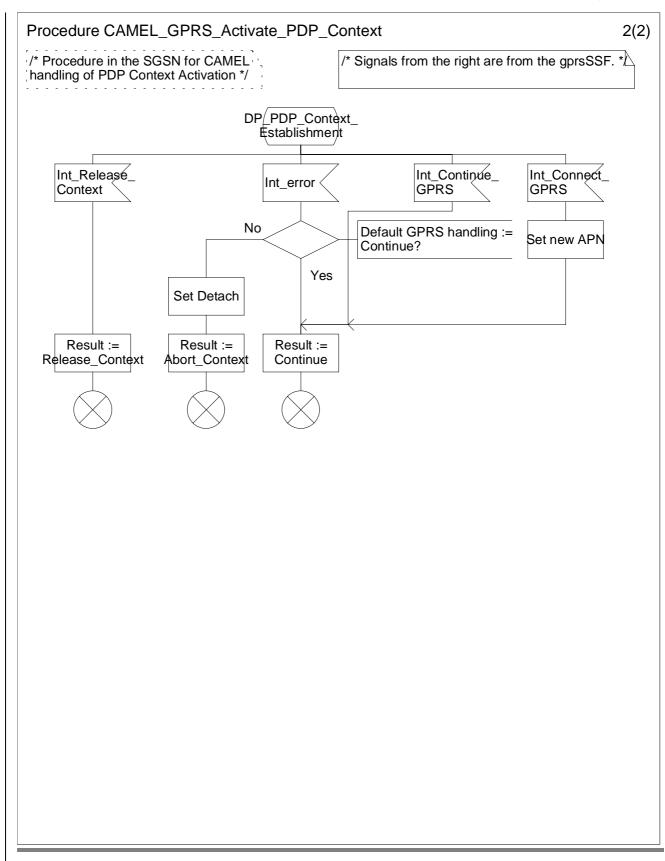
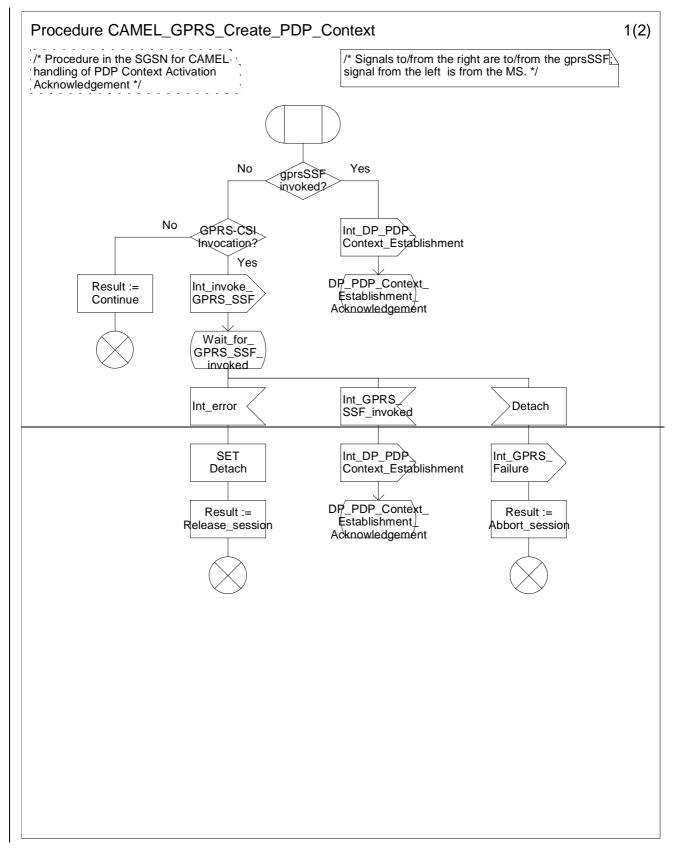


Figure 6.3 b: Procedure CAMEL_GPRS_Activate_PDP_Context (sheet 2)



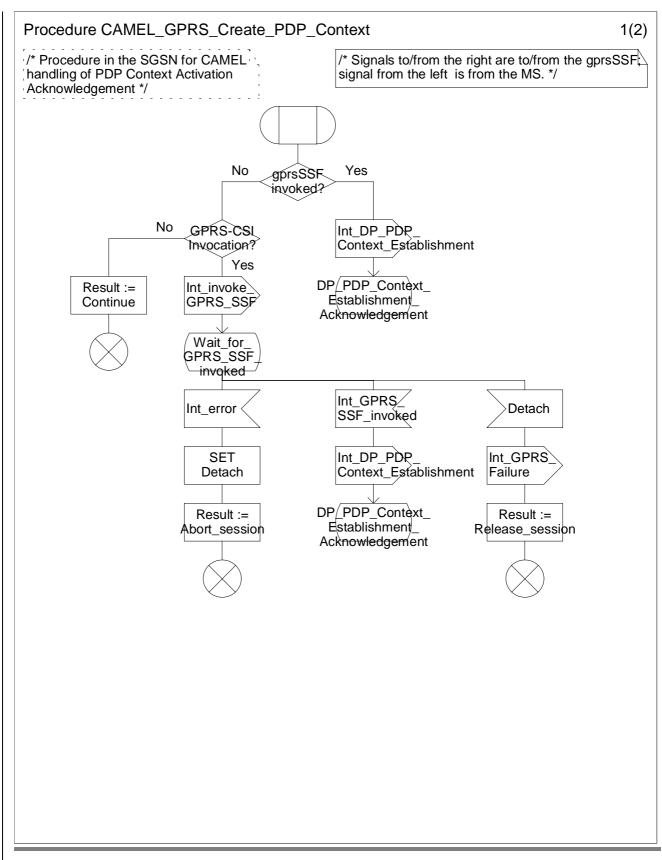
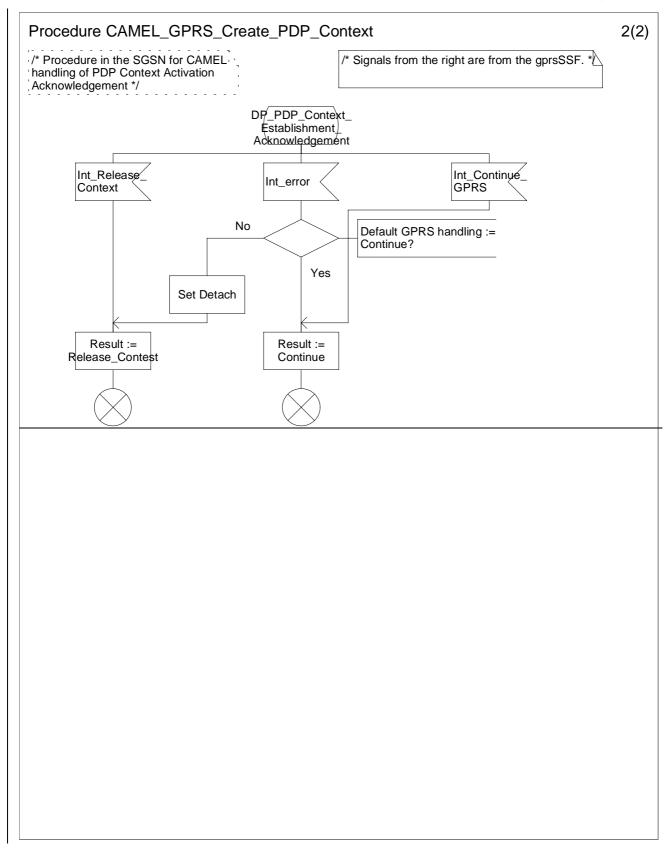


Figure 6.4 a: Procedure CAMEL_GPRS_Create_PDP_Context (sheet 1)



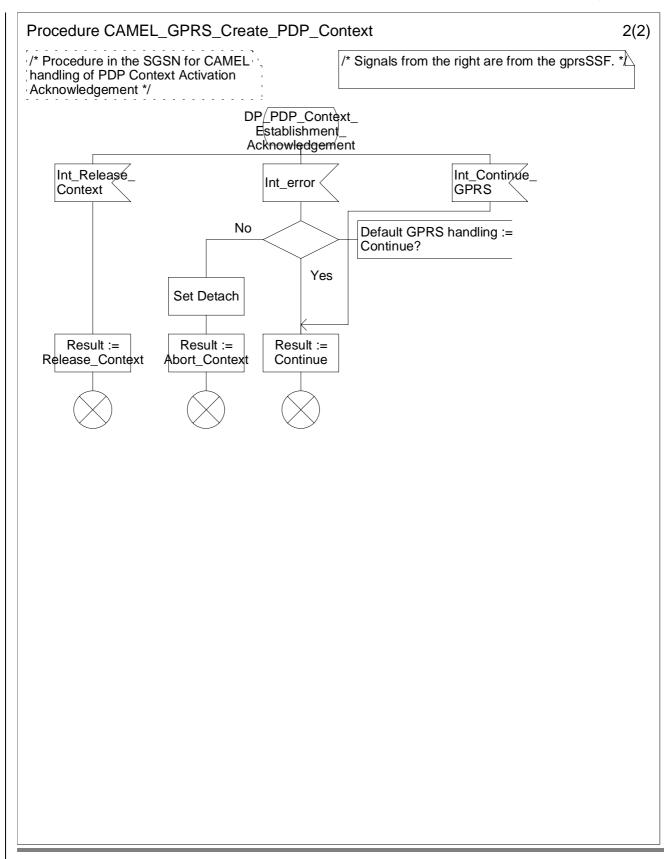


Figure 6.4 b: Procedure CAMEL_GPRS_Create_PDP_Context (sheet 2)

1

3GPP N2 Meeting Seattle, USA, 28 August 2000 – 1 September 2000

	CHANGE REQUEST								
			23.078 CR 194r3				Current Version: 3.5.0		
For submissic	For submission to: CN#9 for approval X strategic for information non-strategic								
Proposed cha	ng	e affects:	(U)SIM	ME	UTR	RAN /	/ Radio	Core Network	κ 🦲
Source:		N2					Date:	01 09 2000	
Subject:		Corrections	on GPRS						
Work item:		CAMEL Ph	ase 3						
<u>Category:</u>	F A B C D	Addition of	modification of fea		rlier release	X	Release:	Phase 2 Release 96 Release 97 Release 98 Release 99 Release 00	x
<u>Reason for</u> change:			to the GPRS SDI		detailed ove	rviev	w of the propos	sed changes.	
Clauses affect	ted	<u>:</u> 6							
Other specs	C	Other 3G cor	e specifications	-	\rightarrow List of CRs	s:			
affected:	N E	Other GSM of MS test spec 3SS test spe D&M specifio	cifications	-	→ List of CR: → List of CR: → List of CR: → List of CR: → List of CR:	s: s:			
<u>Other</u> comments:	S	SDL figure nu	mbering shall be up	dated.					

Sect. 6.1.1	Figure has been modified: 'IPLMN' has been removed (not relevant for GPRS) etc.					
6.4.2	(figure and table) The DP shall be called 'Detach'; this name is used throughout the spec.					
6.4.3	Capital letter used in figure and table.					
6.4.4.1	Explanatory line added (first reporting of PDP Id)					
6.4.5.2	Explanatory text added: handling of Session and PDP Contexts in old SGSN at hand-over.					
6.4.6	Disarming rule table split in two: one for scenarion #1, one for scenario #2. A single table does not properly indicate what the rules are for the two scenario's. Also, table two indicates which events may be armed through the PDP Context dialogue.					
6.5.2	Consistent Procedure naming is proposed. The procedure names shall correspond with the events that trigger these procedures. These procedure names shall also be used in 23.060.					
	Procedure CAMEL_GPRS_Context_Acknowledge is not needed. PDP Context disconnection due to inter-SGSN hand-over is reported with DP PDP_Context_Disconnection.					

Detailed overview of proposed changes.

2

SDL Figure	Change						
Fig 6.8a	Left branch: not needed; the Int_error signal is an internal signal which can occur in any state; this does not have to be specified.						
	Right branch: The signal 'Abort' shall be used here. It covers internal errors in the SGSN and premature detach from the subscriber.						
Fig. 6.8b	The box 'Set Detach' is not needed and shall be removed						
Fig 6.9	When Detach is armed as EDP-R (6.16p), then gsmSCF may send CAP_Continue (6.16c); gprsSSF then sends Int_Continue_GPRS to the SGSN.						
Fig 6.10a	Left branch: not needed here, see above.						
	The figure has been split up in two, one figure to handle Session update, one figure to handle Context update. This is in alignment with the CAMEL procedure calls in 23.060. The signal names and state names are tailored for the Session update or Context update.						
Fig 6.10b	The figure has been split up in two, one figure to handle Session update, one figure to handle Context update. See above.						
	Box 'Set Detach' is not needed. This parameter is not used by the calling procedure in 23.060.						
	The signal Int_Continue may be returned by process GPRS_SSF.						
Fig 6.11a/b	New figure. This figure specifies the change of context. See figure 6.10a/b.						
Fig 6.11	Figure not needed. At hand-over, Session release in old SGSN or PDP Context Disconnection in old SGSN is reported as EDP ('Detach', 'PDP Context Disconnection').						
Fig 6.12a	Left branch: not needed here, see above.						
	Signal 'int_DP_PDP_Context_Establishment' shall carry a PDP Id.						
Fig 6.12b	Box 'Set Detach' is not needed. This parameter is not used by the calling procedure in 23.060.						
	If PDP Context Establishment is not armed or armed as EDP-N, then gprsSSF returns 'Int_Continue' (6.16).						
Fig 6.13a	Left branch: not needed here, see above.						
	Signal 'int_DP_PDP_Context_Establishment_Acknowledgement' shall carry a PDP Id.						
Fig 6.13b	Box 'Set Detach' is not needed. This parameter is not used by the calling procedure in 23.060.						
	If PDP Context Establishment Acknowledgement is not armed or armed as EDP-N, then gprsSSF returns 'Int_Continue' (6.16).						
Fig 6.14	Signal 'Int_QoS_Change' shall carry a PDP Id.						
Fig 6.15	Signal 'Int_DP_PDP_Context_Disconnection' shall carry a PDP Id.						
	When PDP Context disconnection is armed as EDP-R, then gsmSCF may send CAP_Continue; gprsSSF then sends Int_Continue_GPRS to the SGSN.						
Sect. 6.5.3.1	SCI-GPRS may be destined for a Session or for a PDP Context. The term 'Answer' is not applicable.						
	When SCI-GPRS is received for the Session, then that Session is always 'active'.						
	When SCI-GPRS is received for a PDP Context, then that PDP Context is 'active' only after acknwoledgement.						

	The section has been split up in two parts, one for SCI_GPRS for PDP Context and one for SCI_GPRS for the Session.
	It shall be possible for the gsmSCF to send SendChargingInformationGPRS to the gprsSSF after PDP Context activation, whereby the SCI-GPRS operation contains two sets of e-parameters (bullet 4 and 5 of section 6.5.3.1.1).
	Explanatory text added for various procedures.
Fig 6.16	A more descriptive text in top left corner is proposed.
Fig 6.16a	Tssf description added; Tsw shall carry a qualifier: Session or PDP Id; Volume counting for the session is removed (agreed by SA1 and CN2).
Fig 6.16b	Correction to Tssf description
	Open GPRS Dialogue added (When gprsSSF goes to Idle, there is also a box 'Terminate GPRS Dialogue'); setting the GPRS Reference number ia part of 'Open GPRS Dialogue'
	SessionActive or ContextActive shall be set TRUE (it is set FALSE upon Detach or Disconnection)
6.16c	Handle_AC_GPRS shall carry Session / PDP indicator.
	Move Set Tssf in second branch up (SDL consistemcy)
	For Cancel_GPRS, only cancel EDPs and reports for Session or indicated PDP Context.
	Stop Tssf after Connect_GPRS is not needed; it is done already later in the SDL.
	Signals Int_Connect_GPRS and Int_Continue_GPRS shall carry a Session or PDP indicator.
	'Relationship' is specific for Session or PDP Context. To determine if the gprsSSF shall transit to Monitoring or Idle, it shall be checked if ' any ' report or EDP is outstanding. To determine the new Monitor Relationship, only the EDPs for the Session or PDP Context in question shall be checked.
	Before going to Idle, close all CDRs.
Fig 6.16d	The boxes 'Handle_FCI_GPRS', 'perform arming of events' and 'handle_SCI_GPRS' shall carry Session or PDP indication.
	RequestReportGPRSEvent may also result in disarming of events.
	Correction to Tssf.
Fig 6.16e	On Session release, all outstanding reports shall be sent up; all PDP shall be set to false
	Setting instruction counter to 0 before going to Idle is not needed
	Signal 'Int_Release_Context' shall carry a PDP Id.
	PDP Context CDR shall be closed when the Context is released
	Before going to Idle, close all CDRs.
	Before going to Idle, check for EDPs and reports
	When remaining in state WFI, restart Tssf
Fig 6.16f	Signal Int_Change_of_Position_Complete does not exist; PDP_Context_Disconnection is used instead
	Int_Continue shall carry a PDP Id; same for Entity_Released_GPRS
	Tssf shall be reset after sending Entity_Released_GPRS
	For the disconnected PDP, the CDR shall be closed
Fig 6.16g	Starting Delta timers is done in Handle_ACR_GPRS
	Tssf shall be set. Reason is that an operation is sent to the SCP in state WFI (ACR-GPRS); after sending an operation in state WFI, Tssf shall be set.
	Session or PDP Id shall be passed on to Handle_ACR_GPRS as input parameter.
	Volume counting for the session is removed (agreed by SA1 and CN2).
Fig 6.16h	Int_Error is not sent to some internal process; it is sent to the SGSN .
	All CAMEL procedures that are waiting for instructions from the gsmSCF shall receive an Int_Error signal (the instruction counter is used hereto).
	The gprsSSF shall send signal 'TC_Abort' tho the GPRS dialogue handler, instead of signal 'Abort'. TC_Abort is the TC message that shall be sent to the gsmSCF. (analogous to sending 'TC_End' to the GPRS dialogue handler. TC_End is the TC message that shall be sent to the gsmSCF)
	The 'Default GPRS Handling' parameter shall be to used to determine whether to continue or to release. (the Int_Error signal to the active procedures has the same effect)
Fig 6.16i	Procedure calls need to carry a Session or PDP indicator.

	Second branch from left. After disarming EDPs and reports for the Session or a PDP Context, check for outstanding EDPs and reports before going to Idle.						
	Before going to Idle, close all CDRs.						
	Third branch from left, SDL layout consistency.						
Fig 6.16j	Procedure calls need to carry a Session or PDP indicator.						
	Before going to Idle, close all CDRs.						
	When the Session is released, all reports shall be sent; all PDP shall be marked as inactive						
	Int_Release_Context shall carry a PDP Id						
	When a PDP Context is force released, the CDR for that PDP Context shall be closed.						
	check for outstanding EDPs and reports before going to Idle						
Fig 6.16k	Operation name corrected						
	Disarming events may be for Session or PDP Context						
	When the last EDP-R for a PDP Context has been cancelled, the CDR for that PDP Context shall be closed.						
	'Relationship' is specific for Session or PDP Context. See above.						
	Before going to Idle, close all CDRs.						
Fig 6.161	Signal Int_Change_of_Position_Complete does not exist; PDP_Context_Disconnection is used instead						
	In the case of EDP-N and not armed, the CDR for the PDP Context shall be closed.						
	Int_Continue, EntityReleasedGPRS shall carry a PDP Id						
	Middle branch, Stop Tssf is not needed; gprsSSF is in monitoring and stays in monitoring or goes to Idle.						
	Before going to Idle, close all CDRs.						
	Rightmost branch, Tssf correction						
	Rightmost branch, Instruction counter can be set to 1.						
Fig 6.16m	An event is detected, so Implicit Disarming shall be performed						
	When the event is not armed, then gprsSSF shall send Int_Continue to the SGSN; otherwise the SGSN will hang.						
	Before going to Idle, close all CDRs.						
	Rightmost branch, Tssf correction						
	Check for outstanding EDPs and reports before going to Idle						
	Procedure Handle_PDP_Acknowledgement is called (this is a new procedure)						
New figure	Same input signals as figure 6.16m, but now for state WFI						
Fig 6.16n	Starting Delta timers is done in Handle_ACR_GPRS						
	Before going to Idle, close all CDRs.						
	The expired timer shall be passed on to Handle_ACR_GPRS as input parameter						
	Volume counting for the session is removed (agreed by SA1 and CN2).						
Fig 6.160	Internal signal shall carry a PDP Id.						
-	If a report is pending for the PDP Context, then Handle_ACR shall be called and the TC dialogue shall be closed (TC_End).						
New figure	Same as figure 6.160, but in state WFI						
	Tssf shall be restarted if an operation has been sent to the gsmSCF						
Fig 6.16p	Signal Int_Change_of_Position_Session does not exist; Int_DP_Detach is used instead.						
	If an event is not armed or it is armed as EDP-N, then first stop Tssf.						
	Set all PDP Context Active indicators to False; they are used in ACR-GPRS (PDP Id)						
	The user is detached, so send up <u>all</u> outstanding reports.						
	If an event is not armed or it is armed as EDP-N, then close <u>all</u> CDRs.						
	Rightmost branch, Tssf correction.						
Fig 6.16q	Figure split up in two parts: one for Tsw (Session) and one for Tsw (PDP). The handling of the tariff switch for the Session is different from the handling of the tariff switch for a PDP Context.						
Fig 6.17a	When more TC components (operations) are to be sent to the gsmSCF or operations from the gsmSCF						

	are waiting to be processed, then the TC dialogue shall not be closed.					
	The dialogue handler may receive 'TC_Abort' from process GPRS_SSF.					
	Textual correction.					
Fig 6.18a	Textual corrections in check-diamonds.					
	Volume counting for the session is removed (agreed by SA1 and CN2).					
	Tsp shall be started in right branch					
Fig 6.18b	Textual corrections in check-diamond					
	When the SCP sends AC-GPRS, containing a Context volume counter, then a Tariff switch may also be provided. (Tsw handling added in left branch).					
	When AC-GPRS for PDP Context is received before a PDP Context is acknowledged, then the timing/counting shall only start when the PDP Context is acknowledged. The report is set to pending.					
Fig 6.19a	Textual corrections in check-diamond					
	Volume counting for the session is removed (agreed by SA1 and CN2).					
	The SDL shall indicate clearly which e-parameters shall be checked and discarded.					
Fig 6.19b	Textual corrections in check-diamond					
	The SDL shall indicate clearly which e-parameters shall be checked and discarded.					
Fig 6.20	This figure has been added. It follows the description in section 6.5.3.1 in the present CR.					
Fig. 6.22	New figure.					
	When a PDP Context is acknowledged or when a PDP Context is handed over to a new SGSN (scenario #1), then the PDP Context shall be marked as Active.					
	When a PDP Context is acknowledged, pending e-parameters for that PDP Context shall be sent to the SGSN.					
	If a timer or counter is pending for that PDP Context, that timer or counter shall be started.					
-	·					

5

**** FIRST CHANGE ****

6

6 GPRS interworking

6.1 Architecture

6.1.1 Functional Entities used for CAMEL

This subclause describes the functional architecture needed to support GPRS interworking for CAMEL. Figure 6.1 shows the functional entities involved in a GPRS session requiring CAMEL support. The architecture is applicable to the third phase of CAMEL.

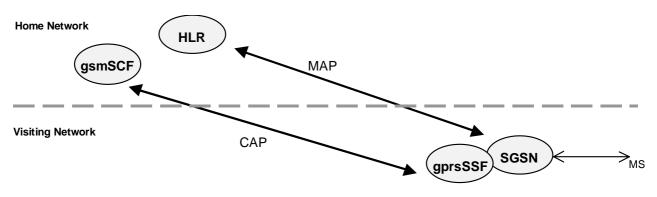


Figure 6.1 Functional architecture for support of CAMEL

HLR: The HLR stores for subscribers requiring CAMEL support the information relevant to the current subscription GPRS-CSI. The GPRS-CSI is stored in the HLR only.

SGSN: When processing GPRS Attach requests or Inter-SGSN Routeing Area Updates for subscribers requiring CAMEL support, the SGSN receives a GPRS-CSI from the HLR, indicating the SGSN to request instructions from the gprsSSF. The SGSN monitors on request the GPRS events and informs the gprsSSF of these events during processing, enabling the gprsSSF to control the execution of the GPRS session or individual PDP contexts in the SGSN.

gprsSSF: see subclause 3.1.

gsmSCF: see subclause 3.1.

6.1.2 Interfaces defined for CAMEL

6.1.2.1 SGSN - gprsSSF interface

This is an internal interface. The interface is described in the specification to make it easier to understand the handling of DPs (arming/disarming of DPs, DP processing etc.).

6.1.2.2 gprsSSF - gsmSCF interface

This interface is used by the gsmSCF to control a GPRS session or individual PDP Context in a certain gprsSSF. Relationships between the gprsSSF and the gsmSCF (GPRS dialogues) on this interface are opened as a result of the gprsSSF sending a request for instructions to the gsmSCF.

6.1.2.3 HLR – SGSN interface

This interface is used to send CAMEL related subscriber data to a visited GPRS network, e.g. GPRS-CSI.

6.2 Detection Points (DPs)

See subclause 4.2.

6.3 Description of CAMEL Subscriber Data

6.3.1 GPRS CAMEL Subscription Information (GPRS-CSI)

This subclause defines the contents of the GPRS CAMEL Subscription Information.

6.3.1.1 gsmSCF Address

Address to be used to access the gsmSCF for a particular subscriber. The address shall be an E.164 number to be used for routeing.

6.3.1.2 Service Key

The Service Key identifies to the gsmSCF the service logic that shall apply.

6.3.1.3 Default GPRS Handling

The Default GPRS Handling indicates whether the GPRS session or PDP context shall be released or continued as requested in case of error in the gprsSSF to gsmSCF dialogue.

6.3.1.4 TDP List

The TDP List indicates on which detection point triggering shall take place.

6.3.1.5 CAMEL Capability Handling

CAMEL Capability Handling indicates the phase of CAMEL which is asked by the gsmSCF for the service.

6.3.1.6 CSI state

The CSI state indicates whether the GPRS-CSI is active or not.

6.3.1.7 Notification flag

The notification flag indicates whether the change of the GPRS-CSI shall trigger Notification on Change of Subscriber Data or not.

6.3.1.8 gsmSCF address list for CSI

The gsmSCF address list indicates <u>contains</u> a list of gsmSCF addresses to which Notification on Change of Subscriber Data is to be sent. This list is common to all CSI.

6.4 Description of CAMEL State Models

GPRS can support multiple PDP contexts simultaneously for an attached subscriber, requiring the behaviour of a GPRS session to be modelled by two state models, one for the attach/detach procedures (GPRS Attach/Detach State Model) and the other for modelling individual PDP Contexts (GPRS PDP Context State Model).

6.4.1 General Handling

The GPRS State Model is used to describe the actions in an SGSN during processing of a GPRS session or PDP Contexts.

Figure shows the components that have been identified to describe a GPRS State Model.

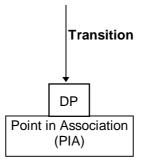


Figure 6.2: GPRS State Model Components

6.4.2 GPRS Attach/Detach State Model

The GPRS Attach/Detach State Model is used to model the behaviour of the GPRS attach/detach procedures.

When encountering a DP the Attach/Detach State Model processing is suspended at the DP and the SGSN indicates this to the gprsSSF which determines what action, if any, shall be taken in case the DP is armed.

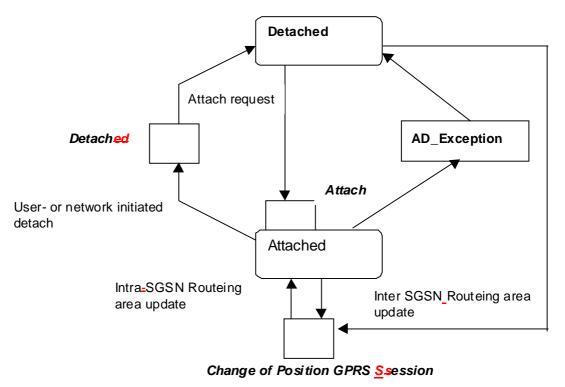


Figure 6.3: GPRS Attach/Detach State Model

CAMEL Detection Point	DP Type	Description					
DP Attach	TDP-R	A request to attach is received.					
DP Change of <u>P</u> eosition GPRS <u>S</u> ession	TDP-R ¹⁾ , EDP-N	Routeing Area Update is accepted.					
DP Detach ed	EDP-N, EDP-R	A detach request is received either from the MS, the SGSN or a 'Cancel Location' received from HLR or Inter SGSN Routeing update occured in the old SGSN.					
Note 1:Change of Position GPRS session is reported as TDP-R in the case of Inter-SGSN Routeing Area Update (provided that this DP is statically armed in GPRS-CSI). Change of Position GPRS session is reported as EDP-N in the case of Intra-SGSN Routeing Area Update (provided that this DP is dynamically armed by the Service Logic).							

Table 1: Description of GPRS Attach/Detach DPs in the SGSN

g

6.4.2.1 Description of the Attach/Detach model (PIAs)

This subclause describes the model for the attach and detach a GPRS session in the SGSN. For each PIA a description can be found of the entry events, actions and exit events.

6.4.2.1.1 Detached

Entry events:

- Detach (user or network initiated) and clearing of a previous GPRS session.
- Processing of exceptional conditions, e.g. STANDBY timer expiry in the SGSN.

Actions:

- Interface is idled.
- Attach request is received from MS containing the IMSI/P-TMSI and the type of attach requested and, the identity of the MS is established (IMSI) (DP Attach), or Inter-SGSN Routeing Area Update Request is accepted (DP Chage of position GPRS session).
- Information being analyzed, e.g. GPRS-CSI is analyzed.

Exit events:

- GPRS-CSI is analyzed (DP Attach or DP Change of position GPRS session).

6.4.2.1.2 Attached

Entry events:

- GPRS-CSI is analyzed (DP Attach).

Actions:

- MM contexts are established at the MS and the SGSN.

Exit events:

- A GPRS Detach request is received from the MS or the GGSN (DP Detached).
- Intra-SGSN Routeing Area Update is accepted (DP Change of position GPRS session).
- An exception is encountered, e.g. STANDBY timer expiry.

The GPRS Attach/Detach State Model shall only have one or more GPRS PDP Context State Models associated with it when in the Attached state. A GPRS PDP Context State Model cannot exist without its associated GPRS Attach/Detach State Model being in the Attached state. Closure of the GPRS Attach/Detach State Model via a detach will result in the idling of all associated GPRS PDP Context State Models and the release of the associated GPRS PDP Contexts.

It shall not be necessary to trigger a relationship from the GPRS Attach/Detach State Model to the gsmSCF in order for triggering to occur in an associated GPRS PDP Context State Model. However, in this latter case a GPRS Attach/Detach State Model shall still exist at the SGSN. This is so that CSE-initiated detach events sent within a given GPRS PDP Context relationship shall result in the GPRS Attach/Detach State Model transiting to the Detached state.

As noted above, in this state no PDP Contexts can exist and so all associated GPRS PDP Context State Models will transit to state Idle.

10

6.4.3 GPRS PDP Context State Model

The GPRS PDP Context State Model is used to model the behaviour for the GPRS PDP Context procedures. There is one PDP Context State Model per GPRS PDP context.

When encountering a DP the PDP Context State Model processing is suspended at the DP and the SGSN indicates this to the gprsSSF which determines what action, if any, shall be taken in case the DP is armed.

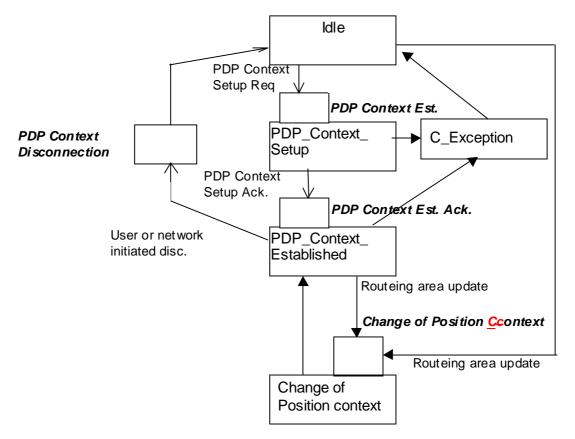


Figure 6.4: GPRS PDP Context State Model

ſ	CAMEL	Detection Point	DP Type	Description				
	DP PDP Context Establishment		TDP-R ¹ , EDP-R	Activate PDP Context request is received from the MS.				
	DP PDP Context Establishment Acknowledgement		TDP-R ²⁾ , EDP-R, EDP-N	Create PDP Context response is received from the GGSN.				
	DP PDP Context Delisconnection		EDP-N, EDP-R	Deactivate PDP Context Request is received from the MS, Delete PDP Context request is received from the GGSN. Inter SGSN Routeing update occured in old SGSN.				
	DP Change of	of <u>P</u> osition <u>C</u> ontext	TDP-R ³⁾ , EDP-N, EDP-R	Routeing Area Update is accepted.				
	NOTE 1: The PDP Context Establishment shall be reported as TDP-R (provided that this DP is statically armed in GPRS-CSI) if there is no relationship with the gsmSCF. If there is a relationship with the gsmSCF it shall be reported as EDP-R or EDP-N if armed so.							
	thi	5						
	NOTE 3: Change of Position context is reported as TDP-R in the case of Inter-SGSN Routeing Area Update (provided that this DP is statically armed in GPRS-CSI) if there is no relationship with the gsmSCF.							
	Ar	Change of Position context is reported as EDP-N or EDP-R in the case of Inter-SGSN Routeing Area Update (provided that this DP is armed as generic EDP) if there is a relationship with the gsmSCF.						
		Change of Position context is reported as EDP-N in the case of Intra-SGSN Routeing Area Update (provided that this DP is dynamically armed by the Service Logic).						

Table 2: Description of GPRS PDP Context DPs in the SGSN

11

6.4.3.1 Description of the PDP Context model (PIAs)

This subclause describes the model for PDP Context State Model in the SGSN. For each PIA a description can be found of the entry events, actions and exit events.

6.4.3.1.1 Idle

Entry events:

- Deactivation (user or network initiated) and clearing of a previous PDP Context.
- Processing of exceptional conditions.

Actions:

- Interface is idled.
- Activate PDP Context request is received from MS (containing NSAPI, PDP Type, PDP Address, Access Point Name, QoS Requested, PDP Configuration Options), or Inter-SGSN Routeing Area Update is accepted (DP Change of position context).
- Information being analyzed, e.g. GPRS-CSI is analyzed.

Exit events:

- GPRS-CSI is analyzed (DP PDP Context Establishment or DP Change of position context, new SGSN).

6.4.3.1.2 PDP Context Setup

Entry events:

- GPRS-CSI is analyzed (DP PDP Context Establishment).

Actions:

- GGSN address is derived from the Access Point Name by interrogation of a DNS.
- Create PDP Context Request is sent to the GGSN.

Exit events:

- Create PDP Context Response is received from the the GGSN (DP PDP Context Establishment Acknowledgement).
- An exception is encountered.

6.4.3.1.3 PDP Context Established

Entry events:

- GPRS-CSI is analyzed (DP PDP Context Establishment Acknowledgement or DP Change of position context).

Actions:

- PDP context is established at the MS and the SGSN.

Exit events:

- Deactivation of the PDP Context is received from the MS or the GGSN, or is due to an inter SGSN routing area update (DP PDP Context disconnection, old SGSN).
- Intra-SGSN Routeing Area Update Request is received from the MS (DP Change of position context).
- Inter-SGSN Routeing Area Update (DP Change of position, new SGSN).
- An exception is encountered.

6.4.3.1.4 Change of position context

Entry events:

- Inter SGSN Routing Area update accepted (new SGSN).
- Intra SGSN Routeing Area update request received from the MS.

Actions:

- PDP Context (containing NSAPI, PDP Type, PDP Address, Access Point Name, QoS Requested, PDP Configuration Options) is reestablished in case of Inter-SGSN Routeing Area update accepted (new SGSN).
- Intra SGSN Routeing Area updated.

Exit events:

- reestablishement of the PDP context at the new SGSN and return to PDP context established in case of inter SGSN Routeing Area update accepted in new SGSN (PIA PDP context established).
- Routeing Area update completed in case of intra SGSN Routeing Area update (PIA PDP context established).

6.4.4 GPRS CAMEL Scenarios

Two different scenarios are applicable for CAMEL control of GPRS.

Scenario 1:

Scenario 1 allows CAMEL control of the GPRS session and of multiple PDP contexts related to this session within a single GPRS dialogue.

Scenario 2:

Scenario 2 allows CAMEL control of single PDP contexts. Multiple PDP contexts are controlled in this scenario via multiple GPRS dialogues.

Scenario 1 and scenario 2 are mutually exclusive, i.e. it is not possible to use both for one GPRS session at the same time in one SGSN. A GPRS session is involved in GPRS CAMEL at one moment in time either by using scenario 1 or by using possible multiple instances of scenario 2. GPRS sessions in different SGSNs are independent from a CAMEL perspective.

6.4.4.1 GPRS CAMEL Scenario 1

Scenario 1 allows CAMEL control of the GPRS session and of multiple PDP contexts related to this session within a single GPRS dialogue (Session dialogue).

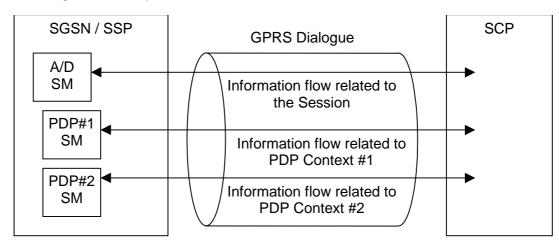


Figure 6.5: GPRS CAMEL Scenario 1

A GPRS dialogue in scenario 1 always consists of one GPRS Attach/Detach State Model and optionally of additional multiple GPRS PDP Context State Models related to the Attach/Detach State Model for the GPRS session. There is at most one GPRS Attach/Detach State Model per non idle GPRS session in one SGSN and at most one PDP Context State Model per active GPRS PDP context in one SGSN. The various PDP Context State Models are treated independently of each other.

The GPRS dialogue and the relationship between the GPRS Attach/Detach State Model and the gsmSCF are always initiated using the TDPs of the GPRS Attach/Detach State Model.

The gsmSCf requests further control or monitoring of individual GPRS PDP contexts using the Request Report GPRS Event information flow. To be informed about new individual PDP contexts the gsmSCF arms the DP 'PDP Context Establishment' or the DP 'PDP Context Establishment Acknowledgement' generically, i.e. without a PDP ID, as an EDP. To be informed about the handed over PDP contexts the gsmSCF arms the DP 'Change of position context' generically as an EDP-N or EDP-R.

Each GPRS PDP context is identified by a PDP ID. The PDP ID is assigned by the SGSN during PDP context establishment. The PDP ID is unique within one GPRS dialogue. The Request Report GPRS Event information flows to control new or handed over PDP contexts do not include a PDP ID. There is no 'PDP ID' related to the GPRS Attach/Detach State Model.

The PDP Id is reported to the gsmSCF in the first event notification for that PDP Context.

6.4.4.2 GPRS CAMEL Scenario 2

Scenario 2 allows CAMEL control of single PDP contexts. Multiple PDP contexts are controlled in this scenario via multiple GPRS dialogues (PDP Context dialogues).

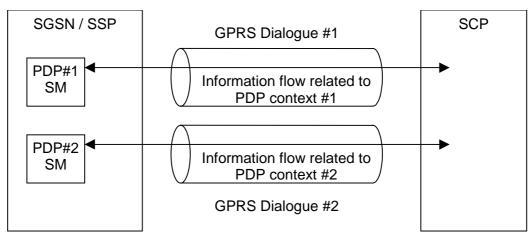


Figure 6.6: GPRS CAMEL Scenario 2

A GPRS dialogue in scenario 2 consists of a single GPRS PDP Context State Model. There is no GPRS Attach/Detach State Model involved in this scenario. There is at most one PDP Context State Model per active GPRS PDP context in one SGSN.

14

There might be multiple GPRS dialogues in scenarios 2 for one GPRS session, each of the dialogues controlling a single GPRS PDP context. The various GPRS dialogues are independent of each other.

The GPRS dialogue and the relationship between the GPRS PDP Context State Model and the gsmSCF are always initiated using the TDPs for the GPRS PDP Context State Model.

Control of further individual GPRS PDP contexts in the same GPRS dialogue as in scenario 1 is not possible. There are no PDP IDs in this scenario.

6.4.5 SGSN Routeing Area Update

6.4.5.1 Intra-SGSN Routeing Area Update

Intra-SGSN Routeing Area Update will be detected via the DP 'Change of position GPRS session' for the session using the GPRS Attach/Detach State Model and via the DPs 'Change of position context' for the individual PDP contexts using the GPRS PDP Context State Models.

It will be reported via an EDP-N if the necessary EDP-N is armed.

6.4.5.2 Inter-SGSN Routeing Area Update

Inter-SGSN Routeing Area Update from the old SGSN to the new SGSN will be detected via the DP 'Change of position GPRS session' for the session using the GPRS Attach/Detach State Model and via the DPs 'Change of position context' using the GPRS PDP Context State Models for the individual PDP contexts which have been handed over.

Scenario 1:

Inter-SGSN Routeing Area Update from the old SGSN to the new SGSN will be detected in the new SGSN via the DP 'Change of position GPRS session' for the session using the GPRS Attach/Detach State Model and in the new SGSN via the DPs 'Change of position context' using the GPRS PDP Context State Models for the individual PDP contexts which have been handed over.

In this scenario the DP 'Change of position GPRS session' is armed as a TDP-R. If the Routeing Area Update is accepted the gprsSSF reports this TDP-R to the gsmSCF using the Initial DP GPRS information flow. To be informed about new PDP contexts the gsmSCF arms the DP 'PDP Context Establishment' or the DP 'PDP Context Establishment Acknowledgement' generically as EDP-R or EDP-N. The DPs 'Change of position context' for the PDP contexts which have been handed over will be reported with all necessary information to the gsmSCF when the gprsSSF is continued, i.e. it is not longer waiting for instructions. Contexts which are not continued in the new SGSN are not reported. The EDPs for new PDP contexts are reported as usual.

The Detach in the old SGSN is reported to the gsmSCF, provided this event is armed. All outstanding reports in the old SGSN are sent to the gsmSCF and all open CDRs are closed.

Scenario 2:

Inter-SGSN Routeing Area Update from the old SGSN to the new SGSN will be detected in the new SGSN via the DPs 'Change of position context' using the GPRS PDP Context State Models for the individual PDP contexts which have been handed over.

In this scenario the DP 'Change of position context' is armed as TDP-R. If the the Routeing Area Update is accepted the gprsSSF reports these TDP-Rs PDP contexts which have been handed over to the gsmSCF using the Initial DP GPRS information flows in multiple GPRS dialogues.

The PDP Context Disconnection in the old SGSN is reported to the gsmSCF, provided this event is armed. All outstanding reports in the old SGSN are sent to the gsmSCF and the open CDR is closed.

6.4.6 Rules for Implicit Disarming of Detection Points¹

The following <u>two</u> tables gives the rules for implicit disarming of event detection points.

Implicit EDP disarming rules are specified in the table below for the Attach/Detach State Model and PDP <u>C</u>eontext State Model. The tables specifyies which EDPs shall be disarmed (i.e. MonitorMode set to Transparent) if/when each EDP is encountered, irrespective of the EDPs MonitorMode (Transparent, NotifyAndContinue, or Request).

15

EDPs which are armed generically for GPRS PDP Context State Models shall only be implicitly disarmed at the end of the GPRS dialogue. Explicit disarming is possible.

When EDPs are armed with MonitorMode 'Request' (EDP-Rs) are encountered, any implicit EDP disarming shall take place before reporting the EDP and transiting the gprsSSF to the WFI state (if not already suspended in the WFI state).

The table entry 'X' means that if one DP occurs (independently of arming and reporting to the gsmSCF) the marked one is implicitly disarmed. It shall be possible to rearm explicitly an implicitly disarmed DP.

Table 3: Implicit disarmed DPs in the Attach/Detach State Model and PDP Context State Model Table 3: Implicit disarming rules for Scenario 1 (the rules apply for non-generically armed DPs)

Encountered DP	Implicit disarmed DPs						
	Ð₽	DP Change	DP Change	DP	DP PDP	DP PDP Context	DP PDP Conte
	Attach	of Pposition	of	Detach ed	Context	Establishment	Ddisconnectio
		GPRS	P position		Establishment	Acknowledgement	_
		Seession	Ceontext				
DP Attach	×		w shall be remov	all be removed			
DP Change of	×	Note	Note	Note	Note	Note	Note
Pposition GPRS							
<u>S</u> ession							
DP Change of	×	Note	Note	Note	Note	Note	Note
Pposition Ceontext							
DP Detached	¥	Х	Х	Х	Х	Х	Х
DP PDP Context	×				×		
Establishment							
DP PDP Context	¥				×	Х	
Establishment							
Acknowledgement							
DP PDP Context	¥		X			X	Х
D disconnection							

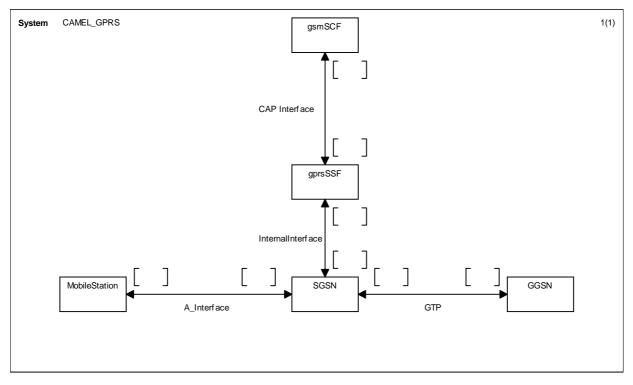
NOTE: Disarmed in the case of inter SGSN Routing Area update.

Table 4: Implicit disarming rules for Scenario 2 (the rules apply for non-generically armed DPs)

	Implicit disarmed DPs							
Encountered DP	DP Change of Position Context	DP PDP Context Establishment Acknowledgement	DP PDP Context Disconnection					
DP PDP Context Establishment Acknowledgement		X						
DP PDP Context Disconnection	X	<u>Χ</u>	<u>Χ</u>					
DP Change of Position Context								

6.5 Procedures for CAMEL GPRS

6.5.1 Overall SDL Architecture



16

Figure 6.7: Architecture for CAMEL/GPRS interworking

6.5.2 Handling GPRS in the SGSN

The functional behaviour of the SGSN is specified in 3G TS 23.060 [11]. The procedures specific to CAMEL are specified in this subclause :

- Procedure CAMEL_GPRS_Attach_<u>Request;</u>
- Procedure CAMEL_GPRS_Detach_Indication;
- Procedure CAMEL_GPRS_<u>Routeing_Area_UpdateChange_of_Position;</u>
- Procedure CAMEL_GPRS_Context_Acknowledge;
- Procedure CAMEL_GPRS_<u>Activate_PDP_ContextPDP_Context_Establishment;</u>
- Procedure CAMEL_GPRS_Create_PDP_Context_PDP_Context_Establishment_Acknowledgement;
- Procedure CAMEL_GPRS_<u>Modify_PDP_ContextChange_of_QoS;</u>
- Procedure CAMEL_GPRS_<u>Deactivate_PDP_ContextPDP_Context_Disconnection</u>.

6.5.2.1 Actions of the SGSN on receipt of Int_Error

The SGSN checks the default GPRS Handling parameter in GPRS-CSI.

If the default GPRS handling is release, a Detach indication is sent to the MS. The SGSN then releases all resources and the invoked CAMEL procedure ends.

If the default GPRS handling is continue, the SGSN continues processing without CAMEL support.

6.5.2.2 Actions of the SGSN on receipt of Int_Continue

The SGSN continues processing without any modification of GPRS parameters.

6.5.2.3 Handling of GPRS Attach/Detach

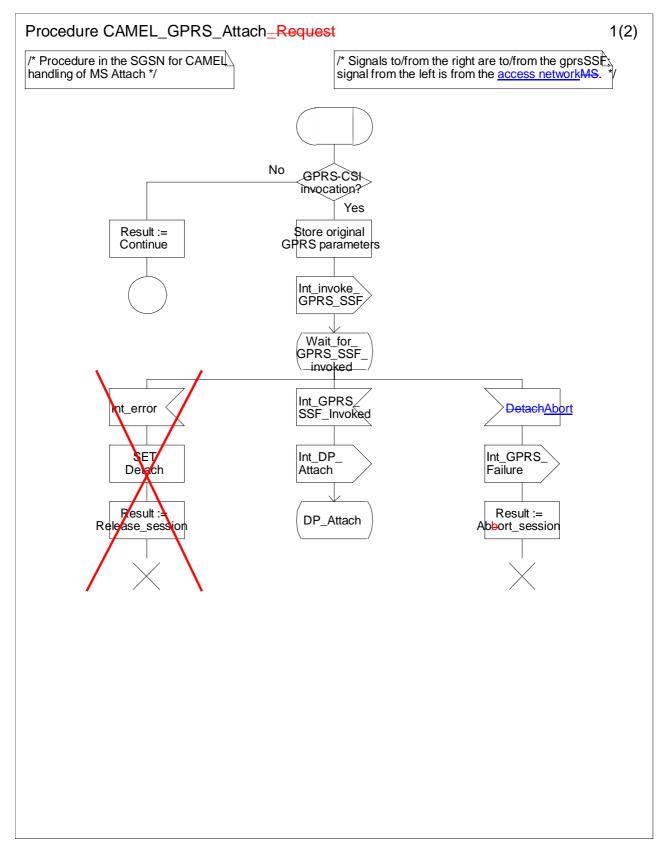


Figure 6.8a: Procedure CAMEL_GPRS_Attach_Request (sheet 1)

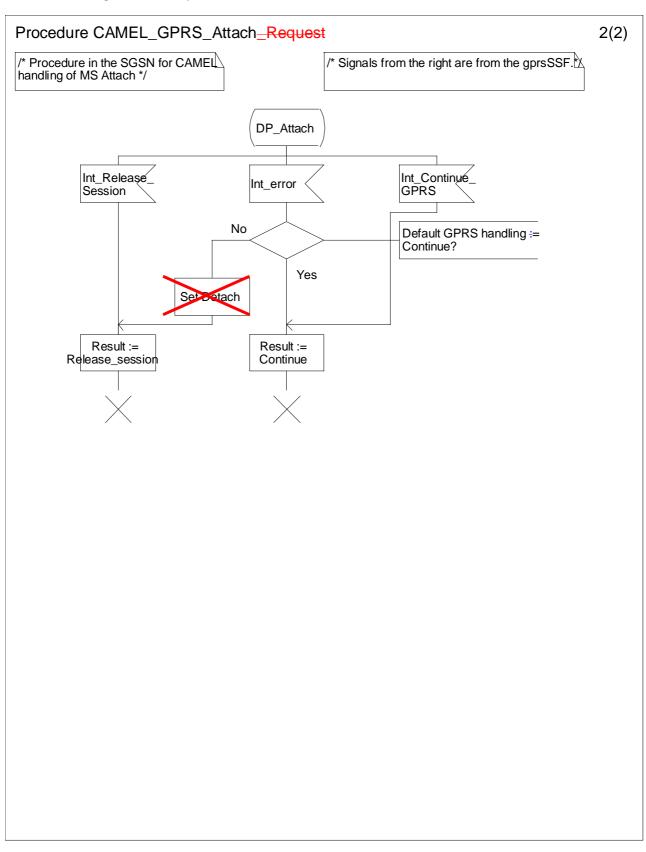


Figure 6.8 b: Procedure CAMEL_GPRS_Attach_Request (sheet 2)

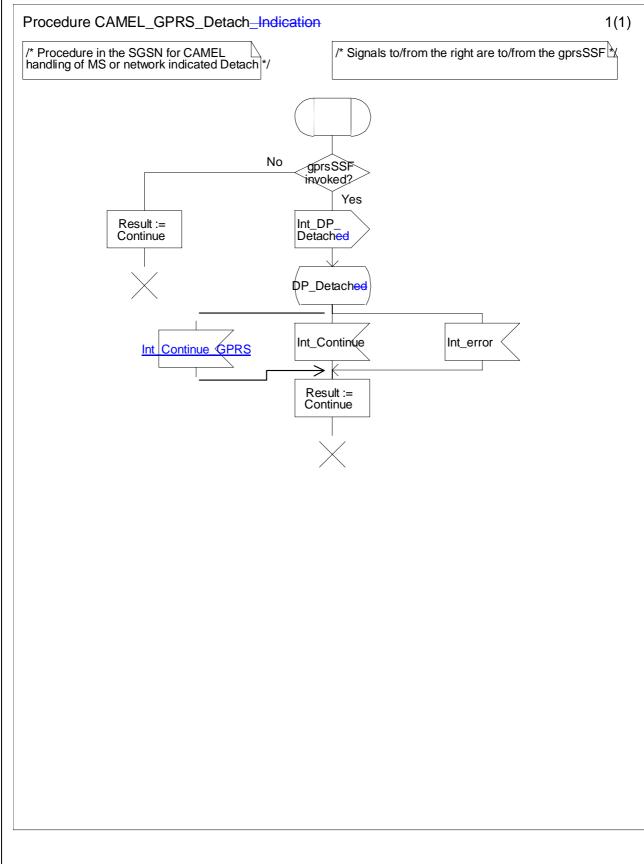
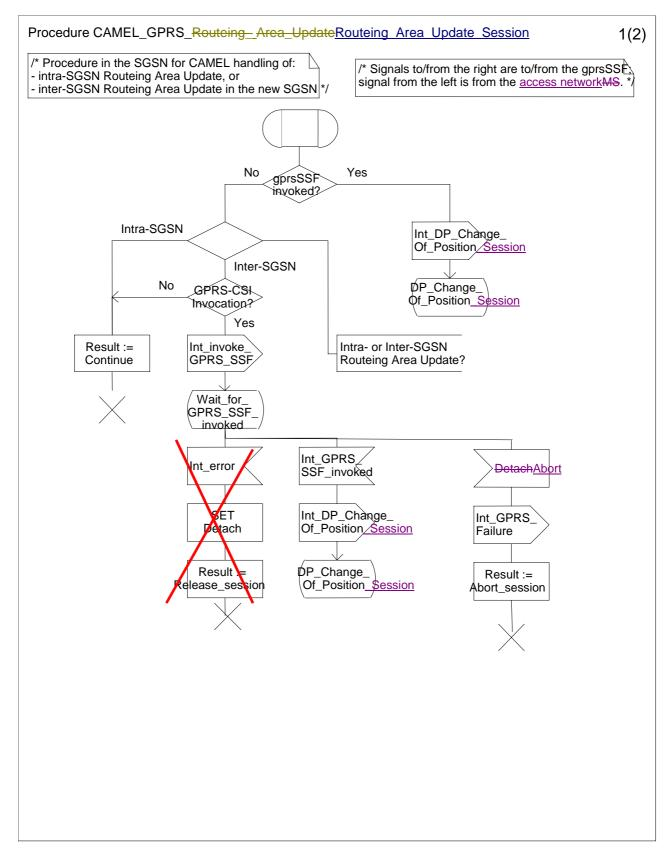


Figure 6.9: Procedure CAMEL_GPRS_Detach_Indicaton (sheet 1)

6.5.2.4 Handling of GPRS Routeing Area Update



21

Figure 6.10 a: Procedure CAMEL_GPRS_Routeing_Area_Update_<u>Session</u> (sheet 1)

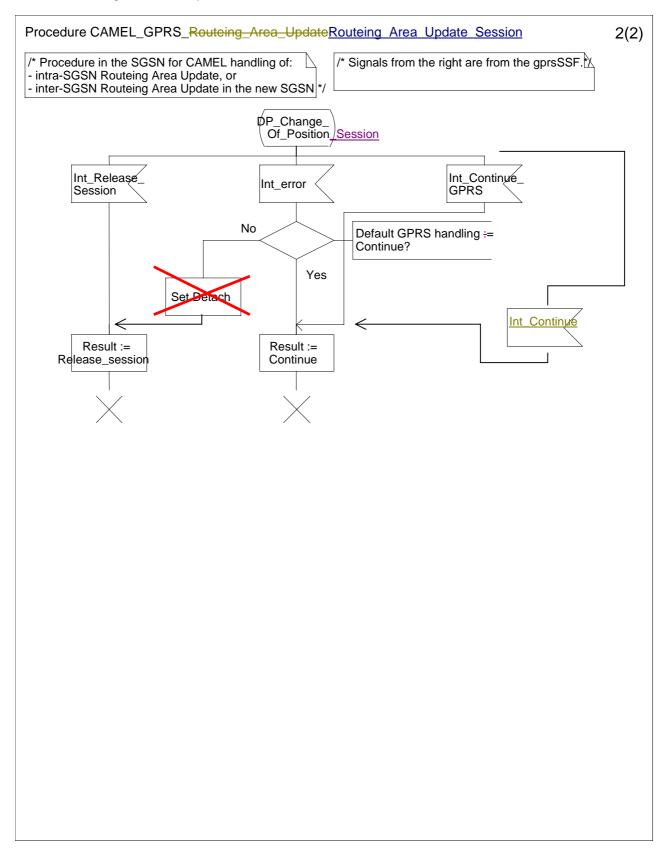
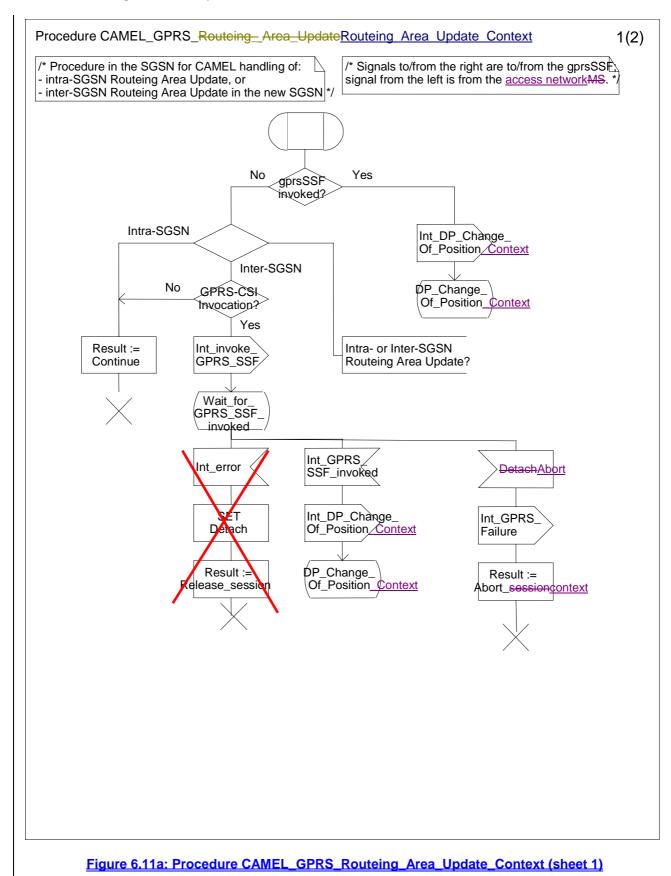


Figure 6.10 b: Procedure CAMEL_GPRS_Routeing_Area_Update_<u>Session</u> (sheet 2)



(new sheet)

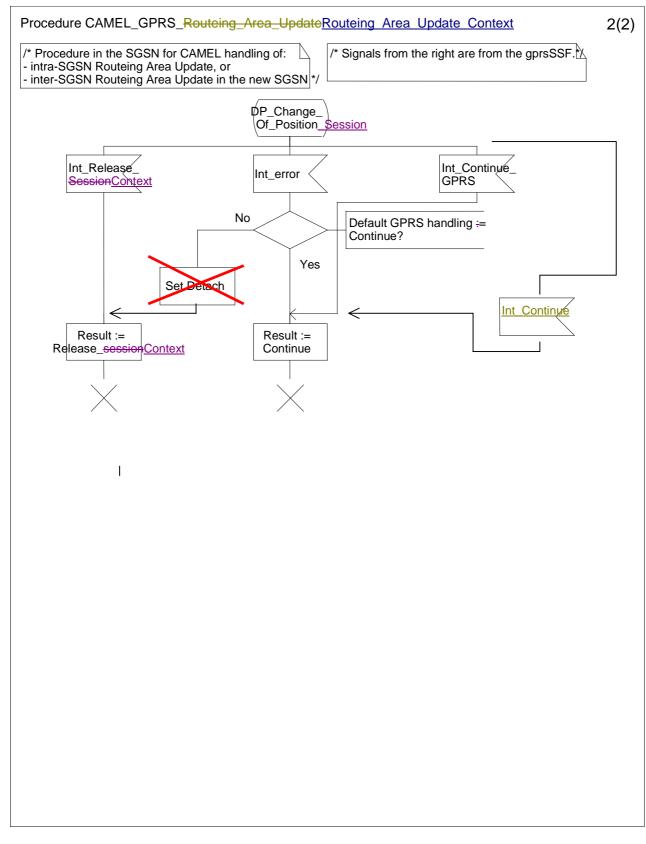


Figure 6.11b: Procedure CAMEL_GPRS_Routeing_Area_Update_Context (sheet 2)

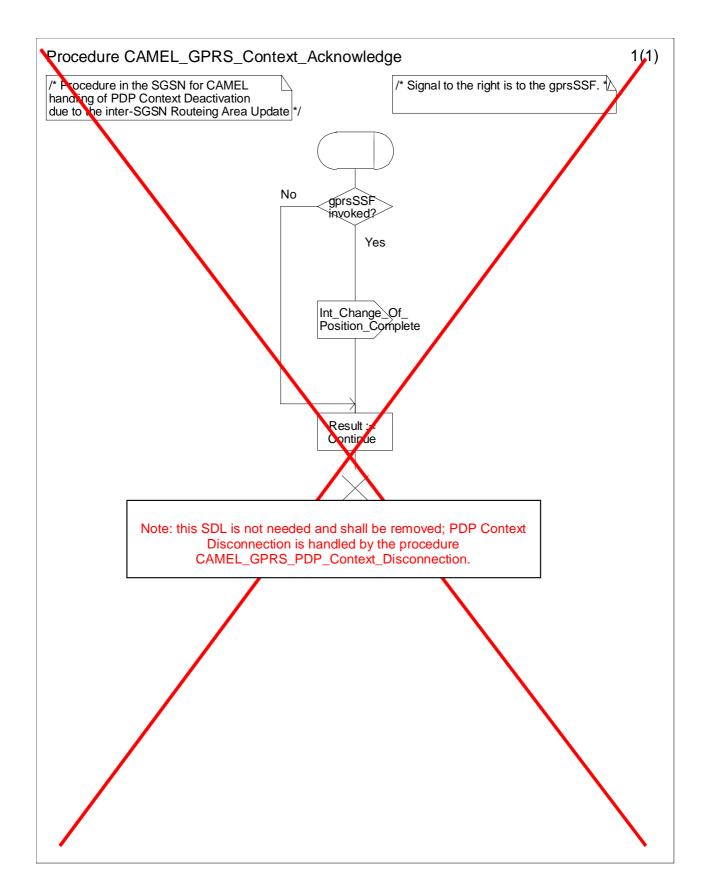


Figure 6.11: Procedure CAMEL_GPRS_Context_Acknowledge (sheet 1)

6.5.2.5 Handling of PDP Context establishment<u>. establishment acknowledgement</u> and <u>deactivationdisconnection</u>

26

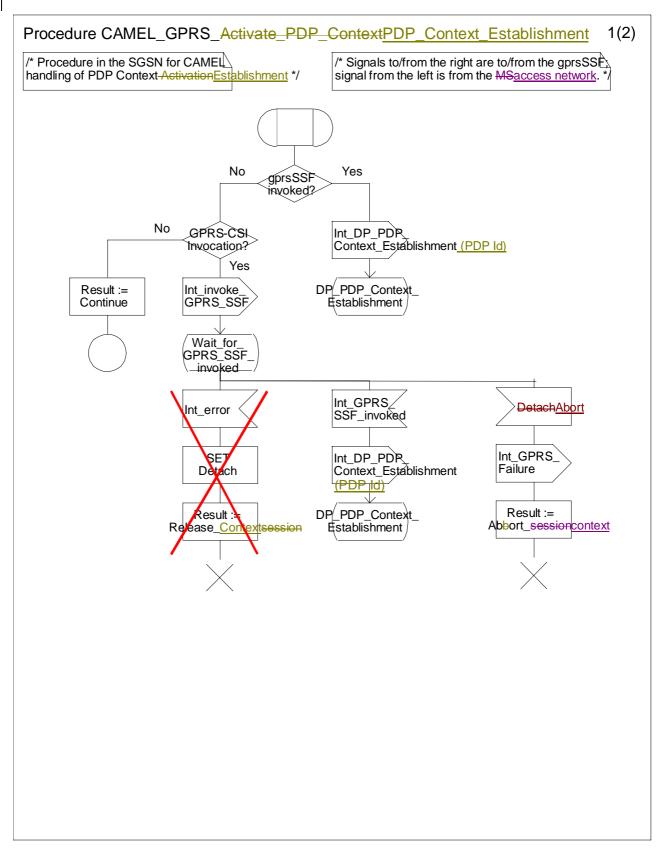


Figure 6.12 a: Procedure CAMEL_GPRS_<u>Activate_PDP_Context_PDP_Context_Establishment</u> (sheet 1)

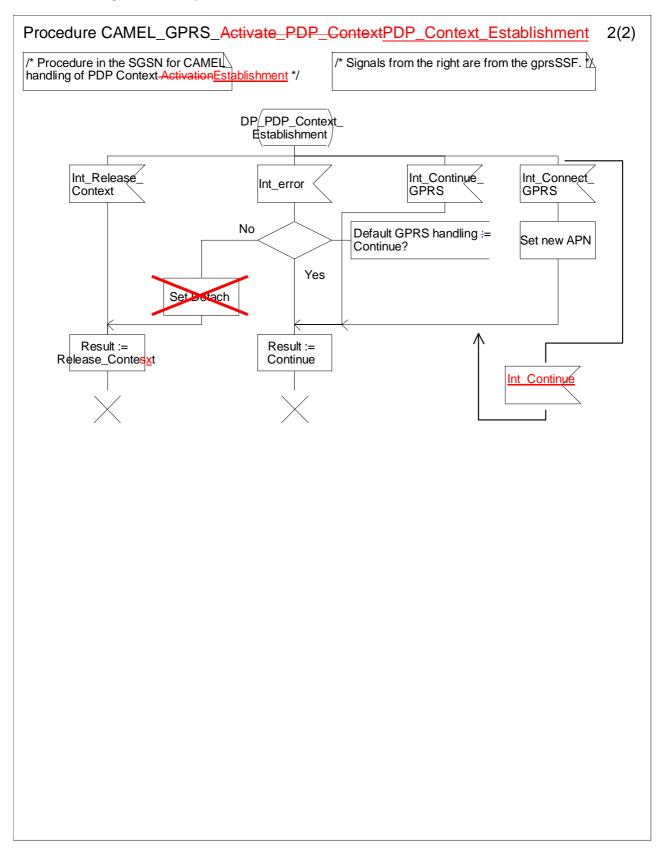


Figure 6.12b: Procedure CAMEL_GPRS_Activate_PDP_ContextPDP_Context_Establishment (sheet 2)

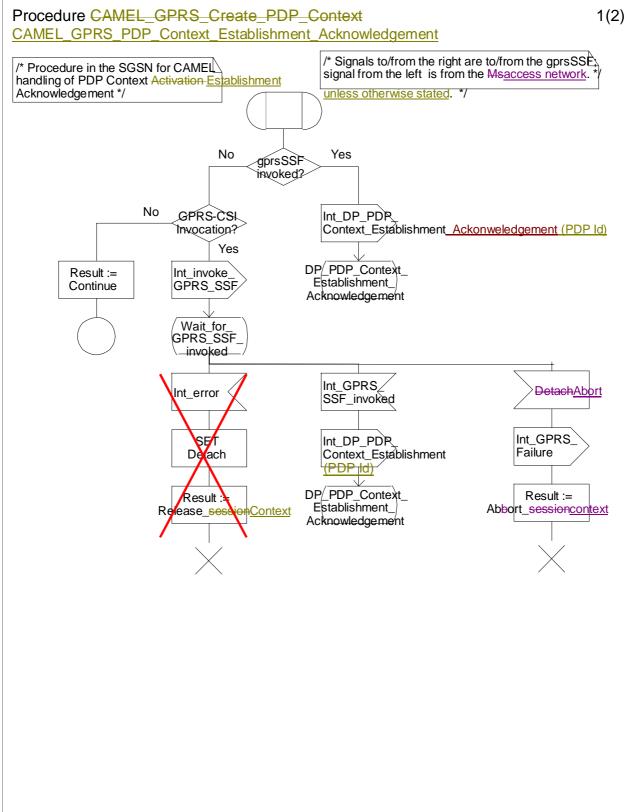


Figure 6.13a: Procedure CAMEL_GPRS_Create_PDP_Context_PDP_Context_Establishment_Acknowledgement (sheet 1)

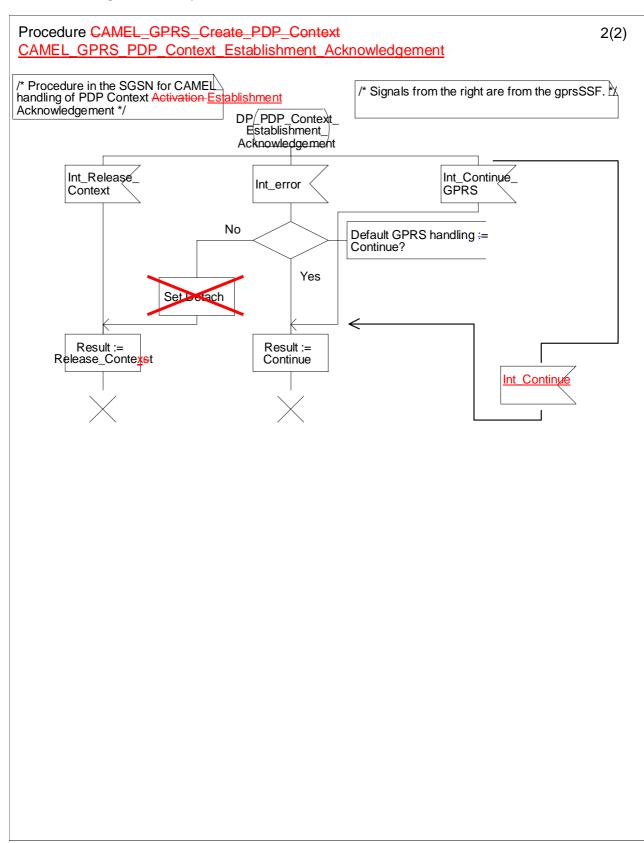


Figure 6.13b: Procedure CAMEL_GPRS_<u>Create_PDP_ContextPDP_Context_Establishment_Acknowledgement</u> (sheet 2)

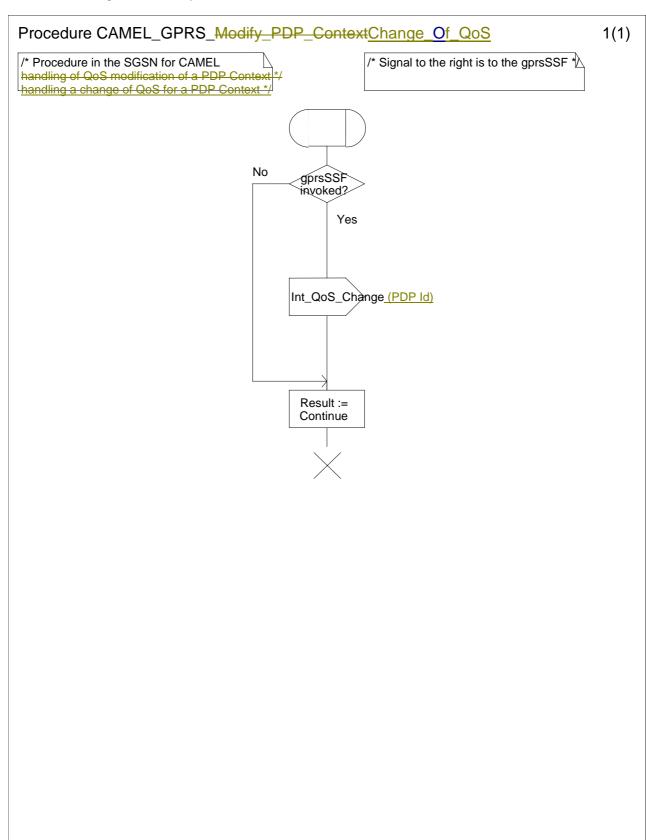


Figure 6.14: Procedure CAMEL_GPRS_Modify_PDP_ContextChange_of_QoS (sheet 1)

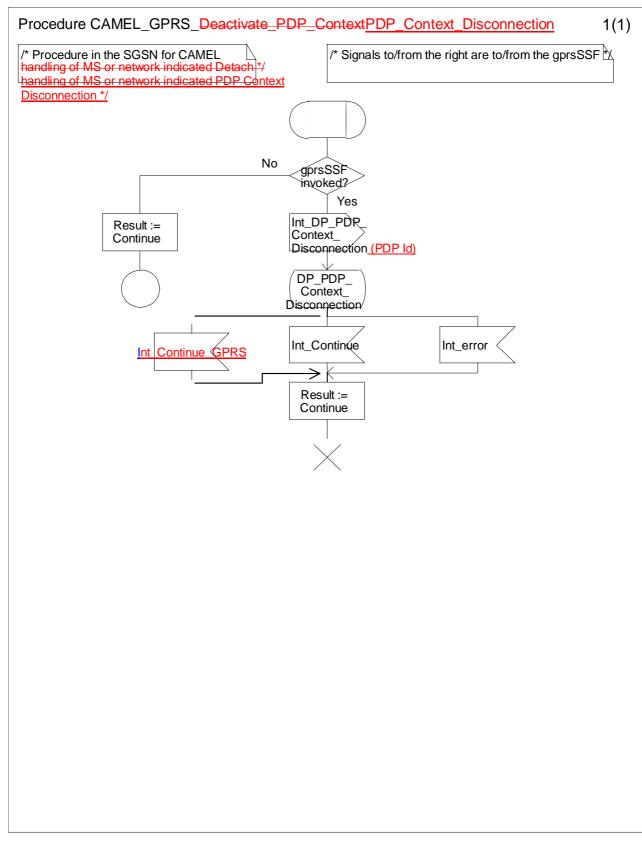


Figure 6.15: Procedure CAMEL_GPRS_<u>Deactivate_PDP_ContextPDP_Context_Disconnection</u> (sheet 1)

6.5.3 Handling GPRS in the gprsSSF

6.5.3.1 Procedure Handle_SCI_GPRS

The gsmSCF may send e-parameters to the Session and to individual PDP Contexts.

When e-parameters are sent for the Session, the SGSN may will forward these e-parameters directly to the Mobile Station.

<u>When e-parameters are sent for a PDP Context and that PDP Context is not yet acknowledged (= active), then the</u> <u>SGSN shall retain these parameters (pending parameters). These parameters willshall be sent to the Mobile Station</u> <u>when the PDP Context is acknowledged.</u>

The SGSN shall send e-parameters to the Mobile Station in a Connect message or in a Facility message.

The gsmSCF may send two sets of e-parameters and a Tariff Switch for the Session or a PDP Context. The first set of e-parameters shall be sent to the SGSN and the second set of e-parameters shall be stored. The This second set of e-parameters shall be sent to the SGSN when the tariff switch expires.

When the Tariff Switch for the Session expires, then the stored e-parameters for the Session shall be sent to the SGSN.

When the Tariff Switch for a PDP Context expires before that PDP Context is Acknowledged, then the pending eparameters for that PDP Context shall be replaced by the stored e-parameters for that PDP Context. The stored e-parameters for that PDP Context shall be discarded.

When the Tariff Switch for a PDP Context expires after that PDP Context has been Acknowledged, then the stored eparameters for that PDP Context shall be sent to the SGSN.

6.5.3.1.1 Handling of SCI_GPRS for a PDP Context

1) Precondition: before an answerPDP Context Establishment Aacknowledgement event is detected and no Tsw running for this PDP Context:

if 1 set of e-parameters received --> send <u>e-parameters</u> to the SGSN;

- if 2 sets <u>of</u> e-parameters received --> error;
- if 1 set of e-parameters and Tariff Switch received --> error;
- if 2 sets of e-parameters and Tariff Switch received --> send 1st set of e-parameters to the SGSN/start Tsw (PDP Id)/store 2nd set of e-parameters;
- 2) Precondition: before an answerPDP Context Establishment Aacknowledgement event is detected and Tsw running for this PDP Context and no e-parameters stored for this PDP Context:
 - if 1 set of e-parameters received --> error, no e parameters stored;
 - if 2 sets of e-parameters received --> send 1st set of e-parameters to the SGSN/store 2nd set of e-parameters;
 - if 1 set of e-parameters and Tariff Switch received --> error;
 - if 2 sets of e-parameters and Tariff Switch received --> error.
- 3) Precondition: before an answerPDP Context Establishment Aacknowledgement event is detected and Tsw running for this PDP Context and e-parameters stored for this PDP Context:
 - if 1 set of e-parameters received --> error;
 - if 2 sets <u>of</u> e-parameters received --> error;
 - if 1 set of e-parameters and Tariff Switch received --> error;
 - if 2 sets of e-parameters and Tariff Switch received --> error.
- 4) Precondition: after an answer<u>PDP Context Establishment Aacknowledgement</u> event is detected and no Tsw running for this PDP Context:

- if 1 set of e-parameters received --> send <u>e-parameters</u> to the SGSN;
- if 2 sets <u>of</u> e-parameters received --> error;
- if 1 set of e-parameters and Tariff Switch received --> start Tsw (PDP Id)/store sete-parameters;
- if 2 sets of e-parameters and Tariff Switch received -->-<u>error</u>send 1st set of e-parameters to the SGSN/start Tsw (PDP Id)/store 2nd set of e-parameters;
- 5) Precondition: after an answer<u>PDP Context Establishment Aacknowledgement</u> event is detected and Tsw running <u>for this PDP Context</u> and no e-parameters<u>stored for this PDP Context</u>;
 - if 1 set of e-parameters received --> store e-parameters;
 - if 2 sets of e-parameters received -->-error send 1st set of e-parameters to the SGSN/store 2nd set of e-parameters;
 - if 1 set of e-parameters and Tariff Switch received --> error;
 - if 2 sets of e-parameters and Tariff Switch received --> error.
- 6) Precondition: after an answer<u>PDP Context Establishment Aacknowledgement</u> event is detected and Tsw running <u>for this PDP Context</u> and e-parameters stored <u>for this PDP Context</u>:
 - if 1 set of e-parameters received --> error;
 - if 2 sets <u>of</u> e-parameters received --> error;
 - if 1 set of e-parameters and Tariff Switch received --> error;
 - if 2 sets of e-parameters and Tariff Switch received --> error.

6.5.3.1.2 Handling of SCI_GPRS for the Session

- 1) Precondition: no Tsw running for the Session:
 - if 1 set of e-parameters received --> send e-parameters to the SGSN;
 - if 2 sets of e-parameters received --> error;
 - if 1 set of e-parameters and Tariff Switch received --> error;
 - $\underline{if 2 \text{ sets of e-parameters and Tariff Switch received --> send 1^{st} set of e-parameters to the SGSN/start Tsw}{(Session)/store 2^{nd} set of e-parameters.}$
- 2) Precondition: Tsw running for the Session and no e-parameters stored for the Session:
 - if 1 set of e-parameters received --> error;
 - if 2 sets of e-parameters received --> send 1st set of e-parameters to the SGSN/store 2nd set of e-parameters;
 - if 1 set of e-parameters and Tariff Switch received --> error;
 - if 2 sets of e-parameters and Tariff Switch received --> error.
- 3) Precondition: Tsw running for the Session and e-parameters stored for the Session:
 - if 1 set of e-parameters received --> error;
 - if 2 sets of e-parameters received --> error;
 - if 1 set of e-parameters and Tariff Switch received --> error;
 - if 2 sets of e-parameters and Tariff Switch received --> error.

NOTE: The SGSN shall store the received e parameters to be sent subsequently to the MS. The SGSN shall send these e parameters to the MS in a Connect message or in a Facility message.

6.5.3.2 Process GPRS_SSF

<u>A relationship exists between the gsmSCF and the Session and between the gsmSCF and every PDP Context. This</u> relationship may be controlling or monitoring. When a ContinueGPRS, ConnectGPRS or RequestReportGPRSEvent operation is received, then the relationship between the gsmSCF and the Session or a PDP Context may be downgraded from controlling to monitoring.

<u>When Tssf expires, the CAMEL procedures that are waiting for an instruction from the gsmSCF shall receive an</u> <u>Int_Error signal. The Default GPRS Handling parameter determines the subsequent action of those CAMEL</u> <u>procedures.</u>

If the Default GPRS Handling parameter is set to 'Release', then:

- if the GPRS Dialogue is controlling a GPRS Session, then the gprsSSF shall release the entire GPRS Session;

- if the GPRS Dialogue is controlling a single PDP Context, then the gprsSSF shall release the PDP Context.

The task box 'Open GPRS Dialogue' comprises all the tasks that are required for starting a GPRS dialogue. This includes, amongst others, the allocation of a GPRS Reference Number and the allocation of resources. The task box 'Terminate GPRS Dialogue' comprises all the tasks that are required for closing a GPRS dialogue.

6.5.3.3 Procedure Handle_AC_GPRS

Procedure Handle_AC_GPRS is called from process gprsSSF with the following input parameters:

- 'Session'. The Apply Charging GPRS procedure shall be executed for the Session
- 'PDP Id'. The Apply Charging GPRS procedure shall be executed for the indicated PDP Context.

6.5.3.4 Procedure Handle ACR GPRS

Procedure Handle_ACR_GPRS is called from process gprsSSF with the following input parameters:

- <u>'Session'. The Apply Charging Report GPRS procedure shall be executed for the Session. This procedure checks if a Session Period report is pending and if so, sends this report to the gsmSCF.</u>
- <u>'PDP Id'. The Apply Charging Report GPRS procedure shall be executed for the indicated PDP Context.</u>
 <u>This procedure checks if a Context Volume report is pending and if so, sends this report to the gsmSCF.</u>
 <u>The procedure then checks if a Context Period is pending and if so, sends this report to the gsmSCF.</u>
- <u>- 'Session + PDPs'. The Apply Charging Report GPRS procedure shall be executed for the Session and all PDP Contexts. The sequence of checking the reports shall be as follows:</u>
 - (1) The procedure checks the pending Volume and Period reports for each PDP Context.

(2) The procedure then checks the pending Period report for the Session.

When a PDP Context Volume counter or PDP context Period timer expires, then the procedure Apply Charging Report GPRS procedure is called with the PDP Id as input parameter. The procedure will then check both reports for that PDP Context.

6.5.3.5 Procedure Complete FCI Record GPRS

<u>Procedure Complete_FCI_Record_GPRS is called from process gprsSSF with the following input</u> <u>parameters:</u>

- <u>'Session'. The Complete_FCI_Record_GPRS procedure shall be executed for the Session.</u>
- <u>'PDP Id'. The Complete_FCI_Record_GPRS procedure shall be executed for the indicated PDP Context.</u>
- <u>'Session + PDPs'. The Complete_FCI_Record_GPRS procedure shall be executed for the Session and all</u> <u>PDP Contexts.</u>

6.5.3.6 Process GPRS Dialogue Handler

When process gprsSSF sends a TC_End request primitive to process GPRS_Dialogue_Handler, then the corresponding TC_End TC Message shall be sent to the gsmSCF only when the following conditions have been fulfilled:

35

- The gprsSSF has processed all Operations that the gprsSSF has received from the gsmSCF.

- No Operations remain to be sent from the gprsSSF to the gsmSCF.

- The gprsSSF is not waiting for a Result or Error component for any Operations that the gprsSSF has sent to the gsmSCF.

6.5.3.7 Procedure Handle_PDP_Acknowledgement

<u>Procedure Handle_PDP_Acknowledgement is called when an event occurs that may signal the activation (=</u> <u>Acknowledgement) of a PDP Context. The event signal is passed on to the Handle_PDP_Acknowledgement procedure.</u>

6.5.3.2 Process GPRS_SSF and procedures

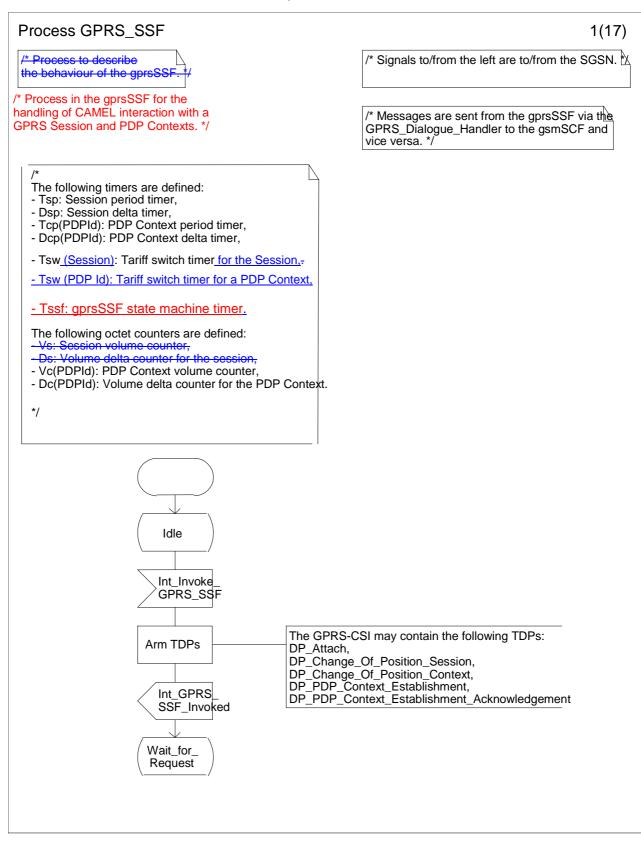


Figure 6.16 a: Process GPRS_SSF (sheet 1)

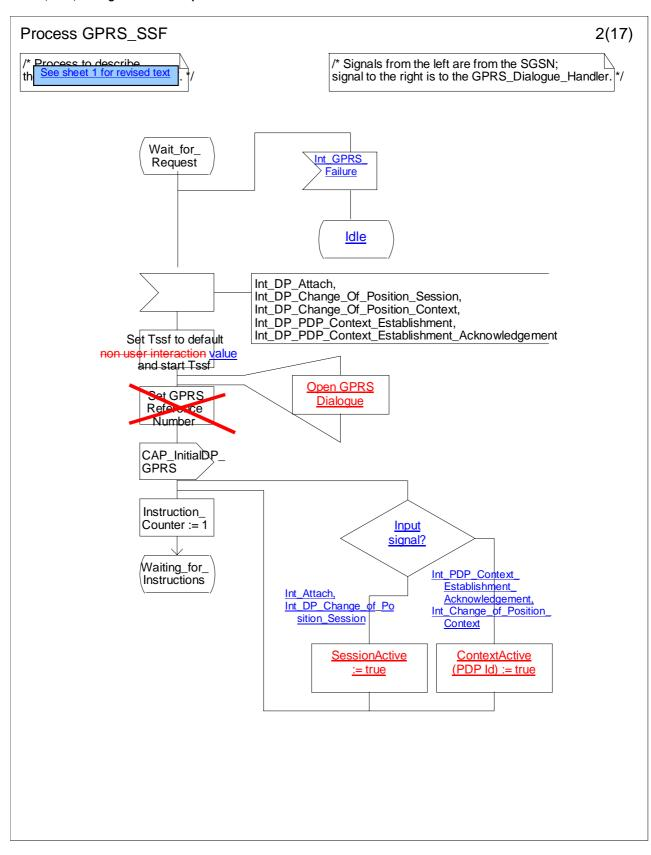


Figure 6.16b: Process GPRS_SSF (sheet 2)

N2-00 0438

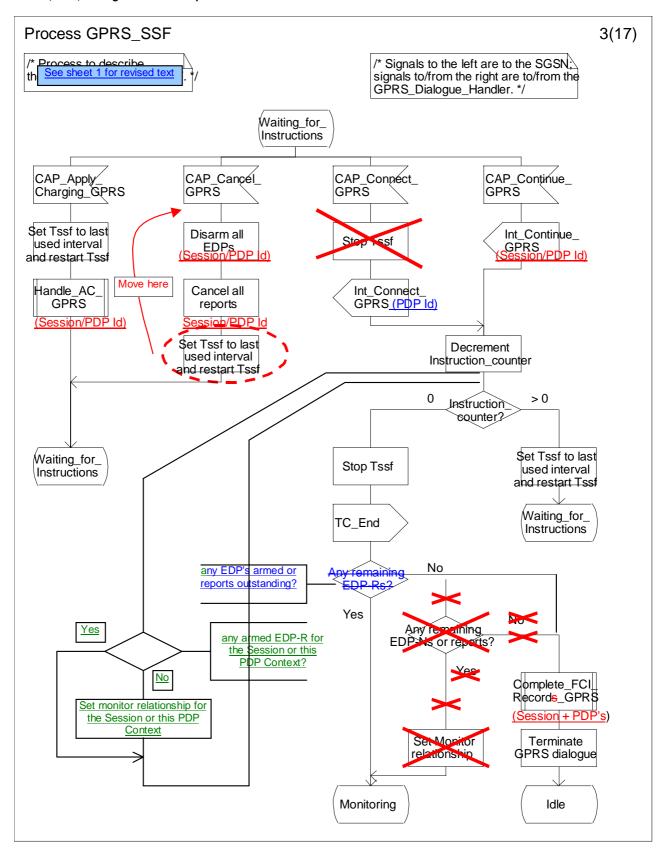


Figure 6.16c: Process GPRS_SSF (sheet 3)

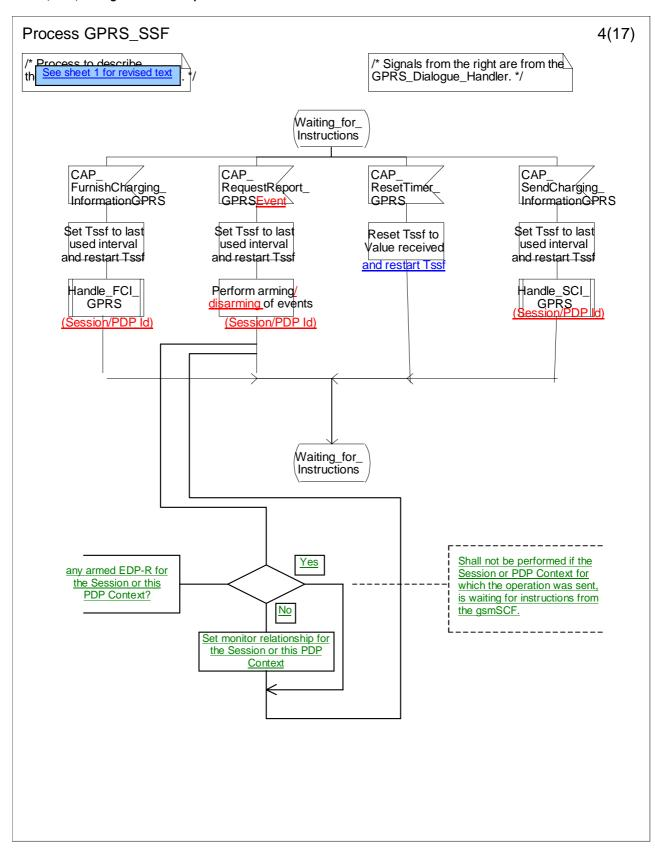


Figure 6.16d: Process GPRS_SSF (sheet 4)

N2-00 0438

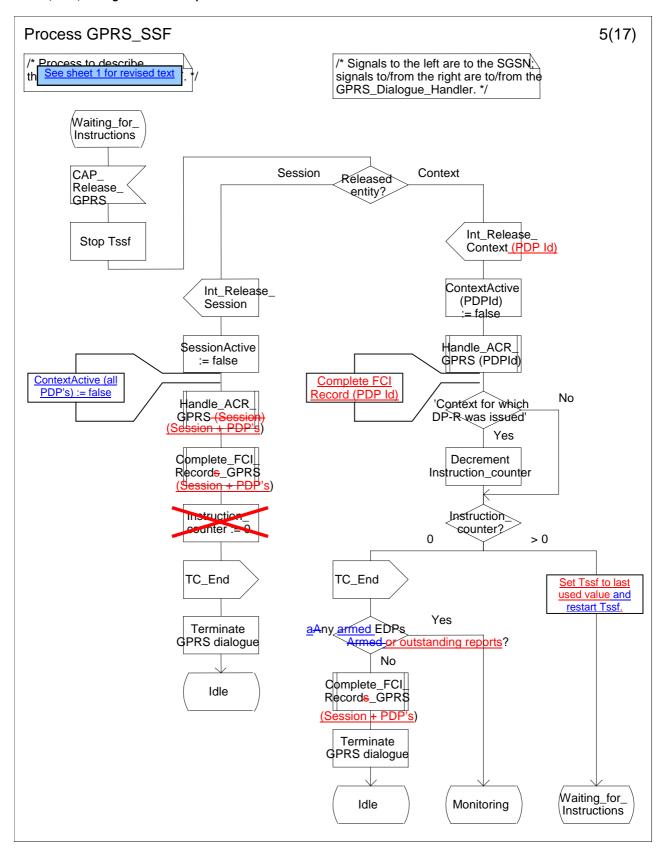


Figure 6.16e: Process GPRS_SSF (sheet 5)

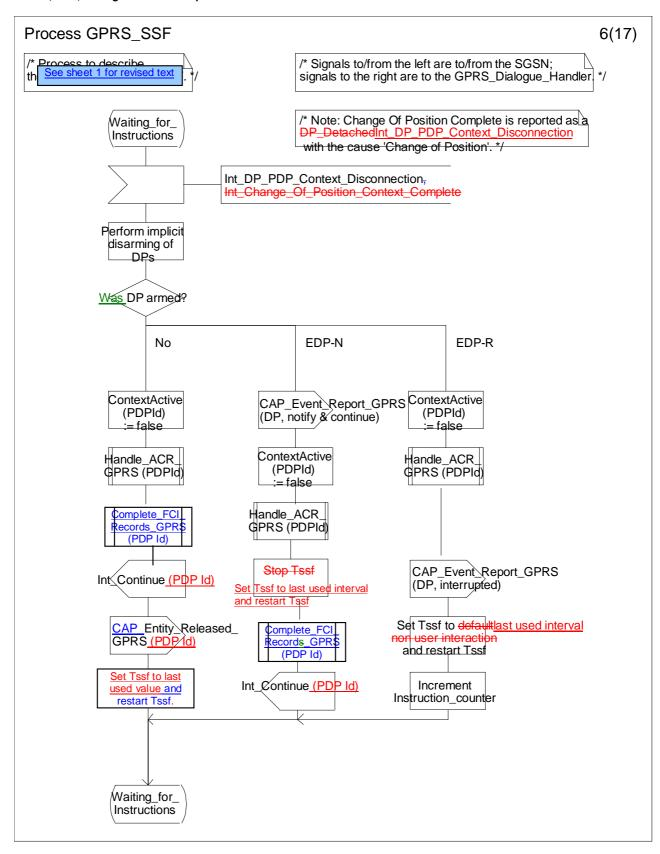


Figure 6.16f: Process GPRS_SSF (sheet 6)

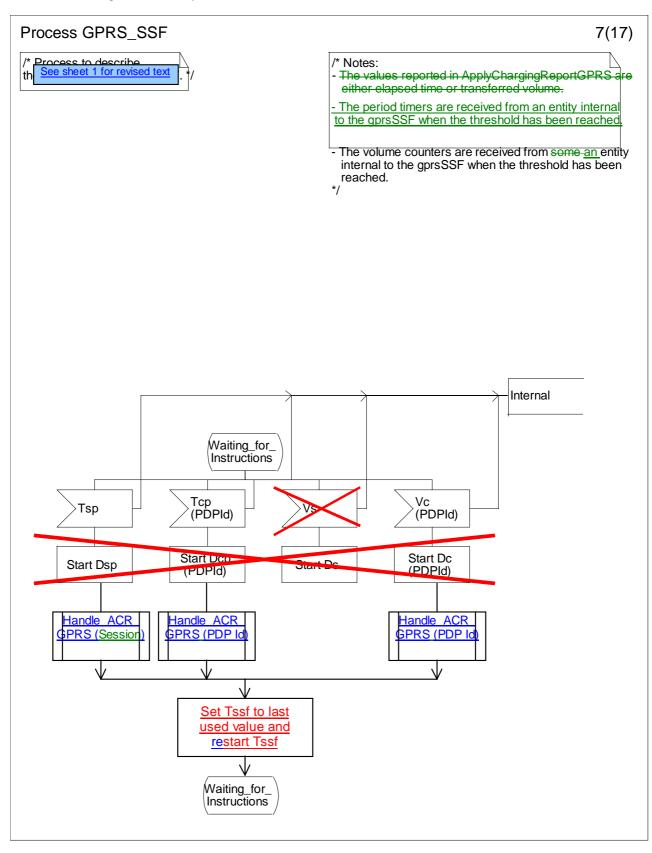


Figure 6.16g: Process GPRS_SSF (sheet 7)

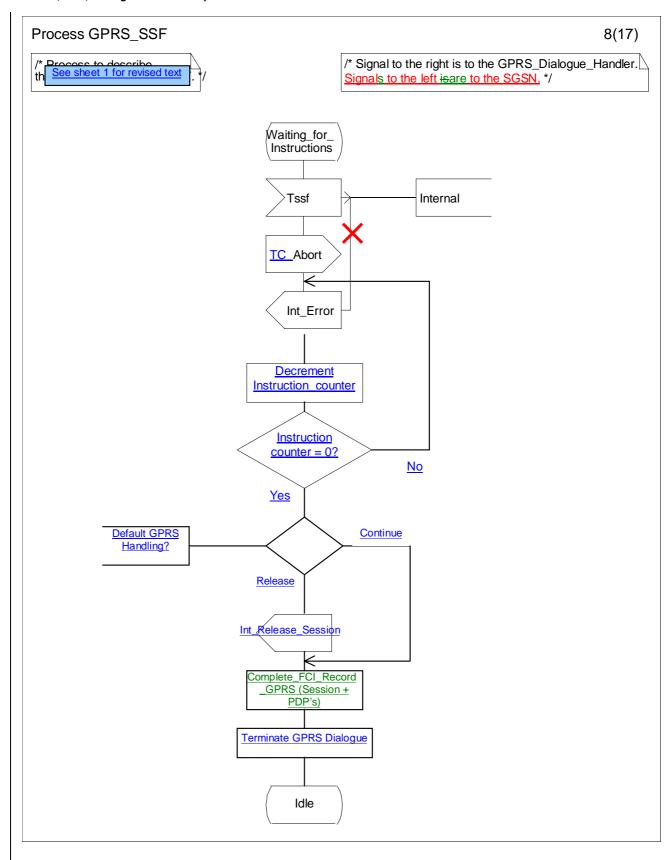


Figure 6.16h: Process GPRS_SSF (sheet 8)

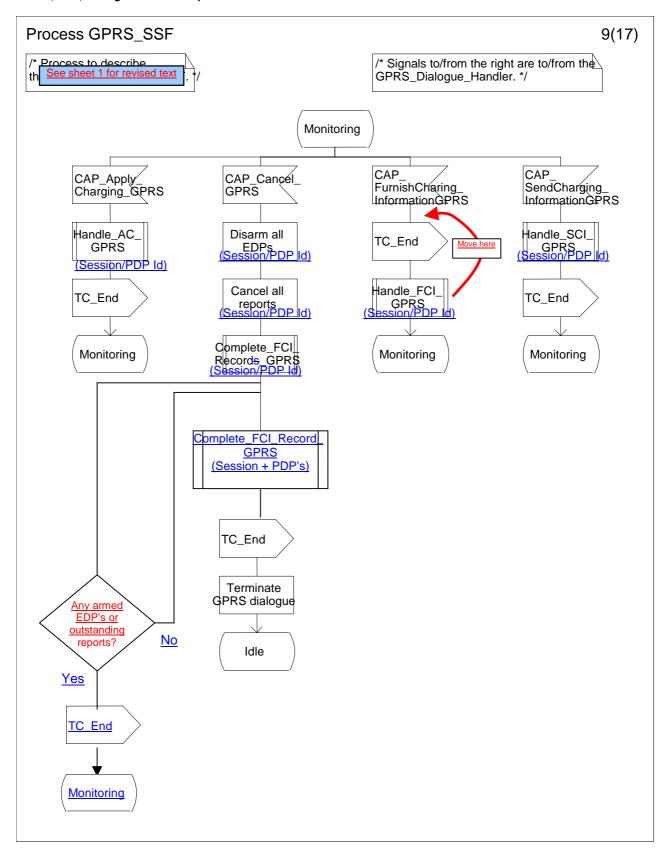


Figure 6.16i: Process GPRS_SSF (sheet 9)

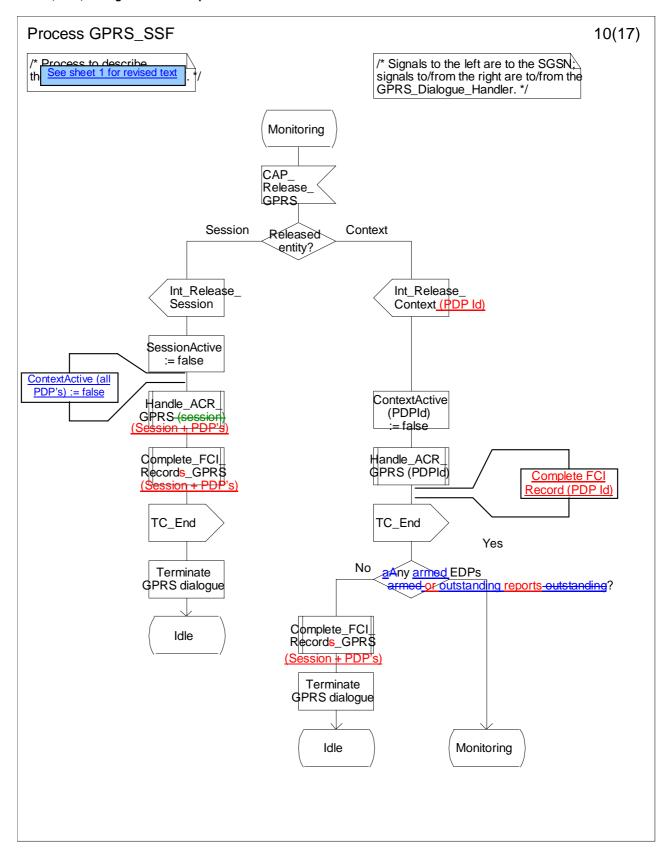


Figure 6.16j: Process GPRS_SSF (sheet 10)

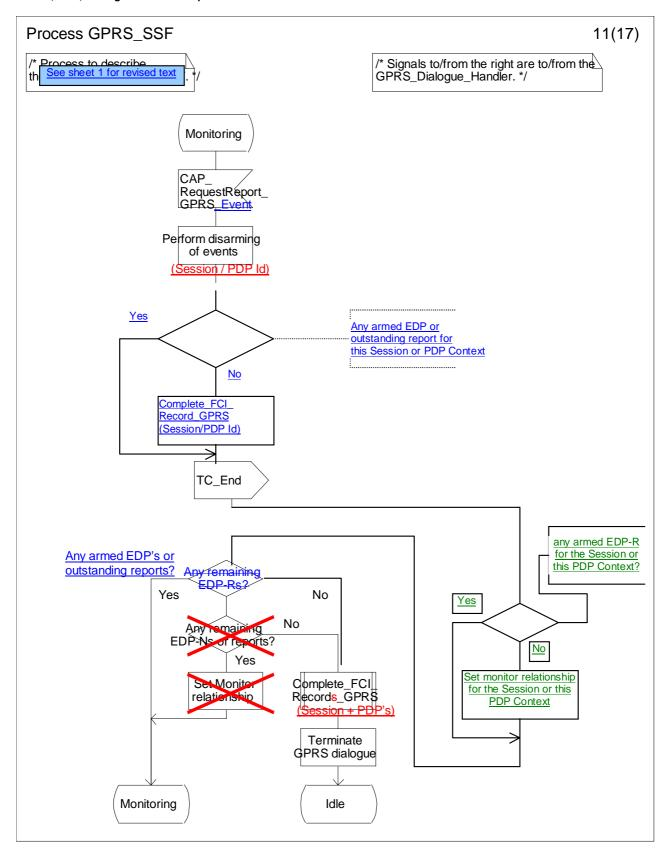


Figure 6.16k: Process GPRS_SSF (sheet 11)

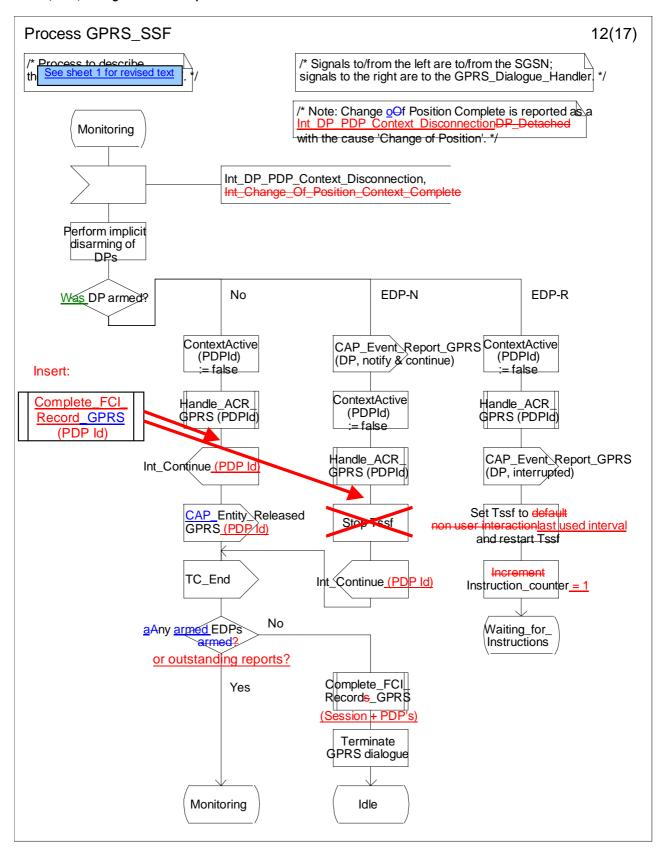


Figure 6.16I: Process GPRS_SSF (sheet 12)

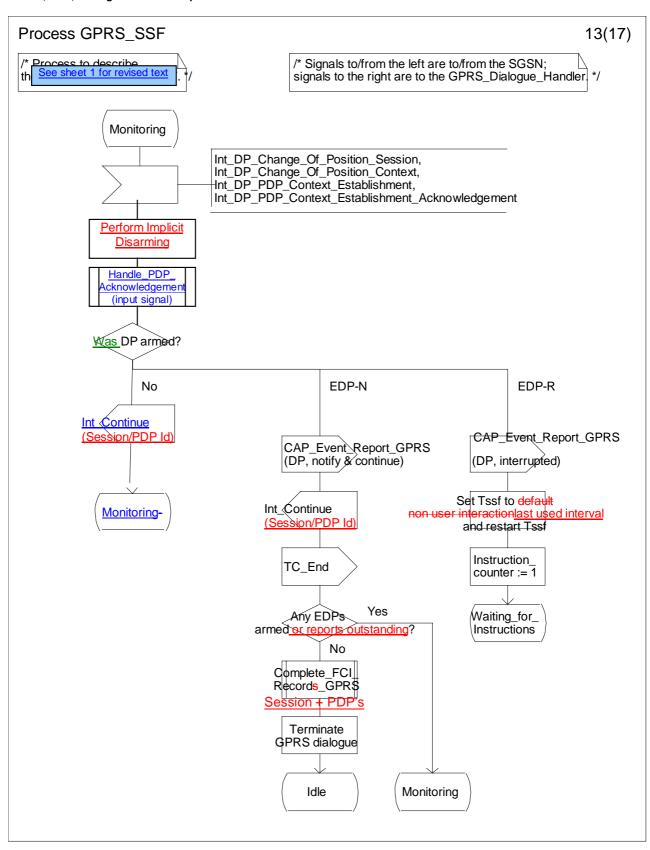
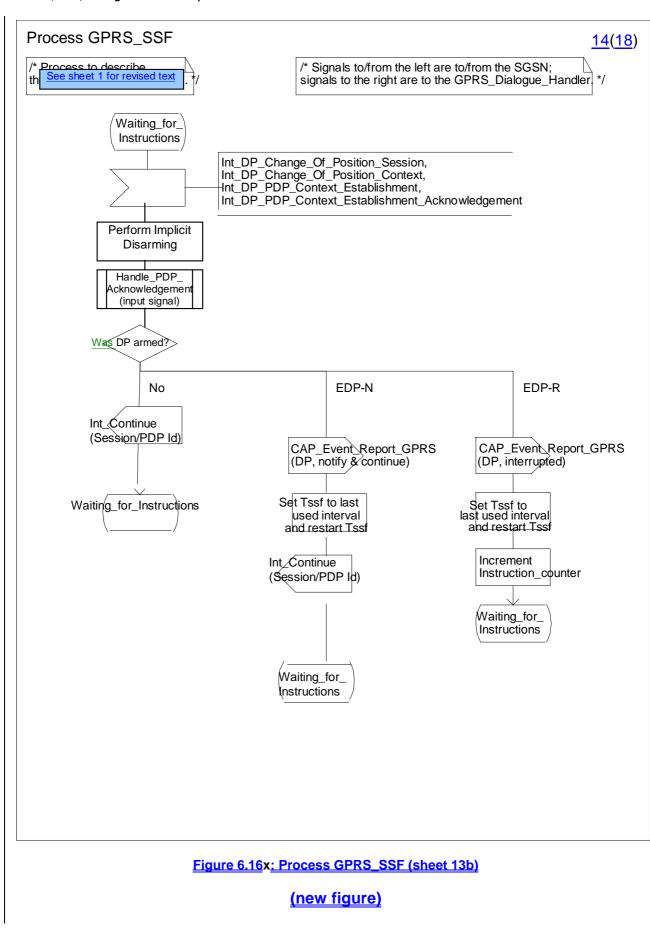


Figure 6.16m: Process GPRS_SSF (sheet 13)

N2-00 0438



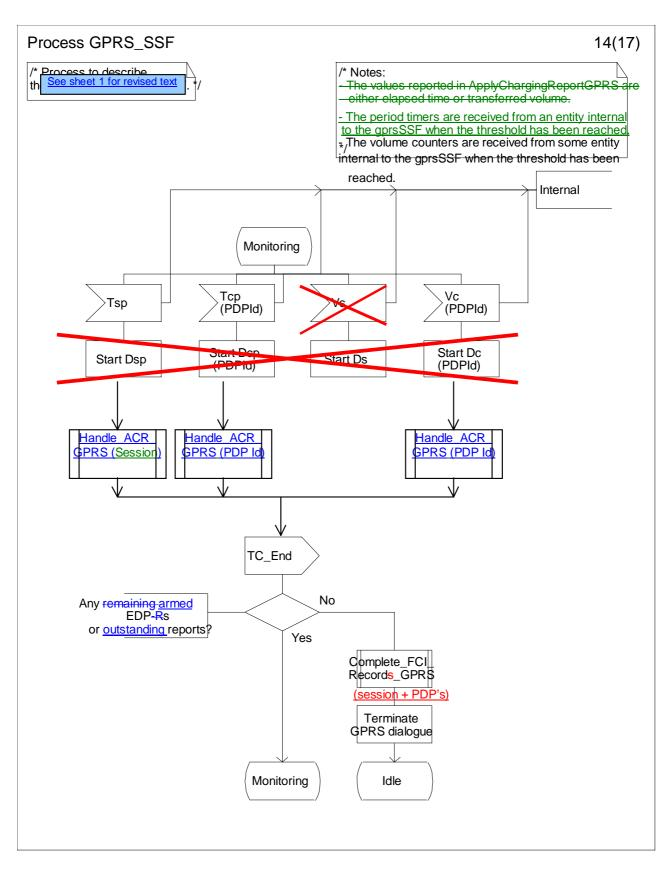


Figure 6.16n: Process GPRS_SSF (sheet 14)

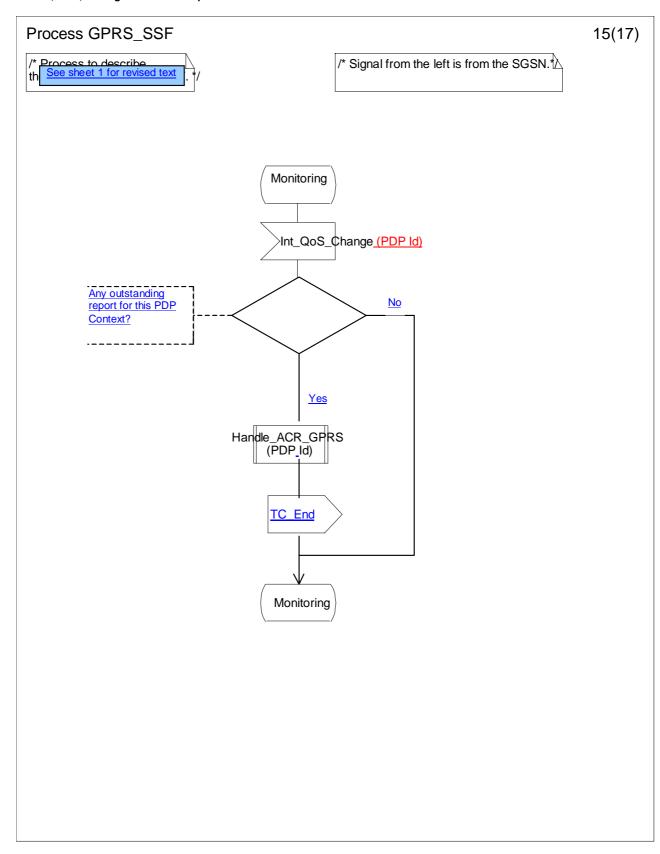
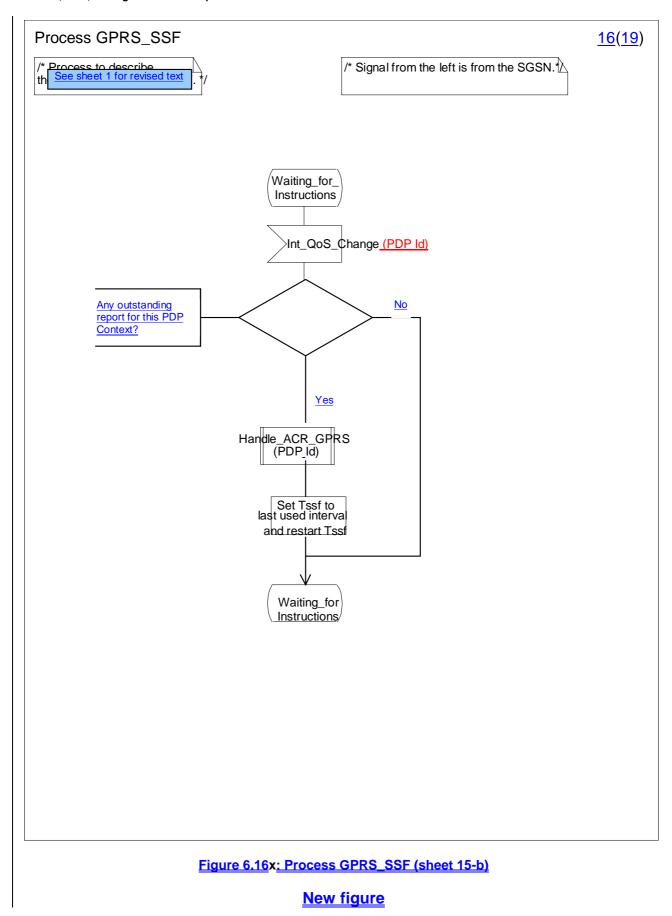


Figure 6.16o: Process GPRS_SSF (sheet 15)



N2-00 0438

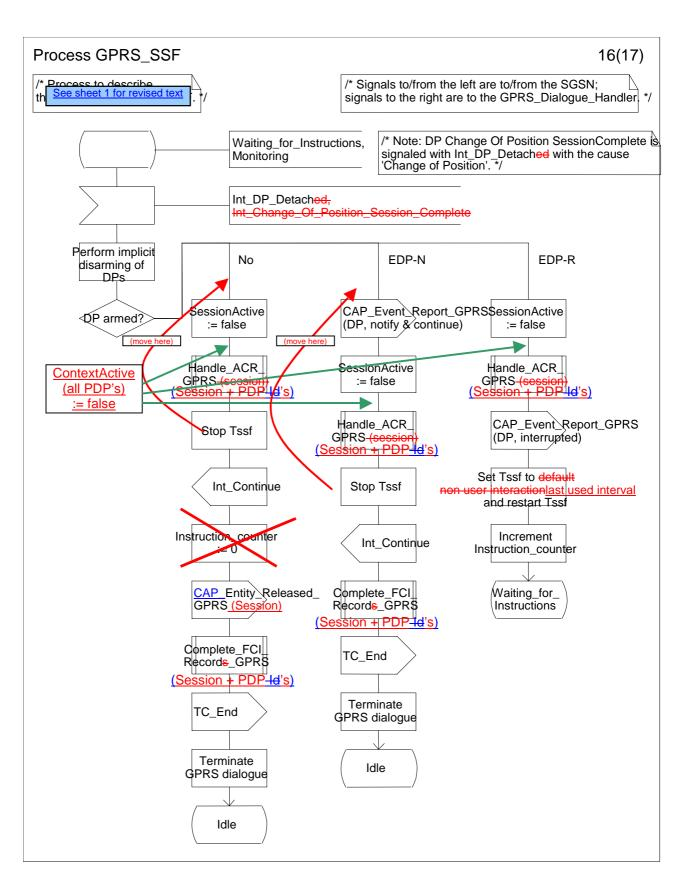


Figure 6.16p: Process GPRS_SSF (sheet 16)

N2-00 0438

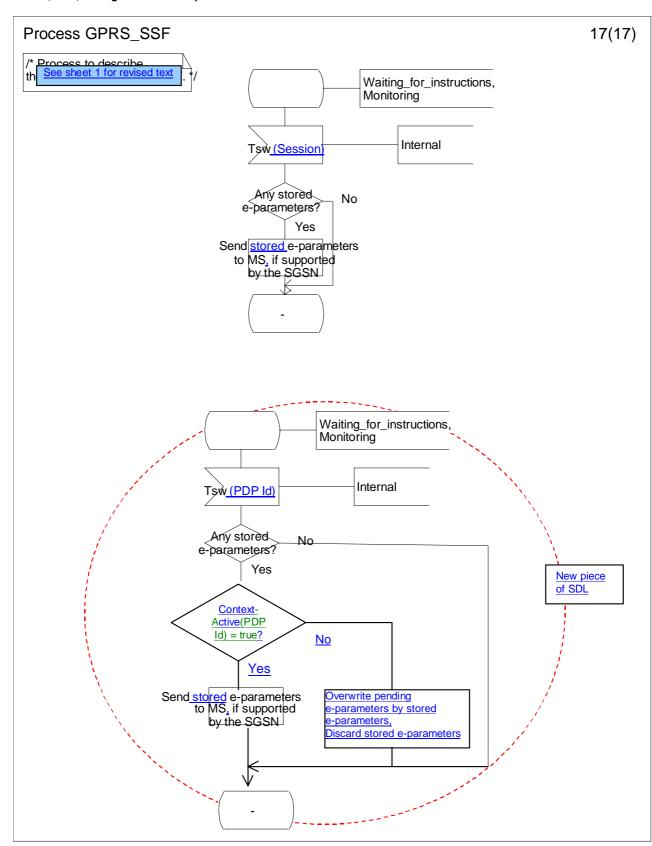


Figure 6.16q: Process GPRS_SSF (sheet 17)

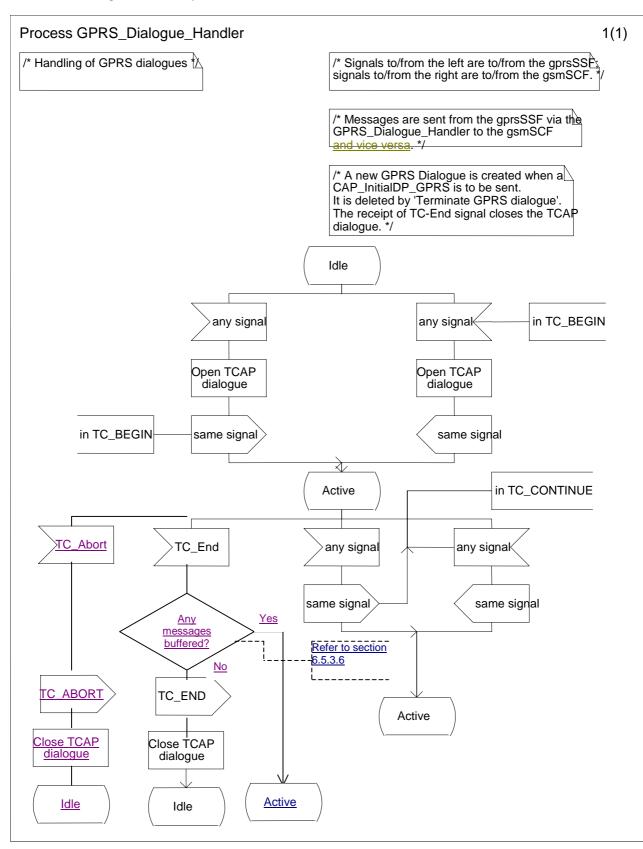


Figure 6.17 a: Process GPRS_Dialogue_Handler (sheet 1)

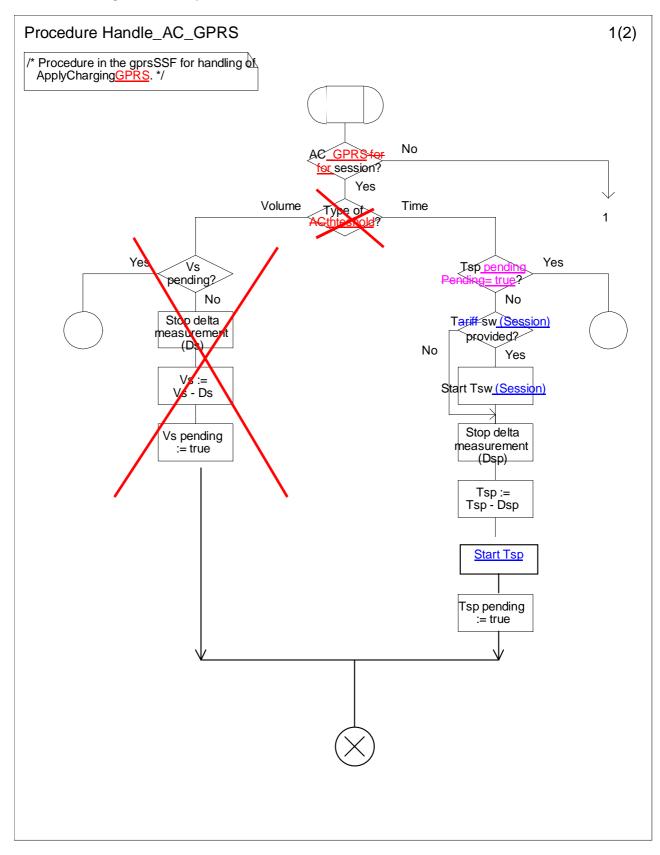


Figure 6.18 a: Procedure Handle_AC_GPRS (sheet 1)

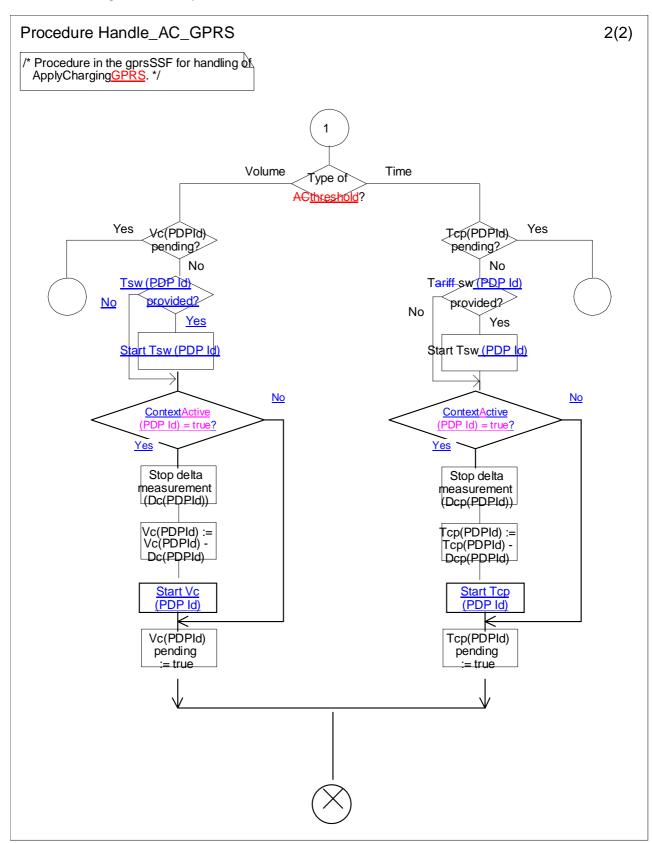


Figure 6.18 b: Procedure Handle_AC_GPRS (sheet 2)

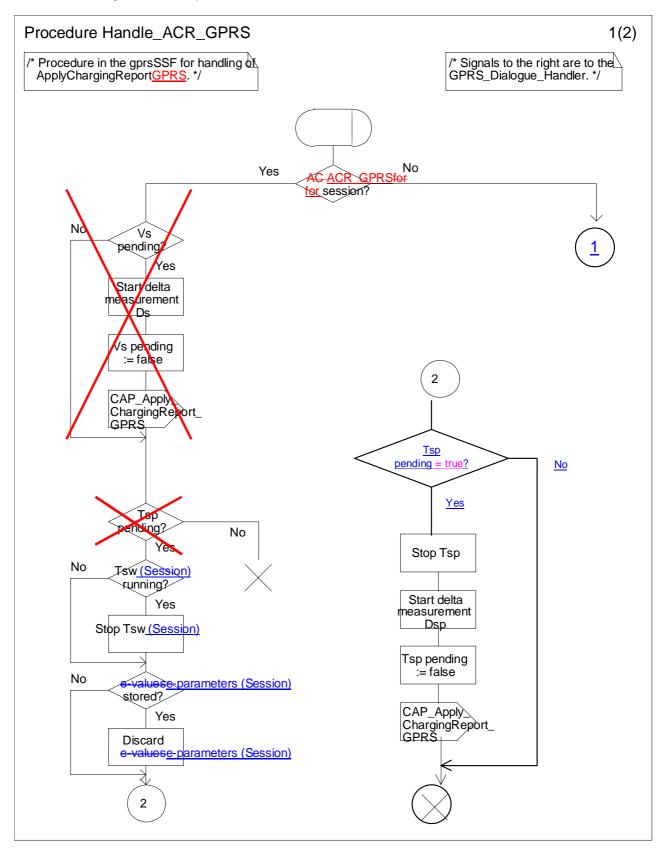
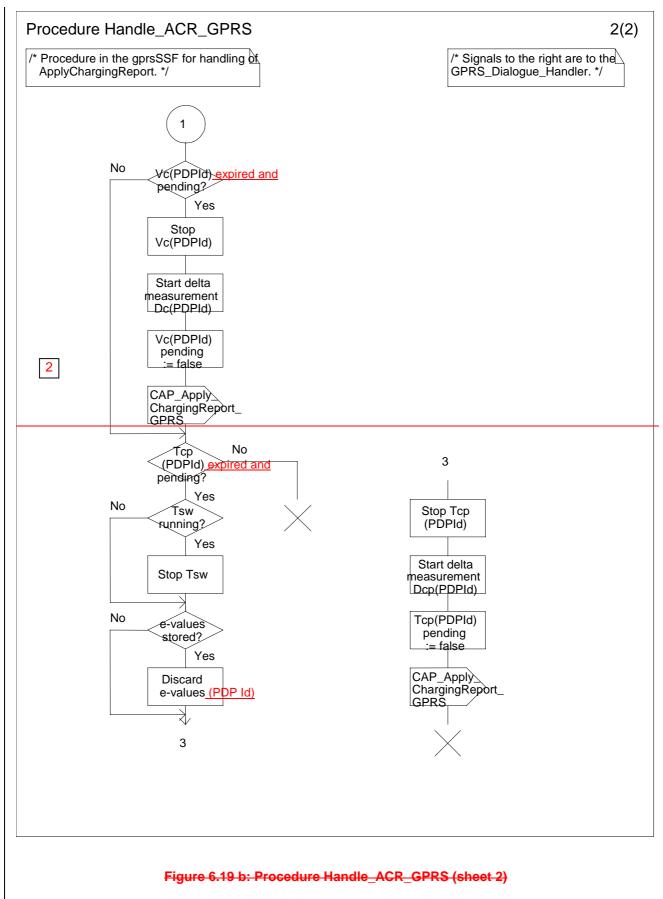
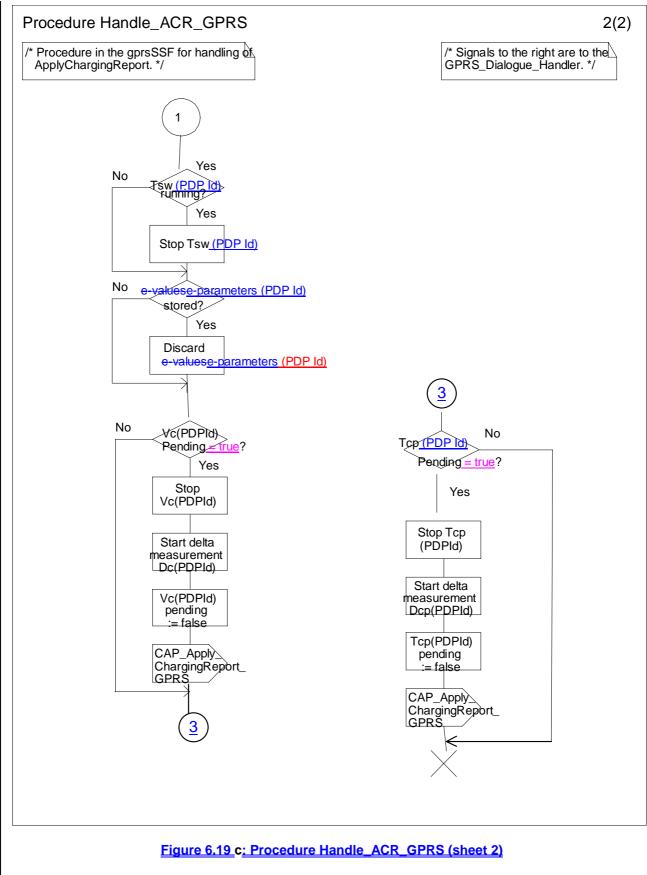


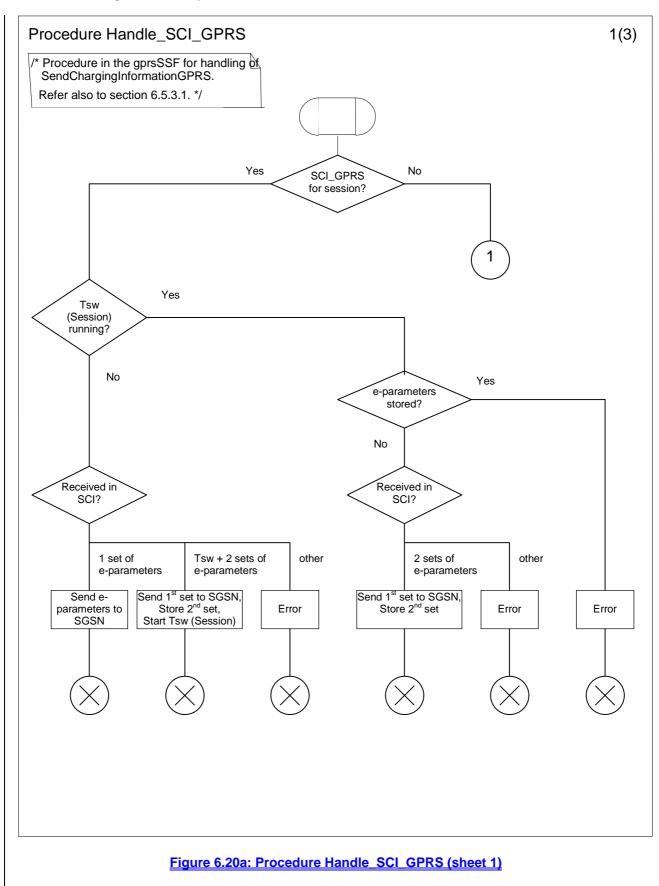
Figure 6.19 a: Procedure Handle_ACR_GPRS (sheet 1)



(old figure)

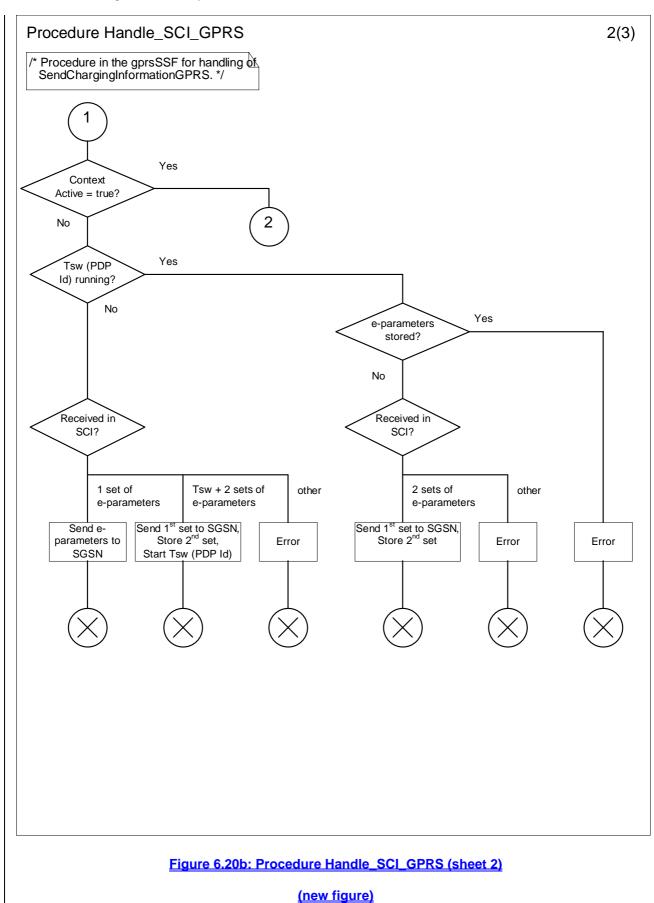


(new figure)

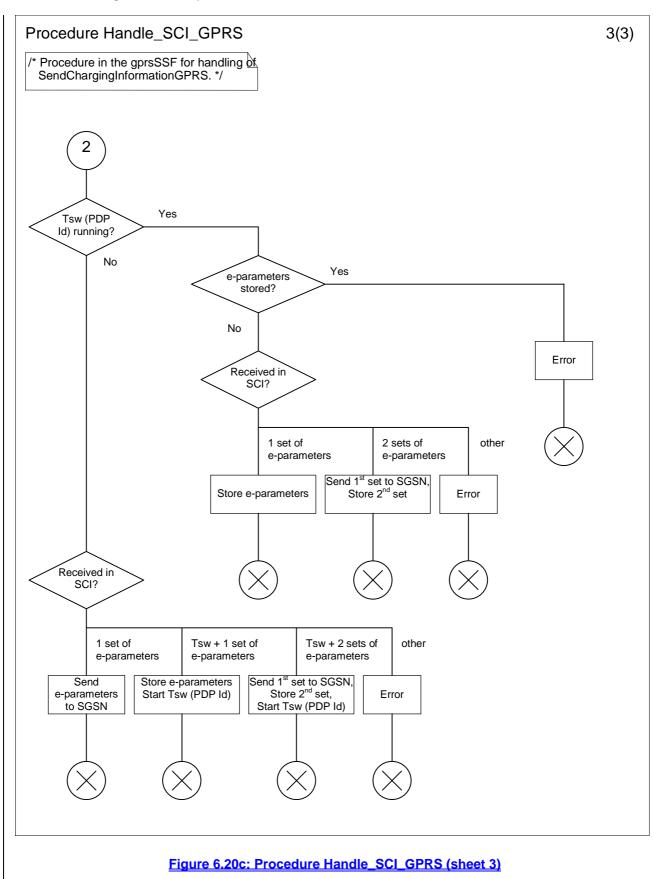


(new figure)

N2-00 0438



N2-00 0438



(new figure)

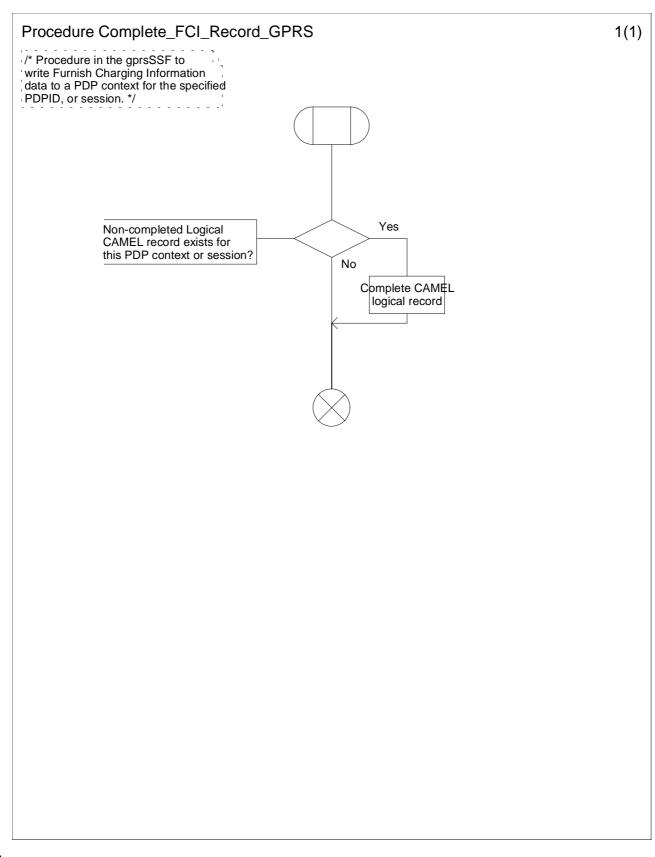
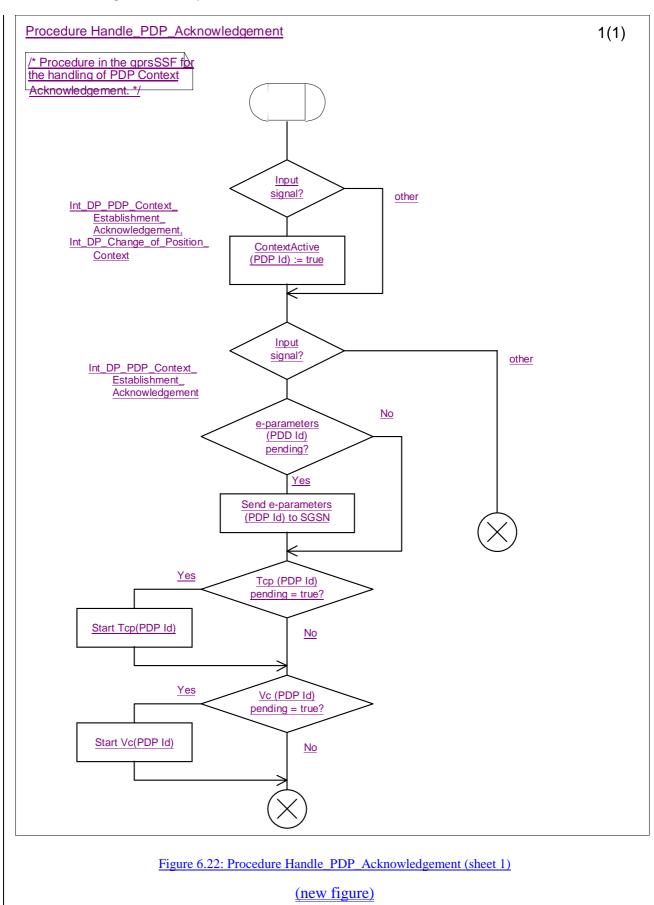


Figure 6.2120 a: Procedure Complete_FCI_Record_GPRS (sheet 1)

N2-00 0438



**** END OF DOCUMENT ****

Document N2-000378 rev N2-000349

3GPP TSG CN2 WG2#13 meeting Seattle, US 28th of August - 1st of September 2000

CHANGE REQUEST										
			23.078	CR	198r3	Current Version: 3.5.0				
For submission	on te	o: <mark>CN#09</mark> ↑		for approval X strategic for information non-strategic						
Proposed cha	ing	e affects:	(U)SIM	ME	U [.]	TRAN	/ Radio 📃	Core Network	X	
Source:		N2					Date:	23/08/2000		
Subject:		Correction	of definition of loca	ation info	GPRS					
Work item:		Camel phas	se 3							
Category: (only one category shall be marked with an X)	F A B C D	Addition of	modification of fea		rlier releas	e	Release:	Phase 2 Release 96 Release 97 Release 98 Release 99 Release 00	X	
<u>Reason for</u> change:		Correction	of location informa	ation for	GPRS with	n 23.01	8 differences.			
Clauses affec	ted	7.6.1.2	2.2							
Other specs affected:	C N E		cifications	-	$\begin{array}{l} \rightarrow \text{ List of C} \\ \rightarrow \text{ List of C} \end{array}$	CRs: CRs: CRs:	29.078-106r2			
<u>Other</u> comments:	٦	The age of th	e location for RA	is not ap	plicable at	t IDP.				

7.6.1.2.2 Information Elements

The following information elements are required:

Information element name	Required	Description
Destination Subscriber Number	M	This IE contains a number to identify the Destination short message entity. The Destination Subscriber Number shall be retrieved from the SMS-
Calling Party Number	M	SUBMIT TPDU which is specified in 3G TS 23.040 [21]. This IE carries the MSISDN of the subscriber who sent the short
Caning Party Number	IVI	message.
Event Type	М	This IE indicates the armed event (i.e., SMS_Collected_Info) resulting in the Initial DP SMS IF.
IMSI	М	This IE identifies the mobile subscriber.
Location Information in MSC	С	This IE is described in the next table.
Location Information in SGSN	С	This IE is described in the table below.
Service Key	М	This IE indicates to the gsmSCF the requested CAMEL Service. It is used to address the required application/SLP within the gsmSCF.
Time And Timezone	М	This IE contains the time that the gsmSSF/gprsSSF was triggered, and the time zone the gsmSSF/gprsSSF resides in.
TP Short Message Submission Specific Information	Μ	 This IE contains the 1st octect of the SMS-SUBMIT TPDU which is specified in 3G TS 23.040 [21]. The 1st octet includes the following information: Message Type Indicator Reject Duplicates Validity Period Format Status Report Request User Data Header Indicator Reply Path
TP Protocol Identifier	M	This IE indicates the protocol used above SM-Transfer Layer. The TP Protocol Identifier shall be retrieved from the SMS-SUBMIT TPDU which is specified in 3G TS 23.040 [21].
TP Data Coding Scheme	M	This IE indicates the data coding scheme of the TP-User Data field, and may indicate a message class. The message class may indicate e.g. the originator of Short Message. The TP Data Coding Scheme shall be retrieved from the SMS-SUBMIT TPDU which is specified in 3G TS 23.040 [21].
TP Validity Period	С	This IE indicates the length of the validity period or the absolute time of the validity period termination. The TP Validity Period shall be retrieved from the SMS-SUBMIT TPDU which is specified in 3G TS 23.040 [21].
SMSC Address	М	This I.E defines the address of the SMSC to which the MO short message is intended to be submitted.

M Mandatory (The IE shall always be sent).

C Conditional (The IE shall be sent, if available).

Location Information in MSC contains the following information:

Information element name	Required	Description
CellGlobalIDOrServiceArealdOrLAI	М	See 3G TS 23.018 [3].
Geographical Information	С	See 3G TS 23.018 [3].
Geodetic Information	С	See 3G TS 23.018 [3].
VLR number	М	See 3G TS 23.018 [3].
Selected LSA Identity		This IE indicates the LSA identity associated with the current position of the MS. Send if the LSA ID of subscription and LSA ID of the used cell matches. In the case of multiple matches the one with the highest priority is sent. See 3GPP TS 23.073[23]

M Mandatory (The IE shall always be sent).

C Conditional (The IE shall be sent, if available).

C1 Conditional (The IE shall be sent, if available and SoLSA is supported).

Location Information in the GPRS case contains the following information SGSN is based on the Location Information IE defined in 3G TS 23.018 [3]. The following differences apply:

Information element name	Required	Description
CellGlobalIDOrServiceArealdOrR	H	See 3G TS 23.018 [3] and 3G TS 23.060 [11].
Al		
Routeing area ID	<u>C</u>	<u>See 3G TS 23.003 [37].</u>
		Only one of the following conditional IEs shall be sent:
		- Cell ID
		- Service area ID
		- Routeing area ID
Geographical Information	Ç	See 3G TS 23.018 [3].
SGSN number	М	Global Title of the Serving GPRS Service Node. See 3G
		TS 23.060 [11].
Age of location information	=	Not applicable
Selected LSA Identity	<u>C1</u>	This IE indicates the LSA identity associated with the current position of
		the MS. Shall be sent if the LSA ID in the subscriber data matches the
		LSA ID of the current cell. In the case of multiple matches the LSA ID
		with the highest priority shall be sent. See 3GPP TS 23.073[23]

M Mandatory (The IE shall always be sent).

C Conditional (The IE shall be sent, if available).

C1 Conditional (The IE shall be sent, if available and SoLSA is supported).

3GPP TSG CN WG2 #13 Seattle, US 28th of August - 1st of September 2000

CHANGE REQUEST Please see embedded help file at the bottom of this page for instructions on how to fill in this form correct												
			23.078 CR 200r7					Current Version: 3.5.0				
GSM (AA.BB) or	3G (A	AA.BBB) specifica	ation num	ber↑		↑ CR	number	as allocated b	by MCC s	upport team		
For submission		ersion 2 for	for info	pproval rmation						(for SMC use only)	
Proposed cha (at least one should b	nge	affects:		I)SIM	ME			/ Radio [пр. эдрр. от	Core Net		X
Source:		N2						<u>1</u>	Date:	01/09/20	00	
Subject:		ACR / AC s	upervis	sion for GP	RS							
Work item:		CAMEL Ph	ase 3									
Category: (only one category shall be marked with an X)	F A B C D	Correction Correspond Addition of Functional Editorial mo	feature modific	e cation of fe		rlier releas		X <u>Rele</u>	ase:	Phase 2 Release 9 Release 9 Release 9 Release 9 Release 9	97 98 99	X
<u>Reason for</u> <u>change:</u>		For GPRS cl either a new specified tim timer expirat and it is man	ACgprent and the great the fight of the second seco	s or a RELE prsSSF may sentence is a	ASEgprs y release added say	is not receipted is not receipted the PDP converse of the provided strain that guarding that guardin	ived af ntext of ard tim	fter the sen r the gprs s er(s) may	ding of session be nee	f ACRgprs because of ded in the	within guar SGSN	na d

This CR clarifies also the fact that there are 2 tariff switch timers = a tariff switch timer for the session and a tariff switch timer for each PDP context. The "Tariff Switch functionality" applies for charging on duration and charging on volume. The same TSW timer is used in these 2 cases. If 2 ACgprs operations (duration + volume) are received for the same PDP context only one Tariff switch timer will be accepted by the gprsSSF (same behaviour as CS in the case where AC operation and SCI operation are received).

Moreover, for a better understanding of the ACgprs/ACRgprs procedure a scenario for session and a scenario for PDP context are added in subclause 6.5.3.

Clauses affected:		Clause 6.5.3						
Other specs	Othe	r 3G core specifications		\rightarrow List of CRs:				
affected:	Other GSM core specifications			\rightarrow List of CRs:				
	MS t	est specifications		\rightarrow List of CRs:				
	BSS test specifications			\rightarrow List of CRs:				
	O&N	specifications		\rightarrow List of CRs:				

or PDP context does not release.

Document rev N2-000435 e.g. for 3GPP use the format TP-99xxx or for SMG, use the format P-99-xxx

N2-000439





<----- double-click here for help and instructions on how to create a CR.

— First Modified section in paragraph 6.5.3—

6.5.3 Handling GPRS in the gprsSSF

6.5.3.A GPRS duration control, Procedure Handle_AC_GPRS and Handle_ACR_GPRS

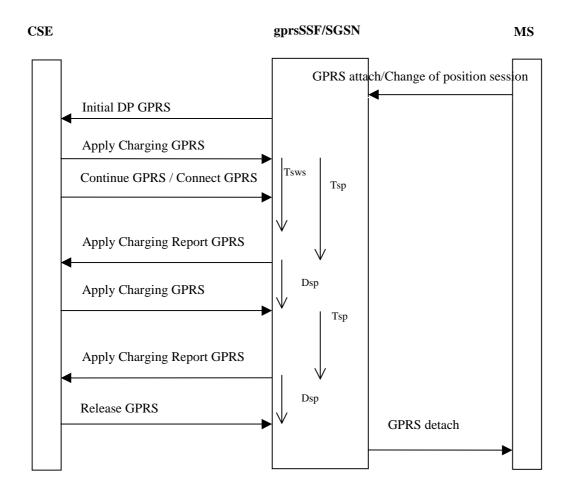
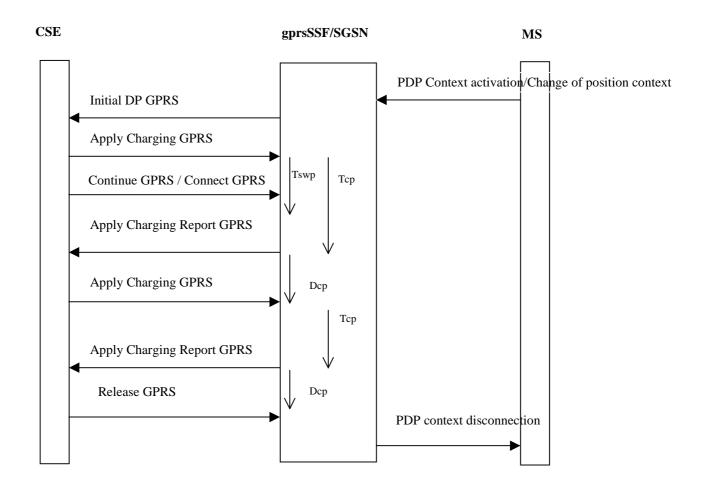


Figure 6.5.3.A1: Example of Information flow for GPRS session duration at GPRS attach and change of position session



The PDP context timers are per PDP context.

Figure 6.5.3.A2: Example of Information flow for PDP context duration control at context activation and change of position context

<u>These figures show examples of handling of the timers that are used in the process gprsSSF and in the procedures Handle_AC_GPRS and Handle_ACR_GPRS.</u>

Duration timers (Tsp for the GPRS session and one Tcp for each PDP context) are used if the charging is on duration of the GPRS session or a PDP context.

<u>Tariff Switch Timers (Tsws for the GPRS session and one Tswp for each PDP context) define the start point of a new Tariff. Tsws is used for charging on duration. Tswp is used for both methods of charging: duration charging and volume charging. If a PDP context is charged on duration and volume, only one Tswp timer will be accepted from the gsmSCF for that PDP context.</u>

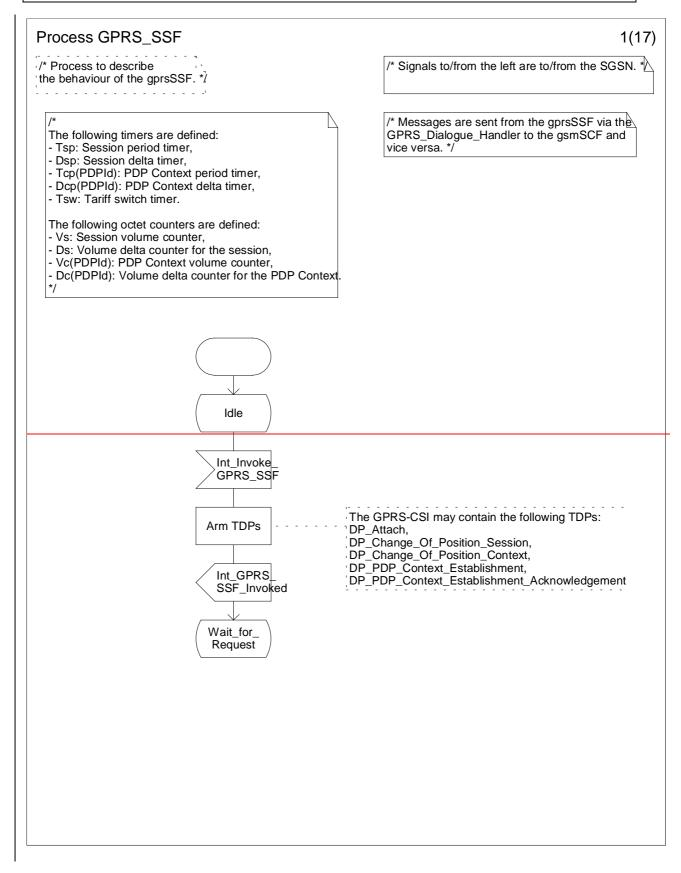
Delta timers measure the response time of the gsmSCF after an Apply Charging Report GPRS operation:

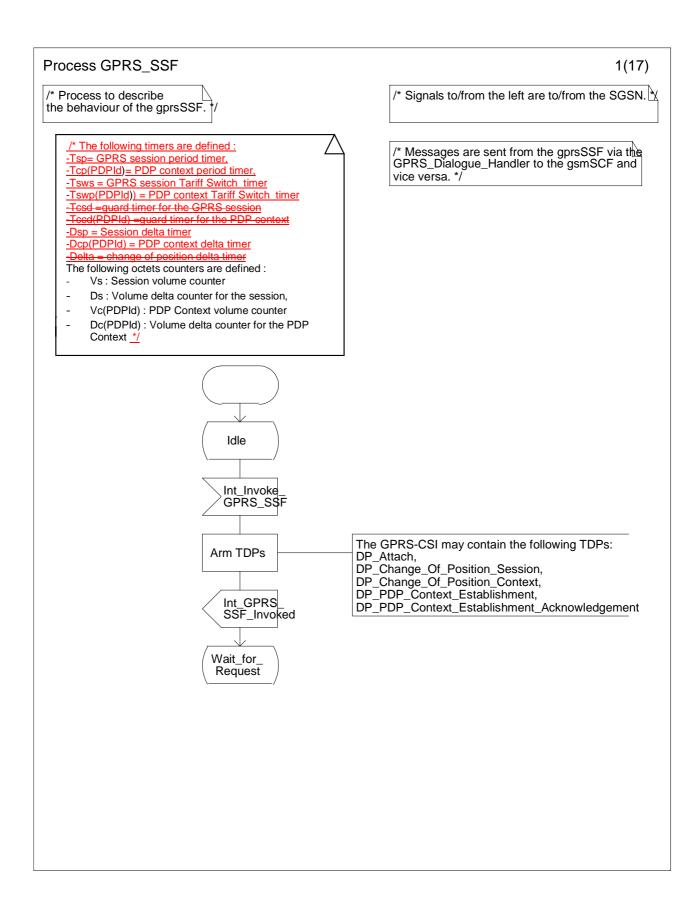
- Dsp for the GPRS session; this delta timer is used for GPRS session period timing
- Dcp for each PDP context; these delta timers are used for PDP context period timing
- Dc for each PDP context; these delta counters are used for PDP context_volume counting

After the sending of Apply Charging Report GPRS, the gsmSCF may reply either with :

- 1. <u>Apply Charging GPRS, if the gsmSCF sends a new duration because of the expiration of the previous period</u> <u>or because of QOS change.</u>
- 2. <u>Release GPRS, if the gsmSCF decides to release the GPRS session or PDP context</u>
 - Note: There may be Guard timer(s) in gprsSSF to supervise the response from the gsmSCF on the Apply Charging Report GPRS operation.

- Second Modified section in paragraph 6.5.3.2-





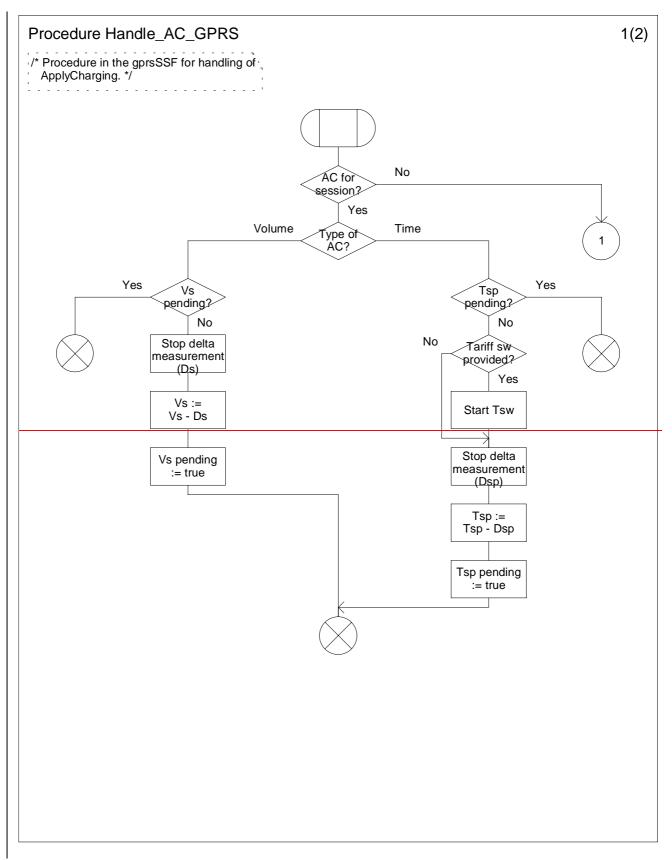


Figure Error! Reference source not found..2 A: Procedure Handle_AC_GPRS (sheet 1)

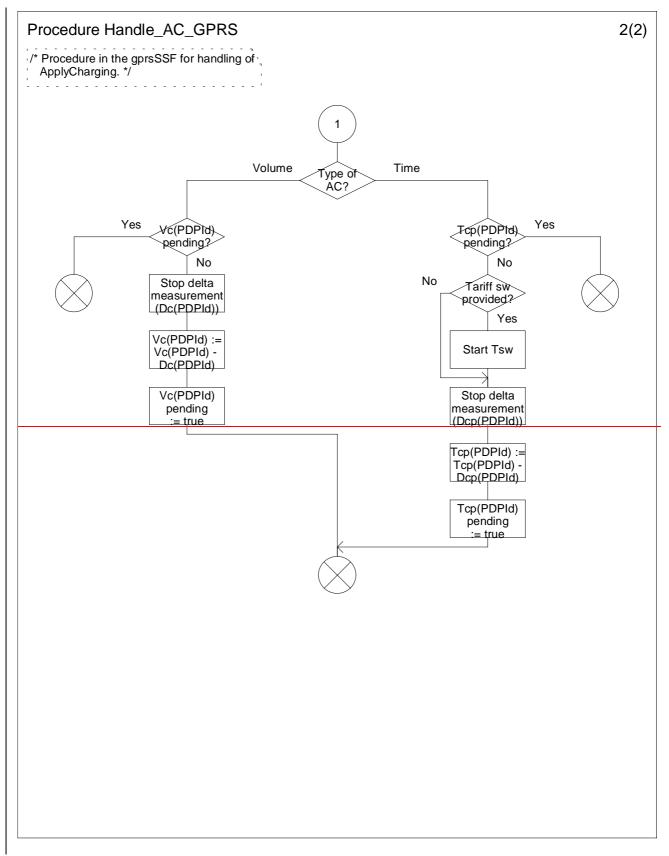


Figure Error! Reference source not found. B: Procedure Handle_AC_GPRS (sheet 2)

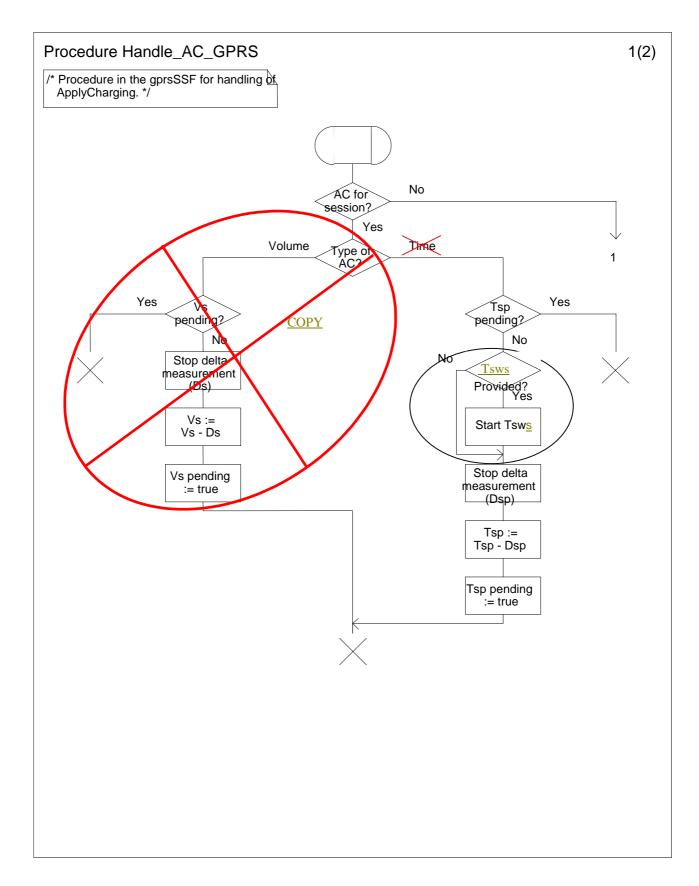


Figure Error! Reference source not found..3 A: Procedure Handle_AC_GPRS (sheet 1)

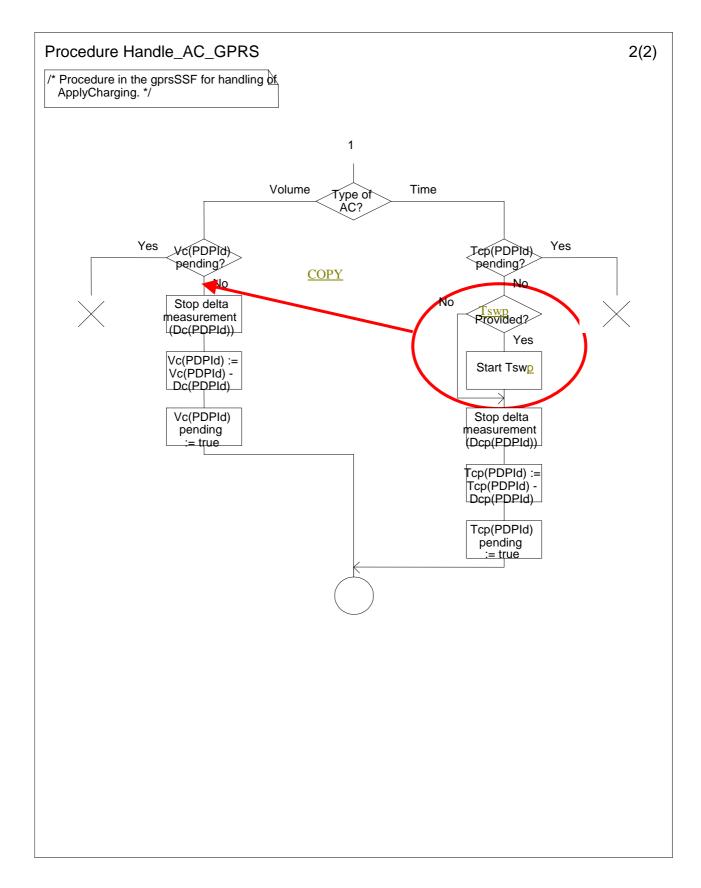


Figure Error! Reference source not found. B: Procedure Handle_AC_GPRS (sheet 2)

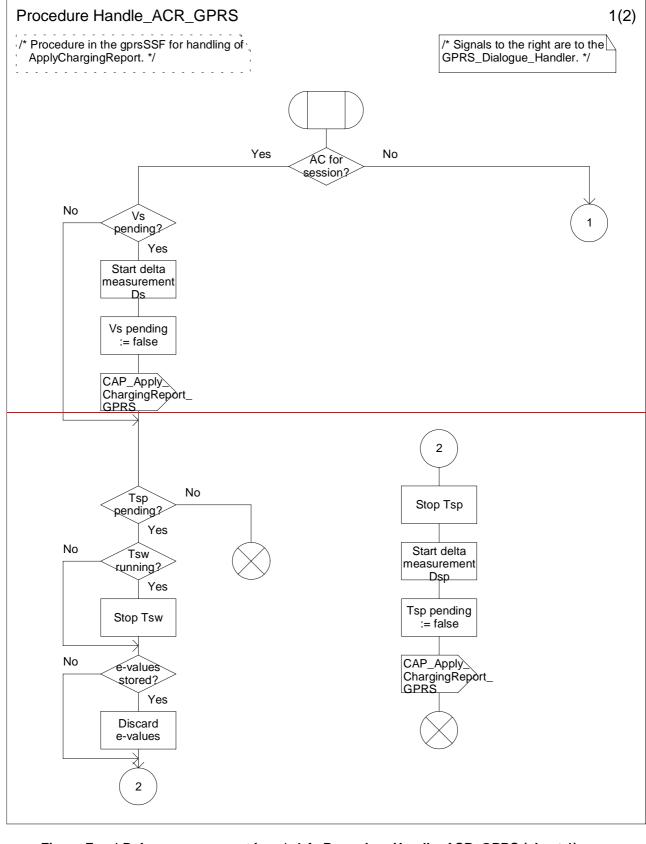


Figure Error! Reference source not found..4 A: Procedure Handle_ACR_GPRS (sheet 1)

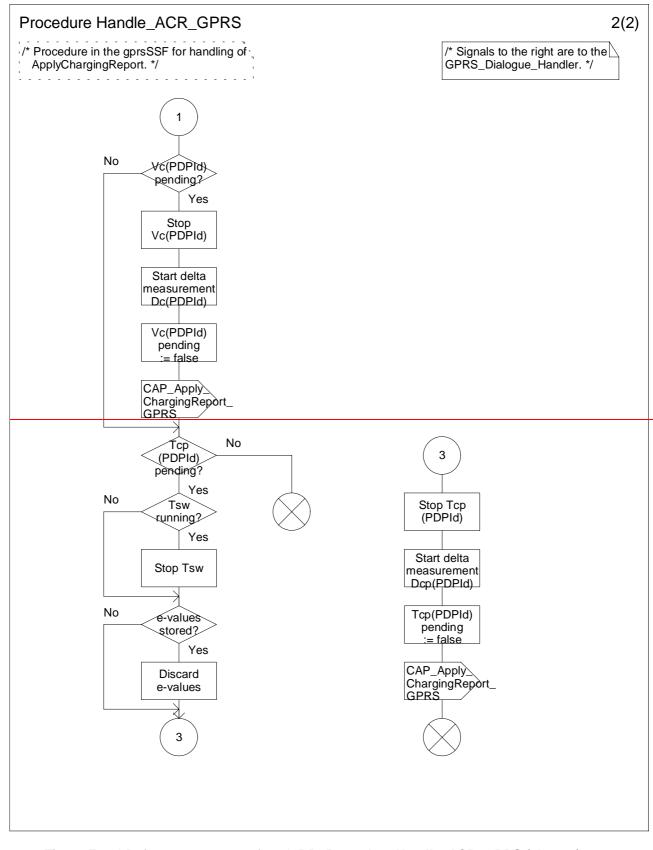


Figure Error! Reference source not found..5 B: Procedure Handle_ACR_GPRS (sheet 2)

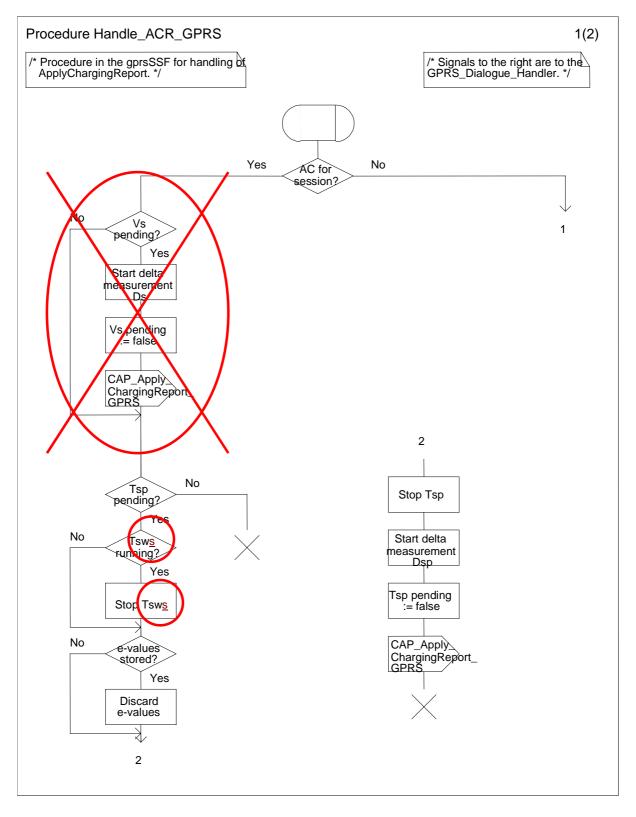


Figure Error! Reference source not found..5 A: Procedure Handle_ACR_GPRS (sheet 1)

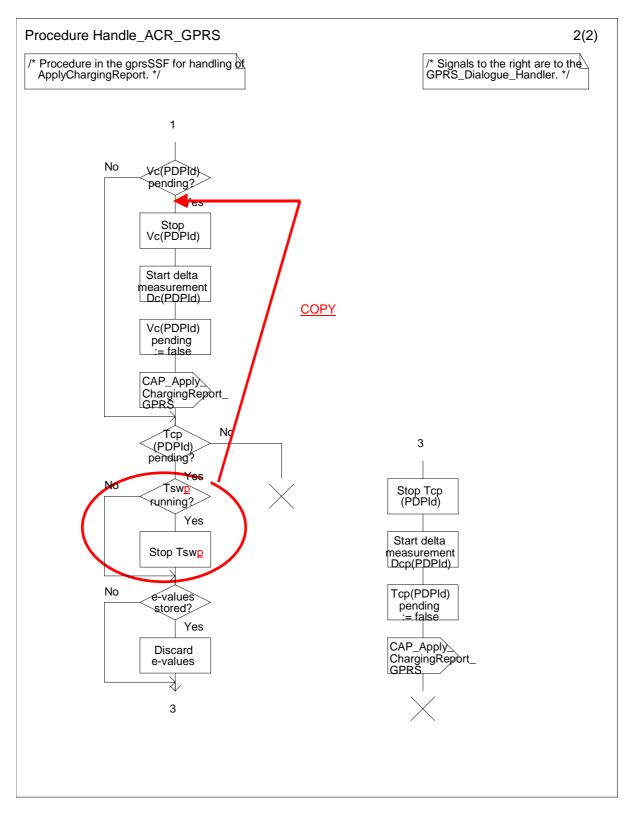


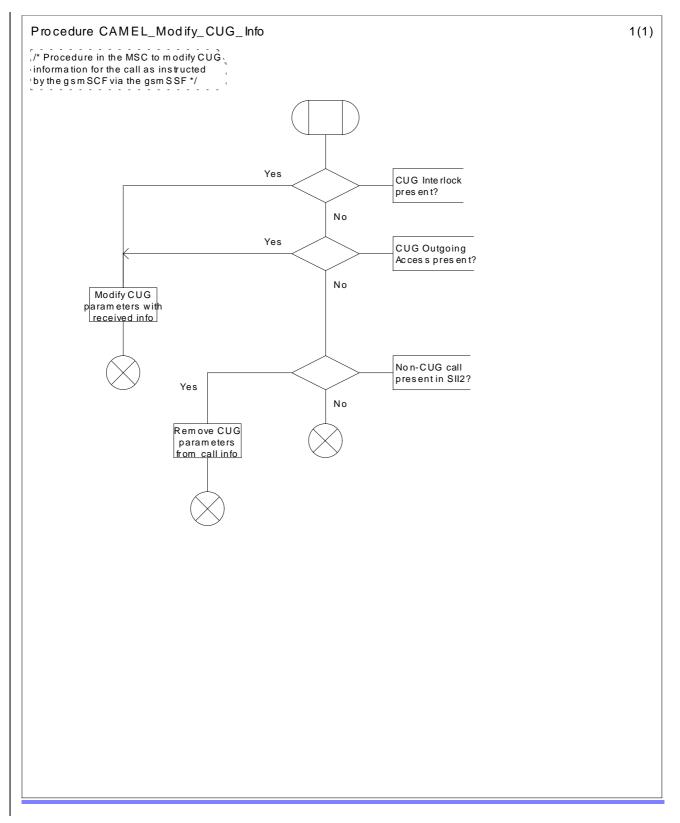
Figure Error! Reference source not found..5 B: Procedure Handle_ACR_GPRS (sheet 2)

3GPP TSG-N2 #3 Helsinki, Finland, 17-21 July 2000 Tdoc 3GPP N2-000326

(Revision of N2-000303)

			CHA	NGE I	REQI	JEST	1				
			23.078 CR 201r1			Current Version: 3.5.0					
For submissic	on to	o: TSG-N							strategic non-strategic		
Proposed change affects: (U)SIM ME UTRAN / Radio Core Networ							Core Network	< X			
Source:		N2						Date:	19 th July 200	0	
Subject:		Correction	to Proced	dure CAN	<mark>IEL_Mo</mark>	dify_CU0	G_Info				
Work item:		CAMEL Ph	ase 3								
<u>Category:</u>	А	Addition of feature Release 97 Functional modification of feature Release 98									
<u>Reason for</u> change:			is no long	ger used.	This ne	eds repla	Acing wit		CUG Control" IG call" parame	eter	
Clauses affect	ted	4.5.2.	1								
Other specs affected:	C N E	Other 3G co Other GSM of specifica AS test spec BSS test specific D&M specific	core tions cifications ecification	;		$\begin{array}{l} \rightarrow \text{ List of} \\ \rightarrow \text{ List of} \end{array}$	[:] CRs: CRs: CRs:				
<u>Other</u> comments:											

4.5.2.1 Handling of mobile originated calls in the originating MSC



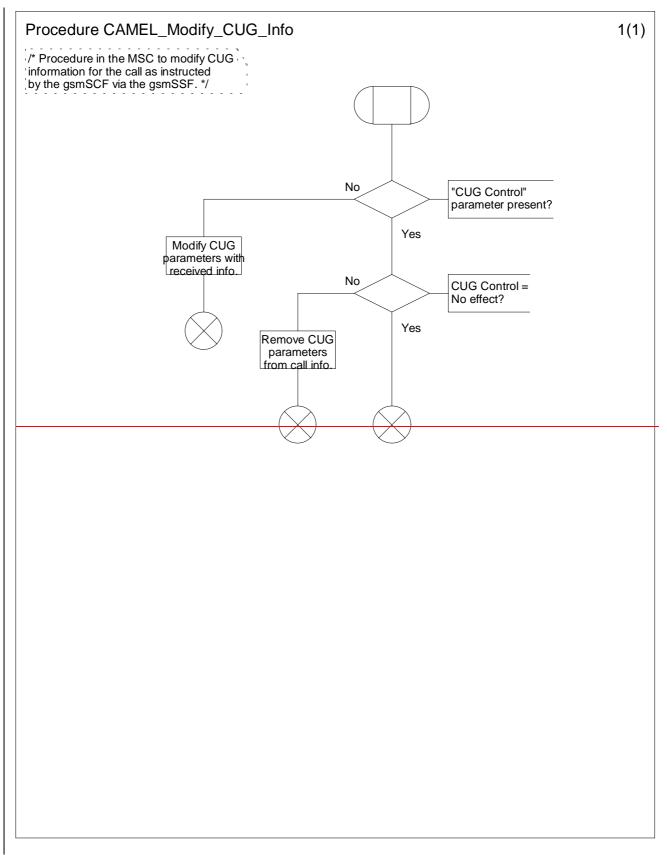


Figure 4.25: Procedure CAMEL_Modify_CUG_Info (sheet 1)