3GPP TSG_CN#7 ETSI SMG3 Plenary Meeting #7, Madrid, Spain 13th – 15th March 2000

Agenda item: 5.2.3

Source: TSG_N WG 2

Title: CRs to 3G Work Item CAMEL phase 3 (29.078)

Introduction:

This document contains "14" CRs on Work Item CAMEL phase 3, that have been agreed by TSG_N WG 2, and are forwarded to TSG_N Plenary meeting #7 for approval.

Tdoc	Spec	CR	Rev	Cat	Rel	Old ver	New ver	Subject
N2A000296	29.078	015	5	R99	С	3.2.0	3.3.0	Introduction of call gapping
N2A000278	29.078	018	3	R99	F	3.2.0	3.3.0	GPRS TCAP dialogues
N2A000247	29.078	034	3	R99	F	3.2.0	3.3.0	CCBS & CLI presentat indicators
N2A000245	29.078	038	2	R99	F	3.2.0	3.3.0	Addition of Connected number treatment indicator
N2A000238	29.078	042	1	R99	F	3.2.0	3.3.0	Editorial changes to clause 2-9
N2A000240	29.078	043	1	R99	F	3.2.0	3.3.0	Editorial changes to clause 10
N2A000242	29.078	044	1	R99	F	3.2.0	3.3.0	Editorial changes to clause 11
N2A000241	29.078	045	1	R99	F	3.2.0	3.3.0	Editorial changes to clause 12
N2A000303	29.078	048	2	R99	С	3.2.0	3.3.0	Transfer of destination address to gsmSCF
N2A000258	29.078	052	1	R99	F	3.2.0	3.3.0	Clarification on CUG handling and syntactical error correction on ASN.1
N2A000193	29.078	053		R99	F	3.2.0	3.3.0	Correction of GPRS session description
N2A000287	29.078	056	1	R99	F	3.2.0	3.3.0	Increasing the parameter constants
N2A000256	29.078	057	1	R99	С	3.2.0	3.3.0	Clarification of CUG handling
N2A000227	29.078	058		R99	F	3.2.0	3.4.0	User Interaction in Monitoring

N2A000296

3GPP TSG CN WG2A Sophia Antipolis, France, 21-25 February 2000

Document rev of N2A000254 e.g. for 3GPP use the format TP-99xxx or for SMG, use the format P-99-xxx

CHANGE REQUEST Please see embedded help file at the bottom of this page for instructions on how to fill in this form correctly.									
		29.078	CR	015	r 5	Current Versi	on: 3.2.0		
GSM (AA.BB) or 3	BG (AA.BBB) specifica	tion number ↑		↑ (CR number	as allocated by MCC s	support team		
For submission	meeting # here ↑	for infor		X	o form in quai	strate non-strate	gic use of	nly)	
Form: CR cover sheet, version 2 for 3GPP and SMG The latest version of this form is available from: ftp://ftp.3gpp.org/Information/CR-Form-v2.doc Proposed change affects: (at least one should be marked with an X) The latest version of this form is available from: ftp://ftp.3gpp.org/Information/CR-Form-v2.doc UTRAN / Radio Core Network X									
Source:	CN WG2					<u>Date:</u>	29/01/00		
Subject:	Introduction	of Call Gapping							
Work item:	CAMEL pha	se 3							
(only one category shall be marked	B Addition of f	nodification of fea		rlier relea		Release:	Phase 2 Release 96 Release 97 Release 98 Release 99 Release 00	X	
Reason for change:		e decision agreed ires are added to				eting, the Call G	Saping messag	e	
Clauses affecte	ed:								
Other specs affected:	Other 3G core	cifications	-	→ List o → List o	f CRs: f CRs: f CRs:	CR 23.078-04	1r4		
Other									
comments:	< doub	le-click here for h	nelp and	instructio	ons on h	now to create a	CR.		

```
Insert in the ASN.1 module "CAP-datatypes" (chapter 5) (
5 Common CAP Types
5.1 Data types
-- The Definition of Common Data Types follows
CAP-datatypes ... )
The following definitions:
---- add in IMPORT
   Duration
FROM CS2-datatypes { ccitt(0) identified-organization(4) etsi(0) inDomain(1) in-network(1) CS2(20) modules(0) in-cs2-datatypes (0) version1(0)}
       ISDN-AddressString
FROM MAP-CommonDataTypes {
   ccitt identified-organization (4) etsi (0) mobileDomain (0)
   gsm-Network (1) modules (3) map-CommonDataTypes (18) version65 (56)}
---- add the following ----
                                                  ::= ENUMERATED {
CGEncountered
                                (0),
    noCGencountered
                                (1),
    manualCGencountered
    scp0verload
                                (2)
   Indicates the type of automatic call gapping encountered, if any.
ControlType ::= ENUMERATED {
                                (0),
    sCPOverloaded
    manuallyInitiated
                                (1)
---- modify Digits as follows ----
Digits {PARAMETERS-BOUND : bound}
                                                           ::= OCTET STRING (SIZE
                                                    bound.&minDigitsLength..bound.&maxDigitsLength))
-- Indicates the address signalling digits.
-- Refer to ETS 300 356-1 [4] Generic Number & Generic Digits parameters for encoding.
-- The digits may also include the '#', '*', a, b and c digits.
-- The coding of the subfields 'NumberQualifier' in Generic Number and 'TypeOfDigits' in
-- Generic Digits are irrelevant to the CAP;
-- the ASN.1 tags are sufficient to identify the parameter
-- The ISUP format does not allow to exclude these subfields,
-- therefore the value is network operator specific.
-- The following parameters should use Generic Number:
    {\tt AdditionalCallingPartyNumber\ for\ InitialDP}
   AssistingSSPIPRoutingAddress for EstablishTemporaryConnection
    CorrelationID for AssistRequestInstructions
-- calledAddressValue for all occurrences, callingAddressValue for all occurrences.
-- The following parameters should use Generic Digits:
-- CorrelationID in EstablishTemporaryConnection
-- number in VariablePart
    digitsResponse in ReceivedInformationArg
-- Note that when CorrelationID is transported in Generic Digits, then the digits shall
   always be BCD encoded.
GapCriteria {PARAMETERS-BOUND : bound}
                                                           ::= CHOICE {
    calledAddressValue
                                     [0] Digits {bound},
    qapOnService
                                     [2] GapOnService,
                                    [29] SEQUENCE {
    calledAddressAndService
                                         [0] Digits {bound},
         calledAddressValue
                                         [1] ServiceKey
         serviceKey
    callingAddressAndService
                                    [30] SEQUENCE {
                                         [0] Digits {bound},
         callingAddressValue
         serviceKey
                                         [1] ServiceKey
```

```
Both calledAddressValue and callingAddressValue can be

    incomplete numbers, in the sense that a limited amount of digits can be given.
    For the handling of numbers starting with the same digit string refer to the detailed

   procedure of the CallGap operation
GapOnService
                                                                 ::= SEQUENCE {
                                   [0] ServiceKey,
GapIndicators
                                                                  ::= SEQUENCE {
                                    [0] Duration,
     duration
                                    [1] Interval,
     gapInterval
-- Indicates the gapping characteristics.
-- No gapping when gapInterval equals 0. GapTreatment {PARAMETERS-BOUND : bound}
                                                                       ::= CHOICE {
                                   [0] InformationToSend {bound},
     informationToSend
                                   [1] Cause {bound}
     releaseCause
   The default value for Cause is the same as in ISUP.
```

```
Insert in the ASN.1 module "Operation codes" (chapter 5) (
5 Common CAP Types
5.3 Operation codes
The following definitions:
```

```
-- Charging Package
opcode-applyCharging
opcode-applyChargingReport
Ocde ::= local: 35
opcode-applyChargingReport
Ocde ::= local: 36

-- Traffic management Package
opcode- callGap
Opcode- callGap
Opcode-callInformationReport
Ocde ::= local: 41
Opcode-callInformationRequest
Ocde ::= local: 44
```

```
Insert in the ASN.1 module "Object IDentifiers (IDs)" (chapter 5) (
5 Common CAP Types
5.6 Object IDentifiers (IDs)
The following definitions:
```

```
id-package-connect
                                                OBJECT IDENTIFIER ::= {id-package 19}
id-package-callHandling
                                                OBJECT IDENTIFIER ::= {id-packageE 20}
id-package-bcsmEventHandling
                                                OBJECT IDENTIFIER ::=
                                                                         id-package 21}
id-package-ssfCallProcessing
                                                OBJECT IDENTIFIER ::= {id-packageE 24}
id-package-timer
                                                OBJECT IDENTIFIER ::=
                                                                         id-package 26}
id-package-billing
                                                OBJECT IDENTIFIER ::= {id-package 27}
                                                OBJECT IDENTIFIER ::=
id-package-charging
                                                                         id-package 28)
<u>id-package-trafficManagement</u>
                                                OBJECT IDENTIFIER ::=
                                                                        {id-package 29}
                                                                         id-package 32
id-package-callReport
                                                OBJECT IDENTIFIER ::=
                                                OBJECT IDENTIFIER ::= {id-package 33}
OBJECT IDENTIFIER ::= {id-package 34}
id-package-signallingControl
id-package-activityTest
                                                OBJECT IDENTIFIER ::= {id-packageE 36}
id-package-cancel
```

•••

```
gsmSSF/CCF - gsmSCF Interface
        Operations and arguments
  6.1
  CAP-gsmSSF-gsmSCF-ops-args ... )
  The following definitions:
  ---- in the import, import opcode of call gap ----
opcode-callGap,
  ---- in the import, import opcode of call gap ----
      AChBillingChargingCharacteristics {},
      AdditionalCallingPartyNumber {},
      AlertingPattern,
      AssistingSSPIPRoutingAddress {},
      BCSMEvent {},
      BearerCapability {}
      CalledPartyNumber {},
      CallingPartyNumber {},
      CallingPartysCategory,
      CallResult {},
      CallSegmentID {},
      Carrier{},
Cause {},
      CGEncountered.
      ControlType,
CorrelationID {},
      CountersValue
      DateAndTime,
      DestinationRoutingAddress {},
      Digits {},
EventSpecificInformationBCSM {},
      EventTypeBCSM,
      ExtensionField {},
      FCIBillingChargingCharacteristics {},
      GapCriteria {},
      GapIndicators,
      GapTreatment,
      GenericNumbers {},
      HighLayerCompatibility,
      initialCallSegment,
      InvokeID,
      IPRoutingAddress {}
      IPSSPCapabilities {},
      leg1,
      LocationNumber {},
      MiscCallInfo,
      MonitorMode,
      OriginalCalledPartyID {},
      ReceivingSideID,
      RedirectingPartyID {},
      RedirectionInformation,
      RequestedInformationList {},
      RequestedInformationTypeList,
      ScfID {},
      SCIBillingChargingCharacteristics {},
      SendingSideId,
      ServiceInteractionIndicatorsTwo,
      ServiceKey
      TimerID
      TimerValue
  FROM CAP-datatypes datatypes
  ---- in the Initial DP arguments add ----
  InitialDPArg {PARAMETERS-BOUND : bound} ::= SEQUENCE {
      serviceKey
                                        [0] ServiceKey
      calledPartyNumber
                                        [2] CalledPartyNumber {bound}
                                                                                          OPTIONAL,
                                        [3] CallingPartyNumber {bound}
      callingPartyNumber
                                                                                          OPTIONAL,
                                        [5] CallingPartysCategory
      callingPartysCategory
                                                                                          OPTIONAL,
                                                                                          OPTIONAL,
      cGEncountered
                                        [7] CGEncountered
```

Insert in the ASN.1 module "CAP-gsmSSF-gsmSCF-ops-args" (chapter 6) (

```
OPTIONAL,
   iPSSPCapabilities
                                   [8] IPSSPCapabilities {bound}
                                                                                 OPTIONAL,
   locationNumber
                                   [10] LocationNumber {bound}
                                   [12] OriginalCalledPartyID {bound}
   originalCalledPartyID
                                                                                 OPTIONAL,
   extensions
                                   [15] SEQUENCE SIZE(1..bound.&numOfExtensions) OF
                                                          ExtensionField {bound}
                                                                                 OPTIONAL,
   highLayerCompatibility
                                   [23] HighLayerCompatibility
                                                                                 OPTIONAL,
   additionalCallingPartyNumber
                                   [25] AdditionalCallingPartyNumber {bound}
                                                                                 OPTIONAL,
   bearerCapability
                                   [27] BearerCapability {bound}
                                                                                 OPTIONAL,
   eventTypeBCSM
                                   [28] EventTypeBCSM
                                                                                 OPTIONAL,
   redirectingPartyID
                                   [29] RedirectingPartyID {bound}
                                                                                 OPTIONAL,
   redirectionInformation
                                   [30] RedirectionInformation
                                                                                 OPTIONAL,
   serviceInteractionIndicatorsTwo [32] ServiceInteractionIndicatorsTwo
                                                                                 OPTIONAL,
   iMSI
                                   [50] IMSI
                                                                                 OPTIONAL,
   subscriberState
                                   [51] SubscriberState
                                                                                 OPTIONAL,
   locationInformation
                                  [52] LocationInformation
                                                                                 OPTIONAL,
   ext-basicServiceCode
                                   [53] Ext-BasicServiceCode
                                                                                 OPTIONAL,
   callReferenceNumber
                                  [54] CallReferenceNumber
                                                                                 OPTIONAL,
   mscAddress
                                  [55] ISDN-AddressString
                                                                                 OPTIONAL,
   calledPartyBCDNumber
                                  [56] CalledPartvBCDNumber
                                                                                 OPTIONAL.
   timeAndTimezone
                                  [57] TimeAndTimezone
                                                                                 OPTIONAL,
   gsm-ForwardingPending
                                  [58] NULL
                                                                                 OPTIONAL,
   initialDPArgExtension
                                  [59] InitialDPArgExtension
                                                                                 OPTIONAL,
   }
callGap {PARAMETERS-BOUND : bound} OPERATION :: = {
   ARGUMENT
                   CallGapArg {bound}
   RETURN RESULT
                   FALSE
   ALWAYS RESPONDS FALSE
   CODE
                   opcode-callGap
requests are sent to the SCF.
CallGapArg {PARAMETERS-BOUND : bound}::= SEQUENCE {
                   [0] GapCriteria {bound},
   gapCriteria
   gapIndicators
                   [1] GapIndicators,
   controlType
                   [2] ControlType
   OPTIONAL,
   gapTreatment
                   [3] GapTreatment {bound}
   OPTIONAL,
                   [4] SEQUENCE SIZE(1..bound.&numOfExtensions) OF ExtensionField {bound}
   extensions
   OPTIONAL,
                   [50] ISDN-AddressString OPTIONAL,
   gsmSCFAddress
-- OPTIONAL denotes network operator optional. If gapTreatment is not present, the SSF will
-- use a default treatment depending on network operator implementation.
Add in the timer table
        CallGap
                                                         T_{cg}
                                                                        short
```

Insert in the ASN.1 module "CAP-gsmSSF-gsmSCF-pkgs-contracts-acs" (chapter 6)
(
6.1.2gsmSSF/gsmSCF packages, contracts and ACs
6.1.2.1 gsmSSF/gsmSCF ASN.1 module
CAD gameer gameer along and tracta and a
CAP-gsm3GP-pkgs-contracts-acs)
The following definitions:
CAP-gsmSSF-gsmSCF-pkgs-contracts-acs) The following definitions :

```
applyCharging \{\},
         applyChargingReport {},
         assistRequestInstructions {},
         callGap {},
         callInformationReport {}
         callInformationRequest {},
         cancel {},
connect {},
         connectToResource {},
         continue,
         continueWithArgument,
         disconnectForwardConnection,
         establishTemporaryConnection {},
         eventReportBCSM {},
         furnishChargingInformation {},
         initialDP {},
releaseCall {},
         requestReportBCSMEvent {},
         resetTimer {},
         sendChargingInformation {},
FROM CAP-gsmSSF-gsmSCF-ops-args gsmSSF-gsmSCF-Operations
    id-ac-cs2-gsmSSF-scfGenericAC,
    id-ac-cs2-gsmSSF-scfAssistHandoffAC,
    id-inCs2AssistHandoffssfToScf,
    id-as-gsmSSF-scfGenericAS,
    id-as-assistHandoff-gsmSSF-scfAS,
    id-package-scfActivation,
    id-package-gsmSRF-scfActivationOfAssist
    id-package-assistConnectionEstablishment,
    id-package-genericDisconnectResource,
    \verb|id-package-nonAssistedConnectionEstablishment|,
    id-package-connect,
    id-package-callHandling,
    id-package-bcsmEventHandling,
    id-package-ssfCallProcessing,
    id-package-scfCallInitiation,
    id-package-timer,
    id-package-billing,
    id-package-charging,
     id-package-trafficManagement,
    id-package-callReport,
    id-package-signallingControl,
    id-package-activityTest,
    id-package-cancel,
    classes, ros-InformationObjects, tc-Messages, tc-NotationExtensions,
gsmSSF-gsmSCF-Operations, gsmSCF-gsmSRF-Operations, gsmSCF-gsmSRF-Protocol FROM CAP-object-identifiers {ccitt(0) identified-organization(4) ???(0) ???Domain(1) ???-
network(1) modules(0) CAP-object-identifiers (17) version3(0)}
-- Contracts
inCs2SsfToScfGeneric CONTRACT ::= {
   dialogue initiated by gsmSSF with InitialDP Operation
    INITIATOR CONSUMER OF
                           scfActivationPackage {networkSpecificBoundSet}}
    RESPONDER CONSUMER OF
              {activityTestPackage|
              assistConnectionEstablishmentPackage {networkSpecificBoundSet} |
              bcsmEventHandlingPackage {networkSpecificBoundSet} |
              billingPackage {networkSpecificBoundSet}
              callHandlingPackage {networkSpecificBoundSet}
              callReportPackage {networkSpecificBoundSet}
cancelPackage {networkSpecificBoundSet} |
             chargingPackage {networkSpecificBoundSet} |
connectPackage {networkSpecificBoundSet} |
genericDisconnectResourcePackage {networkSpecificBoundSet} |
nonAssistedConnectionEstablishmentPackage {networkSpecificBoundSet} |
              signallingControlPackage {networkSpecificBoundSet} |
              specializedResourceControlPackage {networkSpecificBoundSet} |
              {\tt ssfCallProcessingPackage~\{networkSpecificBoundSet\}~|}
              timerPackage {networkSpecificBoundSet}
              trafficManagementPackage {networkSpecificBoundSet}
              id-inCs2SsfToScfGeneric
    ID
```

```
---- define the trafficManagementPackage ----
-- Operation Packages
scfActivationPackage {PARAMETERS-BOUND : bound} OPERATION-PACKAGE :: = {
    CONSUMER INVOKES
                        {initialDP {bound}}
            id-package-scfActivation}
gsmSRF-scfActivationOfAssistPackage {PARAMETERS-BOUND : bound} OPERATION-PACKAGE :: = {
                      {assistRequestInstructions {bound}}
    CONSUMER INVOKES
            id-package-gsmSRF-scfActivationOfAssist
assistConnectionEstablishmentPackage {PARAMETERS-BOUND : bound}
                                                                    OPERATION-PACKAGE :: = {
    CONSUMER INVOKES
                       {establishTemporaryConnection {bound}}
           id-package-assistConnectionEstablishment}
genericDisconnectResourcePackage {PARAMETERS-BOUND : bound}
                                                               OPERATION-PACKAGE :: = {
                        {disconnectForwardConnection |
    CONSUMER INVOKES
            disconnectForwardConnectionWithArgument {bound}}
            id-package-genericDisconnectResource}
nonAssistedConnectionEstablishmentPackage {PARAMÉTERS-BOUND : bound} OPERATION-PACKAGE :: = {
    CONSUMER INVOKES
                       {connectToResource {bound}}
            id-package-nonAssistedConnectionEstablishment}
connectPackage {PARAMETERS-BOUND : bound} OPERATION-PACKAGE :: = {
    CONSUMER INVOKES
                        {connect {bound}}
            id-package-connect}
callHandlingPackage {PARAMETERS-BOUND : bound} OPERATION-PACKAGE :: = {
    CONSUMER INVOKES {releaseCall {bound}}}
            id-package-callHandling}
id-package-bcsmEventHandling}
ssfCallProcessingPackage {PARAMETERS-BOUND : bound} OPERATION-PACKAGE :: = {
    CONSUMER INVOKES {collectInformation {bound} | continue}
            id-package-ssfCallProcessing}
timerPackage {PARAMETERS-BOUND : bound} OPERATION-PACKAGE :: = {
    CONSUMER INVOKES
                        {resetTimer {bound}}
            id-package-timer}
billingPackage {PARAMETERS-BOUND : bound} OPERATION-PACKAGE :: = {
    CONSUMER INVOKES
                        {furnishChargingInformation {bound}}
            id-package-billing}
chargingPackage {PARAMETERS-BOUND : bound} OPERATION-PACKAGE :: = {
                         {applyCharging {bound}} {applyChargingReport {bound}}
    CONSUMER INVOKES
    SUPPLIER INVOKES
            id-package-charging}
ID id-package-trafficManagement)
callReportPackage {PARAMETERS-BOUND : bound} OPERATION-PACKAGE :: = {
                         {callInformationRequest {bound}}
    CONSUMER INVOKES
    SUPPLIER INVOKES
                         {callInformationReport {bound}}
            id-package-callReport}
    ID
signallingControlPackage {PARAMETERS-BOUND : bound} OPERATION-PACKAGE :: = {
    CONSUMER INVOKES {sendChargingInformation {bound}}}
    CONSUMER INVOKES
            id-package-signallingControl}
activityTestPackage OPERATION-PACKAGE :: =
    CONSUMER INVOKES
                         {activityTest}
            id-package-activityTest}
        cancelPackage {PARAMETERS-BOUND : bound} OPERATION-PACKAGE :: = {
    CONSUMER INVOKES
                         {cancel {bound}}
    ID
            id-package-cancel}
SsfScfGenericReturnable OPERATION :: = {
            activityTest |
            applyCharging {networkSpecificBoundSet}
            applyChargingReport {networkSpecificBoundSet} |
            callGap {networkSpecificBoundSet} |
callInformationRequest {networkSpecificBoundSet} |
            cancel {networkSpecificBoundSet} |
connect {networkSpecificBoundSet}
            connectToResource {networkSpecificBoundSet} |
            continue |
            disconnectForwardConnection |
            establishTemporaryConnection {networkSpecificBoundSet} |
            furnishChargingInformation {networkSpecificBoundSet} |
            initialDP {networkSpecificBoundSet} |
            releaseCall {networkSpecificBoundSet}
            requestReportBCSMEvent {networkSpecificBoundSet} |
            resetTimer {networkSpecificBoundSet} |
            sendChargingInformation {networkSpecificBoundSet} |
            playAnnouncement {networkSpecificBoundSet} |
```

Add in the Detailed operation procedures

XX.YY CallGap procedure

XX.YY.1 General description

This operation is used to request the gsmSSF to reduce the rate at which specific service requests are sent to the gsmSCF. For CAMEL, this operation could be sent only on a dialogue that has been opened by the SSF by an InitialDP operation.

XX.YY.1.1 Parameters

- gapCriteria:

This parameter identifies the criteria for a call to be subject to call gapping.

- calledAddressValue:

This parameter indicates that call gapping shall be applied when the leading digits of the dialled number of a call attempt match those specified in "gapCriteria". The called address is the one received from the current call control.

- gapOnService:

This parameter indicates that call gapping shall be applied when the "servicekey" of a call attempt match those specified in "gapCriteria".

- calledAddressAndService:

This parameter indicates that call gapping shall be applied when the "serviceKey" and the leading digits of the dialled number of a call attempt match those specified in "gapCriteria". The called address is the one received from the current call control.

- callingAddressAndService:

This parameter indicates that call gapping shall be applied when the "serviceKey" and the leading digits of the calling party number of a call attempt match those specified in "gapCriteria". In the case of call forwarding the calling address to be gapped is the redirecting number which would be put in the Initial DP operation.

gapIndicators:

This parameter indicates the gapping characteristics.

- duration:

Duration specifies the total time interval during which call gapping for the specified gap criteria will be active.

A duration of 0 indicates that gapping is to be removed.

A duration of -2 indicates a network specific duration.

Other values indicate duration in seconds. A duration of -1 shall not be used.

gapInterval:

This parameter specifies the minimum time between calls being allowed through.

An interval of 0 indicates that calls meeting the gap criteria are not to be rejected.

An interval of -1 indicates that all calls meeting the gap criteria are to be rejected.

Other values indicate interval in milliseconds.

controlType:

This parameter indicates the reason for activating call gapping.

The "controlType" value "sCPOverloaded" indicates that an automatic congestion detection and control mechanism in the SCP has detected a congestion situation.

The "controlType" value "manuallyInitiated" indicates that the service and or network/service management centre has detected a congestion situation, or any other situation that requires manually initiated controls.

NOTE: The controlType 'manuallyInitiated' will have priority over 'sCPOverloaded' call gap. It should be noted that also non-IN controlled traffic control mechanism can apply to an exchange with the SSF functionality. The non-IN controlled traffic control may also have some influence to the IN call. Therefore it is recommended to take measures to co-ordinate several traffic control mechanisms. The non-IN controlled traffic control and co-ordination of several traffic control mechanisms are out of the scope of INAP.

gapTreatment:

This parameter indicates how calls that were stopped by the call gapping mechanism shall be treated.

- informationToSend: (This Information Element is inherited from Play Annoucement operation, only a subset is required for the Call Gap operation)

This parameter indicates an announcement, a tone or display information to be sent to the calling party. At the end of information sending, the call shall be released.

- inbandInfo:

This parameter specifies the inband information to be sent.

messageID:

This parameter indicates the message(s) to be sent, it can be one of the following:

- elementaryMessageID:

This parameter indicates a single announcement.

- duration:

This parameter indicates the maximum time duration in seconds that the message shall be played/repeated. ZERO indicates endless repetition.

- tone:

This parameter specifies a tone to be sent to the end-user.

- toneID:

This parameter indicates the tone to be sent.

- duration:

This parameter indicates the time duration in seconds of the tone to be sent. ZERO indicates infinite duration.

releaseCause:

If the call is to be released, this parameter indicates a specific cause value to be sent in the release message. See EN 300 356-1 [4]

gsmSCFAddress:

This parameter indicates the address of the gsmSCF which initiated the call gapping. If this parameter is not available the call gapping is not dedicated to a specific gsmSCFs.

XX.YY.2 Responding entity (gsmSSF)

XX.YY.3.1 Normal procedure

gsmSSF precondition:

- (1) Call gapping for gapCriteria is not active, or Call gapping for gapCriteria is active.
- (2) The gsmSSF is in any state except "Idle" and except "Wait_For_Request".

gsmSSF postcondition:

- (1) The gsm_SSME_FSM process is in the state "Active".
- (2) Call gapping for gapCriteria is activated, or Call gapping for gapCriteria is renewed, or Call gapping for gapCriteria is removed.
- (3) The gsmSSF remains in the same state.

If there is not already an existing gsm_SSME_FSM for the gap criteria and gsmSCFAddress provided, a new gsm_SSME_FSM is created. If no gsmSCFAddress is provided, this refers in general to the gsm_SSME_FSM without a gsmSCFAddress. This gsm_SSME_FSM enters the state "Active" and initializes call gapping for the specified IN calls. The parameters "gapIndicators", "controlType", "gapTreatment" and "gsmSCFAddress" for the indicated gap criteria will be set as provided by the "CallGap" operation.

In general, the manuallyInitiated call gapping prevails over automatically initiated ("sCPOverloaded"). More specifically, the following rules shall be applied in the SSF to manage the priority of different control Types associated with the same "gapCriteria":

- If a gsm-SSME-FSM already exists for the "gapCriteria" and the gsmSCFAddress provided, then:
 - 1) if the (new) "controlType" equals an existing "controlType", then the new parameters (i.e., "gapIndicators" and "gapTreatment") overwrites the existing parameter values.
 - 2) if the (new) "controlType" is different than the existing "controlType", then the new parameters (i.e., "controlType", "gapIndicators", and "gapTreatment") shall be appended to the appropriate gsm_SSME_FSM (in addition to the existing parameters). The gsm_SSME_FSM remains in the state "Active".

If the gsmSSF meets a TDP, it checks if call gapping was initiated for the same gsmSCF as the one currently assigned to this TDP or if call gapping exists with no provided gsmSCFAddress. If not, an "InitialDP" operation may be sent.

It checks if call gapping was initiated either for the "serviceKey" or for the "calledAddressValue" assigned to this TDP. If not, an "InitialDP" operation may be sent. In the case call gapping was initiated for "calledAddressAndService" or "callingAddressAndService" and the "serviceKey" matches, a check on the "calledAddressValue" and "callingAddressValue" for active call gapping shall be performed. If not, an "InitialDP" operation may be sent.

If a call to a controlled number matches only one "gapCriteria", then the corresponding control is applied. If both "manuallyInitiated" and "sCPOverload" controls are active, then only the manually initiated control shall be applied.

If a call to a controlled called number matches several active "gapCriteria", then only the "gapCriteria" associated with the longest called party number shall be used, and the corresponding control shall be applied. For example, the codes 1234 and 12345 are under control. Then the call with 123456 is subject to the control on 12345. Furthermore, if both "manuallyInitiated" and "sCPOverloaded" "controlTypes" are active for this "gapCriteria", then the "manuallyInitiated" control shall be applied.

If call gapping shall be applied and there is no gap interval active, an "InitialDP" operation may be sent including the "cGEncountered" parameter according to the specified controlType. A new gap interval shall be initiated as indicated by "gapInterval".

If a gap interval is active, no "InitialDP" operation is sent and the call is treated as defined by Default Call Handling and "gapTreatment".

The call gap process is stopped if the indicated duration equals ZERO.

If call gapping proceeds then the gsm_SSME_FSM remains in the state "Active". Otherwise, the gsm_SSME_FSM moves to state "idle ".

XX.YY.3.2 Error handling

Operation related error handling is not applicable, due to class 4 operation.

Modify the Detailed operation of InitialDP

11.29 InitialDP procedure

11.29.1 General description

This operation is sent by the gsmSSF after detection of a TDP-R in the BCSM, to request the gsmSCF for instructions to complete the call.

11.29.1.1 Parameters

...

- cGEncountered:

This parameter indicates the type of gapping the related call has been subjected to, if any

11.29.2 Invoking entity (gsmSSF)

11.29.2.1 Normal procedure

gsmSSF precondition:

(1) An event fulfilling the criteria for the DP being executed has been detected.

(2) Call gapping and SS7 overload are not in effect for the call.

 $gsmSSF\ postcondition:$

(1) A control relationship has been established if the DP was armed as a TDP-R. The FSM for CS moves to the State"Waiting for Instructions".

Following a trigger detection (due to the DP criteria assigned being met) related to an armed TDP in the BCSM caused by a call origination attempt, the gsmSSF checks if call gapping, or SS7 overload or service filtering are not in effect for the related call-segment.

If these conditions are met, then the "InitialDP" operation is invoked by the gsmSSF. The address of the gsmSCF the "InitialDP" operation has to be sent to is determined on the base of trigger related data. The gsmSSF provide as many parameters as available. In some cases, some parameters must be available (such as "callingPartyNumber" or "callingPartyCategory").

Otherwise, the call control is given back to the underlying network.

The gsmSSF application timer T_{SSF} is set when the gsmSSF sends"InitialDP" for requesting instructions from the gsmSCF. It is used to prevent excessive call suspension time.

Modify 12.1.2.1.1 gsmSSF-to-gsmSCF messages

SSME-FSM related messages

The following procedures shall be followed:

- The dialogue shall be maintained when the ActivityTest Return Result is sent.
- No dialogue shall be established when the ServiceFilteringResponse operation is sent. The operation is sent with a TC BEGIN request primitive and the dialogue is ended by means of a TC END request primitive with prearranged end.
- A dialogue shall no longer be maintained when the Return Result of the ActivateServiceFiltering operation is sent. The dialogue is ended by means of a TC END request primitive with basic end, the Return Result is transmitted with the same request.
- The dialogue is locally terminated by means of a TC END request primitive with prearranged end, upon reception of a TC BEGIN indication primitive with a CallGap operation.

Modify 12.1.2.1.2 gsmSCF-to-gsmSSF messages

SCME-FSM related messages

The operations sent from the SCME-FSM shall be issued according to the following procedures:

- The dialogue shall be maintained when the ActivityTest operation is sent.
- A dialogue shall not be established when a CallGap operation is sent without using a SCSM associated dialogue. The operation is sent using a TC BEGIN request primitive and the dialogue is terminated with a prearranged end.
- For sending one or more CallGap operations, the SCME FSM may shall use an existing SCSM FSM associated dialogue which was initiated by a gsmSSF-FSM (i.e. established for the transmission of the InitialDP operation). The dialogue shall be maintained and the CallGap operation(s) shall be sent with the first response of the SCSM FSM to the InitialDP operation.
- A dialogue shall be established when an ActivateServiceFiltering operation is sent. The operation shall be transmitted with a TC BEGIN request primitive.
- The dialogue is locally terminated upon reception of a ServiceFilteringResponse operation using a TC END request primitive with prearranged end.

3GPP/SMG Meeting # Sophia Antipolis, France, 21-25 Feb 2000

Document N2a000278 e.g. for 3GPP use the format TP-99xxx or for SMG, use the format P-99-xxx

CHANGE REQUEST Please see embedded help file at the bottom of this page for instructions on how to fill in this form correctly.								
		29.078	CR	018r3	}	Current Versi	ion: 3.2.0	
GSM (AA.BB) or 30	G (AA.BBB) specifica	tion number↑		↑ CR	number a	s allocated by MCC	support team	
For submission	meeting # here ↑	for infor		X	rm is availa	strate	egic use o	only)
Form: CR cover sheet, version 2 for 3GPP and SMG The latest version of this form is available from: ftp://ftp.3gpp.org/Information/CR-Form-v2.doc Proposed change affects: (at least one should be marked with an X) The latest version of this form is available from: ftp://ftp.3gpp.org/Information/CR-Form-v2.doc U)SIM ME UTRAN / Radio Core Network X								
Source:	CN WG2					Date:	22 Feb 2000	0
Subject:	GPRS TCAI	^o dialogues						
Work item:	CAMEL pha	se 3						
(only one category Eshall be marked	Correspond Addition of t	nodification of fea		rlier releas	e X	Release:	Phase 2 Release 96 Release 97 Release 98 Release 99 Release 00	X
Reason for change:	To reduce the point of time	ne number of TCA	AP dialo	gues that S	SGSN a	and SCP has t	to maintain at o	each
<u>Clauses affected:</u> 5.1, 5.3, 5.6, 8.1 and 8.2								
Other specs affected:		cifications	-	ightarrow List of C ightarrow List of C ightarrow List of C ightarrow List of C	CRs: CRs: CRs:			
Other comments:								

**** FIRST MODIFIED SECTION ****

5.1 Data types

```
\texttt{CAMEL-FCIGPRSBillingChargingCharacteristics} \  \  \{ \texttt{PARAMETERS-BOUND} : \texttt{bound} \} ::= \underbrace{\texttt{CHOICE} \texttt{SEQUENCE}}_{} \{ \texttt{CHOICE} \} := \underbrace{\texttt{CHOICE} \texttt{CHOICE}}_{} \{ \texttt{CHOICE} \} := \underbrace{\texttt{CHOICE} \texttt{CHOICE}}_{} \{ \texttt{CHOICE} \} := \underbrace{\texttt{CHOICE}}_{} \{ \texttt{CHOICE} \} := \underbrace{\texttt{CHOICE}}_{} \{ \texttt{CHOICE} \} := \underbrace{\texttt{CHOICE}}_{} \{ \texttt{CHOICE} \} := \underbrace
                          GPRS-ReferenceNumber
                                                                                                                                                                                                                                                                                                    [0] GPRS-ReferenceNumber,
                           fCIBCCCAMELsequence1
                                                                                                                                                                                                                                                [01] SEQUENCE
                                                     freeFormatData
                                                                                                                                                                                                                                                                         [0] OCTET STRING (SIZE
 (bound.&minFCIBillingChargingDataLength..
                                                    bound.&maxFCIBillingChargingDataLength)),
                                                    appendFreeFormatData
                                                                                                                                                                                                                                              [12] AppendFreeFormatData DEFAULT override,
                                                                                                                                                                                                                                               [\frac{2}{3}] PDPID OPTIONAL
                                                    pDPID
                           }
CAMEL-SCIBillingChargingCharacteristics ::= CHOICESEQUENCE {
                                                                                                                                                                                                                                                                                                                                                         [0] GPRS-ReferenceNumber,
                         GPRS-ReferenceNumber
                                                                                                                                                                                                                                                                                                    [01] AOCBeforeAnswer,
                          aOCBeforeAnswer
                           aOCAfterAnswer
                                                                                                                                                                                                                                                                                                   [\frac{1}{2}] AOCSubsequent
```

```
GPRS-ReferenceNumber ::= SEQUENCE {
    gPRS-Reference [0] Integer4,
    gprsSSF-Address [1] ISDN-AddressString
}

-- Indicates the software instance that takes care of the FSM in the SCP.
-- This Ie is used to identify the relationship between SGSN and the SCP.
```

**** NEXT MODIFIED SECTION ****

5.2 Error types

-- TYPE DEFINITION FOR CAP ERRORS FOLLOWS

```
CAP-errortypes {ccitt(0) identified-organization(4) etsi(0) 3gpp(?) umts-network(1) modules(3) CAP-
errortypes (1) version3(0)}
-- This module contains the type definitions for the IN CS2 errors.
-- Where a parameter of type CHOICE is tagged with a specific tag value, the tag is automatically
-- replaced with an EXPLICIT tag of the same value.
DEFINITIONS IMPLICIT TAGS ::=
BEGIN
IMPORTS
ros-InformationObjects, datatypes, errorcodes FROM CAP-object-identifiers
        {ccitt(0) identified-organization(4) etsi(0) 3gpp(?) umts-network(1) module(0) CAP-object-
identifiers(17) version3(0)}
   ERROR
FROM Remote-Operations-Information-Objects ros-InformationObjects
   InvokeID,
   UnavailableNetworkResource
FROM CAP-datatypes datatypes
   errcode-canceled,
   errcode-cancelFailed,
    errcode-eTCFailed,
    errcode-improperCallerResponse,
    errcode-missingCustomerRecord,
    errcode-missingParameter,
    errcode-parameterOutOfRange,
    errcode-requestedInfoError,
    errcode-systemFailure,
   errcode-taskRefused,
    errcode-unavailableResource,
   errcode-unexpectedComponentSequence,
    errcode-unexpectedDataValue,
   errcode-unexpectedParameter,
    errcode-unknownLegID,
   errcode-unknownPDPId,
    errcode-unknownGPRSReference,
   errcode-overlappingDialogue
FROM CAP-errorcodes errorcodes;
```

```
canceled ERROR
          errcode-canceled
   CODE
-- The operation has been canceled.
cancelFailed ERROR
   PARAMETER SEQUENCE {
                               [0] ENUMERATED {
       problem
           unknownOperation
                                    (0),
            t.ooLat.e
                                    (1)
            operationNotCancellable (2)
                               [1] InvokeID.
       operation
    CODE
            errcode-cancelFailed
-- The operation failed to be canceled.
                           ::= {
eTCFailed ERROR
   CODE errcode-eTCFailed
-- The establish temporary connection failed.
improperCallerResponse ERROR ::= {
   CODE
          errcode-improperCallerResponse
-- The caller response was not as expected.
missingCustomerRecord ERROR ::= {
   CODE
          errcode-missingCustomerRecord
-- The Service Logic Program could not be found in the gsmSCF.
missingParameter ERROR
                           ::= {
         errcode-missingParameter
   CODE
-- An expected optional parameter was not received.
                          ::= {
parameterOutOfRange ERROR
   CODE
          errcode-parameterOutOfRange
-- The parameter was not as expected (e.g. missing or out of range).
requestedInfoError ERROR
   PARAMETER ENUMERATED {
                                      (1),
           unknownRequestedInfo
           requestedInfoNotAvailable
                                        (2)
            -- other values FOR FURTHER STUDY
   CODE
           errcode-requestedInfoError
-- The requested information cannot be found.
systemFailure ERROR
   PARAMETER UnavailableNetworkResource
         errcode-systemFailure
    CODE
-- The operation could not be completed due to a system failure at the serving physical entity.
taskRefused ERROR
   PARAMETER ENUMERATED {
           generic
                                        (0),
           unobtainable
                                        (1),
            congestion
            --other values FOR FURTHER STUDY
   CODE
           errcode-taskRefused
-- An entity normally capable of the task requested cannot or chooses not to perform the task at
-- this time. This includes error situations like congestion and unobtainable address as used in
-- e.g. the connect operation.)
unavailableResource ERROR
           errcode-unavailableResource
   CODE
-- A requested resource is not available at the serving entity.
unexpectedComponentSequence ERROR ::= {
   CODE
           errcode-unexpectedComponentSequence
-- An incorrect sequence of Components was received (e.g. "DisconnectForwardConnection"
-- followed by "PlayAnnouncement").
unexpectedDataValue ERROR ::= {
```

```
CODE
         errcode-unexpectedDataValue
-- The data value was not as expected (e.g. routing number expected but billing number received)
unexpectedParameter ERROR ::= {
   CODE errcode-unexpectedParameter
-- A parameter received was not expected.
unknownLegID ERROR
                      ::= {
   CODE
          errcode-unknownLegID
-- Leg not known to the gsmSSF.
unknownPDPID ERROR
                      ::= {
   CODE errcode-unknownPDPID
-- PDPID not known by the receiving entity.
unknownGPRSReference ERROR
           errcode-unknownGPRSREference
   CODE
-- GPRS Reference not known by the receiving entity.
overlappingDialogue ERROR
          errcode-overlappingDialogue
-- For the same relationship already exists a dialogue.
END
```

5.4 Error codes

```
CAP-errorcodes {ccitt(0) identified-organization(4) etsi(0) 3gpp(?) umts-network(1) modules(0) CAP-
errorcodes (3) version3(0)}
DEFINITIONS ::=
BEGIN
IMPORTS
ros-InformationObjects FROM CAP-object-identifiers
        {ccitt(0) identified-organization(4) etsi(0) 3gpp(?) umts-network(1) modules(0) CAP-object-
identifiers(17) version3(0)}
    Code
FROM Remote-Operations-Information-Objects ros-InformationObjects
    errcode-canceled
                                                 Code ::= local: 0
    errcode-cancelFailed
                                                 Code ::= local: 1
                                                 Code ::= local: 3
    errcode-eTCFailed
                                                 Code ::= local: 4
    errcode-improperCallerResponse
                                                 Code ::= local: 6
    errcode-missingCustomerRecord
    {\tt errcode-missingParameter}
                                                 Code ::= local: 7
                                                 Code ::= local: 8
    errcode-parameterOutOfRange
    errcode-requestedInfoError
                                                 Code ::= local: 10
                                                 Code ::= local: 11
    errcode-systemFailure
    errcode-taskRefused
                                                 Code ::= local: 12
    errcode-unavailableResource
                                                 Code ::= local: 13
    \verb|errcode-unexpectedComponentSequence|\\
                                                 Code ::= local: 14
    errcode-unexpectedDataValue
                                                 Code ::= local: 15
    errcode-unexpectedParameter
                                                 Code ::= local: 16
    errcode-unknownLegID
                                                 Code ::= local: 17
    errcode-unknownPDPId
                                                 Code ::= local: 18
    errcode-unknownGPRSReference
                                                 Code ::= local: 19
                                                 Code ::= local: 20
    errcode-overlappingDialogue
```

END

5.6 Object IDentifiers (IDs)

```
-- gsmSSF/gsmSCF AC
 id-ac-CAP-gsmSSF-scfGenericAC
                                                             OBJECT IDENTIFIER ::= {id-acE 4}
 id-ac-CAP-gsmSSF-scfAssistHandoffAC
                                                       OBJECT IDENTIFIER ::= {id-acE 6}
 id-ac-CAP-gsmSCF-ssfGenericAC
                                                             OBJECT IDENTIFIER ::= {id-acE 8}
  - gsmSRF/gsmSCF AC
 id-ac-gsmSRF-gsmSCF
                                                             OBJECT IDENTIFIER ::= {id-ac 14}
 -- gprsSSF/gsmSCF AC
                                                       OBJECT IDENTIFIER ::= {id-acE 50}
OBJECT IDENTIFIER ::= {id-acE 51}
 id-ac-CAP-gprsSSF-gsmSCF-AC
 id-ac-CAP-gsmSCF-gprsSSF-AC
 -- gsmSSF/gsmSCF Contracts
                                                       OBJECT IDENTIFIER ::= {id-contractE 3}
OBJECT IDENTIFIER ::= {id-contractE 5}
 id-CAPSsfToScfGeneric
 id-CAPAssistHandoffssfToScf
 id-CAPScfToSsfGeneric
                                                       OBJECT IDENTIFIER ::= {id-contractE 6}
 -- gsmSRF/gsmSCF Contracts
                                                                 OBJECT IDENTIFIER ::= {id-contract 13}
 id-contract-gsmSRF-gsmSCF
    gprsSSF/gsmSCF Contracts
                                                             OBJECT IDENTIFIER ::= {id-contract 14}
OBJECT IDENTIFIER ::= {id-contract 15}
 id-cap3GprsSsfTogsmScf
 id-cap3GgsmSCFTogprsSSF
 -- gsmSSF/gsmSCF Operation Packages
 id-package-scfActivation
                                                        OBJECT IDENTIFIER ::= {id-package 11}
                                                       OBJECT IDENTIFIER := {id-package 15}
OBJECT IDENTIFIER := {id-package 16}
OBJECT IDENTIFIER := {id-package 17}
 id-package-gsmSRF-scfActivationOfAssist
 id-package-assistConnectionEstablishment
 id-package-genericDisconnectResource
 \verb|id-package-nonAssistedConnectionEstablishment|\\
                                                       OBJECT IDENTIFIER ::= {id-package 18}
                                                       OBJECT IDENTIFIER ::= {id-package 19}
 id-package-connect
                                                       OBJECT IDENTIFIER ::= {id-package 19}
OBJECT IDENTIFIER ::= {id-package 20}
OBJECT IDENTIFIER ::= {id-package 24}
OBJECT IDENTIFIER ::= {id-package 24}
 id-package-callHandling
 id-package-bcsmEventHandling
 id-package-ssfCallProcessing
 id-package-timer
                                                       OBJECT IDENTIFIER ::= {id-package 27}
OBJECT IDENTIFIER ::= {id-package 28}
 id-package-billing
 id-package-charging
                                                                                    {id-package 32}
 id-package-callReport
                                                       OBJECT IDENTIFIER ::=
                                                       OBJECT IDENTIFIER ::= {id-package 33}
 id-package-signallingControl
                                                       OBJECT IDENTIFIER ::= {id-package 34}
OBJECT IDENTIFIER ::= {id-packageE 36}
 id-package-activityTest
 id-package-cancel
   - gsmSRF/gsmSCF Operation Packages
                                                       OBJECT IDENTIFIER ::= {id-package 42}
OBJECT IDENTIFIER ::= {id-package 43}
 id-package-specializedResourceControl
 id-package-gsmSRF-scfCancel
 -- gprsSSF/gsmSCF Operation Packages
                                                       OBJECT IDENTIFIER ::= {id-package 50}
                                                       OBJECT IDENTIFIER ::= {id-package 51}
OBJECT IDENTIFIER ::= {id-package 52}
 \verb|id-package-gprsSCFActivationPackage|\\
 id-package-gprsConnectPackage
 id-package-gprsReleasePackage
                                                        OBJECT IDENTIFIER ::= {id-package 53}
 id-package-gprsEventHandlingPackage
                                                        OBJECT IDENTIFIER ::=
                                                                                    {id-package 54
 id-package-gprsSCFTimerPackage
                                                        OBJECT IDENTIFIER ::=
                                                                                   {id-package 55
 id-package-gprsSCFBillingPackage
                                                        OBJECT IDENTIFIER ::=
                                                                                    id-package 56
 id-package-gprsSCFChargingPackage
                                                        OBJECT IDENTIFIER ::=
                                                                                   {id-package 57}
                                                       OBJECT IDENTIFIER ::= {id-package 58}
OBJECT IDENTIFIER ::= {id-package 59}
OBJECT IDENTIFIER ::= {id-package 60}
 id-package-gprsSCFActivityTestPackage
 id-package-gprsSCFCancelPackage
id-package-gprsSCFChargeAdvicePackage
 -- gsmSSF/gsmSCF Abstract Syntaxes
                                                            OBJECT IDENTIFIER ::= {id-ase 4}
OBJECT IDENTIFIER ::= {id-ase 6}
OBJECT IDENTIFIER ::= {id-ase 7}
 id-as-gsmSSF-scfGenericAS
 id-as-assistHandoff-gsmSSF-scfAS
 id-as-gsmSCF-ssfGenericAS
  - gsmSRF/gsmSCF Abstract Syntaxes
                                                            OBJECT IDENTIFIER ::= {id-as 14}
OBJECT IDENTIFIER ::= {id-as 15}
 id-as-basic-qsmSRF-qsmSCF
 id-as-basic-gsmSCF-gsmSRF
 -- gprsSSF/gsmSCF Abstract Syntaxes
                                                       OBJECT IDENTIFIER ::= {id-as 50}
 id-as-gprsSSF-gsmSCF-AS
 id-as-gsmSCF-gprsSSF-AS
                                                       OBJECT IDENTIFIER ::= {id-as 51}
```

8 GPRS Control

8.1 gsmSCF/gprsSSF operations and arguments

```
CAP-gprsSSF-gsmSCF-ops-args {ccitt(0) identified-organization(4) etsi(0) 3gpp(?) umts-network(1)
modules(3) CAP-GPRS-ops-args (5) version3(1)}
DEFINITIONS IMPLICIT TAGS::=
BEGIN
IMPORTS
    errortypes, datatypes, operationcodes, classes, ros-InformationObjects
FROM CAP-object-identifiers
    {ccitt(0) identified-organization(4) etsi(0) 3qpp(?) umts-network(1) modules(0) CAP-object-
identifiers(17) version3(0)}
    OPERATION
FROM Remote-Operations-Information-Objects ros-InformationObjects
tc-Messages, classes FROM CAP-object-identifiers
        {ccitt(0) identified-organization(4) etsi(0) 3gpp(?) umts-network(1) module(0) CAP-object-
identifiers(17) version3(0)}
    InvokeIdType
FROM TCAPMessages tc-Messages
    IMSI
    MSISDN
 FROM \ MAP-CommonDataTypes \ \left\{ccitt(0) \ identified-organization(4) \ etsi(0) \ mobileDomain(0) \right. \\
gsm-Network(1) modules(3) map-CommonDataTypes(18) version6(6)}
        PARAMETERS-BOUND
FROM CAP-classes classes
    opcode-activityTestGPRS,
    opcode-applyChargingGPRS,
    opcode-applyChargingReportGPRS,
    opcode-cancelGPRS,
    opcode-connectGPRS
    opcode-continueGPRS,
    opcode-furnishChargingInformationGPRS,
    opcode-initialDPGPRS,
    opcode-releaseGPRS,
    opcode-eventreportGPRS,
    opcode-requestReportGPRSEvent,
    opcode-resetTimerGPRS,
    opcode-sendChargingInformationGPRS
FROM CAP-operationcodes operationcodes
    AccessPointName,
    GPRSCause.
    ChargingCharacteristics,
    ChargingResult,
    GPRSChargingID,
    {\tt GPRSEventSpecificInformation,}
    GPRSEventType,
    GPRSBillingChargingCharacteristics,
    MiscGPRSInfo,
    PDPId,
    PDPType
    QualityOfService,
    RAIdentity,
    ServiceKey
    SGSNCapabilities,
    TimeAndTimeZone,
    TimerID,
    TimerValue,
FROM CAP-datatypes datatypes
    cancelFailed,
    missingCustomerRecord,
    missingParameter,
    parameterOutOfRange,
```

```
systemFailure,
    taskRefused,
    unexpectedComonentSequence,
    unexpectedDataValue,
    unexpectedParameter,
    unknownPDPId,
    unknownGPRSReference,
    overlappingDialogue
FROM CAP-errortypes errortypes
activityTestGPRS OPERATION ::= {
    ARGUMENT
       ActivityTestGPRSArg {bound}
    RETURN RESULT TRUE
    CODE
             opcode-activityTest
-- Direction: gsmSCF \rightarrow gprsSSF, Timer: T_{atg}
-- This operation is used to check for the continued existence of a relationship between the gsmSCF
-- and gprsSSF. If the relationship is still in existence, then the gprsSSF will respond. If no
-- reply is received, then the gsmSCF will assume that the gsmSSF has failed in some way and will
-- take the appropriate action.
ActivityTestGPRSArg
                                     ::= SEQUENCE {
   gPRS-ReferenceNumber
                                    [0] GPRS-ReferenceNumber
ApplyChargingGPRS
                                         ::= OPERATION
    ARGUMENT
        ApplyChargingGPRSArg
    RETURN RESULT
                     TRUE
    ERRORS {
         MissingParameter |
         UnexpectedComponentSequence |
         UnexpectedParameter
         UnexpectedDataValue
         {\tt ParameterOutOfRange}
         SystemFailure |
         TaskRefused |
         UnknownPDPID
         UnknownGPRSReference
         OverlappingDialogue
-- Direction gsmSSF -> gprsSCF, Timer T_{\rm acg} -- This operation is used for interacting from the gsmSCF with the gprsSSF CSE-controlled
    session or PDP context charging mechanism.
ApplyChargingGPRSArg
                                         ::= SEQUENCE {
                                             [0] GPRS-ReferenceNumber,
[01] ChargingCharacteristics,
[12] INTEGER (1..86400)
         gPRS-ReferenceNumber
         chargingCharacteristics
                                                                                                    OPTIONAL,
         tariffSwitchInterval
         pDPID
                                              [<del>2</del>3]
                                                      PDPId
                                                                                  OPTIONAL
-- tariffSwitchInterval is measured in 1 second units.
ApplyChargingReportGPRS
                                         ::= OPERATION
    ARGUMENT
         ApplyChargingReportGPRSArg
    RETURN RESULT TRUE
    ERRORS {
         MissingParameter |
         UnexpectedComponentSequence |
         UnexpectedParameter
         UnexpectedDataValue
         ParameterOutOfRange
         SystemFailure |
         TaskRefused |
         UnknownPDPID
         UnknownGPRSReference
-- Direction gprsSSF -> gsmSSF, Timer T_{agcr} -- The ApplyChargingReportGPRS operation provides the feedback from the gprsSCF to the gsmSCF
-- CSE-controlled session charging mechanism.
ApplyChargingReportGPRSArg
                                         ::= SEQUENCE {
                                         [0] GPRS-ReferenceNumber, [0] ChargingResult,
       gPRS-ReferenceNumber
         chargingResult
```

```
qualityOfService
                                            [<del>1</del>2] QualityOfService
                                                                           OPTIONAL,
         active
                                            [<del>2</del>3] BOOLEAN
                                                                               DEFAULT TRUE,
         pDPID
                                            [\frac{34}{}]
                                                     PDPId
                                                              OPTIONAL
-- For the encoding of qualityOfService refer to 3G TS 24.008
CancelGPRS
                                        ::= OPERATION
    ARGUMENT
        CancelGPRSArg
    RETURN RESULT
    ERRORS {
         CancelFailed |
         MissingParameter |
         TaskRefused
         UnknownPDPID
         UnknownGPRSReference |
         OverlappingDialogue
    Direction: gsmSCF \rightarrow gprsSSF, Timer: T_{Cag} This generic operation cancels the correlated previous operation or all previous requests,
   i.e. all EDPs and reports can be cancelled by the gsmSCF.
                                            ::= \frac{\text{CHOICE}}{\text{SEQUENCE}} 
CancelGPRSArg
                                        [0] GPRS-ReferenceNumber,
[0] NULL, <CR editor's note: will be removed by Rogier>
    gPRS-ReferenceNumber
    allRequests
    pDPID
                                            [1] PDPId OPTIONAL,
connectGPRS {PARAMETERS-BOUND: bound} OPERATION:: = {
               ConnectGPRSArg {bound}
    ARGUMENT `
    RETURN RESULT
                     FALSE
    ERRORS {missingParameter |
             parameterOutOfRange |
             unknownPDPId |
             systemFailure
             taskRefused
             unexpectedComponentSequence |
             unexpectedDataValue |
             unexpectedParameter}
    CODE
             opcode-connect
-- Direction: gsmSCF -> gprsSSF, Timer: Tcon
-- This operation is used to modify the Access Point Name used when establishing a PDP Context.
ConnectGPRSArg {PARAMETERS-BOUND: bound}:: = SEQUENCE {
    accessPointName
                                        [0] AccessPointName {bound},
                                        [1] PDPId
                                                                              OPTIONAL,
    pdpID
    } ...
ContinueGPRS
                                        ::= OPERATION
    ARGUMENT
         ContinueGPRSArg
    RETURN RESULT FALSE
    ERRORS {
         MissingParameter |
         UknownPDPID |
         UnexpectedDataValue
-- Direction: gsmSCF -> gprsSSF, Timer: T_{\rm CUe} -- This operation is used to request the gprsSSF to proceed with processing at the DP at
    which it previously suspended processing to await gsmSCF instructions (i.e., proceed to
    the next point in processing in the Attach/Detach FSM or PDP Context FSM) without
    substituting new data from the gsmSCF.
ContinueGPRSArg
                                        ::= SEQUENCE {
        pDPID [0] PDPId
EntityReleasedGPRS
                                        ::= OPERATION
    ARGUMENT
         EntityReleasedGPRSArg
    RETURN RESULT TRUE
    ERRORS {
        CancelFailed |
         MissingParameter |
         TaskRefused |
         UnknownPDPID
         UnknownGPRSReference
```

```
}
-- Direction: gprsSSF -> gsmSCF, Timer: T_{erg} -- This operation is used to notify the gsmSCF that a PDP context has been terminated abnormally
in --
        the SGSN.
EntityReleasedGPRSArg
                                        ::= SEOUENCE {
                                             [0] GPRS-ReferenceNumber,
        gPRS-ReferenceNumber
         gPRSCause
                                             [01] GPRSCause,
        pDPID
                                             [\frac{1}{2}]
                                                     PDPId
furnishChargingInformationGPRS {PARAMETERS-BOUND : bound} OPERATION ::= {
                      FurnishChargingInformationGPRSArg {bound}
    RETURN RESULT
                      TRUEFALSE
                  {missingParameter |
                  taskRefused
                  unexpectedComponentSequence |
                  unexpectedDataValue
                  unexpectedParameter
                  unknownGPRSReference
                  overlappingDialogue
    CODE
                  opcode-furnishChargingInformationGPRS
-- Direction: gsmSCF \rightarrow gprsSSF, Timer: Tfcig
-- This operation is used to request the gprsSSF to generate, register a logical record or to
-- include some information in the default logical GPRS record.
-- The registered logical record is intended for off line charging of the GPRS session.
FurnishChargingInformationArg {PARAMETERS-BOUND : bound} ::=
FCIGPRSBillingChargingCharacteristics{bound}
InitialDPGPRS
                                    ::= OPERATION
    ARGUMENT
        InitialDPGPRSArg
    ERRORS {
        MissingCustomerRecord |
        MissingParameter |
         ParameterOutOfRange
         SystemFailure |
         TaskRefused |
        UnexpectedComponentSequence |
        UnexpectedDataValue
        UnexpectedParameter
    Direction gprsSSF -> gsmSCF, Timer T_{dpg} This operation is used by the gprsSSF when a trigger is detected at a DP in the GPRS state
    machines to request instructions from the gsmSCF
InitialGPRSEventArg
                                        ::= SEQUENCE {
        gPRS-ReferenceNumber
                                             [0] GPRS-ReferenceNumber,
                                             [01] ServiceKey,
        serviceKev
        gPRSEventType
                                             [\frac{1}{2}] GPRSEventType,
        mSISDN
                                             [\frac{2}{3}] MSISDN,
         iMSI
                                             [\frac{2}{4}] IMSI,
                                             [35] TimeAndTimeZone, [46] GPRSMSClass
         timeAndTimeZone
         gPRSMSClass
                                                                       OPTIONAL,
                                             [<del>5</del>7] PDPType
        pDPType
                                                                            OPTIONAL,
         qualityOfService
                                             [\frac{1}{8}] QualityOfService
                                                                            OPTIONAL,
                                             [7\overline{9}] AccessPointName
                                                                            OPTIONAL,
         accessPointName
        routeingAreaIdentity
                                             [8\overline{10}] RAIdentity
                                                                            OPTIONAL.
                                             [911] GPRSChargingId
        chargingID
                                                                                OPTIONAL,
        sGSNCapabilities
                                             [<del>10</del>12]SGSNCapabilities
                                                                                     OPTIONAL
        }
ReleaseGPRS
                                        ::= OPERATION
    ARGUMENT
        ReleaseGPRSArg
    RETURN RESULT TRUE
    ERRORS {
        CancelFailed |
        MissingParameter |
         TaskRefused
         UnknownPDPID
         UnknownGPRSReference
        OverlappingDialogue
         }
-- Direction: gsmSCF -> gprsSSF, Timer: Trg
```

-- This operation is used to tear down an existing GPRS session or PDP Context at any phase. ReleaseGPRSArg ::= SEQUENCE { [0] GPRS-ReferenceNumber, gPRS-ReferenceNumber [01] GPRSCause, gprsCause pDPID PDPId OPTIONAL **EventReportGPRS** ::= OPERATION ARGUMENT EventReportGPRSArg RETURN RESULT TRUE ERRORS UnknownGPRSReference -- Direction gprsSSF -> gsmSCF, Timer T_{rge} -- This operation is used to notify the gsmSCF of a GPRS session or PDP context related -- events (e.g. attach, PDP context activation) previously requested by the gsmSCF in a -- RequestGPRSReportDataEvent operation. EventReportGPRSArg ::= SEQUENCE { [0] GPRS-ReferenceNumber, [01] GPRSEventType, gPRS-ReferenceNumber qPRSEventTvpe [12] MiscGPRSInfo DEFAULT {messageType request}, miscGPRSInfo [23] GPRSEventSpecificInformation gPRSEventSpecificInformation pDPID $[\frac{34}{4}]$ PDPId OPTIONAL RequestReportGRSEvent ::= OPERATION ARGUMENT RequestReportGPRSEvent RETURN RESULT TRUE ERRORS { MissingParameter | ParameterOutOfRange | SystemFailure | TaskRefused UnexpectedComponentSequence | UnexpectedDataValue UnexpectedParameter UnknownPDPID | UnknownGPRSReference | OverlappingDialogue } -- Direction: gsmSCF -> gprsSSF, Timer: T_{rrqe} -- This operation is used to request the gprsSSF to monitor for an event (e.g., GPRS events -- such as -- attach or PDP context activiation), then send a notification back to the -- gsmSCF when the event is detected. ::= SEOUENCE RequestReportGPRSEventArg gPRS-ReferenceNumber [0] GPRS-ReferenceNumber, [01] SEQUENCE SIZE (1..numOfGPRSEvents) OF GPRSEvent, gPRSEvent dIqdq $[\frac{1}{2}]$ OPTIONAL PDPId -- Indicates the GPRS related events for notification. ResetTimerGPRS ::= OPERATION ARGUMENT ResetTimerGPRSArg ERRORS { MissingParameter | ParameterOutOfRange | TaskRefused | UnexpectedComponentSequence | UnexpectedDataValue UnexpectedParameter UnknownPDPID -- Direction: gsmSCF -> gprsSSF, Timer: T_{rtg}

This operation is used to request the gprsSSF to refresh an application timer in the gprsSSF.

```
ResetTimerGPRSArg ::= SEQUENCE {
```

```
timerID
                                     [0] TimerID
                                                                  DEFAULT tssf,
        timervalue
                                     [\frac{1}{2}] TimerValue,
        pDPID
                                     [<del>2</del>3]
                                             PDPId OPTIONAL
sendChargingInformationGPRS {PARAMETERS-BOUND: bound} OPERATION:: = {
               SendChargingInformationGPRSArg { bound}
    RETURN RESULT
                   TRUEFALSE
    ERRORS {missingParameter |
            unexpectedComponentSequence
            unexpectedParameter
            parameterOutOfRange
            systemFailure |
            taskRefused |
            unexpectedDataValue |
            unknownPDPId |
            UnknownGPRSReference |
            OverlappingDialogue
    CODE
            opcode-sendChargingInformationGPRS
-- Direction: gsmSCF -> gprsSSF, Timer: T<sub>scig</sub>
-- This operation is used to instruct the gprsSSF on the charging information which the
-- gprsSSF shall send to the Mobile Station by means of GSM access signalling.
SendChargingInformationGPRSArg {PARAMETERS-BOUND: bound}:: = SEQUENCE {
    sCIGPRSBillingChargingCharacteristics [0] SCIGPRSBillingChargingCharacteristics { bound},
```

8.2 gsmSCF/gprsSSF contracts, packages and ACs

8.2.1.1 gprsSSF/gsmSCF ASN.1 module

```
CAP-gprsSSF-gsmSCF-pkgs-contracts-acs {ccitt(0) identified-organization(4) etsi(0) 3gpp(?) umts-
network(1) modules(0) CAP-gprsSSF-gsmSCF-pkgs-contracts-acs (6) version3(0)}
DEFINITIONS ::=
BEGIN
-- This module describes the operation-packages, contracts and application-contexts used
-- over the gprsSSF-gsmSCF interface.
IMPORTS
    PARAMETERS-BOUND,
    networkSpecificBoundSet
FROM CAP-classes classes
    ROS-OBJECT-CLASS, CONTRACT, OPERATION-PACKAGE, OPERATION
FROM Remote-Operations-Information-Objects ros-InformationObjects
    TCMessage {}
FROM TCAPMessages tc-Messages
    APPLICATION-CONTEXT, dialogue-abstract-syntax
FROM TC-Notation-Extensions tc-NotationExtensions
        ActivityTestGPRS {}
        applyChargingGPRS {}
        applyChargingReportGPRS {},
        cancelGPRS {}
        connectGPRS {}
        continueGPRS {}
        initialDPGPRS {},
        releaseGPRS {},
        eventReportGPRS {},
        requestReportGRRSEvent {},
        resetTimerGPRS {},
        sendChargingInformationGPRS {}
FROM CAP-gsmSSF-gsmSCF-ops-args
FROM CAP-object-identifiers {ccitt(0) identified-organization(4) etsi(0) 3gpp(?) umts-network(1)
modules(0) CAP-object-identifiers (17) version3(0)}
-- Application Contexts
cap3-gprssf-scfAC APPLICATION-CONTEXT ::= {
    CONTRACT
                                 cap3GprsSsfToScf
    DIALOGUE MODE
                                 structured
    ABSTRACT SYNTAXES
                                 {dialogue-abstract-syntax |
                                 gprsSSF-scfAbstractSyntax}
    APPLICATION CONTEXT NAME
                                 id-ac-cap3-gprsSSF-scfAC}
cap3-gsmscf-gprsssfAC APPLICATION-CONTEXT ::= {
    CONTRACT
                                 cap3GsmScfToGprsSsf
    DIALOGUE MODE
                                 structured
    ABSTRACT SYNTAXES
                                 {dialogue-abstract-syntax |
                                 gsmSCF-gprsSSFAbstractSyntax]
    APPLICATION CONTEXT NAME
                                 id-ac-CAP-gsmSCF-gprsSSF-AC
-- Contracts
cap3GprsSsfToScf CONTRACT ::= {
-- dialogue initiated by gprsSSF with InitialDPGPRS, ApplyChargingReportGPRS,
   EntityReleaseGPRS and EventReportGPRS Operations
    INITIATOR CONSUMER OF
            gprSscfActivationPackage {networkSpecificBoundSet}}
    RESPONDER CONSUMER OF
            gprsConnectPackage {networkSpecificBoundSet}
gprsReleasePackage {networkSpecificBoundSet}
            gprsEventHandlingPackage {networkSpecificBoundSet} |
            gprsTimerPackage {networkSpecificBoundSet} |
```

```
gprsBillingPackage {networkSpecificBoundSet} |
              gprsChargingPackage {networkSpecificBoundSet}
              gprsActivityTestPackage {networkSpecificBoundSet} |
              gprsCancelPackage {networkSpecificBoundSet}
              gprsChargeAdvicePackage {networkSpecificBoundSet}
              id-cap3GprsSsfToScf
     ID
cap3GsmScfToGprsSsf CONTRACT ::=
 - dialogue initiated by gsmSCF with ApplyCharginGPRS, ActivityTestGPRS, - CancelGPRS, FurnishChargingInformationGPRS, ReleaseGPRS,
 - RequestReportGPRSEvent ResetTimerGPRS and SendChargingInformationGPRS Operations
    INITIATOR CONSUMER OF
              gprsReleasePackage {networkSpecificBoundSet} |
              gprsEventHandlingPackage {networkSpecificBoundSet}
              gprsTimerPackage {networkSpecificBoundSet}
              gprsBillingPackage {networkSpecificBoundSet}
              gprsChargingPackage {networkSpecificBoundSet}
              gprsActivityTestPackage {networkSpecificBoundSet}
              gprsCancelPackage {networkSpecificBoundSet}
              gprsChargeAdvicePackage {networkSpecificBoundSet}
     RESPONDER CONSUMER OF
              <del>gprsEventHandlingPackage {networkSpecificBoundSet}</del>
              gprsChargingPackage {networkSpecificBoundSet} |
              gprsExceptionInformationPackage
              id-cap3GprsSsfTogsmScf
-- Operation Packages
gprsScfActivationPackage {PARAMETERS-BOUND : bound} OPERATION-PACKAGE :: = {
    CONSUMER INVOKES
                           { initialDPGPRS {bound}}
             id-package-gprsScfActivation}
gprsConnectPackage {PARAMETERS-BOUND : bound} OPERATION-PACKAGE :: = {
   CONSUMER INVOKES {connectGPRS {bound}}}
              id-package-gprsConnect}
gprsReleasePackage {PARAMETERS-BOUND : bound} OPERATION-PACKAGE :: = {
    CONSUMER INVOKES {releaseGPRS {bound}}}
                            {releaseGPRS {bound}}
             id-package-gprsRelease}
gprsEventHandlingPackage {PARAMETERS-BOUND : bound} OPERATION-PACKAGE :: = {
                            {requestReportGPRSEvent {bound}}
{eventReportGPRS {bound}}
     CONSUMER INVOKES
    SUPPLIER INVOKES
    TD
             id-package-gprsEventHandling}
gprsTimerPackage {PARAMETERS-BOUND : bound} OPERATION-PACKAGE :: = {
     CONSUMER INVOKES
                            {resetTimerGPRS {bound}}
             id-package-gprsTimer}
gprsBillingPackage {PARAMETERS-BOUND : bound} OPERATION-PACKAGE :: = {
    CONSUMER INVOKES
                           {furnishChargingInformationGPRS {bound}}
             id-package-gprsBilling}
gprsChargingPackage {PARAMETERS-BOUND : bound} OPERATION-PACKAGE :: = {
     CONSUMER INVOKES
                            {applyChargingGPRS {bound}}
                            {applyChargingReportGPRS {bound}}
     SUPPLIER INVOKES
             id-package-gprsCharging}
gprsChargeAdvicePackage {PARAMETERS-BOUND : bound} OPERATION-PACKAGE :: = {
    CONSUMER INVOKES {sendChargingInformationGPRS {bound}}}
             id-package-gprsChargeAdvice}
gprsActivityTestPackage OPERATION-PACKAGE :: = {
    CONSUMER INVOKES {activityTestGPRS_{bound}}}
    ID
             id-package-gprsActivityTest}
gprsCancelPackage {PARAMETERS-BOUND : bound} OPERATION-PACKAGE :: = {
    CONSUMER INVOKES
                            {cancelGPRS {bound}}
    ID
              id-package-gprsCancel}
     }
-- Abstract Syntaxes
gprsSSF-gsmSCFAbstractSyntax ABSTRACT-SYNTAX :: = {
     GenericPprsSSF-gsmSCF-PDUs
    IDENTIFIED BY id-as-gprsSSF-gsmSCF-AS}
\texttt{GenericSSF-gsmSCF-PDUs} \ :: \ = \ \texttt{TCMessage} \ \left\{ \left\{ \texttt{GprsSsfToGsmScfInvokable} \right\},
              {GprsSsfToGsmScfReturnable}]
GprsSsfToGsmScfGenericInvokable OPERATION :: = {
             activityTestGPRS {networkSpecificBoundSet} |
applyChargingGPRS {networkSpecificBoundSet} |
applyChargingReportGPRS {networkSpecificBoundSet} |
              cancelGPRS {networkSpecificBoundSet} |
```

```
connectGPRS {networkSpecificBoundSet} |
               eventReportGPRS {networkSpecificBoundSet} |
               furnishChargingInformationGPRS {networkSpecificBoundSet} |
               initialDPGPRS {networkSpecificBoundSet}
               releaseGPRS {networkSpecificBoundSet}
               requestReportGPRSEvent {networkSpecificBoundSet} |
               resetTimerGPRS {networkSpecificBoundSet} |
sendChargingInformationGPRS {networkSpecificBoundSet} |
GprsSsfToGsmScfReturnable OPERATION :: = {
              activityTestGPRS {networkSpecificBoundSet} | applyChargingGPRS {networkSpecificBoundSet} | applyChargingGPRS {networkSpecificBoundSet} | cancelGPRS {networkSpecificBoundSet} | connectGPRS {networkSpecificBoundSet} | continueGPRS { networkSpecificBoundSet} | continueGPRS |
               furnishChargingInformationGPRS {networkSpecificBoundSet} |
               initialDPGPRS {networkSpecificBoundSet} |
               releaseGPRS {networkSpecificBoundSet}
               requestReportGPRSEvent {networkSpecificBoundSet} |
               resetTimerGPRS {networkSpecificBoundSet}
               sendChargingInformationGPRS {networkSpecificBoundSet}+
gsmSCF-gprsSSFGenericAbstractSyntax ABSTRACT-SYNTAX :: = {
     GenericGsmSCF-gprsSSF-PDUs
     IDENTIFIED BY
                         id-as-gsmSCF-gprsSSF-AS}
GenericSCF-gprsSSF-PDUs :: = TCMessage {{GsmScfToGprsSsfInvokable}, {GsmScfToGprsSsfReturnable}}
GsmScfToGprsSsfInvokable OPERATION :: = {
               activityTestGPRS {networkSpecificBoundSet}
               applyChargingGPRS {networkSpecificBoundSet} | applyChargingReportGPRS {networkSpecificBoundSet} |
               cancelGPRS {networkSpecificBoundSet}|
connectGPRS {networkSpecificBoundSet}|
               continueGPRS
               furnishChargingInformationGPRS {networkSpecificBoundSet} |
               releaseGPRS {networkSpecificBoundSet}
               requestReportGPRSEvent {networkSpecificBoundSet}|
               resetTimerGPRS {networkSpecificBoundSet}
               sendChargingInformationGPRS {networkSpecificBoundSet} |
{\tt GsmScfToGprsSsfReturnable\ OPERATION\ ::\ =\ \{}
               activityTestGPRS {networkSpecificBoundSet}
applyChargingGPRS {networkSpecificBoundSet}
               {\tt applyChargingReportGPRS } \ \{ {\tt networkSpecificBoundSet} \} \ | \\
               cancelGPRS {networkSpecificBoundSet}|
connectGPRS {networkSpecificBoundSet}
               resetTimerGPRS {networkSpecificBoundSet}
               eventReportGPRS {networkSpecificBoundSet}|
               furnishChargingInformationGPRS {networkSpecificBoundSet} |
               requestReportGPRSEvent {networkSpecificBoundSet}
               sendChargingInformationGPRS {networkSpecificBoundSet} |
END
```

10 Error procedures

This clause defines the generic error procedures for the CAP. The error procedure descriptions have been divided in two subclauses, subclause 17.1 listing the errors related to CAP operations and subclause 17.2 listing the errors related to error conditions in the different FEs which are not directly related to the CAP operations.

10.1 Operation related error procedures

.

10.1.xx UnknownGPRSReference

General description

10.1.xx.1 Error description

This error is used to indicate to the gsmSCF or to gprsSSF that a specific instance, indicated by the GPRS-ReferenceNumber parameter value in the operation, is unknown to the gprsSSF or gsmSCF.

Operations gsmSCF→gprsSSF

- ActivityTestGPRS
- ApplyChargingGPRS
- CancelGPRS
- FurnishChargingInformationGPRS
- RequestReportBCSMEvent
- SendChargingInformation

Operations gprsSSF→gsmSCF

- ApplyChargingReportGPRS
- EventReportGPRSEvent
- EntityReleasedGPRS

10.1.zz OverlappingDialogue

General description

10.1.zz.1 Error description

This error is used to indicate to the gsmSCF a specific instance, indicated by the GPRS-ReferenceNumber parameter value in the operation, already has an TCAP dialogue open. This error cause typically is obtained when both the gsmSCF and gprsSSF open a new dialogue at the same time. While the gprsSSF waits for response to an operation send

in TC-BEGIN it may receive an operation from the gsmSCF in TC-BEGIN. In such cases the dialogue opened by the gprsSSF is maintained and the dialogue opened by the gsmSCF is closed with this error code.

Operations gsmSCF→gprsSSF

- ApplyChargingGPRS
- CancelGPRS
- FurnishChargingInformationGPRS
- ReleaseGPRS
- RequestReportGPRSEvent
- SendChargingInformationGPRS

11.2 ActivityTestGPRS procedure

General description

This operation is used to check for the continued existence of a relationship between the gsmSCF and gprsSSF. If the relationship is still in existence, then the <u>identified instance of gprsSSF</u> will respond. If no reply is received within a given time period, then the gsmSCF which sent this operation will assume that the receiving entity has failed in some way and will take the appropriate action. This operation opens a new SS7 dialogue between gsmSCF and gprsSSF.

Parameters

1	N	Γ_{α}	n	_	

- GPRS-ReferenceNumber:

This parameter identifies the instance of the gprsSSF. Each gprsSSF instance is uniquely related to a gsmSCF instance in the SCP.

Responding entity (gprsSSF)

Normal procedure

gprsSSF precondition:

(1) A relationship exists between the gsmSCF and the gprsSSF

gprsSSF postcondition:

- (1) The SSME-FSM stays in the state" Idle Management"
- (2) If the Dialogue ID is active relationship exists and if there is a gprsSSF using the dialogueGPRS-ReferenceNumber, the SSME sends a Return Result "ActivityTestGPRS" to the gsmSCF. The SSME-FSM returns to the state "Idle Management".
- (3) The temporary TC dialogue is closed.
- If the Dialogue ID is not active, the TC in the gprsSSF will issue a P-Abort, the SSME will in that case never receive the "ActivityTestGPRS" req.ind and thus will not be able to reply.

Error handling

Operation related error handling is not applicable, due to class 3 operation.

11.5 ApplyChargingGPRS procedure

General description

This operation is used for interacting from the gsmSCF with the gprsSSF function: CSE control of GPRS session or PDP context duration and volume. The ApplyChargingGPRSReport operation provides the feedback from the gprsSSF to the gsmSCF. The charging scenarios supported by this operation are those given in 3G TS 22.078for CSE control of GPRS session and PDP context duration and volume.

Parameters

- GPRS-ReferenceNumber:

This parameter identifies the instance of the gprsSSF. Each gprsSSF instance is uniquely related to a gsmSCF instance in the SCP.

- chargingCharacteristics:

This parameter specifies a choise between parameters required for CSE control of a GPRS session or aPDP

context:

- maxTransferredVolume:

This parameter specifies the maximum volume to be transferred in number of bytes.

- maxElapsedTime:

This parameter specifies the period of time for which a GPRS session or a PDP context can exist before a ApplyChargingReportGPRS shall be sent to the gsmSCF.

tariffSwitchInterval:

This parameter indicates to the gprsSSF the time duration until the next tariff switch. The measurement of the elapsed tariff switch period commences immediately upon successful execution of this operation.

pDPID:

This parameter if present specifies the identifier of a PDP context within a control relationship.

Responding entity (gprsSSF)

Normal procedure

gprsSSF preconditions:

- (1) A control relationship exists between the gprsSSFand the gsmSCF.
- (2) The gprsSSF is in one of the following states:

"Waiting for Instructions"; or

"Monitoring"

SSF postcondition:

(1) No gprsSSF state transition

On receipt of this operation, the gprsSSF sets the charging data using the information elements included in the operation.

The gprsSSF will start monitoring for the "PDP Context Establishment Acknowledge", "PDP context deactivation" "Detach", "Change of Position session" or "Change of Position Context" event upon receipt of the ApplyChargingGPRS operation.

Error handling

TaskRefused: In addition to the generic error handling noted below, this error shall be indicated when:

- a previously received GPRS session or PDP context period or volume duration is pending,
- a tariffSwitchInterval is indicated when a previously received tariffSwitchInterval is pending.

Generic error handling for the operation related errors is described in Clause 8 and the TCAP services used for reporting operation e

11.7 ApplyChargingReportGPRS procedure

General description

This operation is used by the gprsSSF to report charging related information to the gsmSCF as requested by the gsmSCF using the ApplyChargingGPRS operation. A report shall be made either when a PDP context deactivation, Change of Position Session, Change of Position Context, Detach event or Change in QoS is detected by the gprsSSF or when the gprsSSF detects that the transferred volume or elapsed time duration indicated in parameter transferredVolume or elapsedTime (received in ApplyChargingGPRS operation) has been reached. Note that sending of ApplyChargingReportGPRS shall only be made on chargable QoS changes, i.e. normally upon MS initiated QoS changes.

Parameters

- GPRS-ReferenceNumber:

This parameter identifies the instance of the gprsSSF. Each gprsSSF instance is uniquely related to a gsmSCF instance in the SCP.

- ChargingResult:

This parameter provides the SCF with the charging related information previously requested using the ApplyChargingGPRS operation. The "ChargingResult" is a choice, and can contain either of the following parameters:

transferredVolume:

This is a choice of the following parameters:

- volumeIfNoTariffSwitch

This parameter will be present if no tariff switch has occurred since the detection of the event that triggered volume count (i.g. PDP context activation) occurred. If present, then the volume transferred since the tariff switch will be reported.

- volumeIfTariffSwitch

This parameter will be present if a tariff switch has occurred since the detection of the event that triggered volume count (e.g. PDP context activation) occurred. If present then the parameter may contain the following information:

- volumeSinceLastTariffSwitch

The volume since the last tariffSwitch is reported.

- volumeTariffSwitchInterval

This parameter is present only if a tariff switch was detected between the start of volume count for the current volume count period. If present, the volume between either the detection the event that triggered volume count or the previous tariff switch (whichever is first) and the last tariff switch is reported.

- elapsedTime:

This is a choice of the following parameters:

timeGPRSIfNoTariffSwitch

This parameter will be present if no tariff switch has occurred since the detection of the event that triggered time count (e.g. attach) occurred. If present then the elapsed time since that event will be present.

- timeGPRSIfTariffSwitch

This parameter will be present if a tariff switch has occurred since the detection of the event that triggered time count (e.g. attach) occurred. If present then the parameter may contain the following information:

timeGPRSSinceLastTariffSwitch

The time since the last tariffSwitch is reported.

- timeGPRSTariffSwitchInterval

This paramter is present only if a tariff switch was detected between the start of time count for the current time count period. If present, the time between either the detection the event that triggered time count or the previous tariff switch (whichever is first) and the last tariff switch is reported.

- qualityOfService:

This parameter provides the SCF with the quality of service negotiated with the subscriber.

- active:

This parameter indicates whether the session or PDP context is still established

pDPID:

This parameter if present specifies the identifier of a PDP context within a control relationship for which the charging report is valid.

Invoking entity (gprsSSF)

Normal procedure

gprsSSF preconditions:

- (1) A relationship exists between the gprsSSF and the gsmSCF.
- (2) A charging event has been detected that was requested by the gsmSCF via an ApplyChargingGPRS operation gprsSSF postconditions:
- (1) If termination of the GPRS session or PDP context has occurred because the allowed duration or volume has been reached:
- All outstanding EDPs shall be disarmed,
 - ApplyChargingReportGPRS shall be sent to gsmSCF,
 - The gprsSSF shall transit to the 'Idle' state if no more PDP contexts are pending.
- (2) If termination of the GPRS session or a PDP context has occurred but not because the allowed duration or volume has been reached:
 - If there are any outstanding EDPs or other reports then the gprsSSF shall remain in the same state, else
 - The gprsSSF shall transit to the 'Idle' state in case there are no more PDP contexts pending.

This operation is invoked if a charging event has been detected that was requested by the gsmSCF.

Error handling

Generic error handling for the operation related errors is described in Clause 8 and the TCAP services used for reporting operation errors are described in Clause 10.

11.12 CancelGPRS procedure

General description

The gsmSCF uses this class 21 operation to request the gprsSSF to cancel all outstanding requests for a session or a specific PDP context and enable the state machine in the gprsSSF to go to "Idle" if there are no futher PDP contexts pending. The CancelGPRS operation does not specify any specific operation to be cancelled.

Parameters

– GPRS-ReferenceNumber:

This parameter identifies the instance of the gprsSSF. Each gprsSSF instance is uniquely related to a gsmSCF instance in the SCP.

- allRequests:

This parameter indicates that all active requests for EventGPRSReport and ApplyGPRSChargingReport shall be cancelled.

pDPID:

This parameter if present specifies for which PDP context the active requests for EventGPRSReport and ApplyGPRSChargingReport is to be cancelled.

Responding entity (gprsSSF)

Normal procedure

gprsSSF precondition:

1) The gprsSSF is in the states "Waiting for Instructions" or "Monitoring".

gprsSSF postcondition:

- 1) All active requests for ApplyChargingReportGPRS have been cancelled. In case a pDPID was included only the ApplyChargingReportsGPRS and outstanding EDPs for the corresponding PDP context are cancelled.
- 2) In case the gprsSSF was in state "Monitoring" it shall return to idle if there are no other PDP contexts pending; or

In case the gprsSSF was in state "Waiting for Instructions" it will remain in that state. A subsequent GPRS session or PDP context processing operation will move the gprsSSF to state "Idle" if there are no other PDP contexts pending.

The session or PDP context, if in active state, is further treated by gprsSSF autonomously as a normal (non-CSE controlled) session or PDP context.

All resources allocated to the dialogue are released in case there are no more PDP contexts pending.

Error handling

Sending of return error on cancel is not applicable in the cancel "allRequests" case. Otherwise <u>gG</u>eneric error handling for the operation related errors is described in Clause 8 and the TCAP services which are used for reporting operation errors are described in Clause 10.

11.14 ConnectGPRS procedure

General description

This operation is used to request the gprsSSF to modify the APN used when establishing a PDP context.

Parameters

AccessPointName:

This parameter contains the Access Point Name (see 3G TS 29.060) towards which the PDP context shall be established. The encoding of this parameter is defined in 3G TS 24.008.

- PDPId:

This parameter identifies the PDP context for which the modified Access Point Name shall be used.

Responding entity (gprsSSF)

Normal procedure

gprsSSF preconditions:

- 1) A control relationship exists between the gprsSSF and the gsmSCF.
- 2) The GPRS PDP context FSM idenntified by the PDPId is supsended at DP PDP_Context_Establishment.
- 3) The gprsSSF is in state "Waiting for Instructions".

gprsSSF postcondition:

- 1) The gprsSSF performs the actions to establish the PDP context identified by PDPId using the given Access Point Name.
 - the gprsSSF cancels T_{SSF};
 - if no EDPs are armed, the gprsSSF transits to state "Idle". Otherwise the gprsSSF transits to state "Monitoring".

No implicit activation or deactivation of DPs occurs.

Error handling

11.18 ContinueGPRS procedure

General description

This operation is used to request the gprsSSF to proceed with session or PDP context processin at the DP at which it previously suspended processing to await gsmSCF instructions. The gprsSSF continues processing without substituting new data from the gsmSCF.

Parameters

pDPID:

This parameter if present identifies the PDP context within the control relationship for which the processing shall continue

Responding entity (gprsSSF)

Normal procedure

gprsSSF precondition:

- 1) GPRS session or PDP context processing has been suspended at any DP.
- 2) gprsSSF is in state "Waiting for Instructions".

gsmSSF postcondition:

- 1) GPRS session or PDP context processing continues.
- 2) gprsSSF is in one of the following states:
 - State "Monitoring" because at least one EDP was armed or an ApplyChargingReportGPRS was requested; or
 - State "Idle" because no EDPs were armed and no ApplyChargingReportGPRS was requested.

The gprsSSF is in state "Waiting for instructions". The gprsSSF transits to state "Idle" in case no EDPs are armed and no outstanding report requests are present. The gprsSSF transits to state "Monitoring" if at least one EDP is armed, or if there is at least one outstanding ApplyChargingReportGPRS request. GPRS session or PDP context processing is resumed.

Error handling

Operation related error handling is not applicable, due to class 4 operation.

11.21 EntityReleasedGPRS procedure

General description

This operation is used by the gprsSSF to inform the gsmSCF that a PDP context has terminated abnormally. <u>It is sent if the TC dialogue</u> relationship has to be kept because of other existing PDP context within this GPRS-ReferenceNumber which are not affected by this error/exception. The operation can only be sent within a control relationship and is not allowed in a monitor relationship.

Parameters

– GPRS-ReferenceNumber:

This parameter identifies the instance of the gprsSSF. Each gprsSSF instance is uniquely related to a gsmSCF instance in the SCP.

- GPRSCause

A number giving an indication to the gprsSCF about the reason for discontinuing the PDP context. This may be used by gsmSCF if FurnishChargingInformationGPRS is to be sent to the gprsSSF.

pDPID:

This parameter identifies the PDP context within the control relationship for which the processing shall be terminated.

Invoking entity (gprsSSF)

Normal procedure

gprsSSF preconditions:

1) State "Waiting for Instructions"; or State "Monitoring".

gprsSSF postcondition:

1) No state transition. Possible armed EDPs are ignored for the indicated PDP context. All connections and resources related to the specific PDP is released.

Error handling

Operation related error handling is not applicable, due to class 4 operation.

11.24 EventReportGPRS procedure

General description

This operation is used to notify the gsmSCF of a GPRS session or PDP context event previously requested by the gsmSCF in a RequestGPRSReportGPRSEvent operation. The monitoring of more than one event could be requested with a RequestReportGPRSEvent operation, but each of these requested events is reported in a separate EventReportGPRS operation.

Parameters

- GPRS-ReferenceNumber:

This parameter identifies the instance of the gprsSSF. Each gprsSSF instance is uniquely related to a gsmSCF instance in the SCP.

- gPRSEventType:

This parameter specifies the type of event that is reported.

- gPRSEventSpecificInformation:

This parameter indicates the session or PDP context related information specific to the event.

For Change of Position it will contain the "newRoutingAreaIdentity", if available.

For Detach and Disconnect it will contain the "initiatingEntity".

For PDP context establishment it will contain the "accessPointName".

For PDP context establishment acknowledge it will contain the "chargingID".

miscGPRSInfo:

This parameter indicates DP related information.

messageType:

This parameter indicates whether the message is a request, i.e. resulting from a RequestReportGPRSEvent with "monitorMode" = "interrupted", or a notification, i.e. resulting from a RequestReportGPRSEvent with "monitorMode" = "notifyAndContinue".

- pDPID:

This parameter if present identifies the PDP context within the control relationship for which the event is reported.

Invoking entity (gprsSSF)

Normal procedure

gprsSSF preconditions:

- (1) The gprsSSF shall be in the state "Monitoring"; or the gprsSSF may be in state "Waiting for Instructions" if the PDP context deactivate or Detach DP is armed and encountered.
- (2) The GPRS session or PDP context SM proceeds to an EDP that is armed.

gprsSSF postconditions:

(1) The gprsSSF stays in the state "Monitoring" if the message type was notification and there are still EDPs armed that can be met or an ApplyChargingReportGPRS is requested.

- (2) The gprsSSF moves to the state "Idle" if the message type was notification and there are no more EDPs armed, that can be met or no more ApplyChargingReportGPRS is requested or no more PDP contexts pending.
- (3) The gprsSSF moves to the state "Waiting for Instructions" if the message type was request. GPRS session or PDP context processing is interrupted.

If a EDP-R is met that causes the release of a GPRS session or PDP context, all EDPs related to the session including all PDP contexts are disarmed and the event is reported via EventReportGPRS.

Error handling

In case the message type is request, on expiration of T_{SSF} before receiving any operation, the gprsSSF aborts the interaction with the gsmSCF and instructs the SGSN to handle the session or PDP context according to the default session and PDP context handling parameters of the valid CSI.

Operation related error handling is not applicable, due to class 4 operation.

11.27 FurnishChargingInformationGPRS procedure

General description

This operation is used to send charge related information to a logical GPRS record. This logical GPRS record is CAMEL specific. The first GPRS FCI leads to the generation of a logical GPRS record. Receipt of subsequent FCIs shall overwrite or append the contents of the logical record.

Parameters

GPRS-ReferenceNumber:

This parameter identifies the instance of the gprsSSF. Each gprsSSF instance is uniquely related to a gsmSCF instance in the SCP.

- FCIGPRSBillingChargingCharacteristics:

This parameter contains the following sub-parameters;

- FCIBCCCAMELsequence1:

This parameter contains the following sub-parameters;

- FreeFormatData

This parameter contains free-format billing and/or charging characteristics.

AppendFreeFormatData

This parameter indicates that the free-format in the FCI operation shall be appended of the data in the logical GPRS context record.

PDPId

This parameter if present, indicates the PDP context's logical call record to which the free format data belongs to.

Responding entity (gprsSSF)

Normal procedure

gprsSSF preconditions:

1) gprsSSF State "Waiting for Instructions"

gprsSSF postcondition:

(1) No FSM state transition.

On receipt of this operation the SSF performs actions to create the GPRS charging record if necessary, and writes the free-format information carried in the operation into the GPRS record. Note that an FCI operation will create a Logical GPRS Data Record (CDR) if such a record does not already exist. Subsequent FCI operations received, will either overwrite or append the data previously written in the free-format CDR field depending on the presence of the IE Append Free Format Data

The Logical CDRs will be associated for a given session or PDP context into one or more physical CDRs, as specified in 3G TS 22.105.

Error handling

11.30 InitialDPGPRS procedure

General description

This operation is sent by the gprsSSF after detection of a TDP-R in the GPRS session or PDP context state machine, to request the gsmSCF for instructions to complete the session or PDP context.

Parameters

- serviceKey:

This parameter identifies for the gsmSCF unambiguously the requested IN service. It is used to address the correct application/SLP within the gsmSCF (not for SCP addressing).

gPRSEventType:

This parameter indicates the armed GPRS Attach/Detach SM or PDP Context SM DP event, resulting in the InitialDPGPRS operation.

- mSISDN:

MSISDN of the mobile subscriber for which the CAMEL service is invoked. For encoding see 3G TS 29.002 [15].

- iMSI:

IMSI of the mobile subscriber for which the CAMEL service is invoked. For encoding see 3G TS 29.002 [15].

- timeAndTimezone:

This parameter contains the time that the gprsSSF was triggered, and the time zone that the invoking gprsSSF resides in.

gPRSMSClass:

This parameter contains the MS Station capabilites of the mobile subscriber for which the CAMEL service is invoked.

mSNetworkCapabilities

This parameter contains the Network Capabilities for the session.

mSRadioAccessCapabilities

This parameter contains the Radio Access Capabilities of the MS.

- pDPType:

This parameter identifies the PDP type and the actual PDP address.

- pDPTypeOrganization:

This parameter contains the type of PDP address, e.g. ETSI or an IETF type of address. For encoding see GSM 29.060.

- pDPTypeNumber:

This parameter is the address that the PDP context of the MS for which the CAMEL service is invoked for, that identifies the MS from the externa packet data network. For encoding see 3G TS 29.060.

- qualityOfService:

This parameter contains the negotiated quality of service for the PDP current PDP context. For encoding see 3G TS 24.008.

- accessPointName:

This parameter contains the requested address that the MS for which the CAMEL service is invoked for wants to connect to. For encoding see 3G TS 29.060 [X].

routeingAreaIdentity:

This parameter contains the location information of the MS for which the CAMEL service is invoked from. For encoding see 3G TS 29.060.

- chargingID:

This parameter contains the charging ID that uniquely identifies the PDP context for the MS for which the CAMEL service is invoked from. For encoding see 3G TS 32.015.

- sGSNcapabilities:

This parameter specifies the capabilities which the SGSN node can provide for the CAMEL service control.

– GPRS-ReferenceNumber:

This parameter identifies the instance of the gprsSSF. Each gprsSSF instance is uniquely related to a gsmSCF instance in the SCP.

Invoking entity (gprsSSF)

Normal procedure

gprsSSF preconditions:

- 1) An attach or PDP context activation attempt has been initiated and the event was armed as a TDP gprsSSF postcondition:
- 1) A control relationship has been established and the gprsSSF is in state "waiting for instructions".

The address of the gsmSCF that the InitialDPGPRS operation shall be sent to is fetched from the valid CSI. The gprsSSF provides all available parameters.

The gprsSSF shall memorise the address of the response message and use it in the future TCAP dialogues.

A control relationship is established to the gsmSCF. The gprsSSF application timer T_{SSF} is set when the gprsSSF sends InitialDPGPRS for requesting instructions from the gsmSCF. It is used to prevent from excessive session or PDP context duration or volume usage.

Error handling

If the destination gsmSCF is not accessible then the gprsSSF instructs the SGSN to handle the session or PDP context according to the Default session or PDP context handling parameter of the valid CSI.

On expiration of T_{SSF} before receiving any operation, the gprsSSF aborts the interaction with the gsmSCF and instructs the SGSN to handle the call according to the Default session or PDP context handling parameter of the valid CSI.

If the MS abandons the establishment of a session or PDP context after the sending of InitialGPRSEvent, then the gprsSSF aborts the control relationship after the first response from the gsmSCF has been received.

11.35 ReleaseGPRS procedure

General description

This operation is used to tear down by the gsmSCF an existing GPRS session or PDP context at any phase. The operation can only be sent within a control relationship and is not allowed in a monitor relationship.

Parameters

- GPRS-ReferenceNumber:

This parameter identifies the instance of the gprsSSF. Each gprsSSF instance is uniquely related to a gsmSCF instance in the SCP.

GPRSCause

A number giving an indication to the gprsSSF about the reason of releasing the session or a specific PDP context. This may be used by gprsSSF for generating specific indications to the MS or to fill in the "cause" in the release message.

pDPID:

This parameter if present identifies the PDP context within the control relationship for which the processing shall be released.

Responding entity (gprsSSF)

Normal procedure

gprsSSF preconditions:

1) State "Waiting for Instructions"; or State "Monitoring".

gprsSSF postcondition:

"Idle", after sending any outstanding ApplyGPRSChargingReport and no more PDP contexts are pending.
 Possible armed EDPs are ignored. All connections and resources related to the session or PDP context for the corresponding pDPID are released.

Error handling

Operation related error handling is not applicable, due to class 4 operation.

11.38 RequestReportGPRSEvent procedure

General description

This operation is used to request the gprsSSF to monitor for a session or PDP context related event (e.g., events such as PDP context establishment or detach), then send a notification back to the gsmSCF when the event is detected.

Parameters

- GPRS-ReferenceNumber:

This parameter identifies the instance of the gprsSSF. Each gprsSSF instance is uniquely related to a gsmSCF instance in the SCP.

- gPRSEvent:

This parameter specifies the event or events of which a report is requested.

- gPRSEventType:

This parameter specifies the type of event of which a report is requested..

- monitorMode:

This parameter indicates how the event should be reported. When the "monitorMode" is "interrupted", the event shall be reported as a request, if the "monitorMode" is "notifyAndContinue", the event shall be reported as a notification, if the "monitorMode" is "transparent", the event shall not be reported.

- pDPID:

This parameter if present identifies the PDP context within the control relationship for which the event reporting is requested.

Responding entity (gprsSSF)

Normal procedure

gprsSSF precondition:

- 1) A control relationship exists between the gprsSSF and the gsmSCF.
- 2) The gprsSSF is in either the state "Waiting for Instructions" or the state "Monitoring".

NOTE: In state "monitoring" only requests to disarm detection points (with MonitorMode set to "Transparent") or send notifications of events (with MonitorMode set to "NotifyAndContinue") shall be accepted.

gprsSSF postconditions:

- 1) The requested EDPs have been armed as indicated.
- 2) Previously requested events are monitored until ended by a transparent monitor mode, until the end of the session or PDP context or until the EDPs are detected.
- 3) The gprsSSF remains in the same state, unless all EDPs have been disarmed and no more ApplyChargingReportGPRS has been requested. If no more PDP contexts are pending the gprsSSF moves to the state "Idle".

Error handling

11.41 ResetTimerGPRS procedure

General description

This class 2 operation is used by the gsmSCF to refresh the T_{SSF} application timer, in order to avoid the T_{SSF} time-out at the gprsSSF.

Parameters

- timerValue:

This parameter specifies the value to which the T_{SSF} timer is to be set.

- timerID:

This parameter has a default value identifying the T_{SSF} timer.

- pDPID:

This parameter if present specifies the identifier of a PDP context within a control relationship.

Responding entity (gprsSSF)

Normal procedure

gprsSSF preconditions:

- 1) Session or PDP context establishment attempt has been initiated.
- 2) Session or PDP context processing has been suspended at a DP.
- 3) The gprsSSF is in the "Waiting for Instruction" state.

gprsSSF postconditions:

- 1) The T_{SSF} timer has been reset.
- 2) The gprsSSF remains in the same state.

Error handling

11.44 SendChargingInformationGPRS Procedure

This operation is used to instruct the gprsSSF on the advice of charge information to be sent by the gprsSSF, provided the SGSN supports Advice Of Charge. The operation may be invoked on multiple occasions.

Parameters

– GPRS-ReferenceNumber:

This parameter identifies the instance of the gprsSSF. Each gprsSSF instance is uniquely related to a gsmSCF instance in the SCP.

- SCIGPRSBillingChargingCharacteristics:

This parameter contains the Advice of Charge information:

- aOCGPRS:

This parameter specifies the Advice of Charge information that shall be forwarded to the MS. It may contain one or more of the following parameters:

- aOCInitial:

This is a set of GSM Charge Advice Information elements, as defined in 3G TS 22.024. These CAI elements are sent by the gprsSSF to the MS when an Activate PDP Context Accept or Attach Accept is sent to MS and a tariff switch has not yet occurred. It may also be sent at any other time e.g. upon change of QoS or RAI.

- aOCSubsequent:

This parameter may indicate the following information:

- CAIElements

This is a set of GSM Charge Advice Information elements, as defined in 3G TS 22.024. These CAI elements are sent to the MS when an Activate PDP Context Accept or Attach Accept is detected and a tariff switch has occurred previously, or when Activate PDP Context Accept or Attach Accept has previously been detected and a tariff switch occurs.

- tariffSwitchInterval:

This parameter indicates to the gprsSSF the time duration until the next tariff switch. The measurement of the elapsed tariff switch period commences immediately upon successful execution of this operation.

Responding Entity (gprsSSF)

Normal Procedure

gprsSSF preconditions:

A control relationship exist between the gprsSSF and the gsmSCF.

The gprsSSF FSM is in state "Waiting for Instructions" or in state "Monitoring".

gprsSSF postconditions:

No state transition.

On receipt of this operation the gprsSSF performs actions to send the advice of charge information to the MS, provided Advice Of Charge is supported by the SGSN.

If advice of charge is to be provided to a GSM MS in conjunction with CSE control of session or PDP context duration or volume , then the following sequence of operations shall be sent from the gsmSCF to the gprsSSF in the following order and in the same TCAP TC-CONTINUE or TC-BEGIN component:

ApplyChargingGPRS; SendChargingInformationGPRS.

These operations will be processed sequentially by the gprsSSF, in the order that they are sent by the gsmSCF. Note also that in this case parameter TariffSwitchInterval may be present in either in the ApplyChargingGPRS operation or the SendChargingInformationGPRS operation, but not in both operations. It is recommended that it shall be transported in the ApplyGPRSCharging operation.

The TariffSwitchInterval information received with either of these operations shall set the same tariff switch timer in the gprsSSF, and this duration timer shall run from the time of successful operation execution.

Error handling

TaskRefused: In addition to the generic error handling noted below, this error shall be indicated when:

- a tariffSwitchInterval is indicated when a previously received tariffSwitchInterval is pending.

12.1.2 gsmSSF-gsmSCF and gprsSSF-gsmSCF interfaces

12.1.x gprsSSF-gsmSCF interface

12.1.x.1 Normal procedures

12.1.x.1.1 TC-dialogues and relationships

A relationship exists between gprsSSF and gsmSCF if at least one of the following conditions is fulfilled:

- There is at least one EDP armed.
- At least one report is pending.
- gprsSSF is in a TDP or EDP in state WaitingForInstructions.

The gprsSSF and gsmSCF *relationship* can consist of multiple *TC-dialogues*. The TC-dialogues are closed and (re)opened whenever necessary.

12.1.x.1.2 gprsSSF-to-gsmSCF messages

This subclause defines the normal procedures for TC messages from the gprsSSF to the gsmSCF.

gsmSSF-FSM related messages

A dialogue shall be established for the first time when the gprsSSF moves from the state **Idle** to the state **Active**. The InitialDPGPRS operation shall be transmitted in the same message. The gprsSSF may intiate the dialogue with the following operations:

- ApplyChargingReportGPRS
- EntityReleasedGPRS
- EventReportGPRS
- InitialDPGPRS

The gprsSSF shall memorise the gsmSCF address from the InitialDPGPRS response, and use it in the further dialogues. The gsmSCF shall memorise the gprsSSF address received along with the InitialDPGPRS, and use it in the further dialogues. The gsmSCF may open a dialogue with the following CAP operations:

- ActivityTestGPRS
- ApplyChargingGPRS
- CancelGPRS
- FurnishChargingInformationGPRS
- ReleaseGPRS
- RequestReportGPRSEvent
- SendChargingInformationGPRS

The CAP operation that opens a dialogue shall be sent with a TC-BEGIN request primitive.

The dialogue shall be closed for the idle periods, i.e. in the end of a DP, in the end of a GPRS session or PDB context. Each *dialogue* shall be terminated by using basic end. Similarly each *relationship* may be terminated in a prearranged way or explicitly by using EntitityReleasedGPRS operation. The following operations can cause pre-arranged end of the *relationship*:

- ContinueGPRS
- ConnectGPRS
- ApplyChargingReportGPRS
- EntityReleasedGPRS
- EventReportGPRS (EDP-N).
- CancelGPRS
- ReleaseGPRS
- RequestReportGPRSEvent (disarming of DPs)

When the gprsSSF makes a non-error case state transition to the state **Idle** and there is one or more pending operation and TCAP dialogue is established, TCAP dialogue may be terminated by TC-END primitive with zero component(s) after all pending operations have been sent. When the gsmSSF sends the last EventReportGPRS or ApplyChargingReportGPRS the relationship may be ended from the gprsSSF by a TC-END request primitive with basic end.

In the case that there is no pending operation, result nor error, and TCAP dialogue is established, TCAP dialogue shall be terminated by TC-END primitive with zero component.

In the case where a PDP context release or detach is initiated by any other entity than an gsmSCF, the gprsSSF shall end a relationship with the EntityReleasedGPRS operation if the gprsSSF has no armed DP to report nor pending ApplyChargingReportGPRS which should reported.

When the gprsSSF has sent the last EventReportGPRS or ApplyChargingReportGPRS the relationship may be ended from the gsmSCF by a TC-END request primitive with basic end.

In the case of overlapping dialogues for the same relationship the gsmSCF opened dialogue is closed by the gprsSSF with an error code as specified in clause 10.

SSME-FSM related messages

The following procedures shall be followed:

- The dialogue shall be ended with basic end when the ActivityTestGPRS Return Result is sent.

12.1.x.1.3 gsmSCF-to-gprsSSF messages

This subclause defines the normal procedures for TC messages from the gsmSCF to the gprsSSF.

In the case that there is no pending operation, result nor error, and TCAP dialogue is established, TCAP dialogue shall be terminated by TC-END primitive with zero components, or by packing a CAP operation, result or error into the TC-END.

In the case of overlapping dialogues for the same relationship the gsmSCF opened dialogue is closed by the gprsSSF with an error code as specified in clause 10. The gsmSCF shall first respond normally to the operations sent by the gprsSSF, and then decide on the further actions.

SCME-FSM related messages

The operations sent from the SCME-FSM shall be issued according to the following procedures:

- A new dialogue dialogue is established when the ActivityTestGPRS operation is sent.

3GPP TSG CN WG2 CAMEL ph 3 adHoc Sophia Antipolis, France, 21-25 Feb 2000

Document N2A000247

e.g. for 3GPP use the format TP-99xxx or for SMG, use the format P-99-xxx

		CHANGE I	REQI	JEST		see embedded h r instructions on l			
COM (AA BB) or 2	DC (AA DDD) amagifican	29.078	CR			Current Ve			
GSM (AA.BB) OF 3	RG (AA.BBB) specificat	ion number		1 CF	≺ number a	s allocated by M	о ѕирроп теаі	n	
For submission	meeting # here ↑	for a for info		X	form is availa	str non-str		(for SM use only	y)
Proposed chan (at least one should be	ge affects:	(U)SIM	ME		JTRAN /		_	letwork	
Source:	CN WG2					<u>Dat</u>	e: 24 Fe	b 2000	
Subject:	Connect and	CWA CCBS and	d CLI Pr	<mark>esentatior</mark>	n indicat	tors			
Work item:	CAMEL phas	se 3							
(only one category shall be marked	B Addition of f	nodification of fea		rlier releas	se X	Release	Phase Releas Releas Releas Releas Releas	se 96 se 97 se 98 se 99	X
Reason for change:		eatment indicator ion indicator is m						r.	
Clauses affecte	ed: Annex A	4							
Other specs affected:	Other 3G core Other GSM co MS test specif BSS test specification	re specifications ications ifications	-	→ List of (CRs: CRs: CRs:				
Other comments:									

**** FIRST MODIFIED SECTION ****

A.1 InitialDP operation

Table A.1

ISUP message IAM (Note 1)	CAP operation InitiaIDP
Called party number	calledPartyNumber
Calling party number	callingPartyNumber
Calling party's category	callingPartysCategory
Location number	locationNumber
Original called number	originalCalledPartyID
User teleservice information (1 st priority)	highLayerCompatibility
High layer compatibility IE contained in access transport (2 nd priority) (Note 2) Generic number 'additional calling party number' User service information prime (1 st priority) User service information (2 nd priority)	additionalCallingPartyNumber bearerCapability
Redirecting number	redirectingPartyID
Redirection information	RedirectionInformation
Call diversion treatment indicators	ServiceInteractionIndicatorsTwo.Call diversion treatment indicators
Conference treatment indicators	ServiceInteractionIndicatorsTwo.Conference treatment indicators

NOTE 1: Optional parameters may be absent, i.e. they are only mapped, if these parameters are available at the DP.

NOTE 2: If two high layer compatibility information elements are contained in the access transport parameter, then the second information element, carrying the preferred HLC, is mapped to the CAP highLayerCompatibility parameter.

A.2ContinueWithArgument operation

Table A.2 illustrates the mapping of parameters received in the ContinueWithArgument operation to parameters sent in the IAM message to the succeeding exchange. Parameters which were received in the IAM and are not replaced by parameters of the Connect operation are treated according to the normal procedures.

On sending of the IAM the awaiting address complete timer is started. If the timer expires the call is released in both directions and an appropriate indication is returned to the calling subscriber.

Table A.2

CAP operation ContinueWithArgument (Note 1)	ISUP message IAM
OriginalCalledPartyID	Original called number
CallingPartysCategory	Calling party's category
RedirectingPartyID	Redirecting number
RedirectionInformation	Redirection information
GenericNumbers	Generic number (Note 2)
serviceInteractionIndicatorTwo	See Table A.4

NOTE 1: Optional parameters may be absent, i.e. they are only mapped, if received.

NOTE 2: The set of generic numbers received in the generic Numbers parameter is mapped to the appropriate number of Generic Number parameters in the ISUP IAM. This shall be performed irrespective of the value of the screening indicator in the ISUP calling party number.

A.3Connect operation

On receipt of a Connect operation from the gsmSCF the called party number used for routing is derived from the destinationRoutingAddress (see Table A.3). If the triggering of the CAMEL service was made for a mobile terminating or forwarded call, an ACM message shall be sent to the preceding exchange. The encoding of the backward call indicators in the ACM is specified in 3G TS 29.012 [24].

Table A.2 illustrates the mapping of parameters received in the Connect operation to parameters sent in the IAM message to the succeeding exchange. Parameters which were received in the IAM and are not replaced by parameters of the Connect operation are treated according to the normal procedures.

On sending of the IAM the awaiting address complete timer is started. If the timer expires the call is released in both directions and an appropriate indication is returned to the calling subscriber.

Table A.3

CAP operation Connect (Note 1)	ISUP message IAM
destinationRoutingAddress	Called party number
originalCalledPartyID	Original called number
callingPartysCategory	Calling party's category
redirectingPartyID	Redirecting number
redirectionInformation	Redirection information
genericNumbers	Generic number (Note 2)
cliPresentationIndicator	Address presentation restricted indicator in Calling Party
	Number
<u>serviceInteractionIndicatorTwo</u>	See Table A.4

NOTE 1: Optional parameters may be absent, i.e. they are only mapped, if received.

NOTE 2: The set of generic numbers received in the generic Numbers parameter is mapped to the appropriate number of Generic Number parameters in the ISUP IAM. This shall be performed irrespective of the value of the screening indicator in the ISUP calling party number.

Table A.4– Mapping of the CAP Connect <u>and ContinueWithArgument</u> operation serviceInteractionIndicatorsTwo to ISUP

INAP	ISUP par	ameter in
ServiceInteractionIndicators	ACM/CPG/CON/ANM/REL	IAM
		Call diversion treatment indicators parameter
Call to be diverted indicator		Call to be diverted indicator
 call diversion allowed (default) 		no indication
 call diversion not allowed 		 call diversion allowed
		 call diversion not allowed
		Conference treatment indicators parameter
Conference at DLE accept. ind.		Conference acceptance ind.
		no indication
 accept conference request (default) 		 accept conference request
 reject conference request 		 reject conference request
Calling party restriction indicator	==	Calling party number address presentation restricted indicator
- no IN impact (default)		- no impact
- presentation restricted		- presentation restricted
	ACM/CPG/CON/ANM: Conference treatment indicators parameter	
Conference at OLE accept. ind.	Conference acceptance ind.	

accept conference request (default)reject conference request	no indicationaccept conference requestreject conference request	
	REL, busy cause	<u></u>
Call completion treatment indicator	Diagnostig field	
-accept CCBS service request (default)	 CCBS possible 	
-reject CCBS service request	 CCBS not possible 	

A.4AssistRequestInstructions operation

If an IAM is received at an assisting SSP containing a gsmSSF or an IP containing a gsmSRF then an AssistRequestInstructions operation is sent to the gsmSCF. The correlationID parameter in the AssistRequestInstructions operation can contain:

- a) the CorrelationID digits extracted from the IAM Called Party Number,
- b) the whole Called Party Number received in the ISUP IAM (CorrelationID digits extracted at gsmSCF),
- c) the contents of the ISUP IAM CorrelationID parameter

In the case where the gsmSCF and the assisting gsmSSF are both in the HPLMN and ISUP 97 is supported then any of these mechanisms may be used.

In the case where the gsmSCF and the assisting gsmSSF are both in the HPLMN and ISUP 97 is not supported then mechanisms a) and b) may be used.

In the case where the gsmSCF is in the HPLMN and the assisting gsmSSF is in the VPLMN then only mechanism b) may be used when an all-ISUP 97 signalling path cannot be guaranteed. Mechanism a) may be used if bilateral agreements on the format of the information transferred in the ISUP IAM Called Party Number are defined between the HPLMN and VPLMN.

In the case where the gsmSCF is in the HPLMN and the assisting gsmSSF is in the VPLMN then mechanism c) only may be used if an all-ISUP 97 signalling path can be guaranteed between the HPLMN and the VPLMN.

A.5ConnectToResource operation

On receipt of a ConnectToResource operation from the gsmSCF the the IP is connected to the incoming call, to facilitate User Interactive dialogue with the user.

If the User Interactive dialogue is to be performed at a forwarding MSC or GMSC then an ACM message shall be sent to the preceding exchange. The encoding of the backward call indicators in the ACM is specified in 3G TS 29.012 [24], with the Optional Backward Call Indicators indicating 'in-band information or an appropriate pattern is now available'.

If the User Interactive dialogue is to be performed at a forwarding MSC or GMSC then when the IP indicates through-connection and the ConnectToResource operation indicates that a bothway throughconnection is required an ANM message shall be sent to the preceding exchange if answer has not previously been sent. As a network operator/equipment vendor option a CPG message may be sent if ANM has already been sent.

A.6EstablishTemporaryConnection operation

On receipt of an EstablishTemporaryConnection operation from the gsmSCF then if the triggering of the CAMEL service was made for a mobile terminating or forwarded call an ACM message shall be sent to the preceding exchange. The encoding of the backward call indicators in the ACM is specified in 3G TS 29.012 [24. In addition, an ISUP IAM shall be sent to the succeeding exchange.

Table A.5 illustrates the mapping of parameters received in the EstablishTemporaryConnection operation to parameters sent in the IAM message to the succeeding exchange. On sending of the IAM the awaiting address complete timer is started. If the timer expires the call is released in both directions and an appropriate indication is returned to the calling subscriber.

Table A.5

CAP operation EstablishTemporaryConnection (Note 1)	ISUP message IAM
assistingSSPIPRoutingAddress	Called party number
correlationID	Correlation id (note 1)
scfld	gsmSCF id (note 1)

NOTE 1: These optional parameters may be absent, i.e. they are only mapped, if received. If they are received and cannot be mapped then an error is sent to the gsmSCF as detailed in Section 9.15

NOTE 2: The AssistingSSPIPRoutingAddress parameter may also include a Hex B digit, in order to delineate the boundary between digits used for routing and digits forming part of the SCFiD and/or CorrelationID.

Except for the Called Party Number the remaining mandatory IAM parameters are set as follows:

a) Nature of connection indicators

Satellite indicator: set as in an Originating MSC,

Continuity check indicator: set as in Originating MSC, Echo control device indicator: set as in Originating MSC

b) Forward Call Indicators

National/international call indicator: set as in Originating MSC,

End-to-end method indicator: 00 (no end-to-end method available),
Interworking indicator: 0 (no interworking encountered),

End-to-end information indicator: 0 (no end-to-end information available),

ISDN User Part indicator: 1 (ISDN User Part used all the way), ISDN User Part preference indicator: 00 (ISDN User Part preferred all the way),

ISDN User Part preference indicator: 00 (ISDN User Part preferred all the way), ISDN access indicator: 0 (originating access non-ISDN),

SCCP method indicator: 00 (no indication)

c) Calling Party's Category

00001010 (ordinary subscriber)

d) Transmission Medium Requirement

00000011 (3.1 kHz audio)

The ISUP IAM optional parameter Propagation Delay Counter is set as in an Originating MSC

A.7ReleaseCall operation

Upon receipt of the ReleaseCall operation, the GMSC/gsmSSF (VMSC/gsmSSF) sends REL messages in both directions. The cause indicators parameter contains the releaseCallArg parameter of the ReleaseCall operation.

N2A000245 Rev N2A000211

Document Rev N2A000089 e.g. for 3GPP use the format TP-99xxx or for SMG, use the format P-99-xxx

3GPP N2 Meeting Sofia Antipolis, France, 21-25 Feb 2000

	(CHANGE	REQI	JEST				ile at the bottom of t to fill in this form co	
		29.078	CR	038r	2	Curren	t Versi	on: 3.2.0	
GSM (AA.BB) or 30	G (AA.BBB) specificat	ion number↑		↑ C	R number a	as allocated	by MCC s	support team	
For submission	neeting # here↑	for a for info		X	6 ' 'I		strate -strate		only)
Proposed chang	ge affects:	(U)SIM	ME		UTRAN	•	//пр.здрр.о	Core Networ	
Source:	CN WG2						Date:	25 Feb 2000)
Subject:	Addition of C	onnected number	er treatm	nent indic	ator				
Work item:	CAMEL Phas	se 3							
(only one category shall be marked with an X)	Connected n	nodification of feadification umber treatmen	ature t indicate	or is usec	d to indic	cate treat			X
<u>change:</u>	information s included in Ir	ch can be seen t hall be containe hitialDP, Connec mporary Connec	d in the t	Service in ect To Re	nteractio souce, 0	n indicat Continue	tor two With A	IE which is Argument,	
Clauses affecte	<u>d:</u> 5								
Other specs affected:	Other 3G core Other GSM co MS test specif BSS test spec O&M specifica	re specifications ications ifications		 → List of 	CRs: CRs: CRs:	23.078-0	064r1		
Other comments:									

*** First Modified Part (in clause 5.1) ***

```
CollectedInfo
                                             ::= CHOICE {
                            [0] CollectedDigits
    collectedDigits
                                             ::= ENUMERATED {
{\tt ConnectedNumberTreatmentInd}
    noINImpact (0),
    presentationRestricted (1),
    presentCalledINNumber (2),
    presentCallINNumberRestricted (3)
   This parameter is used to suppress or to display the connected number.
CorrelationID {PARAMETERS-BOUND : bound}
-- used by gsmSCF for correlation with a previous operation.
-- Refer to clause xx for a description of the procedures associated with this parameter.
```

*** Next Modified Part (in clause 5.1) ***

```
::= SEOUENCE {
ServiceInteractionIndicatorsTwo
    {\tt forwardServiceInteractionInd}
                                           [0] \underline{F} forward Service Interaction Ind
                                                                                            OPTIONAL,
    -- applicable to operations IDP, CON.
    backwardServiceInteractionsInd
                                           [1] BackwardServiceInteractionInd
                                                                                       OPTIONAL,
     -- applicable to operations IDP, CON.
    {\tt bothwayThroughConnectionInd}
                                            [2] BothwayThroughConnectionInd
                                                                                       OPTIONAL
    {\tt connectedNumberTreatmentInd}
                                           ConnectedNumberTreatmentInd DEFAULT presentCalledINNumber,
    holdTreatmentIndicator
                                            [50] OCTET STRING (SIZE(1))
                                                                                   OPTIONAL,
     -- acceptHoldRequest
                               'xxxx xx01'B
                             'xxxx xx10'B
    -- rejectHoldRequest
    -- network default is accept hold request
    {\tt cwTreatmentIndicator}
                                                    OCTET STRING (SIZE(1))
    -- acceptCw 'xxxx xx01'B
    -- rejectCw 'xxxx xx10'B
    -- network default is accept cw
    ectTreatmentIndicator
                                           [52]
                                                    OCTET STRING (SIZE(1))
                                                                                        OPTIONAL,
    -- acceptEctRequest 'xxxx xx01'B
-- rejectEctRequest 'xxxx xx10'B
    -- network default is accept ect request
    }
ServiceKev
                                                             ::= Integer4
```

*** Next Modified Part (in clause 11) ***

11.19.3 ContinueWithArgument Procedure

11.19.4 General description

This operation is used to request the SSF to proceed with call processing at the DP at which it previously suspended call processing to await SCF instructions. It is also used to provide additional service related information to a User (Called Party or Calling Party) whilst the call processing proceeds.

In general all parameters which are provided in a ContinueWithArgument operation to the gsmSSF shall replace the corresponding signalling parameter in the CCF, in accordance with [Error! Bookmark not defined.] and shall be used for subsequent call processing. Parameters which are not provided by the ContinueWithArgument operation shall retain their value (if already assigned) in the CCF for subsequent call processing.

11.19.4.1 Parameters

- alertingPattern:

See ITU-T Recommendation Q.1290 [Error! Bookmark not defined.] It only applies if the network signalling support this parameter or if gsmSSF is the terminating local exchange for the subscriber.

callingPartysCategory:

This parameter indicates the type of calling party (e.g., operator, pay phone, ordinary subscriber).

- originalCalledPartyID:

See EN 300 356-1 [Error! Bookmark not defined.] Original Called Number signalling information. The use of this parameter in the context of the "Connect" operation is to be specified by the network operator. For CAMEL this parameter carries the dialled digits if the call is forwarded by the gsmSCF.

- redirectingPartyID:

This parameter, if present, indicates the last directory number the call was redirected from.

- redirectionInformation:

See ITU-T Recommendation Q.763 [Error! Bookmark not defined.] Redirection Information signalling information.

- genericNumbers:

This parameter allows the gsmSCF to modify the GenericNumber information received from the gsmSSF, if any. Also, it allows the gsmSCF to precise a Generic Number information to the gsmSSF if the gsmSSF has not preciously done so.

- suppressionOfAnnouncement:

This parameter indicates that announcements and tones which are played in the exchange at non-successful call set-up attempts shall be suppressed.

- naCarrierInformation:

This parameter contains carrier identification code and carrier selection type to be used by gsmSSF for routing a call to a carrier.

- naOliInfo:

This parameter contains originating line information which identifies the charged party number type to the carrier.

- naChargeNumber:

This parameter identifies the chargeable number for the usage of a carrier.

- cug-Interlock

This parameter uniquely identifies a CUG within a network.

- cug-OutgoingAccess
 - This parameter indicates if the calling user has subscribed to the outgoing access inter-CUG accessibility subscription option.
- serviceInteractionIndicatorsTwo:

This parameter contains indicators which are exchanged between the gsmSSF and the gsmSCF to resolve interactions between IN based services and network based services.

*** Next Modified Part (in Annex A) ***

A.3 Connect operation

On receipt of a Connect operation from the gsmSCF the called party number used for routing is derived from the destinationRoutingAddress (see Table A.3). If the triggering of the CAMEL service was made for a mobile terminating or forwarded call, an ACM message shall be sent to the preceding exchange. The encoding of the backward call indicators in the ACM is specified in 3G TS 29.012 [24].

Table A.2-3 illustrates the mapping of parameters received in the Connect operation to parameters sent in the IAM message to the succeeding exchange. Parameters which were received in the IAM and are not replaced by parameters of the Connect operation are treated according to the normal procedures.

On sending of the IAM the awaiting address complete timer is started. If the timer expires the call is released in both directions and an appropriate indication is returned to the calling subscriber.

CAP operation ISUP message Connect (Note 1) IAM destinationRoutingAddress Called party number originalCalledPartyID Original called number callingPartysCategory Calling party's category redirectingPartyID Redirecting number redirectionInformation Redirection information genericNumbers Generic number (Note 2) cliPresentationIndicator Address presentation restricted indicator in Calling Party

Number

Table A.3

NOTE 1: Optional parameters may be absent, i.e. they are only mapped, if received.

NOTE 2: The set of generic numbers received in the generic Numbers parameter is mapped to the appropriate number of Generic Number parameters in the ISUP IAM. This shall be performed irrespective of the value of the screening indicator in the ISUP calling party number.

Table A.4: Mapping of the CAP Connect operation serviceInteractionIndicatorsTwo to ISUP

<u>CAPINAP</u>	ISUP parameter in				
ServiceInteractionIndicators	ACM/CPG/CON/ANM	IAM			
Call to be diverted indicator		Call diversion treatment indicators parameter Call to be diverted indicator			
call diversion allowed (default)call diversion not allowed		no indication call diversion allowed call diversion not allowed			

Conference at DLE accept. ind. – accept conference request (default) – reject conference request		Conference treatment indicators parameter Conference acceptance ind. - no indication - accept conference request - reject conference request
Conference at OLE accept. ind. – accept conference request (default) – reject conference request	Conference treatment indicators parameter Conference acceptance ind. - no indication - accept conference request - reject conference request	
Connected number treatment indicator - no impact - presentation restricted - present called IN number (default) - present called IN number restricted	Note 3	

NOTE 3:

If 'no impact' was received in the CAP serviceInteractionIndicatorsTwo (connected number treatment indicator), then a connected number parameter and a generic number parameter 'additional connected number' are passed on unchanged.

If 'presentation restricted' was received in the CAP serviceInteractionIndicatorsTwo, then

- a) <u>If a connected number parameter has been received in the ANM or CON message, the address presentation restricted indicator is set to 'presentation restricted'.</u>
- b) If a generic number parameter 'additional connected number' has been received in the ANM or CON message, the address presentation restricted indicator is set to 'presentation restricted'.
- c) If a redirection number parameter has been received, a redirection number restriction parameter is sent in the ANM message with bits AB set to 'presentation restricted'.

If 'present called IN number' was received in the CAP serviceInteractionIndicatorsTwo, then

a) If a connected number parameter has been received in the ANM or CON message, the connected number parameter is modified as follows:

nature of address indicator and numbering plan indicator are encoded as received in the called party number of the IAM message,

address presentation restricted indicator: 00 (presentation allowed),

address signals:

as received in the called party number and possible

<u>subsequent number parameters, until the ACM message</u> was sent.

- b) A generic number parameter 'additional connected number' is deleted from the message, if applicable,
- c) A redirection number parameter is deleted from the relevant messages, if applicable.

If 'present called IN number restricted' was received in the CAP serviceInteractionIndicatorsTwo, then

a) If a connected number parameter has been received in the ANM or CON message, the connected number parameter is modified as follows:

nature of address indicator and numbering plan indicator are encoded as received in the called party number of the IAM message,

address presentation restricted indicator: 01 (presentation restricted),

address signals:

as received in the called party number and possible subsequent number parameters, until the ACM message was sent.

- b) A generic number parameter 'additional connected number' is deleted from the message, if applicable,
- c) A redirection number parameter is deleted from the relevant messages, if applicable.

3GPP/SMG Meeting #2 Sophia Antipolis, France, 21-25 Feb 2000

Document N2A000238 (revision of Tdoc N2A00-0137)

CHANGE REQUEST										
			29.0	78	CR	042	r1	Current Vers	ion: 3.2.0	
For submission	n to	cN#7	fo		proval mation	X		strate non-strate		
Proposed change affects: (U)SIM ME UTRAN / Radio Core Network X							X			
Source:		CN WG2						<u>Date:</u>	25-02-2000	
Subject:		Corrections	to CAP ASI	N.1 syr	ntax					
Work item:		CAMEL Ph	ase 3							
, [F A B C D	Addition of	modification			ırlier rele		X Release:	Phase 2 Release 96 Release 97 Release 98 Release 99 Release 00	X
Reason for change:		N2A00-001 0049, -0050 These Tdoo 21 January	n Tdocs: 0, -0021, -00 0, -0052, -00 cs were pres 2000.	040, 00 55, -00 ented	041, -0 064, -0 and dis	042, -00 066, -00 scussed	43, -004 90. in the 3	ters 1 to 9 of 3G 4, -0045, -0046 GPP-CN2 meet Tdocs N2A00-0	, -0047, -0048, ing in Kyoto, 17	_
Clauses affecte	ed:	Chapte	ers 2 - 9							
Other specs affected:	M B C	other GSM of IS test spec SS test spec I&M specific	ecifications cations	ations		ightarrow List $ m 0$ $ ightarrow$ List $ m 0$ $ ightarrow$ List $ m 0$ $ ightarrow$ List $ m 0$	of CRs: of CRs: of CRs: of CRs:			
Other comments:	T -	In Apply0		RS, the	e minin	num valu		n the present Cl axTransferredV		

This is in line with circuit switched behaviour.

parameter on main level of CancelGPRSArg.

The argument for CancelGPRS was incorrect. Parameter pDPID shall be an optional

Parameter 'volumeTariffSwitchInterval' on main level of 'TransferredVolume' (used in

ChargingResult in operation ApplyChargingReportGPRSArg) shall be

'volumeIfTariffSwitch'.

*** First Modified Section ***

2 References

References may be made to:

- a) specific versions of publications (identified by date of publication, edition number, version number, etc.), in which case, subsequent revisions to the referenced document do not apply; or
- b) all versions up to and including the identified version (identified by "up to and including" before the version identity); or
- c) all versions subsequent to and including the identified version (identified by"onwards" following the version identity); or
- d) publications without mention of a specific version, in which case the latest version applies.

A non-specific reference to an ETS shall also be taken to refer to later versions published as an EN with the same number.

2.1 Normative references

2.1	Normative references
[1]	ETR 186-2:"Intelligent Network (IN); Interaction between IN Application Protocol (CAP) and Integrated Services Digital Network (ISDN) signalling protocols; Part 2: Switching signalling requirements for IN Capability Set 2 (CS2) service support in a Narrowband ISDN (N-ISDN) environment".
[2]	ETS 300 008-1:"Integrated Services Digital Network (ISDN); Signalling System No.7; Message Transfer Part (MTP) to support international interconnection; Part 1: Protocol specification [ITU-T Recommendations Q.701 (1993), Q.702 (1988), Q.703 to Q.706 (1993), modified]".
[3]	ETS 300 009-1:"Integrated Services Digital Network (ISDN); Signalling System No.7; Signalling Connection Control Part (SCCP) (connectionless and connection-oriented class 2) to support international interconnection; Part 1: Protocol specification [ITU-T Recommendations Q.711 to Q.714 and Q.716 (1993), modified]".
[4]	ETS 300 121:"Integrated Services Digital Network (ISDN); Application of the ISDN User Part (ISUP) of CCITT Signalling System No.7 for international ISDN interconnections (ISUP version 1)".
[5]	EN 300 196-1: "Integrated Services Digital Network (ISDN); Generic functional protocol for the support of supplementary services; Digital Subscriber Signalling System No. one (DSS1) protocol; Part 1: Protocol specification".
[6]	ETS 300 287-1:"Integrated Services Digital Network (ISDN); Signalling System No.7; Transaction Capabilities (TC) version 2; Part 1: Protocol specification [ITU-T Recommendations Q.771 to Q.775 (1993), modified]".
[7]	ETS 300 348:"Intelligent Network (IN); Physical plane for intelligent network Capability Set 1 (CS1) [ITU-T Recommendation Q.1215 (1993)]".
[8]	EN 300 356-1:"Integrated Services Digital Network (ISDN); Signalling System No.7; ISDN User Part (ISUP) version 3 for the international interface; Part 1: Basic services [ITU-T Recommendations Q.761 to Q.764 (1997), modified]".

- [9] ETS 300 374-1:"Intelligent Network (IN); Intelligent Network Capability Set 1 (CS1); Core Intelligent Network Application Protocol (CAPINAP); Part 1: Protocol specification".
- [10] EN 300 403-1:"Integrated Services Digital Network (ISDN); Digital Subscriber Signalling System No. one (DSS1) protocol; Signalling network layer for circuit-mode basic call control; Part 1: Protocol specification [ITU-T Recommendation Q.931 (1993), modified]".
- [11] EN 301 070-1:"Integrated Services Digital Network (ISDN); Signalling System No.7; ISDN User Part (ISUP) version 3 interactions with the Intelligent Network Application Part (CAP); Part 1: Protocol specification [ITU-T Recommendation Q.1600 (1997), modified]".
- [12] 3G TS 24.008:"Digital cellular telecommunications system (Phase 2+); Mobile radio interface layer 3 specification (3G TS 24.008)".

3G aa.bbb Version x.y.z (YYYY-MM)

- [13] 3G TS 29.002: "Digital cellular telecommunications system (Phase 2+); Mobile Application Part (MAP) specification (3G TS 29.002)". [14] ISO 639 (1988): "Code for the representation of names of languages". ISO 9545 (1989): "Information technology - Open Systems Interconnection - Application Layer structure". [15] [16] ITU-T Recommendation Q.71:"ISDN circuit mode switched bearer services". [17] ITU-T Recommendation Q.700: "Introduction to CCITT Signalling System No.7". [18] ITU-T Recommendation Q.710: "Signalling System No.7 - Simplified MPT version of small systems". ITU-T Recommendation Q.762:"General function of messages and signals of the ISDN user part of signalling [19] system no.7". ITU-T Recommendation Q.763:"Formats and codes of the ISDN user part of Signalling System No.7". [20] ITU-T Recommendation Q.767: "Application of the ISDN user part of CCITT Signalling System No.7 for [21] international ISDN interconnections [22] ITU-T Recommendation Q.850: "Usage of cause and location in the digital subscriber signalling system no.1 and the signalling system no.7 ISDN user part". ITU-T Recommendation Q.932:"Digital subscriber Signalling System No.1 (DSS 1) - Generic procedures for the [23] control of ISDN supplementary services". ITU-T Recommendation Q.1224: "Distributed functional plane for intelligent network CS2". [24] ITU-T Recommendation Q.1225: "Physical plane for intelligent network CS2". [25] ITU-T Recommendation Q.1228:"Interface ITU-T Recommendation for intelligent network CS2". [26] ITU-T Recommendation Q.1290: "Glossary of terms used in the definition of intelligent networks". [27] ITU-T Recommendation Q.1400: "Architecture framework for the development of signalling and organization, [28] administration and maintenance protocols using OSI principles". [29] CCITT Recommendation X.208:"Specification of Abstract Syntax Notation One (ASN.1)". [30] CCITT Recommendation X.209: "Specification of basic encoding rules for Abstract Syntax Notation One (ASN.1)". CCITT Recommendation X.219:"Remote operations: Model, notation and service definition". [31] CCITT Recommendation X.229:"Remote operations: Protocol specification". [32] ITU-T Recommendation X.680 ASN.1:"Information technology – Abstract Syntax Notation One (ASN.1): [33] Specification of basic notation". ITU-T Recommendation X.690: "ASN.1 encoding rules: Specification of Basic Encoding Rules (BER), [34] Canonical Encoding Rules (CER) and Distinguished Encoding Rules (DER)". [35] ITU-T Recommendation X.831:"Information technology – Open Systems Interconnection – Generic upper layers security: Security Exchange Service Element (SESE) service definition". ITU-T Recommendation X.832:"Information technology – Open Systems Interconnection – Generic upper layers [36] security: Security Exchange Service Element (SESE) protocol specification".
- [38] ES 201 296: "Integrated Services Digital Network (ISDN); Signalling System No.7; ISDN User Part (ISUP); Signalling aspects of charging".
 [39] EN 301 140.5 "Intelligent Network (IN): Intelligent Network Application Protocol (INAP): Capability Set 2.

[37]

model and notation".

ITU-T Recommendation X.880 | ISO/IEC 9072-1:"Information technology – Remote Operations: Concepts,

[39] EN 301 140-5 "Intelligent Network (IN); Intelligent Network Application Protocol (INAP); Capability Set 2 (CS2); Part 1: Protocol Specification".

[40]	ANSI T1.112-1996: "American National Standards for Telecommunications—Signalling System Number 7
	(SS7) – Signalling Connection Control Part (SCCP)".
[41]	CCITT Recommendation Q.713: "Specifications of Signalling System No.7; SCCP formats and codes".
[42]	3G TS 23.078:" Customised Applications for Mobile network Enhanced Logic (CAMEL) Phase 3 - Stage 2".

*** Next Modified Section ***

4 Interface specification for telecommunication services

4.1 General

4.1.1 Definition methodology

The definition of the protocol can be split into three sections:

- the definition of the Single Association Control Function (SACF)/Multiple Association Control Function (MACF) rules for the protocol;
- the definition of the operations transferred between entities;
- the definition of the actions taken at each entity.

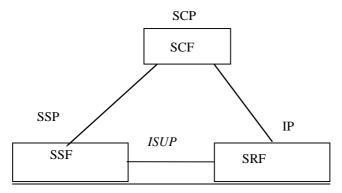
The SACF/MACF rules are defined in prose. The operation definitions are in Abstract Syntax Notation One (ASN.1), see CCITT Recommendations X.208 [Error! Bookmark not defined., ITU-T Recommendation X.680 [Error! Bookmark not defined.), and the actions are defined in terms of state transition diagrams. Further guidance on the actions to be performed on receipt of an operation can be gained from the description of the relevant information flow in ITU-T Recommendation Q.1224 [Error! Bookmark not defined..

The CAMEL Application Protocol (CAP) is a ROS Element (ROSE) user protocol (see CCITT Recommendation X.219 [Error! Bookmark not defined. and CCITT Recommendation X.229). The ROSE protocol is contained within the component sublayer of Transaction Capabilities Application Part (TCAP) (see ETS 300 287-1) and Digital Subscriber Signalling System No One (DSS1) (ITU-T Recommendation Q.932). At present the ROSE Application Protocol Data Units (APDUs) are conveyed in transaction sublayer messages in Signalling System no. 7 (SS7) and in the EN 300 403-1 REGISTER, FACILITY and call control messages in DSS1. Other supporting protocols may be added at a later date.

The CAP (as a ROSE user) and the ROSE protocol have been specified using ASN.1 (see ITU-T Recommendation X.680). The encoding of the resulting Protocol Data Units (PDUs) should use the Basic Encoding Rules (see ITU-T Recommendation X.690).

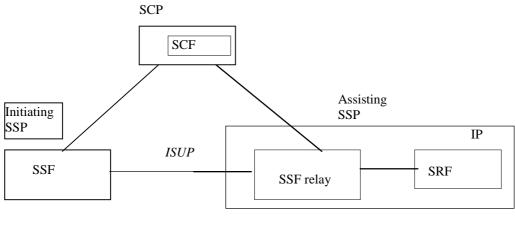
4.1.2 Example physical scenarios

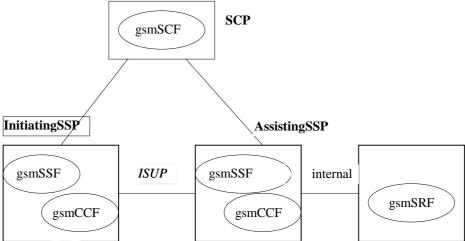
The reader is referred to Intelligent Network Capability Set 1 (CS1) Core INAP [149] for details of the example physical scenarios.



Scenario 1, Direct Path To IP (Ref. CS1 cases b) & d))

Figure 1 (continued): Scenarios





Scenario 2a, Connection to IP via an Assisting SSF with relay function; IP co-located with Assisting gsmSSF (Ref. CS1 case c))

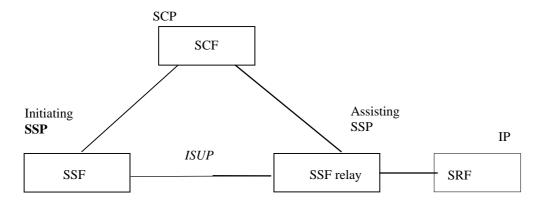
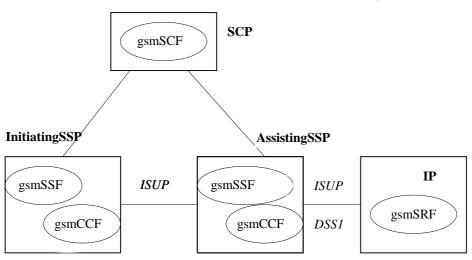
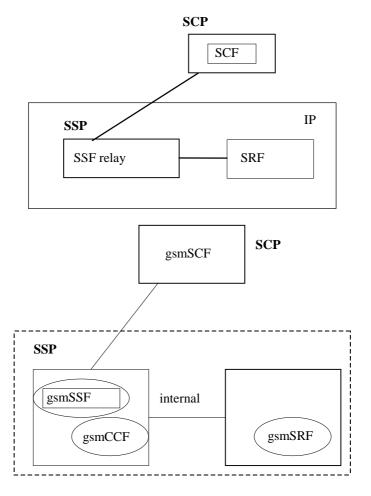


Figure 1 (continued): Scenarios

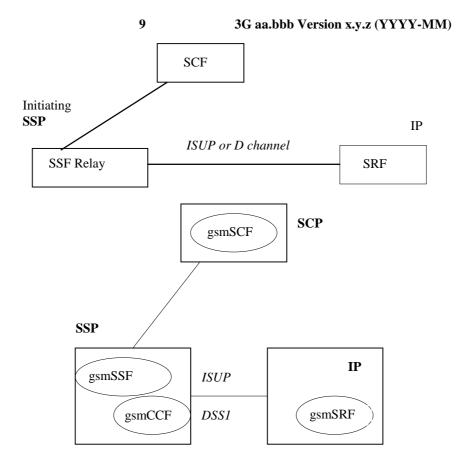


Scenario 2b : Connection to IP via an Assisting SSF with relay function; IP not co-located with Assisting gsmSSF (Ref CS1 case c))

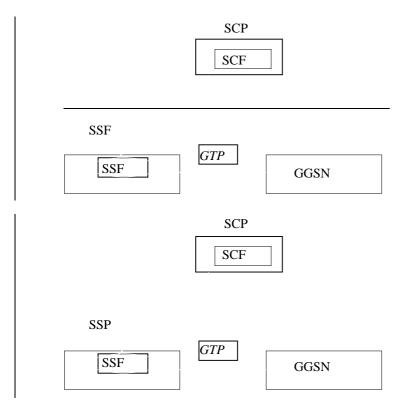


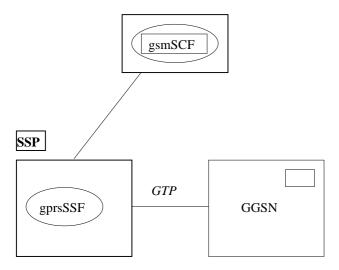
Scenario 3, Connection to IP with relay function; IP co-located with gsmSSF (Ref CS1 case a))

Figure 1 (continued): Scenarios



Scenario 4, Connection to IP with relay function; IP not co-located with gsmSSF (Ref CS1 case a))





Scenario 5, GPRS interworking. No connection to IP

Figure 1 (concluded): Scenarios

The following table summarises the scenarios and corresponding interface connections that shall be supported by the CAP protocol. The following terms used in the table are defined as follows:

Basic: Fully defined in CAP and may be used between any two network operators supporting CAP

Bilateral: Additional clarifications of CAP capabilities between network operators and/or equipment vendors are necessary in order for CAP to be used between any two network operators supporting CAP.

Direct: This refers to the case where CAP operations are exchanged between the gsmSRF and the gsmSCF via a transaction-level relationship established directly between the gsmSRF and the gsmSCF.

Relay: This refers to the case where CAP operations are exchanged between the gsmSRF and the gsmSCF via two transaction-layer relationships. These relationships are:

- gsmSCF to/from gsmSSF,
- gsmSSF to/from gsmSRF.

The gsmSSF sends operations it receives from the gsmSCF to the gsmSRF, and operations it receives from the gsmSRF to the gsmSCF. This is done without unpacking (and thus processing) of the relayed operations.

The gsmSSF function referred to in the table is always located in an MSC or GMSC.

The gprsSSF function is always located in a SGSN node.

Table 1

<u>Scenario</u>	Interface Support				
			T.		
	gsmSSF	gsmSSF	gsmSSF	gsmSRF	assisting SSF
	to/from	to/from	to/from	to/from	to/from
Scenario 1	gsmSCF	gsmSRF	assisting SSF	gsmSCP	gsmSCF
Scenario i					
gsmSRF in IP connected to gsmSSF	See Note 1	See Note 2	<u>_</u>	See Notes 3	<u>-</u>
in MSC/GMSC via ISUP and accessed		<u> </u>	_	and 6.	
by gsmSCF through direct Signalling					
System No.7 Connection				For gsmSRF in	
				VPLMN see	
				Note 4; For gsmSRF in	
				HPLMN see	
				note 5	
Scenario 2a					
assisting gsmSSF in MSC/GMSC	See Note 1	<u>-</u>	See Note 2	=	See Note 3
connected to gsmSSF in MSC/GMSC	For gsmSRF in				
via ISUP. Assisting gsmSSF is accessed by gsmSCF through direct	VPLMN see Notes 4 and 6;				
Signalling System No.7 Connection.	For gsmSRF in				
<u> </u>	HPLMN see				
gsmSRF is co-located with assisting	note 5 and 6				
gsmSSF and accessed (by gsmSCF)					
by relay via assisting gsmSSF over an					
internal nodal interface Scenario 2b					
Scenario 20					
assisting gsmSSF in MSC/GMSC	See Note 1		See Note 2	_	See Note 3
connected to gsmSSF in MSC/GMSC					
via ISUP. Assisting gsmSSF is					
accessed by gsmSCF through direct					
Signalling System No.7 Connection					
gsmSRF is in IP connected to	See Notes 4	See Notes 4			
assisting gsmSSF and accessed (by	and 6	and 6			
gsmSCF) by relay through ISUP or					
DSS1 via assisting SSF					
Scenario 3					
gomCDE is as located with a gomCCC	For gom CDF :-				
gsmSRF is co-located with a gsmSSF in an MSC/GMSC and accessed by	VPLMN see	 -	 -	 -	<u> -</u>
relay via gsmSSF over an internal	Notes 4; For				
nodal interface	gsmSRF in				
	HPLMN see				
	notes 5 and 6				
Scenario 4					
gsmSRF in IP connected to gsmSSF	See Notes 4	See Notes 4	_		_
and accessed by gsmSCF by relay	and 6	and 6	 -	 -	<u> </u>
through ISUP or DSS1 via gsmSSF	<u> </u>	una o			
Inrough ISUP or DSS1 via gsmSSF					

- NOTE 1: Basic for establishment of interface when CorrelationID and SCFiD are transferred in the

 AssistingSSPIPRoutingAddress. Bilateral when CorrelationID and SCFiD are transferred by other means than in the AssistingSSPIPRoutingAddress.
- NOTE 2: Basic for establishment of interface when CorrelationID and SCFiD are transferred in the Called Party Number.

 Bilateral when CorrelationID and SCFiD are transferred by other means than in the Called Party Number.
- NOTE 3: Basic when the full Called Party Number received in VPLMN or HPLMN is transferred on its own in the AssistRequestInstructions operation CorrelationID parameter to a gsmSCF in HPLMN.
 - Bilateral when CorrelationID is extracted from Called Party Number in HPLMN/VPLMN and transferred on its own in AssistRequestInstructions CorrelationID field to a gsmSCF in HPLMN.

- NOTE 4: Bilateral for the playing of announcements via elementaryMessageIDs and variableMessages, playing of tones and the collection of DTMF digits.
- NOTE 5: Basic for the playing of announcements via elementaryMessageIDs and variableMessages, playing of tones and the collection of DTMF digits.
- NOTE 6: Bilateral for the playing of announcements via text to speech translation, translation of DTMF digits via speech to caller and the translation of voice to digits.

4.1.32 CAP protocol architecture

Many of the terms used in this clause are based on the OSI application layer structure as defined in ISO 9545.

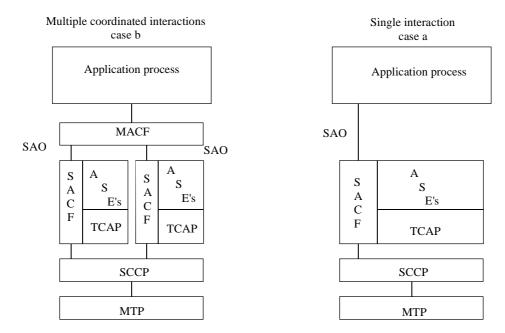
The CAP protocol architecture is illustrated in figure 4-9.

A PE has either single interactions (case a) or multiple co-ordinated interactions (case b) with other PE.

In case a, SACF provides a co-ordination function in using ASE's, which includes the ordering of operations supported by ASE(s), (based on the order of received primitives). The Single Association Object (SAO) represents the SACF plus a set of ASE's to be used over a single interaction between a pair of PE's.

In case b, MACF provides a co-ordinating function among several SAO's, each of which interacts with an SAO in a remote PE.

Each ASE supports one or more operations. Description of each operation is tied with the action of corresponding FE modelling (see ITU-T Recommendation Q.1224 and clause 12-18 of the present document). Each operation is specified using the OPERATION macro described in figure 4-10.



Note: CAP is the collection of all specifications in ASEs

Figure 4-9: CAP protocol architecture

13

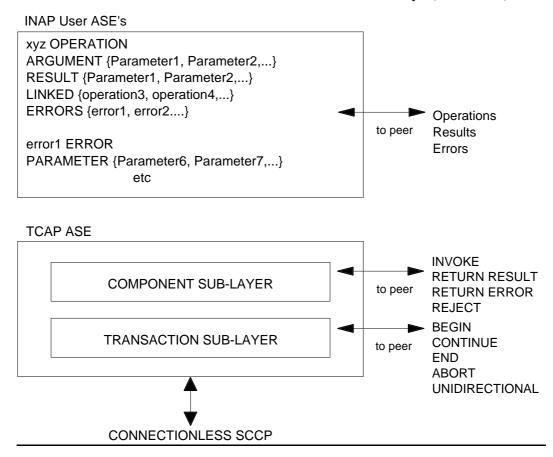


Figure 4-10: Operation description

The use of the Application Context (AC) negotiation mechanism as defined in X.208[Error! Bookmark not defined. allows the two communicating entities to identify exactly what their capabilities are and also what the capabilities required on the interface should be. This should be used to allow evolution through Intelligent Network (IN) capability sets.

If the indication of a specific AC is not supported by a pair of communicating FEs, some mechanism to pre arrange the context needs to be supported.

4.1.3 CAP addressing

CAMEL Applications Part (CAP) makes use of the services offered by the Signalling Connection Control Part (SCCP).

The following SCCP revisions are supported by CAP Version 3:

- □ Signalling Connection Control Part , Signalling System no. 7 CCITT ('Blue Book SCCP')
- □ Signalling Connection Control Part , Signalling System no. 7 ITU-T Recommendation Q.711 to Q.716 ('White Book SCCP')
- ANSI T1.112 1996 [40]: "American National Standards for Telecommunications—Signalling System Number 7 (SS7)—Signalling Connection Control Part (SCCP)".

When CAP uses White Book SCCP to send a message, and SCCP segments the message into one or more XUDT messages, then the transmission of this message may fail.

Failure will occur when the destination SCCP, or any intermediate SCCP, does not support White Book SCCP.

<u>Support of ANSI T1.112 SCCP applies only to PLMNs in North America. Interworking between a PLMN in North America and a PLMN outside North America will involve an STP to translate between ANSI SCCP and ITU T/CCITT SCCP.</u>

4.1.3.1 Sub-System Number (SSN)

The use of SSN is a network operator option and values for intra PLMN usage are network specific. A CAP SSN has been reserved for inter PLMN use, as defined in 3G TS 23.003.

4.1.3.2 Quality of service parameters

The class (class 0 or class 1) of SCCP is set as required by the application. However class 1 shall be requested by any application that can send more than 1 TCAP message to its peer (consecutive TR CONTINUE) before receiving a response from its peer (TR CONTINUE or TR END).

On receipt of a TC-RESULT-NL indication, the TC-USER shall request the transfer of a reject component using TC-U-REJECT request primitive, with the appropriate problem code (mistyped parameter).

The return option may be used if requested by the application (Network Operator to determine).

4.1.3.3 SCCP addressing

Within the GSM System there is a need to communicate between entities within the same PLMN and in different PLMNs. Using the CAMEL Application Part (CAP) for this function implies the use of Transaction Capabilities (TC) of CCITT Signalling System No. 7 and the Signalling Connection Control Part (SCCP) of either CCITT Signalling System No. 7 (for non North American PLMNs) or ANSI Signalling System No. 7 (for North American PLMNs). When the SCCP of CCITT Signalling System No. 7 is used,the format and coding of address parameters carried by the SCCP for that purpose shall comply with CCITT Recommendation Q.713 [xx] with the following restrictions:

1) Intra PLMN addressing

For communication between entities within the same PLMN, the use of SCCP addressing is network specific.

2) Inter PLMN addressing

9)	Callad	Darty	Addrage
u)	Canca	1 arty	Tidaress

_	$\mathbf{N} = \mathbf{N} + $
	bort indicator – a standardisca port shan of asea. The code point asea shan of that specifica for Crit in 30-15
	•
	23.003.
	73.1113·
	23.003,

Point Code indicator = 0;

Global title indicator - 0100 (Global title includes	translation type	numbering plan	ancoding scheme	and nature of
Olobal title maleator = 0100 (Olobal title melades	translation type,	numbering plan,	chedding scheme	and nature or
address indicator):					

- Translation type = 0 (Not used);

— Routing indicator = 0 (Routing on global title);

b) Calling Party Address

 C begun dicator - a standardised CCN shall be used	The code t	noint used shall	be that specified	for	CADir	3C TC
bort indicator – a standardisca bort sharr be used.	THE COUC P	pomi usca sman	i de mai specifica	. 101	C/11 11	130 15
			•			
02.002						
23.003:						
<u>23.003,</u>						

Point code indicator = 0;

Global title indicator = 0100 (Global title includes translation type, numbering plan, encoding scheme and nature of address indicator);

- Translation type = 0 (Not used);

<u>Routing indicator = 0 (Routing on Global Title).</u>

When the SCCP of ANSI Signalling System No. 7 is used, the format and coding of address parameters carried by the SCCP for the purpose of signalling transfer shall comply with ANSI Recommendation T1.112 [x] with the following restrictions:

1) Intra PLMN addressing

For communication between entities within the same PLMN, the use of SCCP addressing is network specific.

2) Inter PLMN addressing

a) Called Party Address

- SSN indicator = a standardised SSN shall be used. The code point used shall be that specified for CAP in 3G TS 23.003;
- Point Code indicator = 0;
- Global title indicator = 0010 (Global title includes translation type);
- the Translation Type (TT) field shall be coded according to the content of the address information as follows:

TT = 9 (decimal), if IMSI is included

TT = 14 (decimal), if MSISDN is included,

Or TT = 10 (decimal), if a Network Element address is included. (If TT=10, then Number Portability is not applicable, if TT=14, then Number Portability is applicable)

Routing indicator = 0 (Routing on global title);

b) Calling Party Address

- SSN indicator = a standardised SSN shall be used. The code point used shall be that specified for CAP in 3G TS 23.003;
- Point code indicator = 0;
- Global title indicator = 0010 (Global title includes translation type);
- the Translation Type (TT) field shall be coded according to the content of the address information as follows:

TT = 9 (decimal), if IMSI is included

TT = 14 (decimal), if MSISDN is included,

Or TT = 10 (decimal), if a Network Element address is included. (If TT=10, then Number Portability is not applicable, if TT=14, then Number Portability is applicable)

Routing indicator = 0 (Routing on Global Title).

4.1.4 Compatibility mechanisms used for CAP

4.1.4.1 Introduction

This subclause specifies the compatibility mechanisms that shall be used to ensure consistent future versions of for CAP.

Two major categories of compatibility are handled by these mechanisms:

- compatibility with the ITU-T Recommendation Q.1228 [26] version of CS2 INAP and the specification EN 301 140 -1 version [39] of CS2 INAP;
- compatibility with future versions of CAP.

There are three categories of compatibility:

The second category has three subcategories of compatibility dealt within this sub clause:

- Minor changes to CAP in future standardized versions:
 - A minor change can be defined as a change of a functionality which is not essential for the requested IN service. Where it is a modification of an existing function, it is acceptable that the addressed function is executed in either the older or the modified variant. If the change is purely additional, it is acceptable that it is not executed at all and that the peer Application Entity (AE) need not know about the effects of the change. For minor changes, a new AC is not required.
- Major changes to CAP in future standardized versions:
 A major change can be defined as a change of a functionality which is essential for the requested IN service. Where it is a modification of an existing function, both application entities shall have a shared knowledge about the addressed functional

variant. If the change is purely additional, the requested IN service will not be provided if one of the application entities does not support the additional functionality. For major changes, a new AC is required.

- Network-specific changes to CAP:
These additions may be of either the major or minor type for a service. No new AC is expected to be defined for this type of change. At the time of definition, the additions would not be expected to be included in identical form in future versions of ITU-T-Recommendationsthe 3G TS.

4.1.4.2 Definition of CAP compatibility mechanisms

4.1.4.3 Compatibility mechanism for interworking of CAP with ETSI CS2 Core INAP and ITU-T Q.1228 INAP

On receipt of an operation according to ITU-T Recommendation Q.1218Q.1228 [267] or an operation according to ETS 300 374-4EN 301 140-1 [4439] which is not part of the CAP or is part of the CAP but which contains parameters which are not part of the CAP:

- the gsmSSF, gsmSCF, assistingSSF and gsmSRF shall apply the normal error handling for unknown operations or parameters, i.e. the normal error handling procedures as specified in Clause 10 shall be followed;
- the gsmSCF shall apply the normal error handling for unknown operations or parameters except for parameters in the InitialDP operation. All parameters specified in ITU T Recommendation Q.1218 [7] and in ETS 300 374 1 [14] for InitialDP shall be known by the gsmSCF, those not included in the CAP shall be ignored.

Tagging of CAP additions to ITU-T Recommendation Q.1218Q.1228 [726] and ETS 300 374 1EN 301 140-1 [1439] are specified from 50 to 59.

4.1.4.4 Procedures for major additions to CAP

In order to support the introduction of major functional changes, the protocol allows a synchronization between the two applications with regard to which functionality is to be performed. This synchronization takes place before the new function is invoked in either application entity, in order to avoid complicated fall-back procedures. The solution chosen to achieve such a synchronization is use of the AC negotiation provided in ETS 300 287 [63].

4.1.4.5 Procedures for minor additions to CAP

The extension mechanism marker shall be used for future standardized minor additions to CAP. This mechanism implements extensions by including an "extensions marker" in the type definition. The extensions are expressed by optional fields that are placed after the marker. When an entity receives unrecognized parameters that occur after the marker, they are ignored (see ITU-T Recommendation X.680 [3318]).

4.1.4.6 Procedures for inclusion of network specific additions to CAP

This mechanism is based on the ability to explicitly declare fields of any type via the Macro facility in ASN.1 at the outermost level of a type definition. It works by defining an "ExtensionField" that is placed at the end of the type definition. This extension field is defined as a set of extensions, where an extension can contain any type. Each extension is associated with an identification that unambiguously identifies the extension. Refer to ITU-T Recommendation Q.1400 [288] for a definition of this mechanism.

4.1.7 Definition And Usage Of LegID

4.1.7.1 Definition Of LegID

In CAP V.3, two types of LegID may be exchanged between the gsmSCF and the gsmSSF. These are:

- Sending Side LegID, and
- Receiving Side LegID

Sending Side LegID is always used in operations sent from the gsmSCF to the gsmSSF, and Receiving Side LegID is always used in operations sent from the gsmSSF to the gsmSCF.

4.1.7.2 Allocation Of LegID

For all operations containing a LegID;

- LegID = 1 shall always refer to the Calling Party, more specifically that party in the call present when InitialDP is sent to the gsmSCF,
- LegID = 2 shall always refer to the Called Party, more specifically that party in the call created as a result of the Connect,
 Continue or ContinueWithArgument operations.

4.2 SACF/MACF rules

4.2.1 Reflection of TCAP AC

TCAP AC negotiation rules require that the proposed AC, if acceptable, is reflected in the first backwards message.

If the AC is not acceptable, and the TC-User does not wish to continue the dialogue, it may provide an alternate AC to the initiator which can be used to start a new dialogue.

NOTE: If the gsmSSF provides an AC which is not acceptable to the gsmSCF, then an alternate AC shall not be returned. If the AC presented to the gsmSCF is not acceptable then this is most probably due to an error in subscriber data provisioning or an error at the gsmSSF.

TCAP AC negotiation applies only to the gsmSCF interfaces.

Refer to EN 300 287 [6] the ITU T Recommendations Q.77 X Series (*Transaction capabilities application part*) for a more detailed description of the TCAP AC negotiation mechanism.

4.2.2 Sequential/parallel execution of operations

In some cases it may be necessary to distinguish whether operations should be performed sequentially or in parallel (synchronized). Operations which may be synchronized are:

- charging operations; may be synchronized with any other operation.

The method of indicating that operations are to be synchronized is to include them in the same message. Where one of the operations identified above is not to be executed until some other operation has progressed to some extent or finished, the sending PE (usually SCP) shall control this by sending the operations in two separate messages.

This method does not imply that all operations sent in the same message have to be executed simultaneously, but simply that where it could make sense to do so (in the situations identified above) the operations should be synchronized.

In case of inconsistency between the above-mentioned generic rules and the FE-specific rules, as specified in clause <u>39</u>, the FE-specific rules take precedence over the generic rules.

*** Next Modified Section ***

5 Common CAP Types

5.1 Data types

-- The **Definition of Common Data Types** follows

 $\begin{array}{lll} \text{CAP-datatypes } \left\{ \text{ccitt(0) identified-organization(4) etsi(0) } & \underline{\text{3gpp(?)}} \underline{\text{mobileDomain(0)}} & \underline{\text{umts-network(1) modules(3) } \\ \text{cCAP-datatypes(50) version3(20)} \right\} \end{array}$

-- This module contains the type definitions for the CAP v.3 data types.

```
DEFINITIONS IMPLICIT TAGS ::=
  BEGIN
  IMPORTS
   - CS1 Parameters
      CallingPartysCategory
     HighLayerCompatibility,
      Integer4,
     InvokeID,
      LegID,
     MiscCallInfo,
     MonitorMode,
      RedirectionInformation,
     ServiceKey
  FROM CS1-DataTypes {ccitt(0) identified-organization(4) etsi(0) mobileDomain(0) umts-network(1) modules(3)
  cs1-datatypes(2) version1(0)}
      BothwayThroughConnectionInd,
      CriticalityType,
      MiscCallInfo
  FROM CS2-datatypes {ccitt(0) identified-organization(4) etsi(0) mobileDomain(0) umts-network(1) modules(3)
  in-cs2-datatypes (0) version1(0)}
      IMSI,
      ISDN-AddressString,
      Ext-BasicServiceCode,
      NAEA-CIC
  FROM MAP-CommonDataTypes {ccitt(0) identified-organization(4) etsi(0) mobileDomain(0) umts-network(1) modules(3)
  map-CommonDataTypes(18) version6(6)}
      LocationInformation,
      SubscriberState
 CallReferenceNumber
      SuppressionOfAnnouncement
  FROM MAP-CH-DataTypes {ccitt(0) identified-organization(4) etsi(0) mobileDomain(0) umts-network(1) modules(3)
  map-CH-DataTypes(13) version6(6)}
      tc-Messages,
      classes
  FROM CAP-object-identifiers {ccitt(0) identified-organization(4) etsi(0) 3gpp(?)mobile-domain(0) umts-network(1)
  modules(30)
  c@AP-object-identifiers(17) version3(0)}
     TCInvokeldSet InvokeIdType
  FROM TCAPMessages tc-Messages
      EXTENSION,
      PARAMETERS-BOUND,
      SupportedExtensions {}
 FROM CAP-classes classes;
  AccessPointName {PARAMETERS-BOUND: bound}::= OCTET STRING (SIZE(
              bound.&minAccessPointNameLength ..
              bound.&maxAccessPointNameLength))
-- Indicates the AccessPointName, refer to 3G TS 24.008 for the encoding.
  AChBillingChargingCharacteristics {PARAMETERS-BOUND : bound} ::= OCTET STRING (SIZE
  (bound.&minAChBillingChargingLength..bound.&maxAChBillingChargingLength))
      (CONSTRAINED BY {-- shall be the result of the BER-encoded value of the type --
  CAMEL-AchBillingChargingCharacteristics {bound}—
                                                    -})
  -- The AChBillingChargingCharacteristics parameter specifies the charging related information
  -- to be provided by the gsmSSF and the conditions on which this information has to be reported
  -- back to the gsmSCF with the ApplyChargingReport operation. The value of the
     AchBillingChargingCharacteristics of type OCTET STRING carries a value of the ASN.1 data type : CAMEL-AchBillingChargingCharacteristics. The normal encoding rules are used to encode this
     value.
     The violation of the UserDefinedConstraint shall be handled as an ASN.1 syntax error.
  AdditionalCallingPartyNumber {PARAMETERS-BOUND : bound}
                                                            ::= Digits {bound}
  -- Indicates the Additional Calling Party Number.
  AlertingPattern
                                                          ::= OCTET STRING (SIZE(3))
  -- Indicates a specific pattern that is used to alert a subscriber
     (e.g. distinctive ringing, tones, etc.).
  -- The encoding of the last octet of this parameter is as defined in 3G TS 29.002 [Reference 15].
  -- Only the trailing OCTET is used, the remaining OCTETS shall be sent as NULL (zero)
  -- The receiving side shall ignore the leading two OCTETS.
```

```
AOCBeforeAnswer
                                      ::= SEQUENCE {
    aOCInitial
                                          [0] CAI-GSM0224,
    a0CSubsequent
                                          [1] AOCSubsequent
                                                                                     OPTIONAL
AOCGPRS
                                      ::= SEQUENCE {
                                          [0] CAI-GSM0224,
    aOCInitial
    aOCSubsequent
                                          [1] AOCSubsequent
                                                                                     OPTIONAL
AOCSubsequent
                                      ::= SEQUENCE {
                                          [0] CAI-GSM0224
    cAI-GSM0224
    tariffSwitchInterval
                                          [1] INTEGER (1..86400)
                                                                                     OPTIONAL
     tariffSwitchInterval is measured in 1 second units
                         ::= ENUMERATED {
AppendFreeFormatData
                         (0),
        overwrite
        append
                         (1)
ApplicationTimer
                                                           ::=INTEGER (0..2047)
-- Used by the gsmSCF to set a timer in the gsmSSF. The timer is in seconds.
AssistingSSPIPRoutingAddress {PARAMETERS-BOUND : bound}
                                                               ::= Digits {bound}
 - Indicates the destination address of the gsmSRF for the assist procedure.
    conferenceTreatmentIndicator ::= SEQUENCE {
-- acceptConferenceTreatmentIndicator
BackwardServiceInteractionInd
                                         [1] OCTET STRING (SIZE(1)) OPTIONAL,
    -- acceptConferenceRequest 'xxxx xx01'B
-- rejectConferenceRequest 'xxxx xx10'B
    -- network default is accept conference request
    callCompletionTreatmentIndicator [2] OCTET STRING (SIZE(1)) OPTIONAL,
    'xxxx xx01'B,
    -- network default is acceptreject call completion service request
                                                                                      These parts should
                                                                                      remain, and not be
                                                                                      removed as shown here.
BCSMEvent {PARAMETERS-BOUND : bound} ::= SEQUENCE {
    eventTypeBCSM [0] EventTypeBCSM,
                                                                                      removed as shown here.
    monitorMode
                         [1] MonitorMode,
                         [2] LegID OPTIONAL,
    leaID
    dpSpecificCriteria [30] DpSpecificCriteria {bound} OPTIONAL
-- Indicates the BCSM Event information for monitoring.
{\tt BearerCapability} \ \{{\tt PARAMETERS-BOUND} \ : \ {\tt bound}\} \ ::= \ {\tt CHOICE} \ \{
    bearerCap
                             [0] OCTET STRING (SIZE(2..bound.&maxBearerCapabilityLength))
  Indicates the type of bearer capability connection to the user. For bearerCap, the ISUP User
   Service Information (ETS 300 356-1)
   encoding shall be used.
CAI-GSM0224
                                      ::= SEQUENCE {
                                          [0] INTEGER (0..8191)
                                                                                     OPTIONAL,
    e1
    e2
                                           [1] INTEGER (0..8191)
                                                                                     OPTIONAL,
    е3
                                          [2] INTEGER (0..8191)
                                                                                     OPTIONAL,
    e4
                                           [3] INTEGER (0..8191)
                                                                                     OPTIONAL,
    e5
                                          [4] INTEGER (0..8191)
                                           [5] INTEGER (0..8191)
    е6
                                                                                     OPTIONAL.
    e7
                                          [6] INTEGER (0..8191)
    Indicates Charge Advice Information to the Mobile Station. For information regarding
   parameter usage, refer to 3G TS 22.040 [26].
CalledPartyBCDNumber {PARAMETERS-BOUND : bound}
                                                      ::= OCTET STRING (SIZE(
            bound.&minCalledPartyBCDNumberLength ..
            bound.&maxCalledPartyBCDNumberLength))
-- Indicates the Called Party Number, including service selection information.
-- Refer to 3G TS 24.008
-- for encoding. This data type carries only the "type of number", "numbering plan -- identification" and "number digit" fields defined in 3G TS 24.008;
-- it does not carry the "called party
-- BCD number \ensuremath{\mathsf{IEI}}" or "length of called party BCD number contents".
CalledPartyNumber {PARAMETERS-BOUND : bound}
                                                 ::= OCTET STRING (SIZE
                     (bound.&minCalledPartyNumberLength ...
bound.&maxCalledPartyNumberLength))
-- Indicates the Called Party Number. Refer to ETS 300 356-1 [4] for encoding.
CallingPartyNumber {PARAMETERS-BOUND : bound} ::= OCTET STRING (SIZE (
            bound.&minCallingPartyNumberLength..
```

```
bound.&maxCallingPartyNumberLength))
         - Indicates the Calling Party Number. Refer to ETS 300 356-1 [4] for encoding.
      CallResult {PARAMETERS-BOUND : bound}
                                                                                                                                          ::= OCTET STRING (SIZE (bound.&minCallResultLength ...
                                          bound.&maxCallResultLength)) (CONSTRAINED BY {-- shall be the result of the BER-encoded value of
type -- CAMEL-CallResult {bound}----})
      -- The violation of the UserDefinedConstraint shall be handled as an ASN.1 syntax error.
      -- This parameter provides the gsmSCF with the charging related information previously requested -- using the ApplyCharging operation. This shall include the partyToCharge parameter as
             received in the related ApplyCharging operation to correlate the result to the request
    \texttt{CAMEL-AChBillingChargingCharacteristics} \div \{\texttt{PARAMETERS-BOUND} \; : \; \texttt{bound} \} \; ::= \; \texttt{CHOICE} \; \{\texttt{PARAMETERS-BOUND} \; : \; \texttt{bound} \} \; ::= \; \texttt{CHOICE} \; \{\texttt{PARAMETERS-BOUND} \; : \; \texttt{bound} \} \; ::= \; \texttt{CHOICE} \; \{\texttt{PARAMETERS-BOUND} \; : \; \texttt{bound} \} \; ::= \; \texttt{CHOICE} \; \{\texttt{PARAMETERS-BOUND} \; : \; \texttt{bound} \} \; ::= \; \texttt{CHOICE} \; \{\texttt{PARAMETERS-BOUND} \; : \; \texttt{bound} \} \; ::= \; \texttt{CHOICE} \; \{\texttt{PARAMETERS-BOUND} \; : \; \texttt{bound} \} \; ::= \; \texttt{CHOICE} \; \{\texttt{PARAMETERS-BOUND} \; : \; \texttt{bound} \} \; ::= \; \texttt{CHOICE} \; \{\texttt{PARAMETERS-BOUND} \; : \; \texttt{bound} \} \; ::= \; \texttt{CHOICE} \; \{\texttt{PARAMETERS-BOUND} \; : \; \texttt{bound} \} \; ::= \; \texttt{CHOICE} \; \{\texttt{PARAMETERS-BOUND} \; : \; \texttt{bound} \} \; ::= \; \texttt{CHOICE} \; \{\texttt{PARAMETERS-BOUND} \; : \; \texttt{bound} \} \; ::= \; \texttt{CHOICE} \; \{\texttt{PARAMETERS-BOUND} \; : \; \texttt{bound} \} \; ::= \; \texttt{CHOICE} \; \{\texttt{PARAMETERS-BOUND} \; : \; \texttt{bound} \} \; ::= \; \texttt{CHOICE} \; \{\texttt{PARAMETERS-BOUND} \; : \; \texttt{bound} \} \; ::= \; \texttt{CHOICE} \; \} \; := \; \texttt{CHOICE} \; \{\texttt{PARAMETERS-BOUND} \; : \; \texttt{bound} \} \; ::= \; \texttt{CHOICE} \; \} \; := \; \texttt{CHOICE} \; \} \; := \; \texttt{CHOICE} \; := \; \texttt{CHOICE} \; \} \; := \; \texttt{CHOICE} \; :
                  timeDurationCharging
                                                                                                                                            [0] SEOUENCE {
                                                                                                                                                         [0] INTEGER (1..864000),
                                          maxCallPeriodDuration
                                          releaseIfdurationExceeded
                                                                                                                                                         [1]—ReleaseIfDurationExceeded—BOOLEAN DEFAULT FALSE,
                                          tariffSwitchInterval
                                                                                                                                                         [2] INTEGER (1..86400)
                                                                                                                                                                                                                                                        OPTIONAL,
                                                                                                                                                         [3] BOOLEAN DEFAULT FALSE,
                                          t.one
                                                                                                                                                         [4] SEQUENCE SIZE(1..<u>bound.&</u>numOfExtensions)
                                          extensions
                                                                                                                                                                                                                                                                                                                                          OF
                                                                                                                                                                                                         ExtensionField {bound} OPTIONAL,
                              }
                   tariffSwitchInterval is measured in 1 second units.
                  maxCallPeriodDuration is measured in100 millisecond units
     CAMEL-CallResult_{PARAMETERS-BOUND : bound}
                                                                                                                                                         ::= CHOICE {
                  timeDurationChargingResult
                                                                                                                                            [0] SEQUENCE {
                              partyToCharge
                                                                                                                                                         [0] ReceivingSideID,
                               timeInformation
                                                                                                                                                         [1] TimeInformation,
                              callActive
                                                                                                                                                         [2] BOOLEAN
                                                                                                                                                                                                                                             DEFAULT TRUE,
                              callReleasedAtTcpExpiry
                                                                                                                                                         [3] NULL
                                                                                                                                                                                                                                              OPTIONAL,
                                                                                                                                                         [43] SEQUENCE SIZE(1..bound.&numOfExtensions)
                              extensions
                                                                                                                                                                                 ExtensionField {bound}
                  }
      CAMEL-FCIBillingChargingCharacteristics {PARAMETERS-BOUND : bound} ::= CHOICE{
                  fCIBCCCAMELsequence1
                                                                                                                   [0] SEQUENCE {
                              freeFormatData
                                                                                                                                [0] OCTET STRING (SIZE (bound.&minFCIBillingChargingDataLength..
                                                                                                                                                                               bound. & maxFCIBillingChargingDataLength)),
                                                                                                                                    [1] AppendFreeFormatData DEFAULT overwrite
                              appendFreeFormatData
                                                                                                                                [12] SendingSideID
                              partyToCharge
                                                                                                                                           DEFAULT sendingSideID : sendingSideID : leg1,
                                                                                                                                   [2] AppendFreeFormatData DEFAULT overwrite
                               appendFreeFormatData
      \texttt{CAMEL-FCIGPRSBillingChargingCharacteristics} \; \left\{ \texttt{PARAMETERS-BOUND} \; : \; \texttt{bound} \right\} \; ::= \; \texttt{CHOICE} \left\{ \texttt{CHOICE} \right\} \; := \;
                  fCIBCCCAMELsequence1
                                                                                                                   [0] SEQUENCE {
                              freeFormatData
                                                                                                                                [0] OCTET STRING (SIZE (bound.&minFCIBillingChargingDataLength..
                                                                                                                                                                                bound.&maxFCIBillingChargingDataLength)),
                               appendFreeFormatData
                                                                                                                                 [1] AppendFreeFormatData DEFAULT overrideoverwrite,
                              pDPID
                                                                                                                                 [12] PDPID OPTIONAL,
                                                                                                                                 [2] AppendFreeFormatData DEFAULT overwrite-
                              appendFreeFormatData
     CAMEL-FCISMSBillingChargingCharacteristics {PARAMETERS-BOUND : BOUNDbound} ::= CHOICE{
                  fCIBCCCAMELsequence1
                                                                                                       [0] SEQUENCE {
                                                                                                                    [0] OCTET STRING (SIZE (bound.&minFCIBillingChargingDataLength..
                              freeFormatData
                                                                                                                                                                                             bound. & maxFCIBillingChargingDataLength)),
                              appendFreeFormatData
                                                                                                                   [1] AppendFreeFormatData DEFAULT overwrite
      CAMEL-SCIBillingChargingCharacteristics ::= CHOICE {
                                                                                                                                             [0] AOCBeforeAnswer,
                  aOCBeforeAnswer
                                                                                                                                             [1] AOCSubsequent
                  aOCAfterAnswer
      CAMEL-SCIGPRSBillingChargingCharacteristics ::= SEQUENCE {
                                                                                                                    [0] AOCGPRS,
                  aOCGPRS
                  DIPID
                                                                                                                                                                    OPTIONAL
                                                                                                                    [1] PDPID
Cause {PARAMETERS-BOUND : bound}
                                                                                                                                           ::= OCTET STRING (SIZE (bound.&minCauseLength..
                              bound.&maxCauseLength))
      -- Indicates the cause for interface related information.
      -- Refer to ETS 300 356-1 [4] Cause parameter for encoding.
      -- For the use of cause and location values refer to ITU-T Recommendation Q.850
      -- Shall only include the cause value.
```

```
ChargingCharacteristics
                                         ::= CHOICE {
                                             [0] INTEGER (<u>1</u>0..4294967295),
          {\tt maxTransferredVolume}
                                              [1] INTEGER (\overline{10}..864000)
           maxElapsedTime
      maxTransferredVolume is measured in number of bytes
     maxElapsedTime is measured in 100 milliseconds
  ChargingResult
                                         ::= CHOICE {
           transferredVolume
                                             [0] TransferredVolume,
                                              [1] ElapsedTime
           elapsedTime
                                          ::= OCTET STRING (SIZE (1))
  CliPresentationIndicator
    Indicates the Presentation Indicator to be used in the Calling Party Number.
     Bits 8, 7, 6, 5, 2 and 1 are spare, encoded as 1 by the sender and ignored by the receiver.
     Bits 4 and 3 encode the Address presentation restricted indicator in the Calling Party Number
     as shown in ITU-T Recommendation 0.763
  CollectedDigits
                                                  ::= SEQUENCE {
      minimumNbOfDigits [0] INTEGER (1..16) DEFAULT 1, maximumNbOfDigits [1] INTEGER (1..16), endOfReplyDigit [2] OCTET STRING (SIZE (1..2))
                                                                   OPTIONAL,
                                [3] OCTET STRING (SIZE (1..2))
[4] OCTET STRING (SIZE (1..2))
      cancelDigit
                                                                   OPTIONAL,
      startDigit
                                                                   OPTIONAL,
      firstDigitTimeOut
                                [5] INTEGER (1..127)
                                                                   OPTIONAL.
                                                                   OPTIONAL,
      interDigitTimeOut
                                [6] INTEGER (1..127)
                                [7] ErrorTreatment
                                                                   DEFAULT stdErrorAndInfo,
      errorTreatment
      interruptableAnnInd
                                [8] BOOLEAN
                                                                   DEFAULT TRUE,
      voiceInformation
                                [9] BOOLEAN
                                                                   DEFAULT FALSE,
      voiceBack
                                [10] BOOLEAN
                                                                   DEFAULT FALSE
  -- The use of voiceBack and the support of voice recognition via voiceInformation
  -- is network operator specific.
  -- The endOfReplyDigit, cancelDigit, and startDigit parameters have been
-- designated as OCTET STRING, and are to be encoded as BCD, one digit per octet
-- only, contained in the four least significant bits of each OCTET. The usage is service dependent.
-- firstDigitTimeOut and interDigitTimeOut are measured in seconds.
  CollectedInfo
                                                  ::= CHOICE {
      collectedDigits
                              [0] CollectedDigits
  CorrelationID {PARAMETERS-BOUND : bound}
                                                 ::= Digits {bound}
  -- used by gsmSCF for correlation with a previous operation.
                                                  ::= OCTET STRING (SIZE(7))
  DateAndTime
      DateAndTime is BCD encoded. The year digit indicating millenium occupies bits
      0-3 of the first octet, and the year digit indicating century occupies bits
      4-7 of the first octet.
      The year digit indicating decade occupies bits 0-3 of the second octet,
      whilst the digit indicating the year within the decade occupies bits 4-7 of
  __
      the second octet.
      The most significant month digit occupies bits 0-3 of the third octet,
      and the least \, significant month digit occupies bits 4-7 of the third octet.
      The most significant day digit occupies bits 0-3 of the fourth octet,
      and the least significant day digit occupies bits 4-7 of the fourth octet.
      The most significant hours digit occupies bits 0-3 of the fifth octet,
      and the least significant digit occupies bits 4-7 of the fifth octet.
      The most significant minutes digit occupies bits 0-3 of the sixth octet,
      and the least significant digit occupies bits 4-7 of the sixth octet.
      The most significant seconds digit occupies bits 0-3 of the seventh octet,
      and the least seconds significant digit occupies bits 4-7 of the seventh octet.
      For the encoding of digits in an octet, refer to the timeAndtimezone parameter.
  DestinationRoutingAddress {PARAMETERS-BOUND : bound} ::= SEQUENCE SIZE(1) OF
                                                                                                 CalledPartyNumber {bound}
  -- Indicates the Called Party Number.
  Digits {PARAMETERS-BOUND : bound}
                                                          ::= OCTET STRING (SIZE
                                                                      (bound.&minDigitsLength..bound.&maxDigitsLength))
      Indicates the address signalling digits.
      Refer to ETS 300 356-1 [4] Generic Number & Generic Digits parameters for encoding.
      The coding of the subfields 'NumberQualifier' in Generic Number and 'TypeOfDigits' in
      Generic Digits are irrelevant to the CAP;
      the ASN.1 tags are sufficient to identify the parameter.
      The ISUP format does not allow to exclude these subfields,
      therefore the value is network operator specific.
      The following parameters should use Generic Number:
      {\tt AdditionalCallingPartyNumber\ for\ InitialDP}
      AssistingSSPIPRoutingAddress for EstablishTemporaryConnection
  ___
      CorrelationID for AssistRequestInstructions
      The following parameters should use Generic Digits:
      CorrelationID in EstablishTemporaryConnection
```

```
-- number in VariablePart
     digitsResponse in ReceivedInformationArg
     Note that when CorrelationID is transported in Generic Digits, then the digits shall
     always be BCD encoded.
  DpSpecificCriteria {PARAMETERS-BOUND : bound}
                                                    ::= CHOICE {
      applicationTimer [1] ApplicationTimer
      The gsmSCF may set a timer in the gsmSSF for the No Answer event.
      If the user does not answer the call within the allotted time,
     the gsmSSF reports the event to the gsmSCF
  ElapsedTime
                                      ::== CHOICE {
         timeGPRSIfNoTariffSwitch [0] :== INTEGER (0..86400), timeGPRSIfTariffSwitch [1] :== SEQUENCE \{
              timeGPRSSinceLastTariffSwitch [0]:== INTEGER (0..86400\theta), timeGPRSTariffSwitchInterval [1]:== INTEGER (0..86400\theta)
          }
      timeGPRSIfNoTariffSwitch is measured in seconds
      timeGPRSSinceLastTariffSwitch and timeGPRSTariffSwitchInterval are measured in seconds
  ErrorTreatment
                                                     ::= ENUMERATED {
      stdErrorAndInfo
                         (0),
                             (1),
      help
      repeatPrompt
                              (2)
  -- stdErrorAndInfomeans returning the "ImproperCallerResponse" error in the event of an error
  -- condition during collection of user info.
  routeSelectFailureSpecificInfo [2] SEQUENCE {
                                     [0] Cause {bound}
             failureCause
              ; . . .
} ,
     oCalledPartyBusySpecificInfo [3] SEQUENCE {
   busyCause [0] Cause {bound}
             busyCause
                                                                 OPTIONAL,
             · · · · } ,
      oNoAnswerSpecificInfo
                                    [4] SEQUENCE {
  -- no specific info defined --
      oAnswerSpecificInfo
                                     [5] SEOUENCE {
          -- no specific info defined_--
             },
      oDisconnectSpecificInfo [7] SEQUENCE {
             releaseCause
                                     [0] Cause {bound}
                                                                 OPTIONAL,
     OPTIONAL,
              callForwarded
                                     [50] NULL
                                                                  OPTIONAL,
      tNoAnswerSpecificInfo [9] SEQUENCE {
             callForwarded
                               [50] NULL
                                                                  OPTIONAL,
      tAnswerSpecificInfo [10] SEQUENCE {
             -- no specific info defined --
      tDisconnectSpecificInfo [12] SEQUENCE {
                                     [0] Cause {bound}
                                                            OPTIONAL,
             releaseCause
             ...
}<del>,</del>
I
  -- Indicates the call related information specific to the event.
                                ::= CHOICE {
  EventSpecificInformationSMS
                                [0] SEQUENCE {
      o-smsFailureSpecificInfo
         failureCause
                                             [0] SMSCause
                                                                                      OPTIONAL,
         -- no specific info defined-
      o-smsSubmittedSpecificInfo
      }
```

```
EventTypeBCSM
                                                          ::= ENUMERATED {
    collectedInfo
                                         (2),
                                         (3),
    analyzedInformation
    routeSelectFailure
                                         (4),
                                         (5),
    oCalledPartyBusy
    oNoAnswer
                                        (6),
                                         (7),
    oAnswer
                                        (9),
    oDisconnect
    oAbandon
                                         (10),
    termAttemptAuthorized
                                        (12),
    tBusy
                                         (13),
                                         (14),
    tNoAnswer
                                         (15),
    tAnswer
                                         (17),
    tDisconnect
    tAbandon
                                         (18)
-- Indicates the BCSM detection point event.
-- Values collectedInfo,analyzedInformation and termAttemptAuthorized can only be used for TDPs
                                        ::= ENUMERATED {
EventTypeSMS
                                             (1),
    sms-CollectedInfo
    o-smsFailure
                                             (2),
    o-smsSubmitted
                                             (3)
-- Value sms-CollectedInfo can only be used for TDPs.
ExtensionField {PARAMETERS-BOUND : bound}
                                                          ::= SEQUENCE {
             EXTENSION.&id ({SupportedExtensions {bound}}),
             -- shall identify the value of an EXTENSION type
    criticality CriticalityType
                                                                       DEFAULT ignore,
    value
                               [1] EXTENSION.&ExtensionType
                ({SupportedExtensions {bound}}{@type}),
-- This parameter indicates an extension of an argument data type.
-- Its content is network operator specific
FCIBillingChargingCharacteristics {PARAMETERS-BOUND : bound} ::= OCTET STRING (SIZE
(bound.&minFCIBillingChargingLength..
                                        bound.&maxFCIBillingChargingLength)) (CONSTRAINED BY {-- shall be the result
of the BER-encoded value of type \frac{1}{2} CAMEL-FCIBillingChargingCharacteristics \frac{1}{2}
-- This parameter indicates the billing and/or charging characteristics.
-- The violation of the UserDefinedConstraint shall be handled as an ASN.1 syntax error.
FCIGPRSBillingChargingCharacteristics {PARAMETERS-BOUND : bound} ::= OCTET STRING (SIZE
(bound.&minFCIBillingChargingLength..
                                        bound.&maxFCIBillingChargingLength)) (CONSTRAINED BY {-- shall be the result
of the BER-encoded value of type \underline{\hspace{0.1in}} _CAMEL-FCIGPRSBillingChargingCharacteristics \underline{\hspace{0.1in}} {BOUNDbound} \underline{\hspace{0.1in}})
-- This parameter indicates the billing and/or charging characteristics.
-- The violation of the UserDefinedConstraint shall be handled as an ASN.1 syntax error.
FCISMSBillingChargingCharacteristics {PARAMETERS-BOUND : bound} ::= OCTET STRING (SIZE
(bound.&minFCIBillingChargingLengthPlusTwo
    bound.&maxFCIBillingChargingLengthPlusTwo))
                                             (CONSTRAINED BY { -- shall be the result of the BER-encoded value of type
 \underline{\hspace{1cm} --\hspace{1cm} \texttt{CAMEL-FCISMSBillingChargingCharacteristics}} \, \underline{ \big\{ \underline{\texttt{BOUND}} \underline{\texttt{bound}} \big\} \, ---} \big\} \, ) \\
 -- The violation of the UserDefinedConstraint shall be handled as an ASN.1 syntax error.
                                                            ::= SEQUENCE {
ForwardServiceInteractionInd
    conferenceTreatmentIndicator [1] OCTET STRING (SIZE(1))
                                                                                 OPTIONAL,
    -- acceptConferenceRequest 'xxxx xx01'B
-- rejectConferenceRequest 'xxxx xx10'B
    -- network default is accept conference request
    callDiversionTreatmentIndicator [2] OCTET STRING (SIZE(1))
                                                                            OPTIONAL,
     - callDiversionAllowed 'xxxx xx01'B
- callDiversionNotAllowed 'xxxx xx10'B
    -- callDiversionAllowed
    -- network default is Call Diversion allowed
    callCompletionTreatmentIndicator
                                             [53]
                                                      OCTET STRING (SIZE(1)) OPTIONAL,
    -- acceptCallCompletionServiceRequest 'xxxx xx01'B,
       rejectCallCompletionServiceRequest
                                                  'xxxx xx10'B
    -- network default is acceptreject call completion service request callingPartyRestrictionIndicator [4] OCTET STRING (SIZE(1)) OP
                                                                            OPTIONAL,
    -- noINImpact
                                    'xxxx xx01'B
                                  'xxxx xx10'B
       presentationRestricted
    -- network default is noINImpact
    <del>...</del>...
GenericNumber {PARAMETERS-BOUND : bound}
                                                         ::= OCTET STRING (SIZE(
```

bound.&minGenericNumberLength..

```
bound.&maxGenericNumberLength))
     Indicates a generic number. Refer to ETS 300 356-1 [4] Generic number for encoding.
  GenericNumbers {PARAMETERS-BOUND : bound}
                                                        ::= SET SIZE(1..bound.&numOfGenericNumbers) OF GenericNumber
  {bound}
GPRSCause {PARAMETERS-BOUND : bound}
                                                     ::= OCTET STRING (SIZE (bound.&minCauseLength..
          bound.&maxCauseLength))
  -- Indicates the cause for interface related information.
  -- Refer to 3G TS 29.060 Cause parameter for encoding.
  -- For the use of cause and location values refer to ITU-T Recommendation Q.850
  -- Shall only include the cause value.
 RONO: maxCauseLength is defined as 32 octets. This is required for circuit switched call cases, since ISUP may include a diagnostics field in the Release message.
 The GPRS cause is obtained from the GTP. At the moment, the cause received from GTP has a fixed length of 2 octets. So, GPRSCause could be given a fixed length of 2 octets...
  However, this is not problematic and for forward compatibility reasons, it may desirable to have this limit of
  32 octets in stead of 2.
                                             ::= INTEGER (0..4294967295)
  GPRSChargingID
     The Charging ID is a counter which value is allocated by the GGSN during PDP context
      establishment.
                                        ::= SEQUENCE {
 GPRSEvent
      gPRSEventType
                                             [0] GPRSEventType,
      monitorMode
                                             [1] MonitorMode
      Indicates the GPRS event information for monitoring.
 GPRSEventSpecificInformation {PARAMETERS-BOUND : bound}
                                                                              ::= CHOICE {
          attachChangeOfPositionSpecificInformation
                                                [0] SEQUENCE {
                   newRoutingAreaIdentity
                                                     [0] RAIdentity
          pdp-ContextchangeOfPositionSpecificInformation
                                                 [\underline{10}] SEQUENCE {
                   newRoutingAreaIdentity
                                                     [0] RAIdentity,
                   chargingID
                                                     [1] GPRSChargingID
          detachSpecificInformation
                                                 [21] SEQUENCE {
                   inititatingEntity
                                                     [0] InitiatingEntity
          disconnectSpecificInformation
                                                 [32] SEQUENCE {
                   inititatingEntity
                                                     [0] InitiatingEntity
          pDPContextEstablishmentSpecificInformation
                                                         SEQUENCE {
                                                 [<u>4</u>3]
                                                     [0] AccessPointName {bound}
                   accessPointName
          \verb"pDPC" on text Establish ment Acknowledgement Specific Information"
                                                     SEQUENCE {
[0] GPRSChargingID
                                                 [54]
                   chargingID
  -- For the encoding of NewRoutingAreaIdentity refer to 3G TS 29.060
 GPRSEventType
                                                 ::= ENUMERATED {
          attach
                                                      (1),
          attachChangeOfPosition
                                                     (2),
                                                      (3),
          detached
          pdp-ContextEstablishment
                                                      (11),
          pdp-ContextEstablishmentAcknowledgement (12),
          disonnect
          pdp-ContextChangeOfPosition
 GPRSMSClass
                                                 ::= SEQUENCE
          mSNetworkCapability
                                                 [0] MSNetworkCapability
          mSRadioAccessCapability
                                                 [1] MSRadioAccessCapability
  -- GPRS MS class mark describes the terminal capabilites. For encoding refer to 3G TS 24.008
  InbandInfo {PARAMETERS-BOUND : bound}
                                                          ::= SEOUENCE {
                               [0] MessageID {bound},
      messageID
      {\tt numberOfRepetitions}
                                [1] INTEGER (1..127)
                                                                                    OPTIONAL,
                                                                                    OPTIONAL,
      duration
                                [2] INTEGER (0..32767)
      interval
                                [3] INTEGER (0.. 32767)
                                                                                    OPTIONAL.
      <del>...</del>...
  -- Interval is the time in seconds between each repeated announcement. Duration is the total
  -- amount of time in seconds, including repetitions and intervals.
  -- The end of announcement is either the end of duration or numberOfRepetitions,
```

```
25
-- whatever comes first.
-- duration with value 0 indicates infinite duration
InformationToSend {PARAMETERS-BOUND : bound}
                                                    ::= CHOICE {
                            [0] InbandInfo {bound},
    inbandInfo
                            [1] Tone
    tone
                                     ::= ENUMERATED {
InitiatingEntity
                                         (0),
        ms
                                         (1),
        sqsn
        hlr
                                         (2),
                                         (3)
        aasn
                 ::= TCInvokeldSetInvokeIdDType
InvokeID
IPRoutingAddress {PARAMETERS-BOUND : bound}
                                                         ::= CalledPartyNumber {bound}
-- Indicates the routing address for the IP.
IPSSPCapabilities {PARAMETERS-BOUND : bound}
                                                    ::= OCTET STRING (SIZE (
    octet. Coding is as follows:
```

```
bound.&minIPSSPCapabilitiesLength..bound.&maxIPSSPCapabilitiesLength))
Indicates the gsmSRF resources available. The parameter has two parts, a standard and a
    bilateral part. The standard part indicates capabilities defined as optional in CAP V.2 that shall be recognised (but not necessarily supported) by a CAP V.2 gsmSCF. The bilateral
    part contains further information that is not specified in this standard, but which is set according to bilateral agreements between network operators and/or equipment vendors.
    The last octet of the standard part is indicated by bit 7 being set to 0, otherwise Bit 7 of a standard part octet is set to 1 indicating that the standard part continues in the following
    Octet 1
                                Standard Part for CAP V.3
___
    Bit Value
                                Meaning
__
    0
         0
                                IPRoutingAddress not supported
___
                                IPRoutingAddress supported
___
    1
         0
                                VoiceBack not supported
___
                                VoiceBack supported
    2
         0
                                VoiceInformation not supported, via speech recognition
                                VoiceInformation supported, via speech recognition
                                VoiceInformation not supported, via voice recognition
                                VoiceInformation supported, via voice recognition
                                Generation of voice announcements from Text not supported
                                Generation of voice announcements from Text supported
                                Reserved
                                Reserved
                                End of standard part
                                This value is reserved in CAP V.3
         1
    Octets 2 to 4
                                Bilateral Part: Network operator / equipment vendor specific
LegType
                                                            ::= OCTET STRING (SIZE(1))
leg1 LegType
                                                            ::= '01'H
                                                             ::= '02'H
leg2 LegType
LocationInformationGPRS
                               ::= SEQUENCE {
                                          [0] OCTET STRING (SIZE(5..7)) OPTIONAL,
         cellIdOrLAI
-- coded according to 3G TS 29.002.
         geographicalInformation
                                          [1] OCTET STRING (SIZE (8)) OPTIONAL,
-- Refers to geographical Information defined in 3G TS 23.032.
        sgsn-Number
                                          [2] ISDN-AddressString OPTIONAL,
LocationNumber {PARAMETERS-BOUND : bound}
                                                            ::= OCTET STRING (SIZE (
             bound.&minLocationNumberLength..
             bound. & maxLocation Number Length))
-- Indicates the Location Number for the calling party.
-- Refer to ETS 300 356-1 [4] for encoding.
MessageID {PARAMETERS-BOUND : bound}
                                                            ::= CHOICE {
    elementaryMessageID
                                [0] Integer4,
                                [1] SEQUENCE {
    text
         messageContent
                                     [0] IA5String (SIZE
                                      (bound.&minMessageContentLength..bound.&maxMessageContentLength)),
         attributes
                                     [1] OCTET STRING (SIZE
                                      (bound.&minAttributesLength..bound.&maxAttributesLength)) OPTIONAL
                                [29] SEQUENCE SIZE (1.. bound.&numOfMessageIDs) OF Integer4,
    elementaryMessageIDs
    variableMessage
                                [30] SEQUENCE {
         elementaryMessageID
                                     [0] Integer4,
         variableParts
                                     [1] SEQUENCE SIZE (1..5) OF VariablePart {bound}
```

```
-- Use of the text parameter is network operator/equipment vendor specific.
                                                    ::= SEQUENCE {
MiscCallInfo
                             [0] ENUMERATED {
   messageType
                                 <del>(0),</del>
     request
        notification
  Indicates detection point related information.
MiscGPRSInfo
                        = MiscCallInfo
                                                      ::= ENUMERATED {
MonitorMode
                                  (0),
    interrupted
    notifyAndContinue
                                  (1),
                                  (2)
    transparent
-- Indicates the event is relayed and/or processed by the SSP.
-- Transparent means that the gsmSSF or gprsSSF does not notify the gsmSCF of the event.
-- For the use of this parameter refer to the procedure descriptions in section 14.
MSNetworkCapability
                                                  ::= OCTET STRING (SIZE (3))
-- MS Network Capability describes the GPRS terminal capabilites related to the network, i.e. SMS
-- point to point service over packet data channels. For encoding refer to 3G TS 24.008
MSRadioAccessCapability
                                         ::= OCTET STRING (SIZE (3..32))
-- MS Radio Access Capability describes the terminal capabilites relevant for the radio network,
   which may affect the way the network handles the mobile. For encoding refer to 3G TS 24.008
NACarrierInformation
                                     ::= SEQUENCE {
        naCarrierId
                                          [0] NAEA-CIC
                                                                                        OPTIONAL.
                                          [1] NACarrierSelectionInfo
        naCICSelectionType
        ...}
                                     ::= OCTET STRING (SIZE (1))
NACarrierSelectionInfo
-- NA carrier selection information octet carries the same values as ANSI
   ISUP T1.113:
                        '00'H - not indicated or not explicitly provided
                         '01'H - subscribed not dialed
                         '02'H - subscribed and dialed
                         '03'H - subscribed with dialing undetermined
                         '04'H - dialed CIC not subscribed
                                     ::= OCTET STRING (SIZE (1))
NAOliInfo
-- NA Oli information takes the same value as defined in ANSI ISUP T1.113
           '3D'H - Decimal value 61 - Cellular Service (Type 1)
'3E'H - Decimal value 62 - Cellular Service (Type 2)
             '3F'H - Decimal value 63 - Cellular Service (roaming)
   hargeNumber ::= OCTET STRING (SIZE (2..7))
This parameter uniquely identifies the chargeable number for a call sent into a North American
NAChargeNumber
-- long distance carrier. It transports the {\tt ChargeNumber\ Parameter\ Field}
   as defined in ANSI ISUP T1.113. This provides
   - 1 octet for the nature of address indicator field, plus - 1 octet for a numbering plan field, plus
   - up to 5 octets for the address signal (up to 10 digits)
      The Charge Number in ANSI T1.113 normally contains a 10 digit national number within the North
      American Numbering Plan (NANP); longer (e.g. international) charge numbers are not supported in
      T1.113
                                 ::= SEQUENCE {
NA-Info
                                          [0] NACarrierInformation
   naCarrierInformation
                                                                                    OPTIONAL,
    naOliInfo
                                          [1] NAOliInfo
                                                                                    OPTIONAL,
                                          [2] NAChargeNumber
    naChargeNumber
                                                                                    OPTIONAL,
    . . . }
OriginalCalledPartyID {PARAMETERS-BOUND : bound}
                                                                   ::= OCTET STRING (SIZE
                                  (bound.&minOriginalCalledPartyIDLength ..
                                   bound.&maxOriginalCalledPartyIDLength))
-- Indicates the original called number. Refer to ETS 300 356-1 [4] Original Called Number
-- for encoding.
OCSIApplicable
                                                  ::= NULL
-- Indicates that the Originating CAMEL Subscription Information, if present, shall be
    applied on the outgoing call leg created with a Connect operation. For the use of this
   parameter see 3G TS 23.078 [16].
```

::= OCTET STRING (SIZE (1))

PDPIDd

```
-- PDP Identifier is a counter used to identify a specific PDP context within a control
  -- relationship between gprsSSF and gsmSCF.
                                                ::= SEQUENCE {
  PDPType
          pDPTypeOrganization
                                                    [0] OCTET STRING (SIZE(1)),
                                                    [1] OCTET STRING (SIZE(1))
          pDPTypeNumber
  QualityOfService
                                                ::= OCTET STRING (SIZE (5))
      Quality of Service according to 3G TS 24.008.
      The gprsSSF shall send the Quality of Service to the gsmSCF when a chargable change in Quality
     of Service has been detected.
                                                ::= OCTET STRING (SIZE (7))
  RAIdentity
     Routing Area Identity coded according to 3G TS 29.060.
  ReceivingSideID
                                       ::= CHOICE {receivingSideID [1] LegType}
  -- used to identify LegID \, in operations sent from gsmSSF to gsmSCF \,
  RedirectingPartyID {PARAMETERS-BOUND : bound}
                                                        ::= OCTET STRING (SIZE (
              bound.&minRedirectingPartyIDLength.. bound.&maxRedirectingPartyIDLength))
  -- Indicates redirecting number.
  -- Refer to ETS 300 356-1 [4] Redirecting number for encoding.
                                                           ::= SEQUENCE SIZE (1.. bound.&numOfInfoItems) OF
 RequestedInformationList {PARAMETERS-BOUND : bound}
  RequestedInformation {bound}
  RequestedInformationTypeList {PARAMETERS-BOUND : bound} ::= SEQUENCE SIZE (1.. bound.&numOfInfoItems) OF
  RequestedInformationType
  RequestedInformation {PARAMETERS-BOUND : bound}
                                                            ::= SEQUENCE {
      requestedInformationType [0] RequestedInformationType,
                                   [1] RequestedInformationValue {bound},
      requestedInformationValue
  RequestedInformationType
                                                        ::= ENUMERATED {
      {\tt callAttemptElapsedTime}
                                   (0),
      callStopTime
                                    (1),
      callConnectedElapsedTime
                                    (2).
      releaseCause
                                   (30)
  RequestedInformationValue {PARAMETERS-BOUND : bound} ::= CHOICE {
                                       [0] INTEGER (0..255),
      callAttemptElapsedTimeValue
                                       [1] DateAndTime,
      callStopTimeValue
      \verb|callConnectedElapsedTimeValue| \\
                                       [2] Integer4,
      releaseCauseValue
                                       [30] Cause {bound}
  -- The callAttemptElapsedTimeValue is specified in seconds. The unit for the
  -- callConnectedElapsedTimeValue is 100 milliseconds
  RPCause
                      ::= OCTET STRING (SIZE (1))
  -- RP cause according to 3G TS 24.011.
  -- GsmSCF shall send this cause in the ReleaseSMS operation.
  -- The received cause is sent to the originating MS by the VMSC/SGSN.
  ScfID {PARAMETERS-BOUND : bound}
                                                        ::= OCTET STRING (SIZE
              (bound.&minScfIDLength..bound.&maxScfIDLength))
  -- defined by network operator.
  -- Indicates the gsmSCF identity.
  SCIBillingChargingCharacteristics {PARAMETERS-BOUND : bound} ::= OCTET STRING (SIZE (
              bound. &minSCIBillingChargingLength..
              bound.&maxSCIBillingChargingLength)) (CONSTRAINED BY {-- shall be the result of the BER-encoded
 value of type -- CAMEL-SCIBillingChargingCharacteristics---})
  -- Indicates AOC information to be sent to a Mobile Station
  -- The violation of the UserDefinedConstraint shall be handled as an ASN.1 syntax error.
  SCIGPRSBillingChargingCharacteristics {PARAMETERS-BOUND : bound} ::= OCTET STRING (SIZE (
              bound.&minSCIBillingChargingLength..
bound.&maxSCIBillingChargingLength)) (CONSTRAINED BY {-- shall be the result of the BER-encoded
| value of type -- CAMEL-SCIGPRSBillingChargingCharacteristics---})
-- Indicates AOC information to be sent to a Mobile Station
  -- The violation of the UserDefinedConstraint shall be handled as an ASN.1 syntax error.
                                       ::= CHOICE {sendingSideID [0] LegType}
  SendingSideID
  -- used to identify LegID in operations sent from gsmSCF to gsmSSF
  ServiceInteractionIndicatorsTwo
                                                             ::= SEQUENCE {
```

```
{\tt forwardServiceInteractionInd}
                                          [0] FforwardServiceInteractionInd
                                                                                      OPTIONAL,
     - applicable to operations IDP, CON.
                                          [1] BackwardServiceInteractionInd
                                                                                     OPTIONAL,
    backwardServiceInteractionsInd
     -- applicable to operations IDP, CON.
    bothwayThroughConnectionInd
                                          [2] BothwayThroughConnectionInd
                                                                                      OPTIONAL,
                                         [50] OCTET STRING (SIZE(1))
    holdTreatmentIndicator
    holdTreatmentIndia 'xxxx xxul b 'xxxx xxul b 'xxxx xx10 B 'xxxx xx10 B
    -- network default is accept hold request
    cwTreatmentIndicator
                                          [51]
                                                   OCTET STRING (SIZE(1))
    -- acceptCw 'xxxx xx01'B
-- rejectCw 'xxxx xx10'B
    -- network default is accept cw
                                          [52] OCTET STRING (SIZE(1))
                                                                                     OPTIONAL,
    ectTreatmentIndicator
    -- acceptEctRequest 'xxxx xx01'B
-- rejectEctRequest 'xxxx xx10'B
    -- network default is accept ect request
    callCompletionTreatmentIndicator [53]
                                                  OCTET STRING (SIZE(1))
                                                                                 OPTIONAL.
     -- acceptCallCompletionServiceRequest 'xxxx xx01'B,
    -- rejectCallCompletionServiceRequest 'xxxx xx10'B
       network default is accept call completion service request
ServiceKey
                                                            ::= Integer4
  Information that allows the gsmSCF to choose the appropriate service logic.
SGSNCapabilities
                                               ::= OCTET STRING (SIZE (1))
    Indicates the SGSN capabilities. The coding of the parameter is as follows:
    Bit Value
                              Meaning
    0
        0
                              AoC not supported by SGSN
--
                              AoC supported by SGSN
        1
                              This bit is reserved in CAP V.3
                              This bit is reserved in CAP V.3
    2
                              This bit is reserved in CAP V.3
                              This bit is reserved in CAP V.3
           ::= ENUMERATED {
SMSCause
                                  (0),
    s<del>S</del>ystemFailure
    <del>U</del>nexpectedDataValue
                                  (1).
    <u>f</u>FacilityNotSupported
                                  (2),
    s<del>S</del>M-DeliveryFailure
                                      (3),
    <u>r</u>ReleaseFromRadioInterface (4)
-- MO SMS error values which are reported to gsmSCF.
-- Most of these values are received from the SMSC as a response to
-- MO-ForwardSM operation.
SMSEvent
                                       ::= SEQUENCE {
    eventTypeSMS
                                          [0] EventTypeSMS,
    monitorMode
                                           [1] MonitorMode
TPDataCodingScheme
                                  ::= OCTET STRING (SIZE (1))
  TP Data Coding Scheme according to 3G TS 23.040
TimeInformation
                                      ::= CHOICE {
                                          [0] TimeIfNoTariffSwitch,
    \verb|timeIfNoTariffSwitch||
                                           [1] TimeIfTariffSwitch
    timeIfTariffSwitch
-- Indicates call duration information
TimeIfNoTariffSwitch
                                      ::= INTEGER(0..864000)
-- TimeIfNoTariffSwitch is measured in 100 millisecond intervals
                                      ::= SEOUENCE {
TimeIfTariffSwitch
                                          [0] INTEGER(0..864000),
[1] INTEGER(1..864000)
    timeSinceTariffSwitch
                                                                                          OPTIONAL
    tariffSwitchInterval
-- timeSinceTariffSwitch and tariffSwitchInterval are measured in 100 millisecond intervals
TimerID
                                                           ::= ENUMERATED {
    tssf
                                                   (0)
-- Indicates the timer to be reset.
                                                            ::= Integer4
TimerValue
-- Indicates the timer value (in seconds).
```

```
TimeAndTimezone {PARAMETERS-BOUND : bound}::= OCTET STRING (SIZE(bound.&minTimeAndTimezoneLength..
                                                                                                         bBound.&maxTimeAndTimezoneLength))
      Indicates the time and timezone, relative to GMT. This parameter BCD encoded.
      The year digit indicating millenium occupies bits 0-3 of the first octet, and the year
      digit indicating century occupies bits 4-7 of the first octet.
      The year digit indicating decade occupies bits 0-3 of the second octet, whilst the digit
      indicating the year within the decade occupies bits 4-7 of the second octet.
      The most significant month digit occupies bits 0-3 of the third octet, and the least
      significant month digit occupies bits 4-7 of the third octet.
      The most significant day digit occupies bits 0-3 of the fourth octet, and the least
      significant day digit occupies bits 4-7 of the fourth octet.
      The most significant hours digit occupies bits 0-3 of the fifth octet, and the least
      significant hours digit occupies bits 4-7 of the fifth octet.
      The most significant minutes digit occupies bits 0-3 of the sixth octet, and the least
      significant minutes digit occupies bits 4-7 of the sixth octet.
      The most significant seconds digit occupies bits 0-3 of the seventh octet, and the least
      significant seconds digit occupies bits 4-7 of the seventh octet.
__
___
      The timezone information occupies the eighh octet. For the encoding of Timezone refer to
      Reference [29], 3G TS 23.040.
--
___
      The BCD digits are packed and encoded as follows:
__
--
      Bit 7 6 5
                                        3 2 1 0
__
                                       1st digit
               2nd digit
                                                                       Octet 1
                                     4th digit
___
              3rd digit
                                                                      Octet 2
__
              nth digit
                                 | n-1th digit
                                                                      Octet m
---
              0000
                                digit 0
              0001
                                 digit 1
              0010
                                 digit 2
              0011
                                 digit 3
              0100
                                 digit 4
              0101
                                 digit 5
              0110
                                 digit 6
              0111
                                digit 7
              1000
                                digit 8
              1001
                                digit 9
              1010
                                spare
              1011
                                 spare
___
              1100
                                 spare
--
              1101
                                spare
              1110
                                 spare
--
              1101
                                 spare
-- where the leftmost bit of the digit is either bit 7 or bit 3 of the octet.
Tone
                                                                        ::= SEOUENCE {
      toneID
                                       [0] Integer4,
                                       [1] Integer4
                                                                               OPTIONAL.
      duration
      <del>...</del>...
-- The duration specifies the length of the tone in seconds, value 0 indicates infinite duration.
TPDataCodingScheme
                                                           ::= OCTET STRING (SIZE (1))
 -- TP Data Coding Scheme according to 3G TS 23.040
TPProtocolIdentifier
                                                           ::= OCTET STRING (SIZE (1))
 -- indicates the protocol used above SM-Transfer Layer as specified in 3G TS 23.040
TPShortMessageSubmissionInfo
                                                           ::= OCTET STRING (SIZE (1))
 -- contains the 1<sup>st</sup> octect of the SMS-SUBMIT TPDU as specified in 3G TS 23.040
                                                           ::= OCTET STRING (SIZE (1..7))
TPValidityPeriod
 -- indicates the length of the validity period or the absolute time of the validity
-- period termination as specified in 3G TS 23.040
-- the length of ValidityPeriod is either 1 octet or 7 octets
TransferredVolume
                                                            ::== CHOICE {
             volumeIfNoTariffSwitch
                                                           [0] :== INTEGER (0..4294967295),
             volumeIfTariffSwitchInterval [1]:== SEQUENCE {
                    volumeSinceLastTariffSwitch
                                                                        [0] :== INTEGER (0..4294967295),
                    volumeTariffSwitchInterval
                                                                        [1] :== INTEGER (0..4294967295) OPTIONAL
     volumeSinceLastTariffSwitch and volumeTariffSwitchInterval are measeured in bytes.
      volume If No Tariff Switch, \ volume Since Last Tariff Switch \ and \ volume Tariff Switch Interval \ and \ volume Tariff Switch \
      are measured in bytes.
UnavailableNetworkResource ::= ENUMERATED {
                         unavailableResources (0),
```

```
componentFailure (1),
                basicCallProcessingException (2),
                resourceStatusFailure (3),
                endUserFailure (4)
  Indicates the network resource that failed.
VariablePart {PARAMETERS-BOUND : bound}
                                                               ::= CHOICE {
                         [0] Integer4,
    integer
                         [1] Digits {bound}, -- Generic digits
    number
                         [2] OCTET STRING (SIZE(2)), -- HH: MM, BCD coded
    time
    date
                         [3] OCTET STRING (SIZE(4)), -- YYYYMMDD, BCD coded
                         [4] OCTET STRING (SIZE(4))
    price
    Indicates the variable part of the message. Time is BCD encoded.
    The most significant hours digit occupies bits 0-3 of the first octet, and the least
    significant digit occupies bits 4-7 of the first octet. The most significant minutes digit
    occupies bits 0-3 of the second octet, and the least significant digit occupies bits 4-7
   of the second octet.
   Date is BCD encoded. The year digit indicating millenium occupies bits 0-3 of the first octet,
    and the year digit indicating century occupies bits 4-7 of the first octet. The year digit
    indicating decade occupies bits 0-3 of the second octet, whilst the digit indicating the year
    within the decade occupies bits 4-7 of the second octet.
   The most significant month digit occupies bits 0-3 of the third octet, and the least
    significant month digit occupies bits 4-7 of the third octet. The most significant day digit
   occupies bits 0-3 of the fourth octet, and the least significant day digit occupies bits 4-7
    of the fourth octet.
   Price is BCD encoded. The digit indicating hundreds of thousands occupies bits 0-3 of the
   first octet, and the digit indicating tens of thousands occupies bits 4-7 of the first octet. The digit indicating thousands occupies bits 0-3 of the second octet, whilst the digit
--
    indicating hundreds occupies bits 4-7 of the second octet. The digit indicating tens occupies
   bits 0-3 of the third octet, and the digit indicating 0 to 9 occupies bits 4-7 of the third
___
    octet. The tenths digit occupies bits 0-3 of the fourth octet, and the hundredths digit
___
    occupies bits 4-7 of the fourth octet.
   For the encoding of digits in an octet, refer to the timeAndtimezone parameter
  The Definition of range of constants follows
minCauseLength INTEGER ::= 2
numOfInfoItems INTEGER ::= 4
END
```

5.2 Error types

```
CAP-errortypes {ccitt(0) identified-organization(4) etsi(0) 3gpp(?)mobileDomain(0) umts-network(1) modules(3)
cCAP-errortypes(1) version3(0)}
-- This module contains the type definitions for the IN CS2 errors.
-- Where a parameter of type CHOICE is tagged with a specific tag value, the tag is automatically
-- replaced with an EXPLICIT tag of the same value.
DEFINITIONS IMPLICIT TAGS ::=
BEGIN
IMPORTS
ros-InformationObjects, datatypes, errorcodes FROM CAP-object-identifiers
        {ccitt(0) identified-organization(4) etsi(0) 3gpp(?)mobileDomain(0) umts-network(1) module(0)modules(3)
cCAP-object-identifiers(17) version3(0)}
   ERROR
FROM Remote-Operations-Information-Objects ros-InformationObjects
    InvokeID,
    UnavailableNetworkResource
FROM CAP-datatypes datatypes
    errcode-canceled,
    errcode-cancelFailed,
    errcode-eTCFailed.
    errcode-improperCallerResponse,
    errcode-missingCustomerRecord,
    errcode-missingParameter,
    errcode-parameterOutOfRange
    errcode-requestedInfoError,
    errcode-systemFailure,
    errcode-taskRefused,
    errcode-unavailableResource,
    errcode-unexpectedComponentSequence,
    errcode-unexpectedDataValue,
    errcode-unexpectedParameter
    errcode-unknownLegID,
    errcode-unknownPDPIDd
FROM CAP-errorcodes errorcodes;
-- TYPE DEFINITION FOR CAP ERRORS FOLLOWS
canceled ERROR
```

```
CODE
             errcode-canceled
    The operation has been canceled.
  cancelFailed ERROR
      PARAMETER SEQUENCE {
                                  [0] ENUMERATED {
         problem
             unknownOperation
              tooLate
             operationNotCancellable (2)
          operation
                                 [1] InvokeID,
İ
      CODE
             errcode-cancelFailed
  -- The operation failed to be canceled.
  eTCFailed ERROR
                             ::= {
     CODE errcode-eTCFailed
  -- The establish temporary connection failed.
  \verb|improperCallerResponse ERROR ::= \{ \\
      CODE errcode-improperCallerResponse
  -- The caller response was not as expected.
  missingCustomerRecord ERROR ::= {
     CODE
            errcode-missingCustomerRecord
   - The Service Logic Program could not be found in the gsmSCF.
  missingParameter ERROR
           errcode-missingParameter
     CODE
  -- An expected optional parameter was not received.
  parameterOutOfRange ERROR ::= {
      CODE
             errcode-parameterOutOfRange
  -- The parameter was not as expected (e.g. missing or out of range).
  requestedInfoError ERROR
                             ::= {
      PARAMETER ENUMERATED {
                                         (1),
             unknownRequestedInfo
                                        (2)
             requestedInfoNotAvailable
              -- other values FOR FURTHER STUDY
      CODE
              errcode-requestedInfoError
  -- The requested information cannot be found.
  systemFailure ERROR
                             ::= {
      PARAMETER UnavailableNetworkResource
           errcode-systemFailure
  -- The operation could not be completed due to a system failure at the serving physical entity.
  taskRefused ERROR
     PARAMETER ENUMERATED {
                                          (0),
             generic
              unobtainable
                                          (1),
             congestion
                                          (2)
              --other values FOR FURTHER STUDY
             errcode-taskRefused
      CODE
  -- An entity normally capable of the task requested cannot or chooses not to perform the task at
  -- this time. This includes error situations like congestion and unobtainable address as used in
  -- e.g. the connect operation.)
                             ::= {
  unavailableResource ERROR
      CODE errcode-unavailableResource
  -- A requested resource is not available at the serving entity.
  unexpectedComponentSequence ERROR ::= {
            errcode-unexpectedComponentSequence
    An incorrect sequence of Components was received (e.g. "DisconnectForwardConnection"
  -- followed by "PlayAnnouncement").
  unexpectedDataValue ERROR ::= {
      CODE
             errcode-unexpectedDataValue
```

```
-- The data value was not as expected (e.g. routing number expected but billing number received)
\verb"unexpectedParameter ERROR ::= \{
          errcode-unexpectedParameter
    CODE
 - A parameter received was not expected.
unknownLegID ERROR
                        ::= {
    CODE
           errcode-unknownLegID
    }
-- Leg not known to the gsmSSF.
unknownPDPID ERROR
           errcode-unknownPDPID
    CODE
-- PDPID not known by the receiving entity.
END
```

5.3 Operation codes

 ${\tt opcode-furnishChargingInformationSMS}$

```
CAP-operationcodes {ccitt(0) identified-organization(4) etsi(0) 3gpp(?)mobileDomain(0) umts-network(1)
modules(0)modules(3)
CAPcAP-operationcodes(2) version3(0)}
DEFINITIONS ::=
BEGIN
TMPORTS
ros-InformationObjects FROM CAP-object-identifiers
    \{ \texttt{ccitt}(\texttt{0}) \ \ identified-organization(\texttt{4}) \ \ etsi(\texttt{0}) \ \ \frac{\texttt{3gpp(?)}\underline{mobileDomain(\texttt{0})}}{\texttt{mobileDomain(\texttt{0})}} \ \ umts-network(\texttt{1}) \ \ \frac{\texttt{modules(\texttt{0})}\underline{modules(\texttt{3})}}{\texttt{modules(\texttt{3})}} 
CAPcAP-object-identifiers(17) version3(0)}
FROM Remote-Operations-Information-Objects ros-InformationObjects
-- the operations are grouped by the identified operation packages.
-- gsmSCF activation Package
    opcode-initialDP
                                                     Code ::= local: 0
   gsmSCF/gsmSRF activation of assist Package
    opcode-assistRequestInstructions
                                                     Code ::= local: 16
  Assist connection establishment Package
    opcode-establishTemporaryConnection
                                                     Code ::= local: 17
  Generic disconnect resource Package
    opcode-disconnectForwardConnection
                                                     Code ::= local: 18
 - Non-assisted connection establishment Package
                                                     Code ::= local: 19
    opcode-connectToResource
  Connect Package (elementary gsmSSF function)
                                                     Code ::= local: 20
    opcode-connect
-- Call handling Package (elementary gsmSSF function)
                                                     Code ::= local: 22
    opcode-releaseCall
  BCSM Event handling Package
    opcode-requestReportBCSMEvent
                                                     Code ::= local: 23
                                                     Code ::= local: 24
    opcode-eventReportBCSM
-- gsmSSF call processing Package
    opcode-continue
                                                     Code ::= local: 31
    opcode-continueWithArgument
                                                     Code ::= local: 56
-- Timer Package
    opcode-resetTimer
                                                     Code ::= local: 33
   Billing Package
    opcode-furnishChargingInformation
                                                     Code ::= local: 34
  Charging Package
    opcode-applyCharging
                                                     Code ::= local: 35
    opcode-applyChargingReport
                                                     Code ::= local: 36
 - Call report Package
    opcode-callInformationReport
                                                     Code ::= local: 44
                                                     Code ::= local: 45
    opcode-callInformationRequest
  Signalling control Package
    opcode-sendChargingInformation
                                                     Code ::= local: 46
  Specialized resource control Package
                                                     Code ::= local: 47
    opcode-playAnnouncement
    opcode-promptAndCollectUserInformation
                                                     Code ::= local: 48
                                                     Code ::= local: 49
    opcode-specializedResourceReport
-- Cancel Package
    opcode-cancel
                                                     Code ::= local: 53
 - Activity Test Package
    opcode-activityTest
                                                     Code ::= local: 55
 - Sms Activation Package
    opcode-initialDPSMS
                                                     Code ::= local: 60
-- Sms Activity Test Package
    opcode-activityTestSMS
                                                     Code ::= local: 61
  Sms Billing Package
```

Code ::= local: 62

Sms Connect Package	
opcode-connectSMS	Code ::= local: 63
Sms Event Handling Package	
opcode-requestReportSMSEvent	Code ::= local: 64
opcode-eventReportSMS	Code ::= local: 65
Sms Processing Package	
opcode-continueSMS	Code ::= local: 66
Sms Release Package	
opcode-releaseSMS	Code ::= local: 67
Sms Timer Package	
opcode-resetTimerSMS	Code ::= local: 68
Gprs Activity Test Package	
opcode-activityTestGPRS	Code ::= local: 70
Gprs Charging Package	
opcode-applyChargingGPRS	Code ::= local: 71
opcode-applyChargingReportGPRS	Code ::= local: 72
Gprs Cancel Package	
opcode-cancelGPRS	Code ::= local: 73
Gprs Connect Package	
opcode-connectGPRS	Code ::= local: 74
Gprs Processing Package	
opcode-continueGPRS	Code ::= local: 75
Gprs Exception Information Package	
opcode-entityReleasedGPRS	Code ::= local: 76
Gprs Billing Package	
opcode-furnishChargingInformationGPRS	Code ::= local: 77
Gprs Scf Activation Package	
opcode-initialDPGPRS	Code ::= local: 78
Gprs Release Package	
opcode-releaseGPRS	Code ::= local: 79
Gprs Event Handling Package	
opcode-eventR r eportGPRS	Code ::= local: 80
opcode-requestReportGPRSEvent	Code ::= local: 81
Gprs Timer Package	
opcode-resetTimerGPRS	Code ::= local: 82
Gprs Charge Advice Package	
opcode-sendChargingInformationGPRS	Code ::= local: 83

END

5.4 Error codes

```
CAP-errorcodes {ccitt(0) identified-organization(4) etsi(0) 3gpp(?)mobileDomain(0) umts-network(1)
modules(0)modules(3)
CAPcap-errorcodes(3) version3(0)}
DEFINITIONS ::=
BEGIN
TMPORTS
ros-InformationObjects FROM CAP-object-identifiers
             \{ \texttt{ccitt}(0) \ \text{identified-organization}(4) \ \texttt{etsi}(0) \ \ \frac{3\texttt{gpp}(?)}{\texttt{mobileDomain}(0)} \ \texttt{umts-network}(1) \ \ \frac{\texttt{modules}(0)}{\texttt{modules}(3)} \\ \text{modules}(3) \ \ \text{modules}(3) \ 
\underline{\text{CAP}}\underline{\text{cAP}}\text{-object-identifiers(17) version3(0)}\}
            Code
FROM Remote-Operations-Information-Objects ros-InformationObjects
            errcode-canceled
                                                                                                                                                         Code ::= local: 0
            errcode-cancelFailed
                                                                                                                                                         Code ::= local: 1
            errcode-eTCFailed
                                                                                                                                                         Code ::= local: 3
            errcode-improperCallerResponse
                                                                                                                                                         Code ::= local: 4
            errcode-missingCustomerRecord
                                                                                                                                                         Code ::= local: 6
            errcode-missingParameter
                                                                                                                                                         Code ::= local:
            errcode-parameterOutOfRange
                                                                                                                                                         Code ::= local: 8
            errcode-requestedInfoError
                                                                                                                                                         Code ::= local: 10
                                                                                                                                                        Code ::= local: 11
            errcode-systemFailure
                                                                                                                                                        Code ::= local: 12
            errcode-taskRefused
                                                                                                                                                        Code ::= local: 13
            errcode-unavailableResource
                                                                                                                                                        Code ::= local: 14
            errcode-unexpectedComponentSequence
                                                                                                                                                        Code ::= local: 15
            errcode-unexpectedDataValue
            errcode-unexpectedParameter
                                                                                                                                                        Code ::= local: 16
                                                                                                                                                        Code ::= local: 17
            errcode-unknownLegID
                                                                                                                                                        Code ::= local: 18
            errcode-unknownPDPIDd
END
```

5.5 Classes

```
 \begin{array}{lll} & \text{CAP-classes } \left\{ \text{ccitt(0) identified-organization(4) etsi(0) } \frac{3\text{gpp(?)} \underline{\text{mobileDomain(0)}}}{\text{modules(3)}} & \text{umts-network(1)} \\ & \frac{\text{modules(0)} \underline{\text{modules(3)}}}{\text{CAP-classes(4) version3(0)}} \end{array} \right. \\ \\ & \begin{array}{ll} & \text{CAP-classes(4) version3(0)} \end{array}
```

```
DEFINITIONS ::=
BEGIN
IMPORTS
    ROS-OBJECT-CLASS, CONTRACT, OPERATION-PACKAGE, Code, OPERATION 	au
    CONNECTION-PACKAGE
FROM Remote-Operations-Information-Objects ros-InformationObjects
    emptyBind, emptyUnbind
FROM Remote-Operations-Useful-Definitions ros-UsefulDefinitions
    id-package-emptyConnection,
    id-rosObject-gsmSCF,
    id-rosObject-gsmSRF,
    id-rosObject-gsmSSF,
    ros-InformationObjects,
    ros-UsefulDefinitions,
    gsmSSF-gsmSCF-Protocol,
    gsmSCF-gsmSRF-Protocol,
    datatypes
 FROM \ CAP-object-identifiers \ \left\{ccitt(0) \ identified-organization(4) \ etsi(0) \ \frac{3gpp(?)mobileDomain(0)}{3gpp(?)mobileDomain(0)} \ umts-network(1) \right\} 
modules(30)
cCAP-object-identifiers (17) version3(0)}
    capSsfToScfGeneric
    capAssistHandoffssfToScf,
    inCs2AssistHandoffssfToScf,
    inCs2ScfToSsfGeneric,
    inCs2SsfToScfGeneric
{\tt FROM\ CAP-gsmSSF-gsmSCF-pkgs-contracts-acs\_gsmSSF-gsmSCF-Protocolar}
    gsmSRF-gsmSCF-contract
FROM CAP-gsmSCF-gsmSRF-pkgs-contracts-acs gsmSCF-gsmSRF-Protocol
    CriticalityType
FROM CAP-datatypes datatypes
gsmSSF ROS-OBJECT-CLASS ::= {
    INITIATES
                {capSsfToScfGeneric|
                 capAssistHandoffssfToScf}
                 {capSsefToScsfGeneric}
    RESPONDS
                 id-rosObject-gsmSSF}
    ID
gsmSRF ROS-OBJECT-CLASS ::= {
                {gsmSRF-gsmSCF-contract}
    INITIATES
    TD
                 id-rosObject-gsmSRF
gsmSCF ROS OBJECT CLASS ::= {
   INITIATES {capScfToSsfGeneric
    RESPONDS
                 {capSsfToScfGeneric|
                 capAssistHandoffssfToScf |
   gsmSRF to gsmSCF contracts
                gsmSRF-gsmSCF-contract |
    TD
                 <del>id rosObject gsmSCF}</del>
EXTENSION ::= CLASS {
    &ExtensionType,
    &criticality
                    CriticalityType DEFAULT ignore,
    &id Code
WITH SYNTAX {
    EXTENSION-SYNTAX
                         &ExtensionType
    CRITICALITY
                         &criticality
    IDENTIFIED BY
                         &id
-- Example of addition of an extension named 'Some Network Specific Indicator' of type
   BOOLEAN, with criticality 'abort' and to be identified as extension number 1
-- Example of definition using the above information object class:
-- SomeNetworkSpecificIndicator EXTENSION ::= {
    EXTENSION-SYNTAX
                         BOOLEAN
    CRITICALITY
                         abort
    IDENTIFIED BY
                         local: 1
-- Example of transfer syntax, using the ExtensionField datatype as specified in subclause 4.1.
-- Assuming the value of the extension is set to TRUE, the extensions parameter
```

```
-- becomes a Sequence of type INTEGER ::= 1, criticality ENUMERATED ::= 1 and value [1]
-- EXPLICIT BOOLEAN ::= TRUE.
-- Use of Q.1400 defined Extension is for further study.
-- In addition the extension mechanism marker is used to identify the future minor additions
-- to CAP.
\texttt{firstExtension} \ \texttt{EXTENSION} ::= \{
    EXTENSION-SYNTAX
                        NULL
    CRITICALITY
                         ignore
    IDENTIFIED BY
                         local: 1
  firstExtension is just an example.
SupportedExtensions {PARAMETERS-BOUND : bound} EXTENSION ::= {firstExtension, ...
-- full set of network operator extensions -
-- SupportedExtension is the full set of the network operator extensions.
inEmptyUnbind OPERATION ::= {
   RETURN RESULT FALSE
   ALWAYS RESPONDS FALSE }
emptyConnectionPackage CONNECTION-PACKAGE ::= {
    BIND emptyBind
    UNBIND inEmptyUnbind
    RESPONDER UNBIND
                       TRUE
            id-package-emptyConnection
PARAMETERS-BOUND ::= CLASS
    &minAccessPointNameLength
                                                  INTEGER,
    &maxAccessPointNameLength
                                                  INTEGER,
    &minAChBillingChargingLength
                                                  INTEGER.
    &maxAChBillingChargingLength
                                                  INTEGER,
    &minAttributesLength
                                                  INTEGER,
    &maxAttributesLength
                                                  INTEGER,
    &maxBearerCapabilityLength
                                                  INTEGER,
    &minCalledPartyBCDNumberLength
                                                  INTEGER,
    &maxCalledPartyBCDNumberLength
                                                  INTEGER,
    &minCalledPartyNumberLength
                                                  INTEGER,
    \& {\tt maxCalledPartyNumberLength}
                                                  INTEGER.
    &minCallingPartyNumberLength
                                                  INTEGER,
    \& {\tt maxCallingPartyNumberLength}
                                                  INTEGER.
    &minCallResultLength
                                                  INTEGER.
    &maxCallResultLength
                                                  INTEGER .
    &minCarrierLength
                                                  INTEGER.
                                                  INTEGER,
    &maxCarrierLength
    \verb§\&maxCauseLength"
                                                  INTEGER,
    &minDigitsLength
                                                  INTEGER,
    &maxDigitsLength
                                                  INTEGER.
    &minFCIBillingChargingLengthLength
                                                  INTEGER,
    &maxFCIBillingChargingLengthLength
                                                  INTEGER,
    &minFCIBillingChargingDataLength
                                                  INTEGER,
    &maxFCIBillingChargingDataLength
                                                  INTEGER,
    &minFCIBillingChargingLength
                                                  INTEGER,
    &maxFCIBillingChargingLength
                                                  INTEGER,
    &minGenericNumberLength
                                                  INTEGER,
    &maxGenericNumberLength
                                                  INTEGER,
    &minIPSSPCapabilitiesLength
                                                  INTEGER,
    &maxIPSSPCapabilitiesLength
                                                  INTEGER.
    &minLocationNumberLength
                                                  INTEGER,
    &maxLocationNumberLength
                                                  INTEGER,
    &minMessageContentLength
                                                  INTEGER,
    &maxMessageContentLength
                                                  INTEGER,
    &minOriginalCalledPartyIDLength
                                                  INTEGER,
    &maxOriginalCalledPartyIDLength
                                                  INTEGER,
    &minReceivedInformationLength
                                                  INTEGER,
    &maxReceivedInformationLength
                                                  INTEGER.
    &minRedirectingPartvIDLength
                                                  INTEGER .
    &maxRedirectingPartyIDLength
                                                  INTEGER.
    &minScfIDLength
                                                  INTEGER.
    &maxScfIDLength
                                                  INTEGER .
    &minSCIBillingChargingLength
                                                  INTEGER.
                                                  INTEGER,
    &maxSCIBillingChargingLength
    \verb§\&minTimeAndTimezoneLength"
                                                  INTEGER,
                                                  INTEGER,
    &maxTimeAndTimezoneLength
    &numOfBCSMEvents
                                                  INTEGER,
                                                  INTEGER,
    &numOfSMSEvents
                                                  INTEGER,
    &numOfGPRSEvents
    &numOfExtensions
                                                  INTEGER,
    &numOfGenericNumbers
                                                  INTEGER.
    &numOfMessageIDs
                                                  INTEGER-
WITH SYNTAX
{
    MINIMUM-FOR-ACCESS-POINT-NAME
                                                  &minAccessPointNameLength
    MAXIMUM-FOR-ACCESS-POINT-NAME
                                                  &maxAccessPointNameLength
```

```
MINIMUM-FOR-ACH-BILLING-CHARGING
                                              &minAChBillingChargingLength
MAXIMUM-FOR-ACH-BILLING-CHARGING
                                              &maxAChBillingChargingLength
MINIMUM-FOR-ATTRIBUTES
                                              &minAttributesLength
MAXIMUM-FOR-ATTRIBUTES
                                              &maxAttributesLength
MAXIMUM-FOR-BEARER-CAPABILITY
                                              &maxBearerCapabilityLength
MINIMUM-FOR-CALLED-PARTY-BCD-NUMBER
                                              &minCalledPartyBCDNumberLength
MAXIMUM-FOR-CALLED-PARTY-BCD-NUMBER
                                              &maxCalledPartyBCDNumberLength
MINIMUM-FOR-CALLED-PARTY-NUMBER
                                              &minCalledPartyNumberLength
MAXIMUM-FOR-CALLED-PARTY-NUMBER
                                              &maxCalledPartyNumberLength
MINIMUM-FOR-CALLING-PARTY-NUMBER
                                              &minCallingPartyNumberLength
MAXIMUM-FOR-CALLING-PARTY-NUMBER
                                              &maxCallingPartyNumberLength
MINIMUM-FOR-CALL-RESULT
                                              &minCallResultLength
MAXIMUM-FOR-CALL-RESULT
                                              &maxCallResultLength
MINIMUM FOR CARRIER
                                              &minCarrierLength
MAXIMUM-FOR-CARRIER
                                              &maxCarrierLength
MAXIMUM-FOR-CAUSE
                                              &maxCauseLength
MINIMUM-FOR-DIGITS
                                              &minDigitsLength
MAXIMUM-FOR-DIGITS
                                              &maxDigitsLength
MINIMUM-FOR-FCI-BILLING-CHARGING-DATA
                                              &minFCIBillingChargingDataLength
MAXIMUM-FOR-FCI-BILLING-CHARGING-DATA
                                              \& {\tt maxFCIBillingCharging} \underline{{\tt Data}} {\tt Length}
MINIMUM-FOR-FCI-BILLING-CHARGING
                                              &minFCIBillingChargingLength
MAXIMUM-FOR-FCI-BILLING-CHARGING
                                              &maxFCIBillingChargingLength
MINIMUM-FOR-GENERIC-NUMBER
                                              &minGenericNumberLength
MAXIMUM-FOR-GENERIC-NUMBER
                                              &maxGenericNumberLength
MINIMUM-FOR-IP-SSP-CAPABILITIES
                                              &minIPSSPCapabilitiesLength
MAXIMUM-FOR-IP-SSP-CAPABILITIES
                                              &maxIPSSPCapabilitiesLength
MINIMUM-FOR-LOCATION-NUMBER
                                              &minLocationNumberLength
MAXIMUM-FOR-LOCATION-NUMBER
                                              &maxLocationNumberLength
MINIMUM-FOR-MESSAGE-CONTENT
                                              &minMessageContentLength
MAXIMUM-FOR-MESSAGE-CONTENT
                                              &maxMessageContentLength
MINIMUM-FOR-ORIGINAL-CALLED-PARTY-ID
                                              &minOriginalCalledPartyIDLength
                                              &maxOriginalCalledPartyIDLength
MAXIMUM-FOR-ORIGINAL-CALLED-PARTY-ID
MINIMUM-FOR-RECEIVED-INFORMATION
                                              &minReceivedInformationLength
MAXIMUM-FOR-RECEIVED-INFORMATION
                                              &maxReceivedInformationLength
MINIMUM-FOR-REDIRECTING-ID
                                              &minRedirectingPartyIDLength
MAXIMUM-FOR-REDIRECTING-ID
                                              &maxRedirectingPartyIDLength
{\tt MINIMUM-FOR-GSM} {\tt gsm} {\tt SCF-ID}
                                              &minScfIDLength
MAXIMUM-FOR-GSMgsmSCF-ID
                                              &maxScfIDLength
MINIMUM-FOR-SCI-BILLING-CHARGING
                                              &minSCIBillingChargingLength
MAXIMUM-FOR-SCI-BILLING-CHARGING
                                              &maxSCIBillingChargingLength
MINIMUM-FOR-TIME-AND-TIMEZONE
                                              &minTimeAndTimezoneLength
MAXIMUM-FOR-TIME-AND-TIMEZONE
                                              &maxTimeAndTimezoneLength
NUM-OF-BCSM-EVENT
                                              &numOfBCSMEvents
NUM-OF-SMS-EVENTS
                                              &numOfSMSEvents
NUM-OF-GPRS-EVENTS
                                              &numOfGPRSEvents
NUM-OF-EXTENSIONS
                                              &numOfExtensions
NUM-OF-GENERIC-NUMBERS
                                              &numOfGenericNumbers
NUM-OF-MESSAGE-IDS
                                              &numOfMessageIDs
```

-- The following instance of the parameter bound is just an example cCAPnetworknetworkSpecificBoundSet PARAMETERS-BOUND ::=

```
MINIMUM-FOR-ACCESS-POINT-NAME
MAXIMUM-FOR-ACCESS-POINT-NAME
                                                10
MINIMUM-FOR-ACH-BILLING-CHARGING
MAXIMUM-FOR-ACH-BILLING-CHARGING
                                                177
MINIMUM-FOR-ATTRIBUTES
MAXIMUM-FOR-ATTRIBUTES
                                                10
MAXIMUM-FOR-BEARER-CAPABILITY
                                                11
MINIMUM-FOR-CALLED-PARTY-BCD-NUMBER
MAXIMUM-FOR-CALLED-PARTY-BCD-NUMBER
                                                41
MINIMUM-FOR-CALLED-PARTY-NUMBER
MAXIMUM-FOR-CALLED-PARTY-NUMBER
                                                12
MINIMUM-FOR-CALLING-PARTY-NUMBER
MAXIMUM-FOR-CALLING-PARTY-NUMBER
                                                10
MINIMUM-FOR-CALL-RESULT
                                                12
MAXIMUM-FOR-CALL-RESULT
                                                24
MINIMUM-FOR-CARRIER
MAXIMUM-FOR-CARRIER
MINIMUM FOR CAUSE
                                                2
MAXIMUM-FOR-CAUSE
                                                2
                                                2
MINIMUM-FOR-DIGITS
MAXIMUM-FOR-DIGITS
                                                11
MINIMUM FOR FCI BILLING CHARGING
MAXIMUM-FOR-FCI-BILLING-CHARGING
                                                <del>49172</del>
MINIMUM-FOR-FCI-BILLING-CHARGING-DATA
MAXIMUM-FOR-FCI-BILLING-CHARGING-DATA
                                                <del>40</del>160
MINIMUM-FOR-FCI-BILLING-CHARGING MAXIMUM-FOR-FCI-BILLING-CHARGING
                                                172
MINIMUM-FOR-GENERIC-NUMBER
MAXIMUM-FOR-GENERIC-NUMBER
                                                11
MINIMUM-FOR-IP-SSP-CAPABILITIES
                                                1
MAXIMUM-FOR-IP-SSP-CAPABILITIES
                                                4
MINIMUM-FOR-LOCATION-NUMBER
                                                2
```

```
MAXIMUM-FOR-LOCATION-NUMBER
                                                 10
    MINIMUM-FOR-MESSAGE-CONTENT
                                                 1
    MAXIMUM-FOR-MESSAGE-CONTENT
                                                 127
    MINIMUM-FOR-ORIGINAL-CALLED-PARTY-ID
    MAXIMUM-FOR-ORIGINAL-CALLED-PARTY-ID
                                                 10
    MINIMUM FOR RECEIVED INFORMATION
    MAXIMUM FOR RECEIVED INFORMATION
    MINIMUM-FOR-REDIRECTING-ID
    MAXIMUM-FOR-REDIRECTING-ID
                                                 10
    MINIMUM-FOR-GSMgsmSCF-ID
    MAXIMUM-FOR-GSMgsmSCF-ID
                                                 10
    MINIMUM-FOR-SCI-BILLING-CHARGING
    MAXIMUM-FOR-SCI-BILLING-CHARGING
                                                 69
    MINIMUM-FOR-TIME-AND-TIME-ZONE
                                                 8
    MAXIMUM-FOR-TIME-AND-TIME-ZONE
                                                 8
    NUM-OF-BCSM-EVENT
                                                 10
    NUM-OF-SMS-EVENTS
                                                 10
    NUM-OF-GPRS-EVENTS
                                                 10
    NUM-OF-EXTENSIONS
    NUM-OF-GENERIC-NUMBERS
                                                 5
    NUM-OF INFO ITEMS
   NUM OF MESSAGE IDS
    NUM-OF-MESSAGE-IDS
END
```

5.6 Object IDentifiers (IDs)

```
 {\tt CAP-object-identifiers} \ \left\{ {\tt ccitt}(0) \ identified-organization(4) \ etsi(0) \ \frac{3gpp(?)}{mobileDomain(0)} \ umts-network(1) \ identified-organization(4) \ etsi(0) \ umts-network(4) \ etsi(0) \ etsi(0) \ etsi(0) \ etsi(0) \ etsi(0)
modules(3\theta)
cecap-object-identifiers(17) version3(0)}
DEFINITIONS ::=
BEGIN
    -- This module assigns object identifiers for Modules, Packages, Contracts and AC
  -- For Modules from TCAP, ROS,
tc-Messages
                                                                                                                                              OBJECT IDENTIFIER ::=
                   {ccitt
                                                    recommendation q 773 modules(2) messages(1) version3(3)}
           -NotationExtensions
                                                                                                                                             OBJECT IDENTIFIER ::=
                   {ccitt recommendation q 775 modules(2) notation-extension (4) version1(1)}
ros-InformationObjects
                                                                                                                                          OBJECT IDENTIFIER ::=
                   {joint-iso-ccitt remote-operations(4) informationObjects(5) version3version1(0)}
                                                                                                                                             OBJECT IDENTIFIER ::=
ros-genericPDUs
                    {joint-iso-ccitt remote-operations(4) generic-ROS-PDUs(6) <del>version3</del>version1(0)}
ros-UsefulDefinitions
                                                                                                                                             OBJECT IDENTIFIER ::=
                  {joint-iso-ccitt remote-operations(4) useful-definitions(7) version3version1(0)}
                                                                                                                                             OBJECT IDENTIFIER ::=
sese-APDUs
                  {joint-iso-ccitt genericULS(20) modules(1) seseAPDUs(6)}
                                                                                                                                             OBJECT IDENTIFIER ::=
guls-Notation
                  {joint-iso-ccitt genericULS (20) modules (1) notation (1)}
guls-SecurityTransformations
                                                                                                                                           OBJECT IDENTIFIER ::=
                   {joint-iso-ccitt genericULS (20) modules (1) gulsSecurityTransformations (3)}
ds-UsefulDefinitions
                                                                                                                                              OBJECT IDENTIFIER ::=
                  {joint-iso-ccitt ds(5) module(1) usefulDefinitions(0) 3}
spkmGssTokens
                                                                                                                                             OBJECT IDENTIFIER ::=
                   {iso(1) identified-organization(3) dod(6) internet(1) security(5) mechanisms(5) spkm(1) spkmGssTokens(10)}
            For IN CS1 Modules
contexts
                                                                                                                                            OBJECT IDENTIFIER ::=
                  {ccitt(0) identified-organization(4) etsi(0) 3gpp(?) umts-network(1) modules (30) contexts (8???)
selectedContexts (1) version3(1)}
            For CAP Modules
                                                                                                                                              OBJECT IDENTIFIER ::=
datatypes
                   {ccitt(0) identified-organization(4) etsi(0) 3gpp(?)mobileDomain(0) umts-network(1) modules(30) ceap-
datatypes (0) version3(0)}
errortypes
                                                                                                                                              OBJECT IDENTIFIER ::=
                  {ccitt(0) identified-organization(4) etsi(0) 3gpp(?)mobileDomain(0) umts-network(1) modules(30) cCAP-
errortypes (1) version3(0)}
                                                                                                                                             OBJECT IDENTIFIER ::=
operationcodes
                  {ccitt(0) identified-organization(4) etsi(0) 3gpp(?)mobileDomain(0) umts-network(1) modules(30) cGAP-
operationcodes (2) version3(0)}
                                                                                                                                              OBJECT IDENTIFIER ::=
errorcodes
                  \{ \texttt{ccitt}(0) \ identified-organization(4) \ etsi(0) \ \frac{3\texttt{gpp}(?) \texttt{mobileDomain}(0)}{\texttt{mobileDomain}(0)} \ \texttt{umts-network}(1) \ \texttt{modules}(\underline{3}\theta) \ \underline{\texttt{c}}(2\Phi) = 0 \}
errorcodes (3) version3(0)}
                                                                                                                                             OBJECT IDENTIFIER ::=
classes
                  \{ \texttt{ccitt}(0) \ \ identified-organization(4) \ \ etsi(0) \ \ \frac{\texttt{3gpp(?)} mobileDomain(0)}{\texttt{mobileDomain(0)}} \ \ \texttt{umts-network(1)} \ \ modules(\underline{3\theta}) \ \ \underline{\texttt{c}} \ \ \underline{\texttt{C}} \ \ \underline{\texttt{AP-classes}} \ \ \underline{\texttt{c}} \ \underline{\texttt{c}} \ \ \underline{\texttt{c}} 
  (4) version3(0)}
 gsmSSF-gsmSCF-Operations
                                                                                                                                                                                 OBJECT IDENTIFIER ::=
                  \{ \texttt{ccitt}(0) \ \text{identified-organization}(4) \ \text{etsi}(0) \ \frac{3\texttt{gpp}(?)}{\texttt{mobileDomain}(0)} \ \text{umts-network}(1) \ \text{modules}(3\theta) \ \text{cGAP-gsmSSF-level}(1) \ \text{modules}(3\theta) \ \text{cGAP-gsmSSF-level}(1) \ \text{constant}(1) \ \text{modules}(1) \ \text{constant}(1) \ \text{con
gsmSCF-ops-args (5) version3(0)}
```

```
gsmSSF-gsmSCF-Protocol
                                         OBJECT IDENTIFIER ::=
     {ccitt(0) identified-organization(4) etsi(0) 3gpp(?)mobileDomain(0) umts-network(1) modules(30) cGAP-gsmSSF-
 gsmSCF-pkgs-contracts-acs (6) version3(0)}
 gsmSCF-gsmSRF-Operations
                                              OBJECT IDENTIFIER ::=
      { ccitt(0) identified-organization(4) etsi(0) 3gpp(?)mobileDomain(0) umts-network(1) modules(30) cCAP-
 \texttt{gsmSCF-gsmSRF-ops-args} \ (\underline{\textbf{57}}) \ \text{version} \underline{\textbf{32}} (\textbf{0}) \big\}
 gsmSCF-gsmSRF-Protocol
                                         OBJECT IDENTIFIER ::=
     { ccitt(0) identified-organization(4) etsi(0) 3gpp(?)mobileDomain(0) umts-network(1) modules(30) ccap-
  \begin{array}{lll} {\tt gsmSCSF-gsmSRF-pkgs-contracts-acs} & (86) & {\tt version32}(0) \} \\ {\tt smss\overline{MS}-Operations} & {\tt OBJECT} & {\tt IDENTIFIER} & ::= \\ \end{array} 
     {ccitt(0) identified-organization(4) etsi(0) 3gpp(?)mobileDomain(0) umts-network(1) modules(3) cAP-SMS-ops-
 args (22) version3(0)}
 sms-SSF-gsmSCF-Protocol

(ccitt(0) identified-organization(4) etsi(0) 3gpp(?)mobileDomain(0) umts-network(1) modules(3) cAP-sms-SSF-
 gprsSSF-gsmSCF-Operations
                                              OBJECT IDENTIFIER ::=
     {ccitt(0) identified-organization(4) etsi(0) 3gpp(?)mobileDomain(0) umts-network(1) modules(3) cAP-GPRS-ops-
 args (24) version3(1)
 gprsSSF-gsmSCF-Protocol
                                              OBJECT IDENTIFIER ::=
      {ccit(0) identified-organization(4) etsi(0) 3gpp(?)mobileDomain(0) umts-network(1) modules(3) cAP-gprsSSF-
 gsmSCF-pkgs-contracts-acs (25) version3(0)}
                       OBJECT IDENTIFIER ::=
 id-CAP
      umts-network(1) cAP3(20)}
                       OBJECT IDENTIFIER ::= {???}{ccitt(0) identified-organization(4) ccitt(0) identified-
 organization(4) etsi(0) 3gpp(?) umts network(1) cAP3(20)}
                       OBJECT IDENTIFIER ::=
 id-CAPOE
     {ccitt(0) identified-organization(4) ccitt(0) identified-organization(4) etsi(0) 3gpp(?)mobileDomain(0)
 umts-network(1) cCAP3OE(2120)}
 id-ac
                                                  OBJECT IDENTIFIER ::= {id-CAP
                                                  OBJECT IDENTIFIER ::= {id-CAP0E OBJECT IDENTIFIER ::= {id-CAP
 id-acE
                                                                                           ac(3)
 id-as
                                                                                           as(5)
 id-asE
                                                  OBJECT IDENTIFIER ::= {id-CAP0E
                                                                                           as(5)}
                                                  OBJECT IDENTIFIER ::= {id-CAP}
OBJECT IDENTIFIER ::= {id-CAP}
OBJECT IDENTIFIER ::= {id-CAP0E}
OBJECT IDENTIFIER ::= {id-CAP
 id-rosObject
                                                                                           rosObject(25)}
                                                                                           contract(26)}
 id-contract
 id-contractE
                                                                                          contract(26)
                                                                                         package(27)}
package(27)}
 id-package
                                                  OBJECT IDENTIFIER ::= {id-CAPOE
 id-packageE
 -- for ac, as, rosObject, contract and package, the values are identical to Q1218
 -- ROS Objects
                                                  OBJECT IDENTIFIER ::= {id-rosObject 4}
OBJECT IDENTIFIER ::= {id-rosObject 5}
 id-rosObject-qsmSCF
 id-rosObject-gsmSSF
                                                  OBJECT IDENTIFIER ::= {id-rosObject 6}
 id-rosObject-gsmSRF
 -- gsmSSF/gsmSCF AC
                                                  OBJECT IDENTIFIER ::= {id-acE 4}
OBJECT IDENTIFIER ::= {id-acE 6}
 id-ac-CAP-gsmSSF-scfGenericAC
 id-ac-CAP-gsmSSF-scfAssistHandoffAC
id ac CAP gsmSCF ssfGenericAC
                                                  OBJECT IDENTIFIER ::= {id acE 8}
 -- gsmSRF/gsmSCF AC
 id-ac-gsmSRF-gsmSCF
                                                  OBJECT IDENTIFIER ::= {id-ac 14}
    gprsSSF/gsmSCF AC
                                                  OBJECT IDENTIFIER ::= {id-acE 50}
OBJECT IDENTIFIER ::= {id-acE 51}
 id-ac-CAP-gprsSSF-gsmSCF-AC
 id-ac-CAP-gsmSCF-gprsSSF-AC
    gprsSSF/gsmSCF or gsmSSF/gsmSCF AC
 id-ac-cap3-sms-AC
                                                  OBJECT IDENTIFIER ::= {id-acE 61}
   gsmSSF/gsmSCF Contracts
                                                  OBJECT IDENTIFIER ::= {id-contractE 3}
OBJECT IDENTIFIER ::= {id-contractE 5}
 id-CAPSsfToScfGeneric
 id-CAPAssistHandoffssfToScf
id CAPScfToSsfGeneric
                                                  OBJECT IDENTIFIER ::= {id contractE 6}
 -- gsmSRF/gsmSCF Contracts
 id-contract-gsmSRF-gsmSCF
                                                  OBJECT IDENTIFIER ::= {id-contract 13}
    gprsSSF/gsmSCF or gsmSSF/gsmSCF Contracts
 id-cap3GprsSsfTogsmScf
                                                       OBJECT IDENTIFIER ::= {id-acE 15}
 -- gsmSSF/gsmSCF Operation Packages
 id-package-scfActivation
                                                  OBJECT IDENTIFIER ::= {id-package 11}
 id-package-gsmSRF-scfActivationOfAssist
                                                  OBJECT IDENTIFIER ::= {id-package 15}
 \verb|id-package-assistConnectionEstablishment|\\
                                                  OBJECT IDENTIFIER ::=
                                                                            {id-package 16
 id-package-genericDisconnectResource
                                                  OBJECT IDENTIFIER ::= {id-package 17}
```

```
id-package-nonAssistedConnectionEstablishment
                                                                      {id-package 18}
                                               OBJECT IDENTIFIER ::=
                                               OBJECT IDENTIFIER ::=
  id-package-connect
                                                                      {id-package 19
  id-package-callHandling
                                               OBJECT IDENTIFIER ::=
                                                                      id-packageE 20}
  id-package-bcsmEventHandling
                                               OBJECT IDENTIFIER ::=
                                                                      {id-package 21}
                                               OBJECT IDENTIFIER ::=
  id-package-ssfCallProcessing
                                                                      {id-packageE 24}
  id-package-timer
                                               OBJECT IDENTIFIER ::=
                                                                      {id-package 26]
                                               OBJECT IDENTIFIER ::=
                                                                      (id-package 27
  id-package-billing
  id-package-charging
                                               OBJECT IDENTIFIER ::=
                                                                      id-package 28
  id-package-callReport
                                               OBJECT IDENTIFIER ::=
                                                                      id-package 32
  id-package-signallingControl
                                               OBJECT IDENTIFIER ::=
                                                                      id-package 33
                                               OBJECT IDENTIFIER ::=
  id-package-activityTest
                                                                      id-package 34
                                                                      {id-packageE 36}
                                               OBJECT IDENTIFIER ::=
  id-package-cancel
    qsmSRF/qsmSCF Operation Packages
  id-package-specializedResourceControl
                                               OBJECT IDENTIFIER ::= {id-package 42}
  id-package-gsmSRF-scfCancel
                                               OBJECT IDENTIFIER ::= {id-package 43}
 -- gprsSSF/gsmSCF Operation Packages-
                                               OBJECT IDENTIFIER ::=
                                                                      (id-package 50)
  id-package-gprsSCFActivationPackage
                                               OBJECT IDENTIFIER ::=
                                                                      id-package 51
                                               OBJECT IDENTIFIER ::=
  id-package-gprsConnectPackage
                                                                      (id-package 52)
  id-package-gprsReleasePackage
                                               OBJECT IDENTIFIER ::=
                                                                       id-package 53
  id-package-gprsEventHandlingPackage
                                               OBJECT IDENTIFIER ::=
                                                                      {id-package 54
  \verb|id-package-gprsSCFTimerPackage|\\
                                               OBJECT IDENTIFIER ::=
                                                                      {id-package 55
  id-package-gprsSCFBillingPackage
                                               OBJECT IDENTIFIER ::=
                                                                      (id-package 56
  id-package-gprsSCFChargingPackage
                                               OBJECT IDENTIFIER ::=
                                                                      id-package 57
  id-package-gprsSCFActivityTestPackage
                                               OBJECT IDENTIFIER ::=
                                                                      {id-package 58
  id-package-gprsSCFCancelPackage
                                               OBJECT IDENTIFIER ::=
                                                                      id-package 59
  id-package-gprsSCFChargeAdvicePackage
                                               OBJECT IDENTIFIER ::=
                                                                      {id-package 60]
  id-package-gprsContinue
                                               OBJECT
                                                      IDENTIFIER
                                                                       id-package 49
  id-package-gprsExceptionInformation
                                               OBJECT IDENTIFIER ::=
                                                                      {id-package 50}
    gprsSSF/gsmSCF or gsmSSF/gsmSCF Operation Packages
  id-package-smsActivation
                                               OBJECT IDENTIFIER ::=
                                                                      {id-package 61
                                               OBJECT IDENTIFIER ::= {id-package 62}
  id-package-smsConnect
  id-package-smsContinue
                                                      IDENTIFIER ::=
                                                                      {id-package 63
                                               OBJECT IDENTIFIER ::=
                                                                      {id-package 64}
  id-package-smsRelease
                                               OBJECT IDENTIFIER ::=
                                                                      id-package 65
  id-package-smsEventHandling
  id-package-smsBilling
                                               OBJECT IDENTIFIER ::= {id-package 66}
                                               OBJECT IDENTIFIER ::=
  id-package-smsActivityTest
                                                                      {id-package 6'
                                               OBJECT IDENTIFIER ::=
  id-package-smsTimer
                                                                      {id-package 68}
    gsmSSF/gsmSCF Abstract Syntaxes
  id-as-gsmSSF-scfGenericAS
                                               OBJECT IDENTIFIER ::= {id-asE 4}
                                               OBJECT IDENTIFIER ::= {id-asE 6}
  id-as-assistHandoff-gsmSSF-scfAS
 id as gsmSCF ssfGenericAS
                                               OBJECT IDENTIFIER ::=
                                                                      {id-asE 7}
    gsmSRF/gsmSCF Abstract Syntaxes
                                               OBJECT IDENTIFIER ::= {id-as 14}
  id-as-basic-gsmSRF-gsmSCF
id as basic gsmSCF gsmSRF
                                               OBJECT IDENTIFIER ::= {id as 15}
  -- gprsSSF/gsmSCF Abstract Syntaxes
  id-as-gprsSSF-gsmSCF-AS
                                               OBJECT IDENTIFIER ::= {id-as 50}
  id-as-gsmSCF-gprsSSF-AS
                                               OBJECT IDENTIFIER ::= {id-as 51}
    gprsSSF/gsmSCF or gsmSSF/gsmSCF Abstract Syntaxes
  id-as-sms-AS
                                               OBJECT IDENTIFIER ::= {id-as 61}
  END
```

מוונ

*** Next Modified Section ***

6 Circuit Switched Call Control

6.1 gsmSSF/CCF - gsmSCF Interface

6.1.1 Operations and arguments

```
errortypes, datatypes, operationcodes, classes, tc-Messages, ros-InformationObjects
FROM CAP-object-identifiers
    {ccitt(0) identified-organization(4) etsi(0) 3gpp(?)mobileDomain(0) umts-network(1) modules(0)modules(3)
cCCAP-object-identifiers(17) version3(0)}
    OPERATION
FROM Remote-Operations-Information-Objects ros-InformationObjects
tc-Messages, classes FROM CAP-object-identifiers
        {ccitt(0) identified organization(4) etsi(0) 3gpp(?) umts network(1) module(0) CAPCAP object
identifiers(17) version3(0)}
    InvokeIdType
FROM TCAPMessages tc-Messages
    ServiceKey
FROM CS1-DataTypes { ccitt(0) identified-organization(4) etsi(0) inDomain(1)mobileDomain(0)
in-network(1) modules(0) cs1-datatypes(2) version1(0)}
    MiscCallInfo
FROM CS2-datatypes { ccitt(0) identified-organization(4) etsi(0) inDomain(1) mobileDomain(0)
in-network(1) cS2(20) modules(0) in-cs2-datatypes (0) version1(0)}
    IMSI.
    Ext-BasicServiceCode
FROM MAP-CommonDataTypes {ccitt(0) identified-organization(4) etsi(0) mobileDomain(0)
gsm-Network(1) modules(3) map-CommonDataTypes(18) version6(6)}
    CUG-Index
    CUG-Interlock,
    CUG-Info,
    LocationInformation,
    SubscriberState
FROM MAP-MS-DataTypes {ccitt(0) identified-organization(4) etsi(0) mobileDomain(0)
gsm-Network(1) modules(3) map-MS-DataTypes(11) version6(6)}
    CallReferenceNumber,
    SuppressionOfAnnouncement
FROM MAP-CH-DataTypes {ccitt(0) identified-organization(4) etsi(0) mobileDomain(0)
gsm-Network(1) modules(3) map-CH-DataTypes(13) version6(6)}
    ISDN-AddressString
FROM MAP-CommonDataTypes {ccitt identified-organization(4) etsi(0) mobileDomain(0) gsm-Network (1) modules (3) map-CommonDataTypes (18) version6(6)}
        PARAMETERS-BOUND
FROM CAP-classes classes
    opcode-activityTest,
    opcode-applyCharging,
    opcode-applyChargingReport,
    opcode-assistRequestInstructions,
    opcode-callInformationReport,
    opcode-callInformationRequest,
    opcode-cancel,
    opcode-connect,
    opcode-connectToResource,
    opcode-continue,
    opcode-continueWithArgument,
    opcode-disconnectForwardConnection,
    opcode-establishTemporaryConnection,
    opcode-eventReportBCSM,
    opcode-furnishChargingInformation,
    opcode-initialDP,
    opcode-releaseCall,
    opcode-requestReportBCSMEvent,
    opcode-resetTimer,
    opcode-sendChargingInformation,
FROM CAP-operationcodes operationcodes
    AChBillingChargingCharacteristics {},
    AdditionalCallingPartyNumber {},
    AlertingPattern.
    AssistingSSPIPRoutingAddress {},
    BCSMEvent {},
    BearerCapability {}
    CalledPartyNumber {},
    CalledPartyBCDNumber {},
CallingPartyNumber {},
    CallingPartysCategory,
    CallResult {},
    CallSegmentID {},
    Carrier{},
    Cause {},
    CGEncountered,
    CorrelationID {},
```

CountersValue,

```
DateAndTime,
     DestinationRoutingAddress {},
     Digits {},
EventSpecificInformationBCSM {},
     EventTypeBCSM,
     ExtensionField {},
     FCIBillingChargingCharacteristics {},
     GenericNumbers {},
     HighLayerCompatibility,
     initialCallSegment,
     InvokeID,
     IPRoutingAddress {}
     IPSSPCapabilities {},
     leg1,
     leg1,
LocationNumber {},
     MiscCallInfo,
     MonitorMode.
     NACarrierInformation,
     NA-Info,
     OCSIApplicable,
     OriginalCalledPartyID {},
     ReceivingSideID,
     RedirectingPartyID {},
     RedirectionInformation,
     RequestedInformationList {},
     RequestedInformationTypeList {},
     ScfID {},
     SCIBillingChargingCharacteristics {},
     SendingSideIDd,
     ServiceInteractionIndicatorsTwo,
     ServiceKey,
     TimeAndTimezone {},
     TimerID,
     TimerValue
FROM CAP-datatypes datatypes
     cancelFailed,
     eTCFailed,
     improperCallerResponse,
     missingCustomerRecord,
     missingParameter,
     parameterOutOfRange,
     requestedInfoError,
     systemFailure,
     taskRefused,
     unavailableResource,
     unexpectedComponentSequence,
     unexpectedDataValue,
     unexpectedParameter,
     unknownLegID
FROM CAP-errortypes errortypes
activityTest OPERATION ::= {
     RETURN RESULT TRUE
     CODE
             opcode-activityTest
-- Direction: gsmSCF \xrightarrow{->} gsmSSF, Timer: T_{at} -- This operation is used to check for the continued existence of a relationship
-- between the gsmSCF and gsmSSF, assistSSF or gsmSRF. If the relationship is -- still in existence, then the gsmSSF will respond. If no reply is received,
-- then the gsmSCF will assume that the gsmSSF, assistSSF or grmSRF has failed
-- in some way.
applyCharging {PARAMETERS-BOUND : bound} OPERATION ::= {
                      ApplyChargingArg {bound}
     ARGUMENT
     RETURN RESULT
                      FALSE
     ERRORS
                       {missingParameter
                      unexpectedComponentSequence |
                      unexpectedParameter
                      unexpectedDataValue
                      parameterOutOfRange
                       systemFailure
                       taskRefused
                      unknownLegID}
     CODE
                      opcode-applyCharging
-- Direction: gsmSCF \xrightarrow{->} gsmSSF, Timer: T_{ac}
 -- This operation is used for interacting from the gsmSCF with the gsmSSF charging mechanisms.
-- The ApplyChargingReport operation provides the feedback from the gsmSSF to the gsmSCF.
ApplyChargingArg {PARAMETERS-BOUND : bound} ::= SEQUENCE {
                                             [0] AChBillingChargingCharacteristics {bound},
     {\tt aChBillingChargingCharacteristics}
     partyToCharge
                                             [2] SendingSideID DEFAULT sendingSideID : leg1,
                                             [3] SEQUENCE SIZE (1..bound.&numOfExtensions) OF
     extensions
```

ExtensionField {bound} OPTIONAL, The partyToCharge parameter indicates the party in the call to which the ApplyCharging operation -- shall be applied. applyChargingReport {PARAMETERS-BOUND : bound} OPERATION ::= { ApplyChargingReportArg {bound} RETURN RESULT FALSE ERRORS {missingParameter unexpectedComponentSequence | unexpectedParameter unexpectedDataValue parameterOutOfRange systemFailure | taskRefused } opcode-applyChargingReport CODE -- Direction: gsmSSF $\xrightarrow{->}$ gsmSCF, Timer: T_{acr} -- This operation is used by the gsmSSF to report to the gsmSCF the occurrence of a specific charging event as requested by the gsmSCF using the ApplyCharging operation. ApplyChargingReportArg {PARAMETERS-BOUND : bound} ::= CallResult {bound} assistRequestInstructions {PARAMETERS-BOUND : bound} OPERATION ::= { AssistRequestInstructionsArg {bound} RETURN RESULT FALSE ERRORS {missingCustomerRecord| missingParameter | systemFailure | taskRefused | unexpectedComponentSequence | unexpectedDataValue | unexpectedParameter} CODE opcode-assistRequestInstructions -- Direction: gsmSSF <u>-></u>→ gsmSCF or gsmSRF <u>-></u>→ gsmSCF, Timer: Tari -- This operation is $\overline{us}ed$ when there is an $\overline{ass}ist$ or a hand-off procedure and may be -- sent by the gsmSSF or gsmSRF to the gsmSCF. This operation is sent by the -- assisting gsmSSF to gsmSCF, when the initiating gsmSSF has set up a connection to -- the gsmSRF or to the assisting gsmSSF as a result of receiving an -- EstablishTemporaryConnection or Connect operation (in the case of hand-off) from -- the gsmSCF. -- Refer to clause 18 for a description of the procedures associated with this operation. AssistRequestInstructionsArg {PARAMETERS-BOUND : bound} ::= SEQUENCE { [0] CorrelationID {bound}, correlationID *iPSSPCapabilities* [2] IPSSPCapabilities {bound}, [3] SEQUENCE SIZE(1..bound.&numOfExtensions) OF ExtensionField {bound} extensions OPTIONAL denotes network operator specific use. The value of the correlationID may be the -- Called Party Number supplied by the initiating gsmSSF. callInformationReport {PARAMETERS-BOUND : bound} OPERATION ::= { ARGUMENT CallInformationReportArg {bound} RETURN RESULT FALSE ALWAYS RESPONDS FALSE opcode-callInformationReport CODE -- Direction: gsmSSF $\xrightarrow{->}$ gsmSCF, Timer: T_{cirp} -- This operation is used to send specific call information for a single call to the gsmSCF as -- requested by the gsmSCF in a previous CallInformationRequest. CallInformationReportArg {PARAMETERS-BOUND : bound} ::= SEQUENCE { requestedInformationList [0] RequestedInformationList {bound}, extensions [2] SEQUENCE SIZE(1..bound.&numOfExtensions) ExtensionField {bound} OPTIONAL, legID [3] ReceivingSideID OPTIONAL, callInformationRequest {PARAMETERS-BOUND : bound} OPERATION ::= { CallInformationRequestArg {bound} ARGUMENT RETURN RESULT FALSE ERRORS {missingParameter | parameterOutOfRange | requestedInfoError | systemFailure taskRefused | unexpectedComponentSequence | unexpectedDataValue | unexpectedParameter

unknownLegID}

```
CODE
                      opcode-callInformationRequest
-- Direction: gsmSCF \xrightarrow{->} gsmSSF, Timer: T_{\text{cirq}} -- This operation is used to request the gsmSSF to record specific information about a single call and
 -- report it to the gsmSCF (with a CallInformationReport operation).
CallInformationRequestArg {PARAMETERS-BOUND : bound}::= SEQUENCE {
     requestedInformationTypeList
                                       [0] RequestedInformationTypeList {bound},
                                       [2] SEQUENCE SIZE(1..bound.&numOfExtensions) OF
     extensions
                                                                     ExtensionField {bound} OPTIONAL,
                                       [3] ReceivingSideIDSendingSideIDd
                                                                                               OPTIONAL,
     legID
 -- OPTIONAL denotes network operator optional.
cancel {PARAMETERS-BOUND : bound} OPERATION ::=::= {
     ARGUMENT
                      CancelArg {bound}
     RETURN RESULT
                      FALSE
     ERRORS
                      {cancelFailed |
                      missingParameter |
                      taskRefused}
     CODE
                      opcode-cancel
-- Direction: gsmSCF \xrightarrow{->} gsmSSF, or gsmSCF \xrightarrow{->} gsmSRF, Timer: T_{can} -- This operation cancels the correlated previous operation or all previous requests. The following
 -- operations can be canceled: PlayAnnouncement, PromptAndCollectUserInformation.
CancelArg {PARAMETERS-BOUND : bound}::= CHOICE {
                          [0] InvokeID,
     invokeID
     allRequests
                          [1] NULL
   The InvokeID has the same value as that which was used for the operation to be cancelled.
 connect {PARAMETERS-BOUND : bound} OPERATION ::= {
     ARGUMENT
                      ConnectArg {bound}
     RETURN RESULT
                      FALSE
     ERRORS
                      {missingParameter |
                      parameterOutOfRange |
                      systemFailure |
                      taskRefused
                      unexpectedComponentSequence |
                      unexpectedDataValue |
                      unexpectedParameter}
     CODE
                      opcode-connect
-- Direction: gsmSCF\rightarrow- gsmSSF, Timer: T_{CON}
-- This operation is used to request the gsmSSF to perform the call processing actions
 -- to route or forward a call to a specified destination. To do so, the gsmSSF may or
 -- may not use destination information from the calling party (e.g. dialed digits),
 -- depending on the information provided by the gsmSCF.
 -- Call processing resumes at the Analyzed_Information PIC in the O-BCSM.
ConnectArg {PARAMETERS-BOUND : bound} ::= SEQUENCE {
     destinationRoutingAddress
                                       [0] DestinationRoutingAddress {bound},
     alertingPattern
                                       [1] AlertingPattern
                                                                                       OPTIONAL.
     {\tt originalCalledPartyID}
                                        [6] OriginalCalledPartyID {bound}
                                                                                       OPTIONAL,
     extensions
                                       [10] SEQUENCE SIZE(1..bound.&numOfExtensions) OF
                                           ExtensionField {bound}
                                                                                       OPTIONAL
                                                                                       OPTIONAL,
    serviceInteractionIndicatorsTwo [15] ServiceInteractionIndicatorsTwo
     callingPartysCategory
                                       [28] CallingPartysCategory
     redirectingPartyID
                                        [29] RedirectingPartyID {bound}
                                                                                       OPTIONAL,
     {\tt redirectionInformation}
                                       [30] RedirectionInformation
     genericNumbers
                                       [14] GenericNumbers {bound}
                                                                                       OPTIONAL,
     serviceInteractionIndicatorsTwo [15] ServiceInteractionIndicatorsTwo
     suppressionOfAnnouncement
                                        [55] SuppressionOfAnnouncement
                                                                                       OPTIONAL,
                                       [56] OCSIApplicable
     oCSIApplicable
                                                                                       OPTIONAL,
     na-Info
                                       [57] NA-Info
                                                                                       OPTIONAL.
     cliPresentationIndicator
                                       [58] CliPresentationIndicator
                                                                                      OPTIONAL.
     connectArgExtension
                                       [59] ConnectArgExtension
                                                                                       OPTIONAL,
     ···<del>·</del>
     na-Info is included at the discretion of the gsmSCF operator.
                                       ::= SEQUENCE {
 ConnectArgExtension
                                       [0] CugCUG-Interlock
                                                                                       OPTIONAL.
     cug-Interlock
     cug-OutgoingAccess
                                       [1] NULL
                                                                                       OPTIONAL.
 ARGUMENT
                      ConnectToResourceArg {bound}
     RETURN RESULT
                      FALSE
     ERRORS
                      {missingParameter |
                      systemFailure |
                      taskRefused
```

unexpectedComponentSequence |

```
unexpectedDataValue
                      unexpectedParameter|
                      unknownLegID}
    CODE
                      opcode-connectToResource
   Direction: gsmSCF -> gsmSSF, Timer: T_{\text{ctr}} This operation is used to connect a call from the SSP to the physical entity
   containing the gsmSRF.
-- Refer to clause 18 for a description of the procedures associated with this operation.
ConnectToResourceArg {PARAMETERS-BOUND : bound} ::= SEQUENCE {
    resourceAddress CHOICE {
         ipRoutingAddress
                                        [0] IPRoutingAddress {bound},
         none
                                       [3] NULL-
         },
                                       [4] SEQUENCE SIZE(1..bound.&numOfExtensions) OF
    extensions
                                                                      ExtensionField {bound}
                                                                                                OPTIONAL.
    serviceInteractionIndicatorsTwo [7] ServiceInteractionIndicatorsTwo
                                                                                                OPTIONAL,
continue OPERATION ::= {
    RETURN RESULT FALSE
    ALWAYS RESPONDS FALSE
    CODE
                      opcode-continue
-- Direction: gsmSCF -> gsmSSF, Timer: T<sub>cue</sub>
-- This operation is used to request the gsmSSF to proceed with call processing at the
-- DP at which it previously suspended call processing to await gsmSCF instructions
-- (i.e. proceed to the next point in call in the BCSM). The gsmSSF continues call
   processing without substituting new data from gsmSCF.
continueWithArgument {PARAMETERS-BOUND : bound} OPERATION ::= {
                      ContinueWithArgumentArg {bound}
    ARGUMENT
    RETURN RESULT
                      FALSE
    ERRORS
                      {missingParameter |
                      parameterOutOfRange
                      unexpectedComponentSequence |
                      unexpectedDataValue |
                      unexpectedParameter}
    CODE
                      opcode-continueWithArgument
-- Direction: gsmSCF \xrightarrow{->} gsmSSF, Timer: T_{cwa}
-- This operation is used to request the gsmSSF to proceed with call processing at the
\operatorname{\mathsf{--}} DP at which it previously suspended call processing to await gsmSCF instructions
-- (i.e. proceed to the next point in call in the BCSM). The gsmSSF continues call
-- processing with the modified call setup information as received from the gsmSCF.
ContinueWithArgumentArg {PARAMETERS-BOUND : bound} ::= SEQUENCE {
                                        [1] AlertingPattern
    alertingPattern
                                                                                        OPTIONAL,
    extensions
                                        [6] SEQUENCE SIZE(1..bound.&numOfExtensions) OF
                                            ExtensionField {bound}
                                                                                        OPTIONAL.
    serviceInteractionIndicatorsTwo [7] ServiceInteractionIndicatorsTwo
                                                                                        OPTIONAL,
    <u>originalCalledPartyID</u>
                                        [5052] OriginalCalledPartyID {bound}
    callingPartysCategory
                                        [5153] CallingPartysCategory
                                                                                        OPTIONAL,
    redirectingPartyID
                                        [52<del>54] RedirectingPartyID {bound}</del>
                                                                                        OPTIONAL,
    redirectionInformation
                                        [5355] RedirectionInformation
                                                                                        OPTIONAL,
                                        [5456] GenericNumbers {bound}
    genericNumbers
                                                                                        OPTIONAL,
    suppressionOfAnnouncement
                                        [5557] SuppressionOfAnnouncement
                                                                                        OPTIONAL,
                                       [<del>56</del>58] NA-Info
    na-Info
                                                                                        OPTIONAL,
                                                                                        OPTIONAL,
    \verb"continueWithArgumentArgExtension"
                                        [59] ContinueWithArgumentArgExtension
                                        [57] Cug-Interlock
                                                                                        OPTIONAL,
    cuq-Interlock
                                        [58] NULL
                                                                                        OPTIONAL,
    cug-OutgoingAccess
    ···<del>·</del>
                                        ::= SEQUENCE {
ContinueWithArgumentArgExtension
                                        [0] <del>Cug</del>CUG-Interlock
                                                                                        OPTIONAL,
    cug-Interlock
                                                                                        OPTIONAL,
    cug-OutgoingAccess
                                        [1] NULL
     . . .
disconnectForwardConnection OPERATION ::= {
    RETURN RESULT
                     FALSE
    ERRORS
                      {systemFailure
                      taskRefused
                      unexpectedComponentSequence}
    CODE
                      opcode-disconnectForwardConnection
-- Direction: gsmSCF \xrightarrow{->} gsmSSF, Timer: T_{\rm dfc} -- This operation is used to disconnect a forward temporary connection or a connection to a
-- resource. Refer to clause 18 for a description of the procedures associated with this operation.
```

```
establishTemporaryConnection {PARAMETERS-BOUND : bound} OPERATION ::= {
       ARGUMENT
                                  EstablishTemporaryConnectionArg {bound}
       RETURN RESULT
                                  FALSE
                            {eTCFailed |
       ERRORS
                            missingParameter |
                            systemFailure |
                            taskRefused
                            unexpectedComponentSequence |
                            unexpectedDataValue |
                            unexpectedParameter
                            unknownLegID}
       CODE
                           opcode-establishTemporaryConnection
-- Direction: gsmSCF ->→ gsmSSF, Timer: Tetc
 -- This operation is used to create a connection to a resource for a limited period
-- of time (e.g. to play an announcement, to collect user information); it implies
-- the use of the assist procedure. Refer to clause 18 for a description of the
-- procedures associated with this operation.
EstablishTemporaryConnectionArg {PARAMETERS-BOUND : bound} ::= SEQUENCE {
       assistingSSPIPRoutingAddress
                                                              [0] AssistingSSPIPRoutingAddress {bound},
       correlationID
                                                              [1] CorrelationID {bound}
                                                                                                             OPTIONAL,
       scfID
                                                              [3] ScfID {bound}
                                                                                                                                                       OPTIONAL,
       extensions
                                                              [4] SEQUENCE SIZE(1..bound.&numOfExtensions) OF
                                                                                                              ExtensionField {bound}
                                                                                                                                                       OPTIONAL,
       serviceInteractionIndicatorsTwo [6] ServiceInteractionIndicatorsTwo
                                                                                                                                                       OPTIONAL,
                                                              [50] NA-Info
                                                                                                                                                       OPTIONAL,
       na-Info
       } ...,
        na-info is included at the discretion of the gsmSCF operator.
eventReportBCSM {PARAMETERS-BOUND : bound} OPERATION ::= {
                                   EventReportBCSMArg {bound}
       ARGUMENT
       RETURN RESULT
                                  FALSE
       ALWAYS RESPONDS FALSE
       CODE
                                  opcode-eventReportBCSM
-- Direction: gsmSSF ->→ gsmSCF, Timer: Terb
 -- This operation is \overline{	ext{used}} to notify the gsmSCF of a call-related event (e.g. BCSM
-- events such as busy or no answer) previously requested by the gsmSCF in a
 -- RequestReportBCSMEvent operation.
EventReportBCSMArg {PARAMETERS-BOUND : bound} ::= SEQUENCE {
                                                              [0] EventTypeBCSM,
       eventTypeBCSM
       eventSpecificInformationBCSM
                                                              [2] EventSpecificInformationBCSM {bound}
                                                                                                                                                       OPTIONAL,
       legID
                                                                                                                                                                     OPTIONAL,
                                                              [3] ReceivingSideID
       miscCallInfo
                                                              [4] MiscCallInfo
                                                                                                                    DEFAULT {messageType request},
                                                              [5] SEQUENCE SIZE(1..bound.&numOfExtensions) OF
       extensions
                                                                                                              ExtensionField {bound} OPTIONAL,
furnishChargingInformation {PARAMETERS-BOUND : bound} OPERATION ::= {
       ARGUMENT
                                  FurnishChargingInformationArg {bound}
       RETURN RESULT
                                  FALSE
       ERRORS
                            {missingParameter |
                            taskRefused
                            unexpectedComponentSequence |
                            unexpectedDataValue |
                            unexpectedParameter}
       CODE
                           opcode-furnishChargingInformation
-- Direction: gsmSCF ->→ gsmSSF, Timer: Tfci
 -- This operation is used to request the gsmSSF to generate, register a call record
-- or to include some information in the default call record.
-- The registered call record is intended for off line charging of the call.
Furnish Charging Information Arg~\{PARAMETERS-BOUND~:~bound\}~::=~FCIBilling Charging Characteristics \{bound\}~instance for the control of the
initialDP {PARAMETERS-BOUND : bound} OPERATION ::= {
       ARGUMENT
                                  InitialDPArg {bound}
       RETURN RESULT
                                  FALSE
       ERRORS
                            {missingCustomerRecord |
                           missingParameter |
                            parameterOutOfRange
                            systemFailure |
                            taskRefused
                            unexpectedComponentSequence |
                            unexpectedDataValue |
                            unexpectedParameter}
       CODE
                            opcode-initialDP
-- Direction: gsmSSF \xrightarrow{>>} gsmSCF, Timer: T_{idp} -- This operation is used after a TDP to indicate request for service.
```

```
InitialDPArg {PARAMETERS-BOUND : bound} ::= SEQUENCE {
                                           [0] ServiceKey
    serviceKey
                                           [2] CalledPartyNumber {bound}
    calledPartyNumber
                                                                                               OPTIONAL,
    callingPartyNumber
                                           [3] CallingPartyNumber {bound}
                                                                                               OPTIONAL,
    callingPartysCategory
                                           [5] CallingPartysCategory
                                                                                               OPTIONAL,
                                               IPSSPCapabilities {bound}
     iPSSPCapabilities
                                                                                               OPTIONAL,
                                           [10] LocationNumber {bound}
     locationNumber
                                           [12] OriginalCalledPartyID {bound}
    originalCalledPartyID
                                           [15] SEQUENCE SIZE(1..bound.&numOfExtensions) OF
    extensions
                                                                     ExtensionField {bound} OPTIONAL,
                                           [23] HighLayerCompatibility OPTIONAL,
    highLayerCompatibility
    additionalCallingPartyNumber
                                           [25] AdditionalCallingPartyNumber {bound}
                                                                                               OPTIONAL,
                                           [27] BearerCapability {bound}
    bearerCapability
                                                                                               OPTIONAL,
    eventTypeBCSM
                                           [28] EventTypeBCSM
                                                                                               OPTIONAL,
    redirectingPartyID
                                           [29] RedirectingPartyID {bound}
                                                                                               OPTIONAL,
                                                                                               OPTIONAL,
    redirectionInformation
                                            [30] RedirectionInformation
                                            [17] Cause {bound}
                                                                                               OPTIONAL,
    cause
    serviceInteractionIndicatorsTwo
                                            [32] ServiceInteractionIndicatorsTwo
                                                                                               OPTIONAL,
                                           [50] IMSI
    iMSI
                                                                                               OPTIONAL,
    subscriberState
                                           [51] SubscriberState
                                                                                               OPTIONAL,
                                                                                               OPTIONAL,
    locationInformation
                                           [52] LocationInformation
    ext-basicServiceCode
                                           [53] Ext-BasicServiceCode
                                                                                               OPTIONAL,
    callReferenceNumber
                                           [54] CallReferenceNumber
                                                                                               OPTIONAL,
    mscAddress
                                           [55] ISDN-AddressString
                                                                                               OPTIONAL,
    {\tt calledPartyBCDNumber}
                                           [56] CalledPartyBCDNumber {bound}
                                                                                               OPTIONAL,
    timeAndTimezone
                                           [57] TimeAndTimezone {bound}
                                                                                               OPTIONAL,
    gsm-ForwardingPending
                                           [58] NULL
                                                                                               OPTIONAL,
     initialDPArgExtension
                                           [59] InitialDPArgExtension
                                                                                               OPTIONAL,
    } ... 7
InitialDPArgExtension
                                       ::= SEQUENCE {
    naCarrierInformation
                                           [0] NACarrierInformation
                                                                                      OPTIONAL,
    qmscAddress
                                           [1] ISDN-AddressString
                                                                                      OPTIONAL,
    cause
                                               Cause
                                                                                      OPTIONAL.
    cug-Info
                                           [5] CUG-Info
                                                                                      OPTIONAL,
    cug-Index
                                           [6] CUG-Index
                                                                                      OPTIONAL.
}
    If iPSSPCapabilities is not present then this denotes that a colocated gsmSRF is not
    supported by the gsmSSF. If present, then the gsmSSF supports a colocated gsmSRF capable of playing announcements via elementaryMessageIDs and variableMessages, the playing of
    tones and the collection of DTMF digits. Other supported capabilities are explicitly
    detailed in the IPSSPCapabilities parameter itself.
     naCarrierInformation is included at the discretion of the gsmSSF operator.
\verb|releaseCall| | \verb|PARAMETERS-BOUND| : bound| | operation| ::= \{ |
    ARGUMENT
                     ReleaseCallArg {bound}
    RETURN RESULT
                     FALSE
    ALWAYS RESPONDS FALSE
    CODE
                     opcode-releaseCall
-- Direction: gsmSCF \xrightarrow{->} gsmSSF, Timer: T_{rc} -- This operation is used to tear down an existing call at any phase of the call for all parties
-- involved in the call.
ReleaseCallArg {PARAMETERS-BOUND : bound} ::= Cause {bound}
 - A default value of decimal 31 (normal unspecified) shall be given .
requestReportBCSMEvent {PARAMETERS-BOUND : bound} OPERATION ::= {
    ARGUMENT
                      RequestReportBCSMEventArg {bound}
    RETURN RESULT
                      FALSE
                      {missingParameter |
    ERRORS
                      parameterOutOfRange |
                      systemFailure |
                      taskRefused |
                      unexpectedComponentSequence |
                      unexpectedDataValue
                      unexpectedParameter
                      unknownLegID}
    CODE
                      opcode-requestReportBCSMEvent
-- Direction: gsmSCF ->\rightarrow gsmSSF, Timer: T_{rrb}
-- This operation is \overline{\text{used}} to request the gsmSSF to monitor for a call-related event
-- (e.g. BCSM events such as busy or no answer), then send a notification back to the gsmSCF when
-- the event is detected.
-- NOTE:
___
          Every EDP must be explicitly armed by the gsmSCF via a RequestReportBCSMEvent operation.
___
          No implicit arming of EDPs at the gsmSSF after reception of any operation (different
          from RequestReportBCSMEvent) from the gsmSCF is allowed.
RequestReportBCSMEventArg {PARAMETERS-BOUND : bound} ::= SEQUENCE {
    bcsmEvents [0] SEQUENCE SIZE(1..bound.&numOfBCSMEvents) OF BCSMEvent {bound},
     extensions [2] SEQUENCE SIZE(1..bound.&numOfExtensions) OF ExtensionField {bound} OPTIONAL,
```

```
Indicates the BCSM related events for notification.
resetTimer {PARAMETERS-BOUND : bound} OPERATION ::= {
    ARGUMENT
                     ResetTimerArg {bound}
    RETURN RESULT
                     FALSE
                     {missingParameter |
                     parameterOutOfRange |
                     taskRefused
                     unexpectedComponentSequence |
                     unexpectedDataValue
                     unexpectedParameter}
    CODE
                     opcode-resetTimer
   Direction: gsmSCFE \xrightarrow{->} gsmSSF, Timer: T_{rt} This operation is used to request the gsmSSF to refresh an application timer in the gsmSSF.
ResetTimerArg {PARAMETERS-BOUND : bound} ::= SEQUENCE {
                     [0] TimerID DEFAULT tssf,
    timervalue
                     [1] TimerValue,
    extensions
                     [2] SEQUENCE SIZE(1..bound.&numOfExtensions) OF
                                                                    ExtensionField {bound} OPTIONAL,
    }
sendChargingInformation {PARAMETERS-BOUND : bound} OPERATION :: =: := {
                     SendChargingInformationArg {bound}
    RETURN RESULT
                     FALSE
    ERRORS
                     {missingParameter
                     unexpectedComponentSequence |
                     unexpectedParameter
                     parameterOutOfRange
                     systemFailure
                     taskRefused
                     unexpectedDataValue |
                     unknownLegID}
                     opcode-sendChargingInformation
    CODE
   Direction: gsmSCF \xrightarrow{->} gsmSSF, Timer: T<sub>SCi</sub>
   This operation is used to instruct the gsmSSF on the charging information to send by the gsmSSF.
   The charging information can either be sent back by means of signalling or internal
-- if the gsmSSF is located in the local exchange. In the local exchange
-- this information may be used to update the charge meter or to create a standard call record.
SendChargingInformationArg {PARAMETERS-BOUND : bound}::= SEQUENCE {
                                           [0] SCIBillingChargingCharacteristics {bound},
    sCIBillingChargingCharacteristics
    partyToCharge
                                           [1] SendingSideID,
    extensions
                                           [2] SEQUENCE SIZE(1..bound.&numOfExtensions) OF
                                                                 ExtensionField {bound}
    }
END
```

The following value ranges apply for operation specific timers in CAP:

short: 1 s - 10 s medium: 1 s - 60 s long: 1 s - 30 minutes

Table 6-1 lists all operation timers and the value range for each timer. The definitive value for each operation timer may be network specific and has to be defined by the network operator.

Table 6-1: Timer value ranges

Operation Name	Timer	value range
ActivityTest	T _{at}	short
ApplyCharging	T _{ac}	short
ApplyChargingReport	T _{acr}	short
AssistRequestInstructions	T _{ari}	short
CallInformationReport	T _{cirp}	short
CallInformationRequest	T _{cirq}	short
Cancel	T _{can}	short
Connect	T _{con}	short
ConnectToResource	T _{ctr}	short
Continue	T _{cue}	short
ContinueWithArgument	T _{cwa}	short
DisconnectForwardConnection	T _{dfc}	short
EstablishTemporaryConnection	T _{etc}	medium
EventReportBCSM	T _{erb}	short
FurnishChargingInformation	T _{fci}	short
InitialDP	T _{idp}	short
ReleaseCall	T _{rc}	short
RequestReportBCSMEvent	T _{rrb}	short
ResetTimer	T _{rt}	short
SendChargingInformation	T _{sci}	short

6.1.2 gsmSSF/gsmSCF packages, contracts and ACs

6.1.2.1 gsmSSF/gsmSCF ASN.1 module

```
CAP-gsmSSF-gsmSCF-pkgs-contracts-acs {ccitt(0) identified-organization(4) etsi(0) 3gpp(?)mobileDomain(0) umts-
network(1) modules(0) modules(3) cCAP-gsmSSF-gsmSCF-pkgs-contracts-acs (6) version3(0)}
-- This module describes the operation-packages, contracts and application-contexts used
-- over the gsmSSF-gsmSCF interface.
    PARAMETERS-BOUND,
    {\color{blue} {\tt networkSpecificBoundSet}} {\color{blue} {\tt cAPSpecificBoundSet}}
FROM CAP-classes classes
    ROS-OBJECT-CLASS, CONTRACT, OPERATION-PACKAGE, OPERATION
FROM Remote-Operations-Information-Objects ros-InformationObjects
    TCMessage {}
FROM TCAPMessages tc-Messages
    APPLICATION-CONTEXT, dialogue-abstract-syntax
FROM TC-Notation-Extensions tc-NotationExtensions
         activityTest,
         applyCharging {},
         applyChargingReport {},
         assistRequestInstructions {},
        callInformationReport {},
callInformationRequest {},
        cancel {},
connect {},
```

```
connectToResource {},
                    continue
                     continueWithArgument_{\{\}},
                     disconnectForwardConnection,
                     establishTemporaryConnection {},
                    eventReportBCSM {},
                     furnishChargingInformation {},
                    initialDP {},
releaseCall {},
                    requestReportBCSMEvent {},
                    resetTimer {},
sendChargingInformation {}_{-}
FROM CAP-gsmSSF-gsmSCF-ops-args gsmSSF-gsmSCF-Operations
                    playAnnouncement {},
promptAndCollectUserInformation {},
                     specializedResourceReport
FROM CAP-gsmSCF-gsmSRF-ops-args gsmSCF-gsmSRF-Operations
          {\tt specializedResourceControlPackage}~\{\}_{\tau}
{\tt FROM\ CAP-gsmSCF-gsmSRF-pkgs-contracts-acs\ gsmSCF-gsmSRF-Protocol}
          id-ac-CAP<del>cs2</del>-gsmSSF-scfGenericAC,
          id-ac-CAPcs2-gsmSSF-scfAssistHandoffAC,
           id-CAPSsfToScfGeneric,
          \verb|id-\underline{CAP|} in Cs2 \verb|AssistHand offssfToScf|,
          id-as-gsmSSF-scfGenericAS,
          id-as-assistHandoff-gsmSSF-scfAS,
          id-package-scfActivation,
          \verb|id-package-gsmSRF-scfActivationOfAssist|,\\
          \verb|id-package-assistConnectionEstablishment|,
          id-package-genericDisconnectResource
          id-package-nonAssistedConnectionEstablishment,
           id-package-connect,
          id-package-callHandling,
          id-package-bcsmEventHandling,
          id-package-ssfCallProcessing,
          id-package-scfCallInitiation,
          id-package-timer,
          id-package-billing,
          id-package-charging,
          id-package-callReport,
          id-package-signallingControl,
          id-package-activityTest,
          id-package-cancel,
classes, ros-InformationObjects, tc-Messages, tc-NotationExtensions, gsmSSF-gsmSCF-Operations, gsmSCF-gsmSRF-Operations, gsmSCF-gsmSRF-Protocol FROM CAP-object-identifiers {ccitt(0) identified-organization(4) etsi(0) 3gpp(?)mobileDomain(0) umts-network(1) modules(30) cCAP-object-identifiers (17) version3(0)}
 -- Application Contexts
cs2ssfcapssf-scfGenericAC APPLICATION-CONTEXT ::= {
          CONTRACT
                                                                                capinCs2SsfToScfGeneric
          DIALOGUE MODE
                                                                                structured
          ABSTRACT SYNTAXES
                                                                                 {dialogue-abstract-syntax |
                                                                                gsmSSF-scfGenericAbstractSyntax}
          APPLICATION CONTEXT NAME
                                                                                id-ac-CAP<del>cs2</del>-gsmSSF-scfGenericAC}
\verb|cap| \frac{1}{2} ssf-scfAssistHandoffAC | APPLICATION-CONTEXT | ::= 
          CONTRACT
                                                                                capinCs2AssistHandoffssfToScf
          DIALOGUE MODE
                                                                                structured
          ABSTRACT SYNTAXES
                                                                                {dialogue-abstract-syntax |
                                                                                assistHandoff-gsmSSF-scfAbstractSyntax]
                                                                               id-ac-CAP<del>cs2</del>-gsmSSF-scfAssistHandoffAC
          APPLICATION CONTEXT NAME
 -- Contracts
capinCs2SsfToScfGeneric CONTRACT ::= {
       dialogue initiated by gsmSSF with InitialDP Operation INITIATOR CONSUMER OF
                                                            scfActivationPackage {networkSpecificBoundSetcAPSpecificBoundSet}}
          RESPONDER CONSUMER OF
                               {activityTestPackage|
                              assist \texttt{ConnectionEstablishmentPackage} \hspace{0.2cm} \big\{ \underline{\texttt{networkSpecificBoundSet}} \hspace{0.2cm} \big| \hspace{0.2
                              bcsmEventHandlingPackage {networkSpecificBoundSetcAPSpecificBoundSet} |
                              billingPackage {networkSpecificBoundSetcAPSpecificBoundSet}
                              \texttt{callHandlingPackage} \hspace{0.2cm} \\ \{ \underline{\texttt{networkSpecificBoundSet}} \underline{\texttt{cAPSpecificBoundSet}} \}
                              callReportPackage {networkSpecificBoundSetcAPSpecificBoundSet} |
                              cancelPackage {networkSpecificBoundSetcAPSpecificBoundSet}
                              chargingPackage {networkSpecificBoundSetcAPSpecificBoundSet}
                              \verb|connectPackage| = \{ \frac{\texttt{networkSpecificBoundSet}}{\texttt{CAPSpecificBoundSet}} \}
                              genericDisconnectResourcePackage {networkSpecificBoundSetcAPSpecificBoundSet} |
                              nonAssistedConnectionEstablishmentPackage { networkSpecificBoundSetcAPSpecificBoundSet } |
```

```
signallingControlPackage {networkSpecificBoundSetcAPSpecificBoundSet} |
                                                      specializedResourceControlPackage {networkSpecificBoundSetcAPSpecificBoundSet} |
                                                      ssfCallProcessingPackage {networkSpecificBoundSetcAPSpecificBoundSet}
                                                      timerPackage {networkSpecificBoundSetcAPSpecificBoundSet}-
                       ID
                                                      id-CAP<del>inCs2</del>SsfToScfGeneric
       capinCs2AssistHandoffssfToScf CONTRACT ::=::= {
                  dialogue initiated by gsmSSF with AssistRequestInstructions
                       INITIATOR CONSUMER OF
                                                     {gsmSRF-scfActivationOfAssistPackage {networkSpecificBoundSetcAPSpecificBoundSet}}}
                       RESPONDER CONSUMER OF
                                                      {activityTestPackage
                                                     callHandlingPackage {networkSpecificBoundSetcAPSpecificBoundSet} |
                                                     \verb|cancelPackage| \{ \verb|networkSpecificBoundSet| 2 APSpecificBoundSet| \} \\
                                                     genericDisconnectResourcePackage {networkSpecificBoundSetcAPSpecificBoundSet} |
nonAssistedConnectionEstablishmentPackage {networkSpecificBoundSetcAPSpecificBoundSet} |
                                                      specializedResourceControlPackage {<del>networkSpecificBoundSet</del>cAPSpecificBoundSet} |
                                                      \texttt{timerPackage} \ \left\{ \underline{\texttt{networkSpecificBoundSet}} \underline{\texttt{cAPSpecificBoundSet}} \right\}
                       ID
                                                      id-CAPinCs2AssistHandoffssfToScf
         -- Operation Packages
       scfActivationPackage {PARAMETERS-BOUND : bound} OPERATION-PACKAGE ::=:= {
                       CONSUMER INVOKES
                                                                                                {initialDP {bound}}
                                                     id-package-scfActivation}
       gsmSRF-scfActivationOfAssistPackage {PARAMETERS-BOUND : bound} OPERATION-PACKAGE ::= {
                       CONSUMER INVOKES
                                                                                               {assistRequestInstructions {bound}}
                                                    id-package-gsmSRF-scfActivationOfAssist
       assistConnectionEstablishmentPackage {PARAMETERS-BOUND : bound}
                                                                                                                                                                                                                                                           OPERATION-PACKAGE :: =::= {
                                                                                         {establishTemporaryConnection {bound}}
                       CONSUMER INVOKES
                                                    id-package-assistConnectionEstablishment}
       genericDisconnectResourcePackage {PARAMETERS-BOUND : bound}
                                                                                                                                                                                                                                                 OPERATION-PACKAGE ::= {
                       CONSUMER INVOKES
                                                                                                 {disconnectForwardConnection-
                                                    disconnectForwardConnectionWithArgument {bound}}
                                                     id-package-genericDisconnectResource}
     nonAssistedConnectionEstablishmentPackage {PARAMETERS-BOUND : bound} OPERATION-PACKAGE ::= {
                                                    R INVOKES {connectToResource {bound}}
id-package-nonAssistedConnectionEstablishment}
                       CONSUMER INVOKES
       connectPackage {PARAMETERS-BOUND : bound} OPERATION-PACKAGE :: =::= {
                       CONSUMER INVOKES
                                                                                           {connect {bound} j
                                                     id-package-connect}
       callHandlingPackage {PARAMETERS-BOUND : bound} OPERATION-PACKAGE \cdots = ::= \{
                       CONSUMER INVOKES
                                                                                                {releaseCall {bound}}
                                                    id-package-callHandling}
      \texttt{bcsmEventHandlingPackage} \; \{ \texttt{PARAMETERS-BOUND} \; : \; \texttt{bound} \} \; \texttt{OPERATION-PACKAGE} \; \begin{array}{c} {\longleftrightarrow} \; {=} \\ {\longleftrightarrow} \; {\to} \; {=} \\ {\longleftrightarrow} \; {\to} \; {=} \\ {\longleftrightarrow} \; {\to} \; {
                                                                                                   {requestReportBCSMEvent {bound}}
{eventReportBCSM {bound}}
                       CONSUMER INVOKES
                       SUPPLIER INVOKES
                       ID
                                                    id-package-bcsmEventHandling}
       ssfCallProcessingPackage {PARAMETERS-BOUND : bound} OPERATION-PACKAGE :: =::= {
    CONSUMER INVOKES {collectInformation continueWithArgument {bound} | continue}
                                                  id-package-ssfCallProcessing}
        \texttt{timerPackage} \; \{ \texttt{PARAMETERS-BOUND} \; : \; \texttt{bound} \} \; \texttt{OPERATION-PACKAGE} \; \begin{array}{c} \vdots \\ \vdots \\ \end{array} \; \{
                       CONSUMER INVOKES
                                                                                                {resetTimer {bound}}
                                                    id-package-timer}
       billingPackage {PARAMETERS-BOUND : bound} OPERATION-PACKAGE ::=:= {
                       CONSUMER INVOKES
                                                                                                {furnishChargingInformation {bound}}
                                                     id-package-billing}
      chargingPackage {PARAMETERS-BOUND : bound} OPERATION-PACKAGE :: =: := {
                       CONSUMER INVOKES
                                                                                                {applyCharging {bound}}
                                                                                                   {applyChargingReport {bound}}
                       SUPPLIER INVOKES
                                                    id-package-charging}
     callReportPackage {PARAMETERS-BOUND : bound} OPERATION-PACKAGE ::=::= {
                                                                                                   {callInformationRequest {bound}} {callInformationReport {bound}}
                       CONSUMER INVOKES
                       SUPPLIER INVOKES
                                                    id-package-callReport}
     signallingControlPackage {PARAMETERS-BOUND : bound} OPERATION-PACKAGE ::= {
    CONSUMER INVOKES {sendChargingInformation {bound}}}
                       CONSUMER INVOKES
                                                    id-package-signallingControl}
                       ID
       activityTestPackage OPERATION-PACKAGE ::
                       CONSUMER INVOKES
                                                                                                {activityTest}
                                                    id-package-activityTest}
                                      \texttt{cancelPackage} \ \{ \texttt{PARAMETERS-BOUND} \ : \ \texttt{bound} \} \ \texttt{OPERATION-PACKAGE} \ \frac{\dots}{\dots} = \frac
                       CONSUMER INVOKES
                                                                                                {cancel {bound}}
                       TD
                                                     id-package-cancel}
            - Abstract Syntaxes
gsmSSF-scfGenericAbstractSyntax ABSTRACT-SYNTAX ::=::= {
```

```
GenericSSF-gsmSCF-PDUs
          IDENTIFIED BY
                                           id-as-gsmSSF-scfGenericAS}
 GenericSSF-gsmSCF-PDUs ::= TCMessage {{SsfToScfGenericInvokable},
                            {SsfToScfGenericReturnable}}
SsfScfGenericInvokable OPERATION :: =::= {
                           activityTest |
                           applyCharging {networkSpecificBoundSetcAPSpecificBoundSet}
                           applyChargingReport {networkSpecificBoundSetcAPSpecificBoundSet}
                           callInformationReport {networkSpecificBoundSetcAPSpecificBoundSet} | callInformationRequest {networkSpecificBoundSetcAPSpecificBoundSet} |
                            cancel {networkSpecificBoundSetcAPSpecificBoundSet}
                           cancel {networkSpecificBoundSetcAPSpecificBoundSet}
connect {networkSpecificBoundSetcAPSpecificBoundSet}
                            continueWithArgument {networkSpecificBoundSetcAPSpecificBoundSet} |
                            connectToResource {networkSpecificBoundSetcAPSpecificBoundSet}
                           disconnectForwardConnection |
                            establishTemporaryConnection {networkSpecificBoundSetcAPSpecificBoundSet} |
                            eventReportBCSM { networkSpecificBoundSetcAPSpecificBoundSet }
                            furnishChargingInformation { networkSpecificBoundSetcAPSpecificBoundSet} |
                            initialDP {networkSpecificBoundSetcAPSpecificBoundSet}
                           \texttt{releaseCall} \ \{ \underbrace{\texttt{networkSpecificBoundSet}}_{\texttt{CAPSpecificBoundSet}} ]
                           requestReportBCSMEvent {networkSpecificBoundSetcAPSpecificBoundSet} |
                           resetTimer {networkSpecificBoundSetcAPSpecificBoundSet}
                            sendChargingInformation \ \{ \underline{networkSpecificBoundSet}_{CAPSpecificBoundSet} \} \ | \ |
                           playAnnouncement {networkSpecificBoundSetcAPSpecificBoundSet} |
                           promptAndCollectUserInformation {networkSpecificBoundSetcAPSpecificBoundSet} |
                            specializedResourceReport-
 SsfScfGenericReturnable OPERATION ::=::= {
                           activityTest |
                           applyCharging {networkSpecificBoundSetcAPSpecificBoundSet}
                            applyChargingReport { networkSpecificBoundSetcAPSpecificBoundSet }
                            callInformationRequest {networkSpecificBoundSetcAPSpecificBoundSet} |
                            cancel {networkSpecificBoundSetcAPSpecificBoundSet}
                            connect {networkSpecificBoundSetcAPSpecificBoundSet}
                            connectToResource {networkSpecificBoundSetcAPSpecificBoundSet} |
                            continue
                            continueWithArgument {networkSpecificBoundSetcAPSpecificBoundSet} |
                            disconnectForwardConnection
                            establishTemporaryConnection {networkSpecificBoundSet<}
                            furnishChargingInformation {networkSpecificBoundSetcAPSpecificBoundSet}
                            initialDP { networkSpecificBoundSetcAPSpecificBoundSet } |
                           releaseCall {networkSpecificBoundSetcAPSpecificBoundSet}}
                           requestReportBCSMEvent {networkSpecificBoundSetcAPSpecificBoundSet} |
                           resetTimer {networkSpecificBoundSetcAPSpecificBoundSet}
                            sendChargingInformation {networkSpecificBoundSetcAPSpecificBoundSet} |
                           playAnnouncement {networkSpecificBoundSetcAPSpecificBoundSet} |
                           {\tt promptAndCollectUserInformation~\{} {\tt networkS} \overline{{\tt pecificBoundSet}} \underline{{\tt cAPSpecificBoundSet}} \} + \underline{{\tt retworkSpecificBoundSet}} \underline{{\tt retworkSpeci
  {\tt assistHandoff-gsmSSF-scfAbstractSyntax} \ {\tt ABSTRACT-SYNTAX} \ {\tt ::=::=} \ \{
          {\tt AssistHandoffsSF-gsmSCF-PDUs}
           IDENTIFIED BY
                                         id-as-assistHandoff-gsmSSF-scfAS}
 \{AssistHandoffssfToSc\overline{fRe}turnable\}
AssistHandoffssfToScfInvokable OPERATION ::=::= {
                           activityTest
                           assistRequestInstructions {networkSpecificBoundSetcAPSpecificBoundSet} |
                            cancel {networkSpecificBoundSet_cAPSpecificBoundSet}
                            connectToResource { networkSpecificBoundSetcAPSpecificBoundSet } |
                           disconnectForwardConnection |
                           playAnnouncement {networkSpecificBoundSetcAPSpecificBoundSet} |
                           promptAndCollectUserInformation { networkSpecificBoundSetcAPSpecificBoundSet} |
                            resetTimer {networkSpecificBoundSetcAPSpecificBoundSet} |
                           specializedResourceReport-
AssistHandoffssfToScfReturnable OPERATION :: =::= {
                           activityTest
                           assist \verb| Request Instructions | \{ \verb| networkSpecificBoundSet | CAPSpecificBoundSet | \} |
                            cancel {networkSpecificBoundSetcAPSpecificBoundSet}
                            \verb|connectToResource| \{ \verb|networkSpecificBoundSetcAPSpecificBoundSetcAPSpecificBoundSetcAPSpecificBoundSetcAPSpecificBoundSetcAPSpecificBoundSetcAPSpecificBoundSetcAPSpecificBoundSetcAPSpecificBoundSetcAPSpecificBoundSetcAPSpecificBoundSetcAPSpecificBoundSetcAPSpecificBoundSetcAPSpecificBoundSetcAPSpecificBoundSetcAPSpecificBoundSetcAPSpecificBoundSetcAPSpecificBoundSetcAPSpecificBoundSetcAPSpecificBoundSetcAPSpecificBoundSetcAPSpecificBoundSetcAPSpecificBoundSetcAPSpecificBoundSetcAPSpecificBoundSetcAPSpecificBoundSetcAPSpecificBoundSetcAPSpecificBoundSetcAPSpecificBoundSetcAPSpecificBoundSetcAPSpecificBoundSetcAPSpecificBoundSetcAPSpecificBoundSetcAPSpecificBoundSetcAPSpecificBoundSetcAPSpecificBoundSetcAPSpecificBoundSetcAPSpecificBoundSetcAPSpecificBoundSetcAPSpecificBoundSetcAPSpecificBoundSetcAPSpecificBoundSetcAPSpecificBoundSetcAPSpecificBoundSetcAPSpecificBoundSetcAPSpecificBoundSetcAPSpecificBoundSetcAPSpecificBoundSetcAPSpecificBoundSetcAPSpecificBoundSetcAPSpecificBoundSetcAPSpecificBoundSetcAPSpecificBoundSetcAPSpecificBoundSetcAPSpecificBoundSetcAPSpecificBoundSetcAPSpecificBoundSetcAPSpecificBoundSetcAPSpecificBoundSetcAPSpecificBoundSetcAPSpecificBoundSetcAPSpecificBoundSetcAPSpecificBoundSetcAPSpecificBoundSetcAPSpecificBoundSetcAPSpecificBoundSetcAPSpecificBoundSetcAPSpecificBoundSetcAPSpecificBoundSetcAPSpecificBoundSetcAPSpecificBoundSetcAPSpecificBoundSetcAPSpecificBoundSetcAPSpecificBoundSetcAPSpecificBoundSetcAPSpecificBoundSetcAPSpecificBoundSetcAPSpecificBoundSetcAPSpecificBoundSetcAPSpecificBoundSetcAPSpecificBoundSetcAPSpecificBoundSetcAPSpecificBoundSetcAPSpecificBoundSetcAPSpecificBoundSetcAPSpecificBoundSetcAPSpecificBoundSetcAPSpecificBoundSetcAPSpecificBoundSetcAPSpecificBoundSetcAPSpecificBoundSetcAPSpecificBoundSetcAPSpecificBoundSetcAPSpecificBoundSetcAPSpecificBoundSetcAPSpecificBoundSetcAPSpecificBoundSetcAPSpecificBoundSetcAPSpecificBoundSetcAPSpecificBoundSetcAPSpecificBoundSetcAPSpecificBoundSetcAPSpecificBoundSetcAPSpecificBoundSetcAPSpecificBoundSetcAPSpecificBoundSetc
                           disconnectForwardConnection |
                           playAnnouncement {networkSpecificBoundSetcAPSpecificBoundSet} |
                           resetTimer {networkSpecificBoundSetcAPSpecificBoundSet}}
  gsmSCF-ssfGenericAbstractSyntax ABSTRACT-SYNTAX :: = {
          GenericSCF gsmSSF PDUs
          IDENTIFIED BY id as gsmSCF ssfGenericAS}
  ScfSsfGenericInvokable OPERATION :: =
                           activityTest |
                           applyCharging {networkSpecificBoundSet} |
                           applyChargingReport {networkSpecificBoundSet} |
                           callInformationRequest {networkSpecificBoundSet} |
```

```
cancel {networkSpecificBoundSet} |
             connect {networkSpecificBoundSet}
             connectToResource {networkSpecificBoundSet} |
             disconnectForwardConnection |
             establishTemporaryConnection {networkSpecificBoundSet} |
             furnishChargingInformation {networkSpecificBoundSet} |
             releaseCall {networkSpecificBoundSet} |
            requestReportBCSMEvent {networkSpecificBoundSet} |
            resetTimer {networkSpecificBoundSet} |
             sendChargingInformation {networkSpecificBoundSet} |
            playAnnouncement {networkSpecificBoundSet} |
            promptAndCollectUserInformation {networkSpecificBoundSet} |
ScfSsfGenericReturnable OPERATION :: = {
            activityTest |
            applyCharging {networkSpecificBoundSet} |
            applyChargingReport {networkSpecificBoundSet} |
            callInformationReport {networkSpecificBoundSet}
            callInformationRequest {networkSpecificBoundSet} |
            cancel {networkSpecificBoundSet} |
             connect {networkSpecificBoundSet}
            \overline{\texttt{connectToResource}^-} \{ \underline{\texttt{networkSpecificBoundSet}} \} |
            disconnectForwardConnection |
            establishTemporaryConnection {networkSpecificBoundSet} |
            resetTimer {networkSpecificBoundSet}
             eventReportBCSM {networkSpecificBoundSet} |
            furnishChargingInformation {networkSpecificBoundSet} |
            requestReportBCSMEvent {networkSpecificBoundSet}
            sendChargingInformation {networkSpecificBoundSet} |
            playAnnouncement {networkSpecificBoundSet} |
            promptAndCollectUserInformation {networkSpecificBoundSet} |
             specializedResourceReport
END
```

6.2 gsmSCF/gsmSRF interface

6.2.1 gsmSCF/gsmSRF operations and arguments

```
 \texttt{CAP-gsmSCF-gsmSRF-ops-args} \  \  \{\texttt{ccitt}(0) \  \  ident \underline{ified-organisation} \\ organization (4) \  \  etsi(0) \  \  \underline{\texttt{3gpp(?)}} \\ mobile \texttt{Domain}(0) \  \  umts-defined \\ organisation (4) \  \  etsi(0) \  \  \underline{\texttt{3gpp(?)}} \\ mobile \texttt{Domain}(0) \  \  umts-defined \\ organization (4) \  \  etsi(0) \  \  \underline{\texttt{3gpp(?)}} \\ mobile \texttt{Domain}(0) \  \  umts-defined \\ organization (4) \  \  etsi(0) \  \  \underline{\texttt{3gpp(?)}} \\ mobile \texttt{Domain}(0) \  \  umts-defined \\ organization (4) \  \  \underline{\texttt{3gpp(?)}} \\ mobile \texttt{Domain}(0) \  \  \underline{\texttt{3
\underline{\text{network}(1)} \\ \underline{\text{recommendation q 1228 modules}(\underline{30})} \\ \underline{\text{cGAP-gsmSCF-gsmSRF-ops-args-(7) version3(0)}} \\ \underline{\text{recommendation q 1228 modules}(\underline{30})} \\ \underline{\text{recommendation q 1228 modules}(\underline{3
 DEFINITIONS IMPLICIT TAGS ::=
 BEGIN
 TMPORTS
                                OPERATION
FROM Remote-Operations-Information-Objects ros-InformationObjects
                                opcode-playAnnouncement,
                                 {\tt opcode-promptAndCollectUserInformation},\\
                                opcode-specializedResourceReport-
                                 opcode-cancel,
                                opcode assistRequest,
                                opcode-activityTest
 FROM CAP-operationcodes operationcodes
                                CollectedInfo,
                                Digits {},
                                ExtensionField {},
                                InformationToSend {},
                                GenericNumber {},
                                ReceivedStatus,
                                SendingSideID
 FROM CAP-datatypes datatypes
                                canceled,
                                improperCallerResponse,
                                missingParameter.
                                parameterOutOfRange,
                                systemFailure,
                                taskRefused.
                                unavailableResource,
                                {\tt unexpected Component Sequence,}
                                unexpectedDataValue,
                                unexpectedParameter
 FROM CAP-errortypes errortypes
```

```
3G aa.bbb Version x.y.z (YYYY-MM)
                                                   53
       PARAMETERS-BOUND
  FROM CAP-classes classes
       ros-InformationObjects, operationcodes, datatypes, errortypes, classes
  FROM CAP-object-identifiers
  \{\text{ccitt}(0) \text{ identified-} \frac{1}{\text{organisation}} \text{organization}(4) \text{ etsi}(0) \frac{3\text{gpp}(?)}{\text{mobileDomain}(0)} \text{ umts-network}(1) \frac{1}{\text{recommendation-} q}
  1228 modules(0)modules(3) cCAP-object-identifiers(17) version3(0)}
playAnnouncement {PARAMETERS-BOUND : bound} OPERATION :: =::= {
       ARGUMENT
                         PlayAnnouncementArg {bound}
       RETURN RESULT
                         FALSE
       ERRORS
                         {canceled |
                         missingParameter |
                         parameterOutOfRange |
                         systemFailure |
                         taskRefused |
                         unexpectedComponentSequence |
                         unexpectedDataValue
                         unexpectedParameter
                         unavailableResource-
                         unknownLegId}
       LINKED
                         {specializedResourceReport}
       CODE
                         opcode-playAnnouncement
  -- Direction: gsmSCF \xrightarrow{->} gsmSRF, Timer: T_{pa} -- This operation is to be used after Establish Temporary Connection (assist procedure
  -- with a second <del>SSP</del>gsmSSF) or a Connect to Resource (no assist) operation. It may be used
  -- for inband interaction with an analog usera mobile station, or for interaction with an ISDN user.
     In the former case, the gsmSRF is usually collocated with the gsmSSF for standard
  -- tones (congestion tone...) or standard announcements.
  -- In the latter case, the gsmSRF is always collocated with the gsmSSF in the switch.
  -- Any error is returned to the gsmSCF. The timer associated with thisoperation must -- be of a sufficient duration to allow its linked operation to be correctly correlated.
  PlayAnnouncementArg {PARAMETERS-BOUND : bound}::= SEQUENCE
                                       [0] InformationToSend {bound},
[1] BOOLEAN DEFAULT TRUE,
       informationToSend
       disconnectFromIPForbidden
       requestAnnouncementComplete [2] BOOLEAN DEFAULT TRUE,
       extensions
                                       [3] SEQUENCE SIZE(1..bound.&numOfExtensions)
                                                                                               OF
                                                                                               {bound} OPTIONAL,
                                                                            ExtensionField
                                                                            connectedParty
                                                                                               CHOICE {
                              legID [4] SendingSideID,
                     callSegmentID [5] CallSegmentID {bound}
                     } OPTIONAL,
promptAndCollectUserInformation {PARAMETERS-BOUND : bound} OPERATION :: =::= {
                    PromptAndCollectUserInformationArg {bound}
       ARGUMENT
       RESULT
                     ReceivedInformationArg {bound}
       ERRORS
                     {canceled
                     improperCallerResponse |
                     missingParameter
                     parameterOutOfRange |
                     systemFailure |
                     taskRefused
                     unexpectedComponentSequence |
                     unavailableResource
                     unexpectedDataValue
                     unexpectedParameter
       CODE
                     opcode-promptAndCollectUserInformation
  -- Direction: gsmSCF \xrightarrow{->} gsmSRF, Timer: T_{pc}
-- This operation is used to interact with a user to collect information.
  PromptAndCollectUserInformationArg {PARAMETERS-BOUND : bound}::= SEQUENCE {
                                       [0] CollectedInfo,
       collectedInfo
```

[1] BOOLEAN DEFAULT TRUE,
[2] InformationToSend {bound}

[0] Digits {bound}

ReceivedInformationArg {PARAMETERS-BOUND : bound}::= CHOICE {

SpecializedResourceReportArg

[3] SEQUENCE SIZE(1..bound.&numOfExtensions) OF

OPTIONAL,

ExtensionField {bound}

disconnectFromIPForbidden

specializedResourceReport OPERATION :: =::= {

FALSE

informationToSend

digitsResponse

RETURN RESULT

ARGUMENT

extensions

```
ALWAYS RESPONDS FALSE

CODE opcode-specializedResourceReport
}
-- Direction: gsmSRF -> gsmSCF, Timer: T<sub>STT</sub>
-- This operation is used as the response to a PlayAnnouncement operation when the announcement
-- completed report indication is set.

SpecializedResourceReportArg ::= NULL

END
```

The following value ranges apply for operation specific timers in CAP:

short: 1 s - 10 s medium: 1 s - 60 s long: 1 s - 30 minutes

Table 7-1 lists all operation timers and the value range for each timer. The definitive value for each operation timer may be network specific and has to be defined by the network operator.

Table 7-1: Operation timers and their value range

Operation Name	Timer	value range
PlayAnnouncement	T _{pa}	long
PromptAndCollectUserInformation	T_{pc}^{r}	long
SpecializedResourceReport	T_{STT}^{r}	short

6.2.2 gsmSRF/gsmSCF contracts, packages and ACs

6.2.2.1 gsmSRF/gsmSCF ASN.1 modules

```
CAP-gsmSCF-gsmSRF-pkgs-contracts-acs {ccitt(0) identified-organisationorganization(4) etsi(0)
  3gpp(?)mobileDomain(0) umts-network(1) recommendation q 1228 modules(30) cCAP-gsmSCF-gsmSRF-pkgs-contracts-
  acs(8) version3(0)}
DEFINITIONS :: =::=
  -- This module describes the operation-packages, contracts and application-contexts used
  -- over the gsmSCF-gsmSRF interface.
      PARAMETERS-BOUND,
      networkSpecificBoundSet_cAPSpecificBoundSet,
      empt.vConnectionPackage
 FROM CAP-classes classes
     ROS-OBJECT-CLASS, CONTRACT, OPERATION-PACKAGE, OPERATION
 FROM Remote-Operations-Information-Objects ros-InformationObjects
      TCMessage {}
 FROM TCAPMessages tc-Messages
      APPLICATION-CONTEXT, dialogue-abstract-syntax
 FROM TC-Notation-Extensions tc-NotationExtensions
      playAnnouncement {},
      promptAndCollectUserInformation {},
      specializedResourceReport
 FROM CAP-gsmSCF-gsmSRF-ops-args gsmSCF-gsmSRF-Operations
      aActivityTest,
      cancel {},
      assistRequestInstructions {}
  FROM CAP-gsmSSF-gsmSCF-ops-args gsmSSF-gsmSCF-Operations
      gsmSRF-scfActivationOfAssistPackage {}
 FROM CAP-gsmSSF-gsmSCF-pkgs-contracts-acs gsmSSF-gsmSCF-Protocol
      id-package-specializedResourceControl,
      id-ac-gsmSRF-gsmSCF,
      id-contract-gsmSRF-gsmSCF
      id-package-gsmSRF-scfCancel,
      id-as-basic-gsmSRF-gsmSCF,
      classes, ros-InformationObjects, tc-Messages, tc-NotationExtensions,
```

```
gsmSCF-gsmSRF-Operations, gsmSSF-gsmSCF-Operations, gsmSSF-gsmSCF-Protocol
FROM CAP-object-identifiers {ccitt(0) identified-organization(4) etsi(0) 3gpp(?)mobileDomain(0)
umts-network(1)-modules(3) recommendation q 1228 modules(0) cCAP-object-identifiers (17) version3(0)}
-- Application Contexts
gsmSRF-gsmSCF-ac APPLICATION-CONTEXT ::= {
                               gsmSRF-gsmSCF-contract
    CONTRACT
    DIALOGUE MODE
                               structured
    TERMINATION
                               basic
    ABSTRACT SYNTAXES
                               {dialogue-abstract-syntax |
                               gsmSRF-gsmSCF-abstract-syntax}
    APPLICATION CONTEXT NAME
                               id-ac-qsmSRF-qsmSCF}
-- Contracts
gsmSRF-gsmSCF-contract CONTRACT ::=::= {
    CONNECTION
                               emptvConnectionPackage
    INITIATOR CONSUMER OF
                                \{{\tt gsmSRF-scfActivationOfAssistPackage}
{ networkSpecificBoundSet cAPSpecificBoundSet } }
                               RESPONDER CONSUMER OF
    ID
                               id-contract-gsmSRF-gsmSCF}
   Operation Packages
   specializedResourceControl package
specializedResourceControlPackage {PARAMETERS-BOUND : bound} OPERATION-PACKAGE ::=:= {
    CONSUMER INVOKES
                        {playAnnouncement {bound}
                        promptAndCollectUserInformation {bound}
    SUPPLIER INVOKES
                        {specializedResourceReport}
                        id-package-specializedResourceControl}
gsmSRF-scfActivationOfAssistPackage {PARAMETERS-BOUND : bound} OPERATION-PACKAGE ::= {
    CONSUMER INVOKES
                       {assistRequestInstructions {bound}}
            id-package-gsmSRF-scfActivationOfAssist
   gsmSRF-scfCancel package
gsmSRF-scfCancelPackage {PARAMETERS-BOUND : bound} OPERATION-PACKAGE :: =::= {
                        {cancel {bound}}
    CONSUMER INVOKES
                        id-package-gsmSRF-scfCancel}
activityTestPackage {PARAMETERS-BOUND : bound}
                                              OPERATION-PACKAGE ::=::= {
    CONSUMER INVOKES
                        \{activityTest\}
    ID
                        id-package-activityTest}
-- Abstract Syntaxes
gsmSRF-gsmSCF-abstract-syntax ABSTRACT-SYNTAX :: =::= {
    {\tt BASIC-gsmSRF-gsmSCF-PDUs}
    IDENTIFIED BY
                   id-as-basic-gsmSRF-gsmSCF}
BASIC-gsmSRF-gsmSCF-PDUs ::= TCMessage {{GgsmSRF-gsmSCF-Invokable}, {GgsmSRF-gsmSCF-Returnable}}
GsmSRFgsmSCFInvokablegsmSRF-gsmSCF-Invokable OPERATION :: =::= {
        activityTest
        assistRequestInstructions {networkSpecificBoundSetcAPSpecificBoundSet}|
                {networkSpecificBoundSetcAPSpecificBoundSet}
                         {networkSpecificBoundSetcAPSpecificBoundSet}|
        playAnnouncement
        promptAndCollectUserInformation { networkSpecificBoundSetcAPSpecificBoundSet} |
        specializedResourceReport +
GsmSRFgsmSCFReturnablegsmSRF gsmSCF Returnable OPERATION :: =::= {
        activityTest
        assistRequestInstructions {networkSpecificBoundSetcAPSpecificBoundSet} |
               {networkSpecificBoundSetcAPSpecificBoundSet}
        cancel
        playAnnouncement {networkSpecificBoundSetcAPSpecificBoundSet}|
        promptAndCollectUserInformation {networkSpecificBoundSetcAPSpecificBoundSet}+
```

END

7 MO SMS Control

This section defines the operations, arguments, packages and appliaction contexts used for CSE control of MO SMS over the gsmSCF – gprsSSF and gsmSCF – gsmSSF interfaces.

7.1 SMS operations and arguments

```
 \text{CAP-SMS-ops-args } \left\{ \text{ccitt}(0) \text{ identified-organization}(4) \text{ etsi}(0) \text{ } \frac{3\text{gpp}(?) \text{mobileDomain}(0)}{3\text{mobileDomain}(0)} \text{ umts-network}(1) \text{ modules}(3) \right\} 
c\in AP-SMS-ops-args (225) version3(01)
DEFINITIONS IMPLICIT TAGS::=
BEGIN
IMPORTS
         errortypes, datatypes, operationcodes, classes, ros-InformationObjects
FROM CAP-object-identifiers
          \{ \texttt{ccitt}(0) \ \text{identified-organization}(4) \ \text{etsi}(0) \ \frac{\texttt{3gpp}(?)}{\texttt{mobileDomain}(0)} \ \text{umts-network}(1) \ \text{modules}(3\theta) \ \text{cCAP-object-level}(1) \ \text{modules}(3\theta) \ \text{cCAP-object-level}(1) \ \text{modules}(3\theta) \ \text{modules}(3\theta) \ \text{cCAP-object-level}(1) \ \text{modules}(3\theta) \ \text{cCAP-object-level}(1) \ \text{modules}(3\theta) \ \text{cCAP-object-level}(1) \ \text{modules}(1) identifiers(17) version3(0)}
         OPERATION
FROM Remote-Operations-Information-Objects ros-InformationObjects
tc-Messages, classes FROM CAP-object-identifiers
                  {ccitt(0) identified-organization(4) etsi(0) 3gpp(?)mobileDomain(0) umts-network(1) module(0)modules(3)
c@AP-object-identifiers(17) version3(0)}
        InvokeIdType
FROM TCAPMessages tc-Messages
         ServiceKey
FROM CS1-DataTypes { ccitt(0) identified-organization(4) etsi(0) inDomain(1)mobileDomain(0)
in-network(1) modules(0) csl-datatypes(2) version1(0)}
FROM CS2-datatypes { ccitt(0) identified-organization(4) etsi(0) inDomain(1) mobileDomain(0)
in-network(1) cS2(20) modules(0) in-cs2-datatypes (0) version1(0)}
         IMSI
         ISDN-AddressString
FROM MAP-CommonDataTypes {ccitt(0) identified-organization(4) etsi(0) mobileDomain(0)
gsm-Network(1) modules(3) map-CommonDataTypes(18) version6(6)}
         LocationInformation_
FROM MAP-MS-DataTypes {ccitt(0) identified-organization(4) etsi(0) mobileDomain(0)
gsm-Network(1) modules(3) map-MS-DataTypes(11) version6(6)}
                  PARAMETERS-BOUND
FROM CAP-classes classes
         opcode-activityTestSMS,
         opcode-connectSMS,
         opcode-continueSMS
         opcode-eventReportSMS,
         opcode-furnishChargingInformationSMS,
         opcode-initialDPSMSEvent,
         opcode-releaseSMS.
         opcode-requestReportSMSEvent,
         opcode-resetTimerSMS
FROM CAP-operationcodes operationcodes
         {\tt CalledPartyBCDNumber\ \{\}}
         EventSpecificInformationSMS,
         EventTypeSMS,
         ExtensionField {},
         FCISMSBillingChargingCharacteristics,
         LocationInformationGPRS,
        MiscCallInfo,
        RPCause,
         ServiceKey,
         SMSEvent,
         TimeAndTimezone {},
         TimerID,
         TimerValue,
         TPDataCodingScheme,
         TPProtocolIdentifier,
         TPShortMessageSubmissionInfo,
         TPValidityPeriod
FROM CAP-datatypes datatypes
         mMissingCustomerRecord,
         mMissingParameter,
         pParameterOutOfRange,
```

```
sSystemFailure,
        t<del>T</del>askRefused,
        uUnexpectedComponentSequence,
         u<del>U</del>nexpectedDataValue,
        uUnexpectedParameter
 FROM CAP-errortypes errortypes
 activityTestSMS OPERATION ::= {
        RETURN RESULT TRUE
                       opcode-activityTestSMS
        CODE
-- Direction: gsmSCF <u>-></u>→ gsmSSF/gprsSSF, Timer: T<sub>atsms</sub>
-- This operation is used to check for the continued existence of a relationship
 -- between the gsmSCF and gsmSSF/gprsSSF. If the relationship is still in existence,
 -- then the gsmSSF/gprsSSF will respond. If no reply is received, then the gsmSCF
 -- will assume that the gsmSSF/gprsSSF has failed in some way.
CConnectSMS {PARAMETERS-BOUND : bound}-
                                                                                                                        -::= OPERATION ::= {
        ARGUMENT
                ConnectSMSArg {bound}
        ERRORS {
                MMissingParameter | -
                PParameterOutOfRange | 7
                SSystemFailure__-
                TaskRefused | -
                UUnexpectedComponentSequence | -
                u<del>U</del>nexpectedParameter
        CODE opcode-connectSMS
        Direction: gsmSCF -> gsmSSF or gprsSSF, Timer: T_{consms} This operation is used to request the gsmSSF/gprsSSF to perform the SMS processing
        actions to route
        or forward a short message to a specified destination.
ConnectSMSArg-
                                                                               {PARAMETERS-BOUND : bound} ::= SEQUENCE {
                                                                             [0] ISDN-AddressString
        callingPartysNumber
                                                                                                                                                         OPTIONAL
        destinationSubscriberNumber
                                                                             [1] CalledPartyBCDNumber {bound}
                                                                                                                                                                        OPTIONAL,
                                                                             [2] ISDN-AddressString
        sMSCAddress
                                                                                                                                                         OPTIONAL,
                                                                             [10] SEQUENCE SIZE(1..bound.&numOfExtensions)
                                                                                                                                                                        OF
         extensions
                                                                                                                   ExtensionField {bound}
                                                                                                                                                                        OPTIONAL,
        }
 continueSMS OPERATION ::= {
        RETURN RESULT
                                    FALSE
        ALWAYS RESPONDS FALSE
        CODE
                                      opcode-continueSMS
 -- Direction: gsmSCF \xrightarrow{->} gsmSSF/gprsSMS, Timer: T_{cuesms}
 -- This operation is used to request the gsmSSF/gprsSSF to proceed with
  -- <del>call Short Message</del> processing at the DP at which it previously suspended
      call Short Message processing to await gsmSCF instructions (i.e. proceed
  -- to the next Point in Association in the SMS FSM). The gsmSSF/gprsSSF
 -- continues SMS processing without substituting new data from gsmSCF
e\subsection e\subsection version e\subsection e\subsectio
                                                              - {PARAMETERS-BOUND : bound} ::= {
        ARGUMENT
                EventReportSMSArg {bound}
        CODE opcode-eventReportSMS
        Direction: gsmSSF or gprsSSF -> gsmSCF, Timer: T_{erbsms} This operation is used to notify the gsmSCF of a SM related event (e.g., FSM events such
        as submission or failure) previously requested by the gsmSCF in a RequestReportSMSEvent
        operation.
EventReportSMSArg-
                                                                     - {PARAMETERS-BOUND : bound} ::= SEQUENCE {
                                                                              [0] EventTypeSMS,
        eventTypeSMS
        {\tt eventSpecificInformationSMS}
                                                                             [1] EventSpecificInformationSMS
                                                                                                                                                        OPTIONAL.
        miscCallInfo
                                                                             [2] MiscCallInfo
                                                                                                                  DEFAULT {messageType request
        extensions
                                                                             [10] SEQUENCE SIZE(1..bound.&numOfExtensions)
                                                                                                                   ExtensionField {bound}
                                                                                                                                                                        OPTIONAL,
fFurnishChargingInformationSMS {PARAMETERS-BOUND : bound}
                                                                                                                        **= OPERATION ::= {
        ARGUMENT
                FurnishChargingInformationSMSArg {bound}
         ERRORS {
                MmissingParameter | -
```

```
T<del>T</del>askRefused,
                                UunexpectedComponentSequence ______
                                UUnexpectedDataValue__-
                                u<del>U</del>nexpectedParameter
                   CODE opcode-furnishChargingInformationSMS
                  Direction: gsmSCF -> gsmSSF or gprsSSF, Timer: Tfcisms
                   This operation is used to request the gsmSSF to generate, register a charging record or to
                   include some information in the default SM record. The registered charging record is intended
                   for off line charging of the SM.
      FurnishChargingInformationSMSArg {PARAMETERS-BOUND : bound}
                                                                                                                                                                                                                           ::= FCISMSBillingChargingCharacteristics
      i<del>I</del>nitialDPSMS-
                                                                                                                                     - {PARAMETERS-BOUND : bound} ::= {
                  ARGUMENT
                               InitialDPSMSArg {bound}
                   ERRORS {
                               MMissingCustomerRecord | -
                                MMissingParameter | -
                               PParameterOutOfRange | 7
                                T<del>T</del>askRefused______
                                UunexpectedComponentSequence |-
                               \underline{\mathbf{u}}\underline{\mathbf{u}}\underline{\mathbf{u}}\underline{\mathbf{n}}\underline{\mathbf{u}}\underline{\mathbf{u}}\underline{\mathbf{u}}\underline{\mathbf{u}}\underline{\mathbf{u}}\underline{\mathbf{u}}\underline{\mathbf{u}}\underline{\mathbf{u}}\underline{\mathbf{u}}\underline{\mathbf{u}}\underline{\mathbf{u}}\underline{\mathbf{u}}\underline{\mathbf{u}}\underline{\mathbf{u}}\underline{\mathbf{u}}\underline{\mathbf{u}}\underline{\mathbf{u}}\underline{\mathbf{u}}\underline{\mathbf{u}}\underline{\mathbf{u}}\underline{\mathbf{u}}\underline{\mathbf{u}}\underline{\mathbf{u}}\underline{\mathbf{u}}\underline{\mathbf{u}}\underline{\mathbf{u}}\underline{\mathbf{u}}\underline{\mathbf{u}}\underline{\mathbf{u}}\underline{\mathbf{u}}\underline{\mathbf{u}}\underline{\mathbf{u}}\underline{\mathbf{u}}\underline{\mathbf{u}}\underline{\mathbf{u}}\underline{\mathbf{u}}\underline{\mathbf{u}}\underline{\mathbf{u}}\underline{\mathbf{u}}\underline{\mathbf{u}}\underline{\mathbf{u}}\underline{\mathbf{u}}\underline{\mathbf{u}}\underline{\mathbf{u}}\underline{\mathbf{u}}\underline{\mathbf{u}}\underline{\mathbf{u}}\underline{\mathbf{u}}\underline{\mathbf{u}}\underline{\mathbf{u}}\underline{\mathbf{u}}\underline{\mathbf{u}}\underline{\mathbf{u}}\underline{\mathbf{u}}\underline{\mathbf{u}}\underline{\mathbf{u}}\underline{\mathbf{u}}\underline{\mathbf{u}}\underline{\mathbf{u}}\underline{\mathbf{u}}\underline{\mathbf{u}}\underline{\mathbf{u}}\underline{\mathbf{u}}\underline{\mathbf{u}}\underline{\mathbf{u}}\underline{\mathbf{u}}\underline{\mathbf{u}}\underline{\mathbf{u}}\underline{\mathbf{u}}\underline{\mathbf{u}}\underline{\mathbf{u}}\underline{\mathbf{u}}\underline{\mathbf{u}}\underline{\mathbf{u}}\underline{\mathbf{u}}\underline{\mathbf{u}}\underline{\mathbf{u}}\underline{\mathbf{u}}\underline{\mathbf{u}}\underline{\mathbf{u}}\underline{\mathbf{u}}\underline{\mathbf{u}}\underline{\mathbf{u}}\underline{\mathbf{u}}\underline{\mathbf{u}}\underline{\mathbf{u}}\underline{\mathbf{u}}\underline{\mathbf{u}}\underline{\mathbf{u}}\underline{\mathbf{u}}\underline{\mathbf{u}}\underline{\mathbf{u}}\underline{\mathbf{u}}\underline{\mathbf{u}}\underline{\mathbf{u}}\underline{\mathbf{u}}\underline{\mathbf{u}}\underline{\mathbf{u}}\underline{\mathbf{u}}\underline{\mathbf{u}}\underline{\mathbf{u}}\underline{\mathbf{u}}\underline{\mathbf{u}}\underline{\mathbf{u}}\underline{\mathbf{u}}\underline{\mathbf{u}}\underline{\mathbf{u}}\underline{\mathbf{u}}\underline{\mathbf{u}}\underline{\mathbf{u}}\underline{\mathbf{u}}\underline{\mathbf{u}}\underline{\mathbf{u}}\underline{\mathbf{u}}\underline{\mathbf{u}}\underline{\mathbf{u}}\underline{\mathbf{u}}\underline{\mathbf{u}}\underline{\mathbf{u}}\underline{\mathbf{u}}\underline{\mathbf{u}}\underline{\mathbf{u}}\underline{\mathbf{u}}\underline{\mathbf{u}}\underline{\mathbf{u}}\underline{\mathbf{u}}\underline{\mathbf{u}}\underline{\mathbf{u}}\underline{\mathbf{u}}\underline{\mathbf{u}}\underline{\mathbf{u}}\underline{\mathbf{u}}\underline{\mathbf{u}}\underline{\mathbf{u}}\underline{\mathbf{u}}\underline{\mathbf{u}}\underline{\mathbf{u}}\underline{\mathbf{u}}\underline{\mathbf{u}}\underline{\mathbf{u}}\underline{\mathbf{u}}\underline{\mathbf{u}}\underline{\mathbf{u}}\underline{\mathbf{u}}\underline{\mathbf{u}}\underline{\mathbf{u}}\underline{\mathbf{u}}\underline{\mathbf{u}}\underline{\mathbf{u}}\underline{\mathbf{u}}\underline{\mathbf{u}}\underline{\mathbf{u}}\underline{\mathbf{u}}\underline{\mathbf{u}}\underline{\mathbf{u}}\underline{\mathbf{u}}\underline{\mathbf{u}}\underline{\mathbf{u}}\underline{\mathbf{u}}\underline{\mathbf{u}}\underline{\mathbf{u}}\underline{\mathbf{u}}\underline{\mathbf{u}}\underline{\mathbf{u}}\underline{\mathbf{u}}\underline{\mathbf{u}}\underline{\mathbf{u}}\underline{\mathbf{u}}\underline{\mathbf{u}}\underline{\mathbf{u}}\underline{\mathbf{u}}\underline{\mathbf{u}}\underline{\mathbf{u}}\underline{\mathbf{u}}\underline{\mathbf{u}}\underline{\mathbf{u}}\underline{\mathbf{u}}\underline{\mathbf{u}}\underline{\mathbf{u}}\underline{\mathbf{u}}\underline{\mathbf{u}}\underline{\mathbf{u}}\underline{\mathbf{u}}\underline{\mathbf{u}}\underline{\mathbf{u}}\underline{\mathbf{u}}\underline{\mathbf{u}}\underline{\mathbf{u}}\underline{\mathbf{u}}\underline{\mathbf{u}}\underline{\mathbf{u}}\underline{\mathbf{u}}\underline{\mathbf{u}}\underline{\mathbf{u}}\underline{\mathbf{u}}\underline{\mathbf{u}}\underline{\mathbf{u}}\underline{\mathbf{u}}\underline{\mathbf{u}}\underline{\mathbf{u}}\underline{\mathbf{u}}\underline{\mathbf{u}}\underline{\mathbf{u}}\underline{\mathbf{u}}\underline{\mathbf{u}}\underline{\mathbf{u}}\underline{\mathbf{u}}\underline{\mathbf{u}}\underline{\mathbf{u}}\underline{\mathbf{u}}\underline{\mathbf{u}}\underline{\mathbf{u}}\underline{\mathbf{u}}\underline{\mathbf{u}}\underline{\mathbf{u}}\underline{\mathbf{u}}\underline{\mathbf{u}}\underline{\mathbf{u}}\underline{\mathbf{u}}\underline{\mathbf{u}}\underline{\mathbf{u}}\underline{\mathbf{u}}\underline{\mathbf{u}}\underline
                   CODE opcode-initialDPSMS
                 Direction: gsmSSF or gprsSSF -> gsmSCF, Timer: T_{idpsms} This operation is used after a TDP to indicate request for service.
     InitialDPSMSArg
                                                                                                                         - {PARAMETERS-BOUND : bound} ::= SEQUENCE {
                   serviceKev
                                                                                                                                       [0] ServiceKey,
                   destinationSubscriberNumber
                                                                                                                                       [1] CalledPartyBCDNumber {bound}
                                                                                                                                                                                                                                                                                               OPTIONAL,
                                                                                                                                                                                                                                                                      OPTIONAL,
                   callingPartyNumber
                                                                                                                                       [2] ISDN-AddressString
                   eventTypeSMS
                                                                                                                                      [3] EventTypeSMS
                                                                                                                                                                                                                                                                      OPTIONAL,
                   iMSI
                                                                                                                                      [4] IMSI
                                                                                                                                                                                                                                                                      OPTIONAL,
                   locationInformationMSC
                                                                                                                                      [5] LocationInformation
                                                                                                                                                                                                                                                                      OPTIONAL,
                   locationInformationGPRS
                                                                                                                                      [6] LocationInformationGPRS
                                                                                                                                                                                                                                                                      OPTIONAL,
                   sMSCAddress
                                                                                                                                      [7] ISDN-AddressString
                                                                                                                                                                                                                                                                     OPTIONAL,
                   timeAndTimezone [8] TimeAndTimezone {bound} tPShortMessageSubmissionSpecificInfo [9] TPShortMessageSubmissionInfo
                                                                                                                                                                                                                                                                                  OPTIONAL,
                                                                                                                                                                                                                                                                      OPTIONAL,
                                                                                                                                      [10] TPProtocolIdentifier
                   tPProtocolIdentifier
                                                                                                                                                                                                                                                                      OPTIONAL,
                   tPDataCodingScheme
                                                                                                                                      [119] TPDataCodingScheme
                                                                                                                                                                                                                                                                      OPTIONAL,
                   tPValidityPeriod
                                                                                                                                                                                                                                                                     OPTIONAL,
                                                                                                                                       [12] TPValidityPeriod
                                                                                                                                      [13<del>10</del>] SEQUENCE SIZE(1..bound.&numOfExtensions)
                   extensions
                                                                                                                                                                                                     ExtensionField {bound}
                                                                                                                                                                                                                                                                                              OPTIONAL,
                 } ...
     r<del>R</del>eleaseSMS
                                                                                                          ÷ = OPERATION ::= {
                   ARGUMENT
                              ReleaseSMSArg
                   CODE opcode-releaseSMS
                Direction: gsmSCF \rightarrow gsmSSF or gprsSSF, Timer: T_{rcsms} This operation is used to prevent an attempt to submit a short message.
      ReleaseSMSArg
                                                                                                                         ::= RPCause
   RRequestReportSMSEvent {PARAMETERS-BOUND : bound} --- OPERATION ::= {
                   ARGUMENT
                               RequestReportSMSEventArg {bound}
                   ERRORS {
                               MmissingParameter | -
                               SSystemFailure___-
                                T<del>T</del>askRefused___-
                                UUnexpectedComponentSequence |-
                                u<del>U</del>nexpectedParameter
                   CODE opcode-requestReportSMSEvent
                  Direction: gsmSCF \rightarrow gsmSSF or gprsSSF, Timer: T_{rrbsms} This operation is used to request the gsmSSF or gprsSSF to monitor for a
                   SM related event (e.g., FSM events such as submission or failure), then
                   send a notification back to the gsmSCF when the event is detected.
RequestReportSMSEventArg {PARAMETERS-BOUND : bound}—
```

```
sMSEvents
                                           [0] SEQUENCE SIZE (1..bound.&numOfSMSEvents)
                                                                                            OF SMSEvent,
      extensions
                                           [10] SEQUENCE SIZE (1..bound.&numOfExtensions)
                                                                                            OF
                                                               ExtensionField {bound}
                                                                                            OPTIONAL,
      Indicates the SM related events for notification.
rRresetTimerSMS {PARAMETERS-BOUND : bound} OPERATION ::= {
      ARGUMENT
                      ResetTimerSMSArg {bound}
      RETURN RESULT
                      FALSE
      ERRORS
                      {missingParameter
                      parameterOutOfRange |
                      taskRefused
                      unexpectedComponentSequence |
                      unexpectedDataValue |
                      unexpectedParameter}
      CODE
                      opcode-resetTimerSMS
  -- Direction: gsmSCF_-> gsmSSF/gprsSSF, Timer: Trtsms
  -- This operation is used to request the gsmSSF/gprsSSF to refresh an application
  -- timer in the gsmSSF.
  ResetTimerSMSArg {PARAMETERS-BOUND : bound} ::= SEQUENCE {
                    [0] TimerID DEFAULT tssf,
[1] TimerValue,
      timerID
      timervalue
      extensions
                      [2] SEQUENCE SIZE(1..bound.&numOfExtensions) OF
                                                                   ExtensionField {bound}
                                                                                            OPTIONAL,
      callSegmentID [3] CallSegmentID {bound}
                                                                                            OPTIONAL,
    END
  END
```

Table 7-1: Operation timers and their value range

Operation Name	Timer	value range short	
ActivityTestSMS	T _{atsms}		
ConnectSMS	T _{consms}	Short	
ContinueSMS	T _{cuesms}	short	
EventReportSMS	T _{erbsms}	Long	
FurnishChargingInformationSMS	Tfcisms	Short	
InitialDPSMS	T _{idpsms}	Short	
ReleaseSMS	T _{rcsms}	Short	
RequestReportSMSEvent	T _{rrbsms}	Short	
ResetTimerSMS	T _{rtsms}	short	

7.2 SMS contracts, packages and ACs

7.2.1 SMS ASN.1 module

```
CAP-gprsSSFsms-SSF-gsmSCF-pkgs-contracts-acs {ccitt(0) identified-organization(4) etsi(0) 3gpp(?)mobileDomain(0) unts-network(1) modules(34) cGAP-sms-SSF-gsmSCF-pkgs-contracts-acs (236) version3(0)}

DEFINITIONS ::=
BEGIN

-- This module describes the operation-packages, contracts and application-contexts used
-- over the gsmSSF/gprsSSF-gsmSCF interface.

IMPORTS

PARAMETERS-BOUND,
networkSpecificBoundSetcAPSpecificBoundSet
FROM CAP-classes classes

ROS-OBJECT-CLASS, CONTRACT, OPERATION-PACKAGE, OPERATION
FROM Remote-Operations-Information-Objects ros-InformationObjects

TCMessage {}
FROM TCAPMessages tc-Messages

APPLICATION-CONTEXT, dialogue-abstract-syntax
FROM TC-Notation-Extensions tc-NotationExtensions
activityTestSMS,
```

```
connectSMS{},
      continueSMS
      eventReportSMS{},
      furnishChargingInformationSMS{},
      initialDPSMSEvent(),
      releaseSMS,
      requestReportSMSEvent{},
      resetTimerSMS{}
  FROM CAP-SMS-ops-args sms-OperationsCAP-gsmSSF-gsmSCF-ops-args
 modules(3A)
 <u>c</u>€AP-object-identifiers (17) version3(0)}
  -- Application Contexts
  cap3-sms-AC APPLICATION-CONTEXT ::= {
      CONTRACT
                                   cap3SMS
      DIALOGUE MODE
                                   structured
      ABSTRACT SYNTAXES
                                   {dialogue-abstract-syntax |
                                   gprsSSF-scfAbstractSyntax}
      APPLICATION CONTEXT NAME
                                   id-ac-cap3-sms-AC}
  -- Contracts
  cap3SMS CONTRACT ::= {
    dialogue initiated by gprsSSF or gsmSSF with Initial \underline{DP}SMS \underline{Event} Operation
      INITIATOR CONSUMER OF
                           smsActivationPackage {networkSpecificBoundSetcAPSpecificBoundSet}}
      RESPONDER CONSUMER OF
              {smsConnectPackage gprsConnectPackage {networkSpecificBoundSetcAPSpecificBoundSet} |
              smsReleasePackage gprsReleasePackage {networkSpecificBoundSetcAPSpecificBoundSet}
              smsEventHandlingPackage gprsEventHandlingPackage {networkSpecificBoundSetcAPSpecificBoundSet} |
              smsTimerPackage gprsTimerPackage {networkSpecificBoundSetcAPSpecificBoundSet}
              smsBillingPackage gprsBillingPackage {networkSpecificBoundSetcAPSpecificBoundSet}
              smsProcessingPackage gprsChargingPackage {networkSpecificBoundSetCAPSpecificBoundSet} |
              smsActivityTestPackage gprsActivityTestPackage {networkSpecificBoundSetcAPSpecificBoundSet}
              gprsCancelPackage {networkSpecificBoundSetcAPSpecificBoundSet} |
              gprsChargeAdvicePackage {networkSpecificBoundSetcAPSpecificBoundSet}
              id-cap3GprsSsfToScf
      ID
  -- Operation Packages
  smsActivationPackage {PARAMETERS-BOUND : bound} OPERATION-PACKAGE ::=:= {
      CONSUMER INVOKES
                          {initial<u>DP</u>SMS<del>Event</del> {bound}}
      TD
              id-package-smsActivation}
  smsConnectPackage {PARAMETERS-BOUND : bound} OPERATION-PACKAGE :-=:= {
      CONSUMER INVOKES
                           {connectSMS {bound}}
              id-package-smsConnect}
  \verb|smsProcessingPackage| $\{ \texttt{PARAMETERS-BOUND} : \texttt{bound} \} $$ \texttt{OPERATION-PACKAGE} := ::= \{ \} $$
      CONSUMER INVOKES {continueSMS}
 ID id-package-smsContinue} smsReleasePackage {PARAMETERS-BOUN
                      PARAMETERS-BOUND : bound} OPERATION-PACKAGE <del>:: =</del>::= {
      CONSUMER INVOKES
                         {releaseSMS <del>{bound}</del>}
              id-package-smsRelease}
 smsEventHandlingPackage {PARAMETERS-BOUND : bound} OPERATION-PACKAGE :: = :: = {
   CONSUMER INVOKES {requestReportSMSEvent {bound}}}
   SUPPLIER INVOKES {eventReportSMS {bound}}
              id-package-smsEventHandling}
 smsBillingPackage {PARAMETERS-BOUND : bound} OPERATION-PACKAGE ::=::= {
      CONSUMER INVOKES
                          {furnishChargingInformationSMS {bound}}
              id-package-smsBilling}
 smsActivityTestPackage OPERATION-PACKAGE ::=::= {
      CONSUMER INVOKES {activityTestSMS}
              id-package-smsActivityTest}
      ID
  smsTimerPackage {PARAMETERS-BOUND : bound} OPERATION-PACKAGE :: =::= {
                          {resetTimerSMS {bound}}
      CONSUMER INVOKES
              id-package-smsTimer}
  -- Abstract Syntaxes
sms-AbstractSyntax ABSTRACT-SYNTAX :: =::= {
      Generic-sms-PDUs
      IDENTIFIED BY
                      id-as-sms-AS}
Generic-sms-PDUs :: =: TCMessage {{SmsInvokable},
              {SmsReturnable}}
```

```
SmsInvokable OPERATION ::=::= {
              activityTestSMS
              connectSMS {networkSpecificBoundSetcAPSpecificBoundSet} |
               eventReportSMS {networkSpecificBoundSetcAPSpecificBoundSet}
               furnishChargingInformationSMS {networkSpecificBoundSetcAPSpecificBoundSet} |
               initialDPSMSEvent {networkSpecificBoundSetcAPSpecificBoundSet} |
               releaseSMS {networkSpecificBoundSet} |
              requestReportSMSEvent {networkSpecificBoundSetcAPSpecificBoundSet} |
              resetTimerSMS {networkSpecificBoundSetcAPSpecificBoundSet}
SmsReturnable OPERATION ::=::= {
              activityTestSMS T
              connectSMS {networkSpecificBoundSetcAPSpecificBoundSet} |
              continueSMS
               furnish Charging Information SMS ~~ \{ \frac{network Specific Bound Set}{cAPS pecific Bound Set} \} | \\
              initialDPSMSEvent {networkSpecificBoundSetcAPSpecificBoundSet}
              \tt release \overline{SMS} \ \{ \underline{\tt network Specific Bound Set} \underline{\tt cAPSpecific Bo} \underline{\tt und Set} \}
              request \texttt{ReportSMSE} vent \ \ \{ \underline{\texttt{networkSpecificBoundSet}} \\ \underline{\texttt{CAPSpecificBoundSet}} \} |
               resetTimerSMS { networkSpecificBoundSetcAPSpecificBoundSet }
END
```

*** Next Modified Section ***

8 GPRS Control

8.1 gsmSCF/gprsSSF operations and arguments

```
CAP-gprsSSF-gsmSCF-ops-args {ccitt(0) identified-organization(4) etsi(0) 3gpp(?)mobileDomain(0) umts-network(1)
modules(3) <u>ceap-gprs-ops-args</u> (<u>245</u>) version3(1)}
DEFINITIONS IMPLICIT TAGS::=
BEGIN
IMPORTS
    errortypes, datatypes, operationcodes, classes, ros-InformationObjects
FROM CAP-object-identifiers
    {ccitt(0) identified-organization(4) etsi(0) 3gpp(?)mobileDomain(0) umts-network(1) modules(30) cGAP-object-
identifiers(17) version3(0)}
    OPERATION
FROM Remote-Operations-Information-Objects ros-InformationObjects
tc-Messages, classes FROM CAP-object-identifiers
        {ccitt(0) identified organization(4) etsi(0) 3gpp(?) umts network(1) modules(30) cCAP object
identifiers(17) version3(0)}
    -InvokeIdType
FROM TCAPMessages to Messages
FROM CS1-DataTypes { ccitt(0) identified-organization(4) etsi(0) inDomain(1) mobileDomain(0)
in-network(1) modules(0) cs1-datatypes(2) version1(0)}
    MiscCallInfo
FROM CS2-datatypes
                    { ccitt(0) identified-organization(4) etsi(0)
                                                                     inDomain(1)mobileDomain(0)
in-network(1) cS2(20) modules(0) in-cs2-datatypes (0) version1(0)}
    ISDN-AddressString
    MSISDN
FROM MAP-CommonDataTypes {ccitt(0) identified-organization(4) etsi(0) mobileDomain(0) gsm-Network(1) modules(3) map-CommonDataTypes(18) version6(6)}
        PARAMETERS-BOUND
FROM CAP-classes classes
    opcode-activityTestGPRS
    opcode-applyChargingGPRS,
    opcode-applyChargingReportGPRS,
    opcode-cancelGPRS,
    opcode-connectGPRS
    opcode-continueGPRS,
    opcode-entityReleasedGPRS,
    opcode-furnishChargingInformationGPRS,
```

opcode-initialDPGPRS,

```
opcode-releaseGPRS,
       opcode-eventRreportGPRS,
       opcode-requestReportGPRSEvent,
       opcode-resetTimerGPRS,
       opcode-sendChargingInformationGPRS
  FROM CAP-operationcodes operationcodes
       AccessPointName {},
       GPRSCause { } ,
       ChargingCharacteristics,
       ChargingResult,
       FCIGPRSBillingChargingCharacteristics,
       GPRSChargingID,
       GPRSEventSpecificInformation {},
       {\tt GPRSEventType}\,,
       GPRSMSClass,
       GPRSBillingChargingCharacteristics,
       MiscGPRSInfo,
       PDPID<del>d</del>,
       PDPType,
       QualityOfService,
       RAIdentity,
       SCIGPRSBillingChargingCharacteristics,
       ServiceKey,
       SGSNCapabilities,
       TimeAndTimezZone {},
       TimerID,
       TimerValue,
  FROM CAP-datatypes datatypes
       cancelFailed,
       missingCustomerRecord,
       missingParameter,
       parameterOutOfRange,
       <del>overlappingDialogue,</del>
       systemFailure,
       taskRefused,
       unexpectedComponentSequence,
       unexpectedDataValue,
       unexpectedParameter,
       unknownPDPIDe
  FROM CAP-errortypes errortypes
 \frac{\underline{\mathtt{Aaa}}\mathtt{ctivityTest}\underline{\mathtt{GPRS}}}{\mathtt{RETURN}} \ \mathtt{CPERATION} \ ::= \ \{
                opcode-activityTestGPRS
       CODE
  -- Direction: gsmSCF -> gprsSSF, Timer: T<sub>atg</sub>
-- This operation is used to check for the continued existence of a relationship between the gsmSCF
  -- and gprsSSF. If the relationship is still in existence, then the gprsSSF will respond. If no
  -- reply is received, then the gsmSCF will assume that the gsmSSF has failed in some way and will
  -- take the appropriate action.
                                            ÷÷= OPERATION ::= {
aApplyChargingGPRS
       ARGUMENT
           ApplyChargingGPRSArg
       ERRORS
           mMissingParameter |
           uUnexpectedComponentSequence
           u<del>U</del>nexpectedParameter
           \underline{\underline{u}}nexpectedDataValue
           pParameterOutOfRange
           sSvstemFailure
           t<del>T</del>askRefused
           u<del>U</del>nknownPDPID
       CODE opcode-applyChargingGPRS
      Direction gsmSSF-gsmSCF -> gprsSCFgprsSSF, Timer T_{acg} This operation is used for interacting from the gsmSCF with the gprsSSF CSE-controlled
       session or PDP context charging mechanism.
  ApplyChargingGPRSArg
                                             ::= SEQUENCE {
           chargingCharacteristics
                                                 [0] ChargingCharacteristics,
                                                                                                     OPTIONAL,
           tariffSwitchInterval
                                                  [1] INTEGER (1..86400)
           pDPID
                                                 [2] PDPID<del>d</del>
                                                                                  OPTIONAL
      tariffSwitchInterval is measured in 1 second units.
aApplyChargingReportGPRS
                                            ::= OPERATION ::= {
       ARGUMENT
           ApplyChargingReportGPRSArg
```

```
ERRORS {
            mMissingParameter |
            <u>u</u>UnexpectedComponentSequence
            u<del>U</del>nexpectedParameter
            u<del>U</del>nexpectedDataValue
            pParameterOutOfRange
            sSystemFailure |
            t<del>T</del>askRefused
            u<del>U</del>nknownPDPID
       CODE opcode-applyChargingReportGPRS
  -- Direction gprsSSF -> gsmSSFgsmSCF, Timer T_{agcr} -- The ApplyChargingReportGPRS operation provides the feedback from the gprsSCF to the gsmSCF
       CSE-controlled session charging mechanism.
  ApplyChargingReportGPRSArg
                                              ::= SEQUENCE {
                                                   [0] ChargingResult,
            chargingResult
                                                   [1] QualityOfService
                                                                                     OPTIONAL.
            qualityOfService
                                                   [2] BOOLEAN
                                                                                     DEFAULT TRUE,
            active
                                                   [3] PDPID<del>d</del> OPTIONAL
            pDPID
  -- For the encoding of qualityOfService refer to 3G TS 24.008
                                              **= OPERATION ::= {
c<del>C</del>ancelGPRS
       ARGUMENT
            CancelGPRSArg
       ERRORS {
           CancelFailed |
            mMissingParameter |
            t<del>T</del>askRefused
            u
UnknownPDPID
       CODE opcode-cancelGPRS
      Direction: gsmSCF \rightarrow gprsSSF, Timer: T_{Cag} This generic operation cancels the correlated previous operation or all previous requests,
      i.e. all EDPs and reports can be cancelled by the gsmSCF.
  Cancel GPRSAra
                                                   ::= CHOICE {
                                                   [0] NULL,
      allRequests
       DIPID
                                                   [1] PDPId OPTIONAL,
  CancelGPRSArg
                                                   ::= SEOUENCE {
                                                   [0] PDPID OPTIONAL
       pDPID
  \texttt{connectGPRS} \ \{\texttt{PARAMETERS-BOUND: bound}\} \ \texttt{OPERATION} \\ \vdots \\ = \\ \vdots \\ = \\ \{
       ARGUMENT
                    ConnectGPRSArg {bound}
       RETURN RESULT
                         FALSE
       ERRORS {missingParameter |
                 parameterOutOfRange |
                 unknownPDPIDd
                 systemFailure
                 taskRefused
                 unexpectedComponentSequence |
                 unexpectedDataValue
                 unexpectedParameter}
       CODE
                 opcode-connectGPRS
  -- Direction: gsmSCF -> gprsSSF, Timer: T_{CON} -- This operation is used to modify the Access Point Name used when establishing a PDP Context.
  ConnectGPRSArg {PARAMETERS-BOUND: bound}::=::= SEQUENCE {
                                              [0] AccessPointName {bound},
[1] PDPIDe
       accessPointName
       pdpID
                                                                                         OPTIONAL,
       } ...
c<del>C</del>ontinueGPRS
                                              ÷÷= OPERATION ::= {
       ARGUMENT
            ContinueGPRSArg
       ERRORS {
            mMissingParameter |
            u<del>U</del>nknownPDPID |
            u<del>U</del>nexpectedDataValue
       CODE opcode-continueGPRS
```

```
-- Direction: gsmSCF -> gprsSSF, Timer: T_{\rm Cue} -- This operation is used to request the gprsSSF to proceed with processing at the DP at
-- which it previously suspended processing to await gsmSCF instructions (i.e., proceed to the next point in processing in the Attach/Detach FSM or PDP Context FSM) without
    substituting new data from the gsmSCF.
ContinueGPRSArg
                                           ::= SEQUENCE {
                                          [0] PDPID<del>d</del>
         pDPID
ARGUMENT
         EntityReleasedGPRSArg {bound}
     ERRORS {
         -cCancelFailed |
          mMissingParameter |
          t<del>T</del>askRefused
          \underline{\underline{u}} UnknownPDPID
     CODE opcode-entityReleasedGPRS
 -- Direction: gprsSSF -> gsmSCF, Timer: T_{
m erg} -- This operation is used to notify the gsmSCF that a PDP context has been
    terminated abnormally in the SGSN.
EntityReleasedGPRSArg {PARAMETERS-BOUND : bound} -
                                                                          -::= SEOUENCE {
                                               [0] GPRSCause {bound},
[1] PDPIDe
          qPRSCause
         pDPID
fffurnishChargingInformationGPRS {PARAMETERS-BOUND : bound} OPERATION ::= {
                      FurnishChargingInformationGPRSArg {bound}
     ARGUMENT
     RETURN RESULT
                       FALSE
     ERRORS
                   {missingParameter |
                   taskRefused |
                   unexpectedComponentSequence |
                   {\tt unexpectedDataValue}
                   unexpectedParameter
                   {\tt unknownPDPID}
                   opcode-furnishChargingInformationGPRS
     CODE
 -- Direction: gsmSCF →--> gprsSSF, Timer: Tfcig
 -- This operation is used to request the gprsSSF to generate, register a logical record or to
 -- include some information in the default logical GPRS record.
 -- The registered logical record is intended for off line charging of the GPRS session.
FurnishChargingInformationGPRSArg {PARAMETERS-BOUND : bound} ::= FCIGPRSBillingChargingCharacteristics{bound}
<u>i</u>+nitialDPGPRS {PARAMETERS-BOUND : bound}—
                                                                     -::= OPERATION ::= {
     ARGUMENT
          InitialDPGPRSArg {bound}
     ERRORS {
          mMissingCustomerRecord |
          mMissingParameter
          pParameterOutOfRange
          sSystemFailure
          t<del>T</del>askRefused
          uUnexpectedComponentSequence |
          u<del>U</del>nexpectedDataValue
          u<del>U</del>nexpectedParameter
     CODE opcode-initialDPGPRS
 -- Direction gprsSSF -> gsmSCF, Timer T_{
m dpg} -- This operation is used by the gprsSSF when a trigger is detected at a DP in the GPRS state
     machines to request instructions from the gsmSCF
<u>InitialDPGPRSArgInitialGPRSEventArg</u> {PARAMETERS-BOUND : bound}—::= SEQUENCE {
          serviceKey
                                               [0] ServiceKey,
          gPRSEventType
                                               [1] GPRSEventType,
          mSISDN
                                               [2] ISDN-AddressStringMSISDN,
                                               [32] IMSI, [43] TimeAndTimezZone \{bound\},
          iMSI
          timeAndTimeZone
          gPRSMSClass
                                               [\overline{5}4] GPRSMSClass
                                                                                         OPTIONAL,
          pDPType
                                               [\overline{65}] PDPType
                                               [\overline{7}+] QualityOfService [87] AccessPointName{bound}
          qualityOfService
                                                                                         OPTIONAL,
          accessPointName
                                                                                             OPTIONAL,
          routeingAreaIdentity
                                               [\overline{98}] RAIdentity
                                                                                         OPTIONAL,
                                               [109] GPRSChargingIDd
          chargingID
                                                                                         OPTIONAL,
          sGSNCapabilities
                                               [\overline{11}10]SGSNCapabilities
                                                                                         OPTIONAL,
                                               [12] SEQUENCE SIZE(1..bound.&numOfExtensions)
          extensions
```

```
ExtensionField {bound}
                                                                                                                OPTIONAL,
  rReleaseGPRS
                                                     — {PARAMETERS-BOUND : bound} ::= {
       ARGUMENT
            ReleaseGPRSArg {bound}
        ERRORS {
             cCancelFailed |
             mMissingParameter |
             t<del>T</del>askRefused
             u<del>U</del>nknownPDPID
       CODE opcode-releaseGPRS
       Direction: gsmSCF -> gprsSSF, Timer: T_{rg}
This operation is used to tear down an existing GPRS session or PDP Context at any phase.
  ReleaseGPRSArg-
                                                  {PARAMETERS-BOUND : bound} ::= SEQUENCE {
             gprsCause
                                                       [0] GPRSCause {bound},
             pDPID
                                                       [1] PDPIDd OPTIONAL
  eEventReportGPRS { PARAMETERS-BOUND : bound}-
                                                                                    -::= OPERATION ::= {
             EventReportGPRSArg {bound}
       ERRORS {
             u<del>U</del>nknownPDPID
        CODE opcode-eventReportGPRS
       Direction gprsSSF -> gsmSCF, Timer T_{rge} This operation is used to notify the gsmSCF of a GPRS session or PDP context related
       events (e.g. attach, PDP context activation) previously requested by the gsmSCF in a
       {\tt RequestReportGRSEvent-} operation.
  EventReportGPRSArg {PARAMETERS-BOUND : bound}-
                                                                                    -::= SEQUENCE {
             gPRSEventType
                                                       [0] GPRSEventType,
             miscGPRSInfo
                                                       [1] MiscGPRSCallInfo DEFAULT {messageType request},
             {\tt gPRSEventSpecificInformation}
                                                       [2] GPRSEventSpecificInformation {bound}
             pDPID
                                                       [3] PDPID<del>d</del> OPTIONAL
  requestReportGPRSEvent {PARAMETERS-BOUND : bound} ::= {
       ARGUMENT
            RequestReportGPRSEventArg {bound}
       ERRORS {
            mMissingParameter |
             ParameterOutOfRange |
             s<del>S</del>ystemFailure |
             t<del>T</del>askRefused
             \underline{\textbf{u}} \underline{\textbf{U}} \texttt{nexpectedComponentSequence} \ |
             __
u<del>U</del>nexpectedDataValue
             \underline{\textbf{u}} \underline{\textbf{W}} \texttt{nexpectedParameter}
             \underline{u} \underline{u} \underline{u} \underline{n} \underline{k} \underline{n} \underline{k} \underline{n} \underline{o} \underline{w} \underline{n} \underline{P} \underline{D} \underline{P} \underline{D}
       CODE opcode-requestReportGPRSEvent
       Direction: gsmSCF \rightarrow gprsSSF, Timer: T_{rrqe}
This operation is used to request the gprsSSF to monitor for an event (e.g., GPRS events
       such as attach or PDP context activiation), then send a notification back to the
   -- gsmSCF when the event is detected.
  RequestReportGPRSEventArg {PARAMETERS-BOUND : bound}
                                                                          -::= SEQUENCE {
                                                  [0] SEQUENCE SIZE (1..bound.&numOfGPRSEvents)
             gPRSEvent
                                                                                                              OF GPRSEvent,
                                                 [1] PDPID<del>d</del>
             pDPID
                                                                           OPTIONAL
      Indicates the GPRS related events for notification.
rResetTimerGPRS
                                                 **= OPERATION ::= {
       ARGUMENT
            ResetTimerGPRSArg
       ERRORS {
            mMissingParameter |
             pParameterOutOfRange |
             t<del>T</del>askRefused
             u<del>U</del>nexpectedComponentSequence
             \underline{\textbf{u}} \underline{\textbf{W}} \texttt{nexpectedDataValue} \ |
```

```
uUnexpectedParameter |
           u<del>U</del>nknownPDPID
      CODE opcode-resetTimerGPRS
      Direction: gsmSCF \rightarrow gprsSSF, Timer: T_{rtg}
      This operation is used to request the gprsSSF to refresh an application timer in the gprsSSF.
  ResetTimerGPRSArg
                                    ::= SEQUENCE {
                                                                      DEFAULT tssf,
          timerID
                                        [0] TimerID
                                        [1] TimerValue,
          timervalue
                                        [2] PDPID<del>d</del>
                                                               OPTIONAL
          pDPID
 SendChargingInformationGPRSArg { bound}
      ARGUMENT
      RETURN RESULT
                       FALSE
              {missingParameter |
      ERRORS
               unexpectedComponentSequence |
               {\tt unexpectedParameter}
               parameterOutOfRange
               systemFailure
               taskRefused
               unexpectedDataValue |
               {\tt unknownPDPI}\underline{\tt D}\underline{\tt d}
      CODE
               opcode-sendChargingInformationGPRS
  -- Direction: gsmSCF -> gprsSSF, Timer: T_{SCig} -- This operation is used to instruct the gprsSSF on the charging information which the
  -- gprsSSF shall send to the Mobile Station by means of GSM access signalling.
SendChargingInformationGPRSArg {PARAMETERS-BOUND: bound}::-=::= SEQUENCE {
      sCIGPRSBillingChargingCharacteristics [0] SCIGPRSBillingChargingCharacteristics { bound},
  END
```

Operation timers

The following value ranges apply for operation specific timers in CAP:

short: 1 to 20 seconds; medium: 1 to 60 seconds; long: 1 second to 30 minutes

Table 2 lists all operation timers and the value range for each timer. The definitive value for each operation timer may be network specific and has to be defined by the network operator.

Table 2

Operation Name	Timer	value
ActivityTestGPRS	Tatg	short
ApplyChargingGPRS	Tacg	short
ApplyChargingReportGPRS	Tacrg	short
CancelGPRS	Tcag	short
ConnectGPRS	T _{cong}	short
ContinueGPRS	T _{cueg}	short
EntityReleasedGPRS	T _{erg}	short
FurnishChargingInformationGPRS	T _{fcig}	short
InitialDPGPRS	T _{idpg}	short
ReleaseGPRS	T _{rg}	short
EventReportGPRS	T _{erg}	short
RequestReportGPRSEvent	T _{rrqe}	short
ResetTimerGPRS	Trtg	Short
SendChargingInformationGPRS	T _{scig}	short

8.2 gsmSCF/gprsSSF contracts, packages and ACs

8.2.1.1 gprsSSF/gsmSCF ASN.1 module

```
CAP-gprsSSF-gsmSCF-pkgs-contracts-acs {ccitt(0) identified-organization(4) etsi(0) 3gpp(?)mobileDomain(0) umts-
\texttt{network(1)} \ \texttt{modules(30)} \ \underline{\texttt{c}\texttt{CAP-gprsSSF-gsmSCF-pkgs-contracts-acs}} \ (\underline{256}) \ \texttt{version3(0)} \}
DEFINITIONS ::=
-- This module describes the operation-packages, contracts and application-contexts used
-- over the gprsSSF-gsmSCF interface.
    PARAMETERS-BOUND,
    {\color{blue} network Specific Bound Set} c \texttt{APS} pecific Bound Set}
FROM CAP-classes classes
    ROS-OBJECT-CLASS, CONTRACT, OPERATION-PACKAGE, OPERATION
FROM Remote-Operations-Information-Objects ros-InformationObjects
    TCMessage {}
FROM TCAPMessages tc-Messages
    APPLICATION-CONTEXT, dialogue-abstract-syntax
FROM TC-Notation-Extensions tc-NotationExtensions
         activityTestGPRS
         applyChargingGPRS {}
         applyChargingReportGPRS {},
         cancelGPRS {}
         connectGPRS `{ }
         continueGPRS {},
         entityReleasedGPRS {},
         furnishChargingInformationGPRS {},
         initialDPGPRS {},
         releaseGPRS {},
         eventReportGPRS {},
         requestReportGPRRSEvent {},
         resetTimerGPRS {},
         sendChargingInformationGPRS {}
FROM CAP-gprsSSF-gsmSCF-ops-args gprsSSF-gsmSCF-OperationsCAP gsmSSF gsmSCF ops args
         id-ac-CAP-gprsSSF-gsmSCF-AC,
         id-cap3GprsSsfTogsmScf ,
         id-as-gprsSSF-gsmSCF-AS
         id-as-gsmSCF-gprsSSF-AS,
         classes, ros-InformationObjects, tc-Messages, tc-NotationExtensions, gprsSSF-gsmSCF-Operations
FROM CAP-object-identifiers {ccitt(0) identified-organization(4) etsi(0) 3gpp(?)mobileDomain(0) umts-network(1)
modules(30) \underline{c}CAP-object-identifiers (17) version3(0)}
-- Application Contexts
cap3-gprssf-scfAC APPLICATION-CONTEXT ::= {
    CONTRACT
                                     cap3GprsSsfToScf
    DIALOGUE MODE
                                     structured
    ABSTRACT SYNTAXES
                                     {dialogue-abstract-syntax
                                     gprsSSF-seffgsmSCFAbstractSyntax}
    APPLICATION CONTEXT NAME
                                     id-ac-cap3-gprsSSF-scfACid-ac-CAP-gprsSSF-gsmSCF-AC
-- Contracts
cap3GprsSsfToScf CONTRACT ::= {
   dialogue initiated by gprsSSF with InitialDPGPRS Operation
     INITIATOR CONSUMER OF
              gprSscfActivationPackage {networkSpecificBoundSetcAPSpecificBoundSet}
gprsEventHandlingPackage {networkSpecificBoundSetcAPSpecificBoundSet}
              gprsChargingPackage {networkSpecificBoundSetcAPSpecificBoundSet} |
              {\tt gprsExceptionInformationPackage}
    RESPONDER CONSUMER OF
              {gprsConnectPackage {networkSpecificBoundSet}cAPSpecificBoundSet}
              {\tt gprsProcessingPackage} \ \ \{ \underline{{\tt networkSpecificBoundSet}} \\ {\tt cAPSpecificBoundSet} \}
              {\tt gprsReleasePackage} \ \ \{ \underline{{\tt networkSpecificBoundSet}} \underline{{\tt capSpecificBoundSet}} \}
              gprsEventHandlingPackage {networkSpecificBoundSetcAPSpecificBoundSet} |
gprsTimerPackage {networkSpecificBoundSetcAPSpecificBoundSet} |
              gprsBillingPackage {networkSpecificBoundSetcAPSpecificBoundSet}
              gprsChargingPackage {networkSpecificBoundSetcAPSpecificBoundSet}}
              gprsActivityTestPackage {networkSpecificBoundSet}
```

```
gprsCancelPackage {networkSpecificBoundSetcAPSpecificBoundSet}
                        gprsChargeAdvicePackage {networkSpecificBoundSetcAPSpecificBoundSet}
          ID
                        id-cap3GprsSsfTogsmScf
    -- Operation Packages
gprsScfActivationPackage {PARAMETERS-BOUND : bound} OPERATION-PACKAGE ::= {
    CONSUMER INVOKES { initialDPGPRS {bound}}
    id-package-gprsScfActivation}
  qprsConnectPackage {PARAMETERS-BOUND : bound} OPERATION-PACKAGE :: =::= {
          CONSUMER INVOKES
                                          {connectGPRS {bound} }
                        id-package-gprsConnect}
          ID
   gprsProcessingPackage {PARAMETERS-BOUND : bound} OPERATION-PACKAGE :: =::= {
          CONSUMER INVOKES
                                           {continueGPRS {bound}}
   ID id-package-gprsContinue}
gprsReleasePackage {PARAMETERS-BOUND : bound} OPERATION-PACKAGE ::= {
    CONSUMER INVOKES {releaseGPRS {bound}}}
                        id-package-gprsRelease}
  gprsEventHandlingPackage {PARAMETERS-BOUND : bound} OPERATION-PACKAGE ::= {
   CONSUMER INVOKES {requestReportGPRSEvent {bound}}}
SUPPLIER INVOKES {eventReportGPRS {bound}}
                        id-package-gprsEventHandling}
   {\tt gprsExceptionInformationPackage} \  \, \{{\tt PARAMETERS-BOUND} \  \, : \  \, {\tt bound}\} \  \, {\tt OPERATION-PACKAGE} \  \, {\tt \vdots:=} \  \, \{
          CONSUMER INVOKES
                                         {entityReleasedGPRS {bound}}
                        id-package-gprsExceptionInformation}
   gprsTimerPackage {PARAMETERS-BOUND : bound} OPERATION-PACKAGE :: =::= {
          CONSUMER INVOKES
                                            {resetTimerGPRS {bound}}
                        id-package-gprsTimer}
   gprsBillingPackage {PARAMETERS-BOUND : bound} OPERATION-PACKAGE ::=:= {
          CONSUMER INVOKES
                                         {furnishChargingInformationGPRS {bound}}
                        id-package-gprsBilling}
   gprsChargingPackage {PARAMETERS-BOUND : bound} OPERATION-PACKAGE ::=::= {
                                             {applyChargingGPRS {bound}}
{applyChargingReportGPRS {bound}}
          CONSUMER INVOKES
          SUPPLIER INVOKES
                        id-package-gprsCharging}
  gprsChargeAdvicePackage {PARAMETERS-BOUND : bound} OPERATION-PACKAGE ::= {
    CONSUMER INVOKES {sendChargingInformationGPRS {bound}}}
                        id-package-gprsChargeAdvice}
   gprsActivityTestPackage OPERATION-PACKAGE ::= {
          CONSUMER INVOKES
                                            {activityTestGPRS}
                        id-package-gprsActivityTest}
          TD
   gprsCancelPackage {PARAMETERS-BOUND : bound} OPERATION-PACKAGE ::= ::= {
          CONSUMER INVOKES
                                            {cancelGPRS {bound}}
          ID
                        id-package-gprsCancel}
    -- Abstract Syntaxes
   gprsSSF-gsmSCFAbstractSyntax ABSTRACT-SYNTAX :: =::= {
          GenericGPprsSSF-gsmSCF-PDUs
          IDENTIFIED BY id-as-gprsSSF-gsmSCF-AS}
  GenericGprsSSF-gsmSCF-PDUs ::=::= TCMessage {{GprsSsfToGsmScfInvokable},
                        {GprsSsfToGsmScfReturnable}}
 GprsSsfToGsmScfGenericInvokable OPERATION :: =::= {
                        activityTestGPRS
                        applyChargingGPRS {networkSpecificBoundSetcAPSpecificBoundSet}
                        applyChargingReportGPRS {networkSpecificBoundSetcAPSpecificBoundSet} |
                        cancelGPRS {networkSpecificBoundSetcAPSpecificBoundSet}
                        connectGPRS \{networkSpecificBoundSetcAPSpecificBoundSet\}
                        entityReleasedGPRS {networkSpecificBoundSetcAPSpecificBoundSet}
                        eventReportGPRS {networkSpecificBoundSetcAPSpecificBoundSet} |
                        initialDPGPRS {networkSpecificBoundSet_cAPSpecificBoundSet}
                        releaseGPRS {networkSpecificBoundSetcAPSpecificBoundSet}
                        requestReportGPRSEvent {networkSpecificBoundSetcAPSpecificBoundSet} |
                        \texttt{resetTimerGPRS}~\{ \underbrace{\texttt{networkSpecificBoundSet}}_{\texttt{CAPSpecificBoundSet}} \}
                        send Charging Information GPRS \ \{ \underline{network Specific Bound Set c APS pecific Bound Set} \} \longrightarrow \{ \underline{network Specific Bound Set c APS pecific Bound Set 
GprsSsfToGsmScfReturnable OPERATION :: =::= {
                        activityTestGPRS
                        applyChargingGPRS {networkSpecificBoundSetcAPSpecificBoundSet} |
                        applyChargingReportGPRS {networkSpecificBoundSetcAPSpecificBoundSet} |
                        cancelGPRS {networkSpecificBoundSetcAPSpecificBoundSet}
                        \texttt{connectGPRS} \ \left\{ \underbrace{\texttt{networkSpecificBoundSet}}_{\texttt{CAPSpecificBoundSet}} \right\}
                        continueGPRS { networkSpecificBoundSetcAPSpecificBoundSet }
                        entityReleasedGPRS {networkSpecificBoundSetcAPSpecificBoundSet}
                        furnish Charging Information GPRS \ \{ \underline{network Specific Bound Set}_{CAPS} pecific Bound Set} \} |
                        initialDPGPRS {networkSpecificBoundSetcAPSpecificBoundSet} |
```

```
releaseGPRS {networkSpecificBoundSetcAPSpecificBoundSet}
                           requestReportGPRSEvent {networkSpecificBoundSetcAPSpecificBoundSet} |
                           resetTimerGPRS { networkSpecificBoundSetcAPSpecificBoundSet}
                            sendChargingInformationGPRS {networkSpecificBoundSetcAPSpecificBoundSet}+
gsmSCF-gprsSSFGenericAbstractSyntax ABSTRACT-SYNTAX ::=::= {
         {\tt GenericGsmSCF-gprsSSF-PDUs}
                                            id-as-gsmSCF-gprsSSF-AS}
          IDENTIFIED BY
GenericGsmSCF-gprsSSF-PDUs ::=::= TCMessage {{GsmScfToGprsSsfInvokable}, {GsmScfToGprsSsfReturnable}}
GsmScfToGprsSsfInvokable OPERATION <del>:: =</del>::= {
                           activityTestGPRS |
                           applyChargingGPRS {networkSpecificBoundSetcAPSpecificBoundSet} |
                           applyChargingReportGPRS {networkSpecificBoundSet}}
                           \verb|cancelGPRS| \{ \verb|networkSpecificBoundSet| | \\ | |
                           connectGPRS {networkSpecificBoundSet} |
                            continueGPRS |
                           releaseGPRS { networkSpecificBoundSet cAPSpecificBoundSet }
                           requestReportGPRSEvent {networkSpecificBoundSetcAPSpecificBoundSet} |
                           resetTimerGPRS {networkSpecificBoundSet} |
                           send Charging Information GPRS \  \  \{ \underline{networkSpecificBoundSet}_{CAPSpecificBoundSet} \} + \\ [1mm]
GsmScfToGprsSsfReturnable OPERATION <del>:: =</del>::= {
                           activityTestGPRS |
                           {\tt applyChargingGPRS} \ \ \{ \underline{{\tt networkSpecificBoundSet}_{\tt CAPSpecificBoundSet}} \} \ | \ \ |
                           applyChargingReportGPRS {networkSpecificBoundSet}
                            cancelGPRS {networkSpecificBoundSetcAPSpecificBoundSet} |
                            connectGPRS {networkSpecificBoundSet} |
                            resetTimerGPRS {networkSpecificBoundSet}
                            eventReportGPRS {networkSpecificBoundSet} |
                           furnishChargingInformationGPRS {networkSpecificBoundSetcAPSpecificBoundSet} |
                           releaseGPRS { networkSpecificBoundSetcAPSpecificBoundSet } |
                           requestReportGPRSEvent {networkSpecificBoundSetcAPSpecificBoundSet} |
                           send Charging Information GPRS \ \{ \underline{networkSpecificBoundSetcAPSpecificBoundSet} \} + \underbrace{networkSpecificBoundSetcAPSpecificBoundSetcAPSpecificBoundSet} \} + \underbrace{networkSpecificBoundSetcAPSpecificBoundSetcAPSpecificBoundSetcAPSpecificBoundSetcAPSpecificBoundSetcAPSpecificBoundSetcAPSpecificBoundSetcAPSpecificBoundSetcAPSpecificBoundSetcAPSpecificBoundSetcAPSpecificBoundSetcAPSpecificBoundSetcAPSpecificBoundSetcAPSpecificBoundSetcAPSpecificBoundSetcAPSpecificBoundSetcAPSpecificBoundSetcAPSpecificBoundSetcAPSpecificBoundSetcAPSpecificBoundSetcAPSpecificBoundSetcAPSpecificBoundSetcAPSpecificBoundSetcAPSpecificBoundSetcAPSpecificBoundSetcAPSpecificBoundSetcAPSpecificBoundSetcAPSpecificBoundSetcAPSpecificBoundSetcAPSpecificBoundSetcAPSpecificBoundSetcAPSpecificBoundSetcAPSpecificBoundSetcAPSpecificBoundSetcAPSpecificBoundSetcAPSpecificBoundSetcAPSpecificBoundSetcAPSpecificBoundSetcAPSpecificBoundSetcAPSpecificBoundSetcAPSpecificBoundSetcAPSpecificBoundSetcAPSpecificBoundSetcAPSpecificBoundSetcAPSpecificBoundSetcAPSpecificBoundSetcAPSpecificBoundSetcAPSpecificBoundSetcAPSpecificBoundSetcAPSpecificBoundSetcAPSpecificBoundSetcAPSpecificBoundSetcAPSpecificBoundSetcAPSpecificBoundSetcAPSpecificBoundSetcAPSpecificBoundSetcAPSpecificBoundSetcAPSpecificBoundSetcAPSpecificBoundSetcAPSpecificBoundSetcAPSpecificBoundSetcAPSpecificBoundSetcAPSpecificBoundSetcAPSpecificBoundSetcAPSpecificBoundSetcAPSpecificBoundSetcAPSpecificBoundSetcAPSpecificBoundSetcAPSpecificBoundSetcAPSpecificBoundSetcAPSpecificBoundSetcAPSpecificBoundSetcAPSpecificBoundSetcAPSpecificBoundSetcAPSpecificBoundSetcAPSpecificBoundSetcAPSpecificBoundSetcAPSpecificBoundSetcAPSpecificBoundSetcAPSpecificBoundSetcAPSpecificBoundSetcAPSpecificBoundSetcAPSpecificBoundSetcAPSpecificBoundSetcAPSpecificBoundSetcAPSpecificBoundSetcAPSpecificBoundSetcAPSpecificBoundSetcAPSpecificBoundSetcAPSpecificBoundSetcAPSpecificBoundSetcAPSpecificBoundSetcAPSpecificBoundSetcAPSpecificBoundSetcAPSpecificBoundSetcAPSpecificBoundSetcAPSpecificBoundSetcAPSpecificBoundSetcAPSpecificBoundSetcAP
```

9 Application Entity procedures

END

The description of the application entity procedures for CAMEL Phase 3 can be found in 3G TS 23.078 [4216].

3GPP TSG CN WG2 CAMEL ph 3 adHoc Sophia Antipolis, France, 21-25 Feb 2000

Document N2A000240

e.g. for 3GPP use the format TP-99xxx or for SMG, use the format P-99-xxx

		CHANGE I	REQ	JEST			ile at the bottom of th to fill in this form con	
		29.078	CR	043r1	С	Current Version	on: 3.2.0	
GSM (AA.BB) or 3G (AA.BBB) specification number ↑								
For submission	neeting # here↑	for infor		X	en in queilable	strate non-strate	gic use of	nly)
Form: CR cover sheet, version 2 for 3GPP and SMG The latest version of this form is available from: ftp://ftp.3gpp.org/Information/CR-Form-v2.doc Proposed change affects: (at least one should be marked with an X) The latest version of this form is available from: ftp://ftp.3gpp.org/Information/CR-Form-v2.doc U)SIM ME UTRAN / Radio Core Network X								
Source:	CN WG2					Date:	29 Feb 2000	
Subject:	Collective C	R on 29.078 chap	oter 10 E	rror proced	dures			
Work item:	CAMEL pha	ase 3						
Category: A (only one category shall be marked with an X) F A Compared to A Compared	Correspond Addition of Functional	modification of fea		rlier release	X	Release:	Phase 2 Release 96 Release 97 Release 98 Release 99 Release 00	X
Reason for change:		cludes agreed cha e collected from N B.						d
Clauses affected		<mark>1, 10.1.2, 10.1.5,</mark> 4, 10.1.15, 10.1.16					10.1.12, 10.1.1	3,
affected:		cifications	-	\rightarrow List of C \rightarrow List of C \rightarrow List of C \rightarrow List of C \rightarrow List of C	Rs: Rs: Rs:			
Other comments:	The CR edito	r's notes shall not	be copi	ed to 29.07	'8. The n	otes are just	t for temporary	use /

**** FIRST MODIFIED SECTION ****

10 Error procedures

This clause defines the generic error procedures for the CAP. The error procedure descriptions have been divided in two subclauses, subclause <u>1710.1</u> listing the errors related to CAP operations and subclause <u>1710.2</u> listing the errors related to error conditions in the different FEs which are not directly related to the CAP operations.

The gsmSSF states which are referred to in this section are described in 3G TS 23.078 [xx]. The operations PlayAnnouncement, PromptAndCollectUserInformation and SpecialisedResourceReport refer to states in the gsmSRF SRSM which are described in ETS 300 374-1 [9] as well as to states in 3G TS 23.078 [xx].

**** NEXT MODIFIED SECTION ****

10.1 Operation related error procedures

The following subclauses define the generic error handling for the operation related errors. The errors are defined as operation errors in subclauses 4-106. The TCAP services which are used for reporting operation errors are described in subclause 19.1.

Errors which have a specific procedure for an operation are described in subclauses <u>12-1611</u> with the detailed procedure of the related operation.

<u>The TCAP services which are used for reporting operation errors are described in subclause 12.1.</u> All errors, which can be detected by the ASN.1 decoder, already may <u>have been</u> detected during the decoding of the TCAP message and indicated by the TC error indication"MistypedParameter" in the TC-U-Reject.

**** NEXT MODIFIED SECTION ****

10.1.2 CancelFailed

10.1.2.1 General description

10.1.2.1.1 Error description

This Error is returned by Cancel if the canceling of an Operation, as requested by the gsmSCF, was not successful. Possible failure reasons are:

- 0 unknownOperation, when the InvokeID of the operation to cancel is not known to gsmSRF (this may also happen in case the operation has already been completed);
- 1 tooLate, when the invokeID is known but the execution of the operation is in a state that it cannot be canceled anymore. For instance the announcement is finished but the SpecializedResourceReport has not been sent to the gsmSCF yet. The conditions for the occurrence of failure reason"tooLate" may be implementation dependent;
- 2 operationNotCancellable, when the invokeID points to an Operation that the gsmSCF is not allowed to cancel.

11.1.2.1.2 Argument description

} -- The operation failed to be canceled.

10.1.2.2 Operations gsmSCF→gsmSSF

Cancel

[CR Editors note: CancelFailed parameter can not be used within the cancelletion of the allRequests in gsmSSF, because the error parameter includes mandatory problem-field related to cancellation of UI-operation and mandatory operation-field.]

10.1.2.32 Operations gsmSCF→gsmSRF

Cancel

Procedures at responding entity (gsmSRF)

A) Receiving Cancel. However, the indicated PlayAnnouncement or PromptAndCollectUserInformation is not known, or already executed. This causes a failure, CancelFailed.

Precondition: SRSM state 3 User Interaction.

Postcondition: SRSM state 3 User Interaction or

SRSM state 4 Idle.

B) Sending CancelFailed Error

Precondition: SRSM state 3 User Interaction or

SRSM state 1 Idle.

Postcondition: SRSM state 3 User Interaction or

SRSM state 4 Idle.

After returning the CancelFailed the gsmSRF stays in the same state.

10.1.2.3 Operations gsmSCF → gprsSSF

CancelGPRS

[CR Editors note: CancelFailed parameter can not be used within the cancelletion in gprsSSF, because the error parameter includes mandatory problem-field related to cancellation of UI-operation and mandatory operation-field. This correction will be proposed to correct by the N2A000036162]

**** NEXT MODIFIED SECTION ****

10.1.5 MissingCustomerRecord

10.1.5.1 General description

10.1.5.1.1.1 Error description

This error is sent by the gsmSSF to the gsmSCF, in order to report the lack of the required user record within the SSP.

[CR editor note: This error is newer send from the gsmSSF/gprsSSF to the gsmSCF as specified in N2A00034, because the direction of the all related operations is toward gsmSCF)]

This error is also sent by the gsmSCF to the gsmSSF, gprsSSF or the gsmSRF, if the SLP could not be found in the gsmSCF, because the required customer record does not exist, or the requested SLPI, indicated by the correlationID in "AssistRequestInstructions" does not exist anymore. These two cases should be distinguished as two different error situations, because the error procedure shows that the occurrence of the MissingCustomerRecord error is reported to the

maintenance function, but the report to the maintenance function for the occurrence of the former case should be optional because it occurs not only in extraordinary situation but in ordinary situation. For example, the former may occur when the end user dials a missing free phone number.

10.1.5.2 Operations gsmSSF→gsmSCF

AssistRequestInstructions

InitialDP

Procedures at invoking entity (gsmSSF)

A) Sending Operation

Precondition: gsmSSF FSM state-b Trigger processing or

gsmSSF FSM state-b' Waiting for Instructions; in case of assist/hand-off.

Postcondition: gsmSSF FSM state-e Waiting for Instructions.

gsmSSF FSM state b' Waiting for Instructions; in case of assist/hand-off.

B) gsmSSF receives Error"MissingCustomerRecord"

Precondition: gsmSSF FSM state-e Waiting for Instructions or

gsmSSF FSM state-b' Waiting for Instructions; in case of assist/hand-off.

Postcondition: gsmSSF FSM state-a Idle or

gsmSSF FSM state at Idle; in case of assist/hand-off.

The GMSC/VMSC handles the call according to the Default Call Handling parameter of the valid CSI. The CCF routes the call if necessary (e.g., default routing to a terminating announcement).

10.1.5.3 Operations gsmSRF→gsmSCF

As sist Request Instructions

Procedures at invoking entity (gsmSRF)

A) Sending Operation

Precondition: SRSM state 2 Connected.

Postcondition: SRSM state 2 Connected.

B) gsmSRF receives Error"MissingCustomerRecord"

Precondition: SRSM state 2 Connected.

Postcondition: SRSM state 4 Idle.

gsmSRF initiated Disconnect.

10.1.5.4 Operations gprsSSF/gsmSSF→gsmSCF

SMS Related

InitialDPSMS

Procedures at invoking entity (gprsSSF/gsmSSF)

A) Sending Operation

<u>Precondition:</u> gprsSSF/gsmSSF state Waiting for Instructions.

<u>Postcondition:</u> <u>gprsSSF/gsmSSF state Waiting for Instructions.</u>

B) gprsSSF/gsmSSF receives Error"MissingCustomerRecord"

Precondition: gprsSSF/gsmSSF state Waiting for Instructions.

Postcondition: gprsSSF/gsmSSF state Idle.

10.1.5.5 Operations gprsSSF→gsmSCF

GPRS Related

InitialDPGPRS

Procedures at invoking entity (gprsSSF)

A) Sending Operation

Precondition: gprsSSF state Waiting for Instructions.

Postcondition: gprsSSF state Waiting for Instructions.

B) gprsSSF receives Error"MissingCustomerRecord"

Precondition: gprsSSF state Waiting for Instructions.

Postcondition: gprsSSF state Idle.

**** NEXT MODIFIED SECTION ****

10.1.6 MissingParameter

10.1.6.1 General description

10.1.6.1.1 Error description

There is an Error in the received Operation argument. The responding entity cannot start to process the requested Operation because the argument is incorrect: a mandatory parameter (the application shall always return this error in ease it is not detected by the ASN.1 decoder) or an expected optional parameter which is essential for the application is not included in the Operation argument.

10.1.6.2 Operations gsmSCF→gsmSSF

Call Associated/Non Call Processing

ApplyCharging

CallInformationRequest

Cancel

FurnishChargingInformation

RequestReportBCSMEvent

ResetTimer

SendChargingInformation

Call Associated/Call Processing

Connect

ConnectToResource

ContinueWithArgument

EstablishTemporaryConnection

Procedures at responding entity (gsmSSF)

Precondition: (1) gsmSSF FSM appropriate state

(2) gsmSSF FSM Call associated operation received, appropriate event occurred

(3) SSME appropriate state

(4) SSME Non call associated operation received, appropriate event

Postcondition: (1) gsmSSF FSM transition to the same state

(2) SSME transition to the initial state (i.e., before receiving the erroneous operation)

The gsmSSF FSM detects the error in the received operation. The Error parameter is returned to inform the gsmSCF of this situation.

10.1.6.3 Operations gsmSSF→gsmSCF

ApplyChargingReport

AssistRequestInstructions

InitialDP

Procedures at invoking entity (gsmSSF)

A) Sending Operation

Precondition: gsmSSF FSM any state in which the above operations can be transferred

Postcondition: gsmSSF FSM any state as result of the transfer of any of the above operations

B) gsmSSF receives Error"MissingParameter"

Precondition: gsmSSF FSM any state as result of the transfer of any of the above operations

Postcondition: gsmSSF FSM state a Idle

After receiving this Error, the gsmSSF FSM returns to the state Idle, the GMSC/VMSC handles the call according to the Default Call Handling parameter of the valid CSI. In case of an assisting SSF, the temporary connection is released by the assisting SSF.

. The CCF routes the call if necessary (default routing to a terminating announcement). If the call is already established (i.e., mid-call trigger or ApplyChargingReport), the CCF may maintain the call or disconnect it. The choice between these two options is network operator specific. In case of an assisting gsmSSF, the temporary connection is released by the assisting gsmSSF.

10.1.6.4 Operations gsmSCF→gsmSRF

Cancel

PlayAnnouncement

PromptAndCollectUserInformation

Procedures at responding entity (gsmSRF)

Precondition: SRSM state 2 Connected or

SRSM state 3 User Interaction

Postcondition: SRSM state 3 User Interaction

The SRSM detects that a required parameter is not present in the Operation argument. The Error parameter MissingParameter is used to inform the gsmSCF of this situation. The gsmSCF should take the appropriate actions to treat this error.

10.1.6.5 Operations gsmSRF→gsmSCF

AssistRequestInstructions

Procedures at invoking entity (gsmSRF)

A) Sending Operation

Precondition: SRSM state 2 Connected.

Postcondition: SRSM state 2 Connected.

B) Receiving Error

Precondition: SRSM state 2 Connected.

Postcondition: SRSM state 4 Idle.

The gsmSCF detects the error in the received operation. The Error parameter is used to inform the gsmSRF of this situation. The SL and maintenance functions are informed. The gsmSCF might try another gsmSRF, route the call or release the call (SL dependent).

10.1.6.6 Operations gprsSSF/gsmSSF→gsmSCF

SMS Related

InitialDPSMS

Procedures at invoking entity (gprsSSF/gsmSSF)

A) Sending Operation

Precondition: gprsSSF/gsmSSF state WaitringForInstructions.

Postcondition: gprsSSF/gsmSSF state WaitringForInstructions.

B) Receiving Error

Precondition: gprsSSF/gsmSSF state WaitringForInstructions.

Postcondition: gprsSSF/gsmSSF state Idle.

After receiving this error, the gprsSSF/gsmSSF returns to the state Idle, the SGSN/VMSC handles the SM according to the Default Handling parameter of the valid CSI.

10.1.6.7 Operations gsmSCF→gprsSSF/gsmSSF

SMS Related

ConnectSMS

FurnishChargingInformationSMS

RequestReportSMSEvent

ResetTimerSMS

Procedures at responding entity (gprsSSF/gsmSSF)

precondition: (1) gprsSSF/gsmSSF appropriate state.

(2) gprsSSF/gsmSSFSMS associated operation received, appropriate event occurred.

postcondition: (1) gprsSSF/gsmSSF transition to the same state.

The gprsSSF/gsmSSF detects the error in the received operation. The error parameter is returned to inform the gsmSCF of this situation.

10.1.6.8 Operations gprsSSF→gsmSCF

GPRS Related

<u>ApplyChargingReportGPRS</u>

EntityReleasedGPRS

InitialDPGPRS

Procedures at invoking entity (gprsSSF)

A) Sending Operation

Precondition: gprsSSF state WaitringForInstructions.

Postcondition: gprsSSF state WaitringForInstructions.

B) Receiving Error

Precondition: gprsSSF state WaitringForInstructions.

Postcondition: gprsSSF state Idle.

After receiving this error, the gprsSSF returns to the state Idle, the SGSN handles the PDP context according to the Default Handling parameter of the valid CSI.

10.1.6.9 Operations gsmSCF→gprsSSF

GPRS Related

ApplyChargingGPRS

CancelGPRS

ConnectGPRS

ContinueGPRS

<u>FurnishChargingInformationGPRS</u>

ReleaseGPRS

RequestReportGPRSEvent

ResetTimerGPRS

SendChargingInformationGPRS

Procedures at responding entity (gprsSSF)

precondition:	(1) gprsSSF	appropriate state.
•	(2) gprsSSF	operation received, appropriate event occurred
1''	(1) 000	

postcondition: (1) gprsSSF transition to the same state.

The gprsSSF detects the error in the received operation. The error parameter is returned to inform the gsmSCF of this situation.

**** NEXT MODIFIED SECTION ****

10.1.7 ParameterOutOfRange

10.1.7.1 General description

10.1.7.1.1 Error description

The responding entity cannot start the processing of the requested Operation because an Error in a parameter of the Operation argument is detected: a parameter value is out of range. This error is applied for the following two cases (when the error is determined by the application):

- (1) For the parameter which type is defined with the range of its size, such as INTEGER(x..y), SEQUENCE SIZE(x..y) OF Type. This error is applied when the parameter value is z or the parameter size is z where z < x or z > y.
- (2) For the parameter which type is defined as list of ENUMERATED value, the ParameterOutOfRange error is applied when the parameter value is not equal to any of the ENUMERATED values in the list.

10.1.7.2 Operations gsmSCF→gsmSSF

Call Associated/Non Call Processing

ApplyCharging

CallInformationRequest

RequestReportBCSMEvent

ResetTimer

SendChargingInformation

Call Associated/Call Processing

Connect

ContinueWithArgument

RequestReportBCSMEvent

ResetTimer

SendChargingInformation

Refer to subclause <u>17.1.910.1.6</u> MissingParameter for the appropriate error procedures.

10.1.7.3 Operations gsmSSF→gsmSCF

ApplyChargingReport

InitialDP

Refer to subclause <u>17.1.9</u>10.1.6 MissingParameter for the appropriate error procedures.

10.1.7.4 Operations gsmSCF→gsmSRF

PlayAnnouncement

PromptAndCollectUserInformation

Refer to subclause 17.1.910.1.6 MissingParameter for the appropriate error procedures.

10.1.7.5 Operations gprsSSF/gsmSSF→gsmSCF

SMS Related

InitialDPSMS

Refer to subclause 10.1.6 MissingParameter for the appropriate error procedures.

10.1.7.6 Operations gsmSCF→gprsSSF/gsmSSF

SMS Related

ConnectSMS

RequestReportSMSEvent

ResetTimerSMS

Refer to subclause 10.1.6 MissingParameter for the appropriate error procedures.

10.1.7.7 Operations gprsSSF →gsmSCF

GPRS Related

<u>ApplyChargingReportGPRS</u>

InitialDPGPRS

Refer to subclause 10.1.6 MissingParameter for the appropriate error procedures.

10.1.7.8 Operations gsmSCF→gprsSSF

GPRS Related

ApplyChargingGPRS

ConnectGPRS

RequestReportGPRSEvent

ResetTimerGPRS

SendChargingInformationGPRS

Refer to subclause 10.1.6 MissingParameter for the appropriate error procedures.

**** NEXT MODIFIED SECTION ****

10.1.8 RequestedInfoError

10.1.8.1 General description

10.1.8.1.1 Error description

The RequestedInfoError is an immediate response to the CallInformationRequest operation, indicating that the requested information is not known to the gsmSSF or is not available. RequestedInfoError is used when a specific gsmSSF/CCF can not offer the information specified with RequestedInformationType but there exists other gsmSSF/CCF that can offer the information.

10.1.8.1.2 Argument description

```
PARAMETER ENUMERATED {
   unknownRequestedInfo(1),
   requestedInfoNotAvailable(2)
   -- other values not specified
  }
```

10.1.8.2 Operations gsmSCF→gsmSSF

CallInformationRequest

Refer to subclause 17.1.910.1.6 MissingParameter for the appropriate error procedures.

**** NEXT MODIFIED SECTION ****

10.1.9 SystemFailure

10.1.9.1 General description

10.1.9.1.1 Error description

This error is returned by a PE if it was not able to fulfill a specific task as requested by an operation, and recovery is not expected to be completed within the current call instance.

10.1.9.2 Argument description

PARAMETER

UnavailableNetworkResource

```
UnavailableNetworkResource:: = ENUMERATED {
    unavailableResources (0),
    componentFailure (1),
    basicCallProcessingException (2),
    resourceStatusFailure (3),
    endUserFailure (4)}
```

10.1.9.3 Operations gsmSCF→gsmSSF

Call Associated/Non Call Processing

ApplyCharging

CallInformationRequest

RequestReportBCSMEvent

SendChargingInformation

Call Associated/Call Processing

Connect

ConnectToResource

DisconnectForwardConnection

DisconnectForwardConnectionWithArgument

EstablishTemporaryConnection

Refer to subclause 10.1.6 17.1.9 Missing Parameter for the appropriate error procedures.

10.1.9.4 Operations gsmSSF→gsmSCF

ApplyChargingReport

AssistRequestInstructions

InitialDP

Refer to subclause 10.1.6 17.1.9 Missing Parameter for the appropriate error procedures.

10.1.9.5 Operations gsmSCF→gsmSRF

PlayAnnouncement

Prompt And Collect User Information

Refer to subclause 10.1.6 17.1.9 Missing Parameter for the appropriate error procedures.

10.1.9.6 Operations gsmSRF→gsmSCF

AssistRequestInstructions

Refer to subclause <u>17.1.9</u> <u>10.1.6</u> MissingParameter for the appropriate error procedures.

10.1.9.7 Operations gprsSSF/gsmSSF→gsmSCF

SMS Related

InitialDPSMS

Refer to subclause 10.1.6 MissingParameter for the appropriate error procedures.

10.1.9.8 Operations gsmSCF→gprsSSF/gsmSSF

SMS Related

ConnectSMS

RequestReportSMSEvent

Refer to subclause 10.1.6 MissingParameter for the appropriate error procedures.

10.1.9.9 Operations gprsSSF →gsmSCF

GPRS Related

<u>ApplyChargingReportGPRS</u>

InitialDPGPRS

Refer to subclause 10.1.6 MissingParameter for the appropriate error procedures.

10.1.9.10 Operations gsmSCF→gprsSSF

GPRS Related

ApplyChargingGPRS

ConnectGPRS

RequestReportGPRSEvent

SendChargingInformationGPRS

Refer to subclause 10.1.6 MissingParameter for the appropriate error procedures.

10.1.10 TaskRefused

10.1.10.1 General description introduction

10.1.10.1.1 Error description

This Error is returned by a PE if it was not able to fulfill a specific task as requested by an operation, and recovery is expected to be completed within the current call instance.

10.1.10.1.2 Argument description

```
PARAMETER ENUMERATED {
   generic(0),
   unobtainable (1),
   congestion (2)
  }
```

10.1.10.2 Operations gsmSCF→gsmSSF

Call Associated/Non Call Processing

ApplyCharging

CallInformationRequest

Cancel

FurnishChargingInformation

RequestReportBCSMEvent

ResetTimer

SendChargingInformation

Call Associated/Call Processing

Connect

ConnectToResource

DisconnectForwardConnection

EstablishTemporaryConnection

Refer to subclause 10.1.6 17.1.9 Missing Parameter for the appropriate error procedures.

10.1.10.3 Operations gsmSSF→gsmSCF

ApplyChargingReport

AssistRequestInstructions

InitialDP

Refer to subclause 10.1.6 17.1.9 Missing Parameter for the appropriate error procedures.

10.1.10.4 Operations gsmSCF→gsmSRF

Cancel

PlayAnnouncement

Prompt And Collect User Information

Refer to subclause 10.1.6 17.1.9 Missing Parameter for the appropriate error procedures.

10.1.10.5 Operations gsmSRF→gsmSCF

AssistRequestInstructions

Refer to subclause <u>17.1.9</u>10.1.6 MissingParameter for the appropriate error procedures.

10.1.10.6 Operations gprsSSF/gsmSSF→gsmSCF

SMS Related

InitialDPSMS

Refer to subclause 10.1.6 MissingParameter for the appropriate error procedures.

10.1.10.7 Operations gsmSCF→gprsSSF/gsmSSF

SMS Related

ConnectSMS

<u>FurnishChargingInformationSMS</u>

RequestReportSMSEvent

ResetTimerSMS

Refer to subclause 10.1.6 MissingParameter for the appropriate error procedures.

10.1.10.8 Operations gprsSSF →gsmSCF

GPRS Related

ApplyChargingReportGPRS

EntityReleasedGPRS

InitialDPGPRS

Refer to subclause 10.1.6 MissingParameter for the appropriate error procedures.

10.1.10.9 Operations gsmSCF→gprsSSF

GPRS Related

ApplyChargingGPRS

CancelGPRS

ConnectGPRS

FurnishChatgingInformationGPRS

ReleaseGPRS

 $\underline{RequestReportGPRSEvent}$

ResetTimerGPRS

SendChargingInformationGPRS

Refer to subclause 10.1.6 MissingParameter for the appropriate error procedures.

10.1.12 UnexpectedComponentSequence

10.1.12.1 General description

10.1.12.1.1 Error description

The responding entity cannot start the processing of the requested operation because a SACF or MACF rule is violated, or the operation could not be processed in the current state of the FSM.

10.1.12.2 Operations gsmSCF→gsmSSF

Call Associated/Non Call Processing

ApplyCharging

CallInformationRequest

FurnishChargingInformation

RequestReportBCSMEvent

ResetTimer

SendChargingInformation

Call Associated/Call Processing

Connect

ConnectToResource

ContinueWithArgument

DisconnectForwardConnection

DisconnectForwardConnectionWithArgument

EstablishTemporaryConnection

In this case the gsmSSF detects the erroneous situation, sends the UnexpectedComponentSequence error and remains in the same state. In the gsmSCF the SL and maintenance functions are informed and the SL decides about error treatment.

10.1.12.3 Operations gsmSSF→gsmSCF

ApplyChargingReport

AssistRequestInstructions

InitialDP

In case of assisting gsmSSF an error occurs in case an AssistRequestInstructions is sent while a relationship between gsmSCF and assisting gsmSSF has already been established, the gsmSCF returns the error parameter. SL and maintenance are informed. On receiving the error the assisting gsmSSF moves to Idle and the temporary connection is released.

In case the operation is sent by an "initiating" gsmSSF in the context of an existing relationship, the gsmSCF returns the error parameter. SL and maintenance are informed. On receiving the error the gsmSSF moves to Idle.

10.1.12.4 Operations gsmSCF→gsmSRF (only applicable for direct gsmSCF-gsmSRF case)

PlayAnnouncement

PromptAndCollectUserInformation

In this case the gsmSRF detects the erroneous situation, sends the UnexpectedComponentSequence error and remains in the same state. In the gsmSCF, the SL and maintenance functions are informed and the SL decides about error treatment. Possible error treatment is to send the DisconnectForwardConnection operation to the gsmSSF.

10.1.12.5 Operations gsmSRF→gsmSCF

As sist Request Instructions

In this case, an error occurs if the gsmSRF has already an established relationship with the gsmSCF and sends an AssistRequestInstructions. The gsmSCF detects the erroneous situation, informs SL and maintenance functions and returns the error parameter. On receiving the parameter the gsmSRF moves to idle and releases the temporary connection.

10.1.12.6 Operations gprsSSF/gsmSSF→gsmSCF

SMS Related

InitialDPSMS

In case the operation is sent by gprsSSF/gsmSSF in the context of an existing relationship, the gsmSCF returns the error parameter. On receiving the error the gprsSSF/gsmSSF moves to Idle.

10.1.12.7 Operations gsmSCF→gprsSSF/gsmSSF

SMS Related

ConnectSMS

FurnishChargingInformationSMS

RequestReportSMSEvent

ResetTimerSMS

In this case the gprsSSF/gsmSSF detects the erroneous situation, sends the UnexpectedComponentSequence error and remains in the same state.

10.1.12.8 Operations gprsSSF →gsmSCF

GPRS Related

ApplyChargingReportGPRS

InitialDPGPRS

In case the operation is sent by gprsSSF in the context of an existing relationship, the gsmSCF returns the error parameter. On receiving the error the gprsSSF moves to Idle.

10.1.12.9 Operations gsmSCF→gprsSSF

GPRS Related

ApplyChargingGPRS

ConnectGPRS

FurnishChatgingInformationGPRS

RequestReportGPRSEvent

ResetTimerGPRS

SendChargingInformationGPRS

<u>In this case the gprsSSF detects the erroneous situation, sends the UnexpectedComponentSequence error and remains in the same state.</u>

**** NEXT MODIFIED SECTION ****

10.1.13 UnexpectedDataValue

10.1.13.1 General description

10.1.13.1.1 Error description

The responding entity cannot complete the processing of the requested Operation because a parameter has an unexpected data value.

Note that this error does not overlap with "Parameter Out Of Range"

EXAMPLE: startTime DateAndTime :: = -- value indicating January 32 1993, 12: 15: 01

The responding entity does not expect this value and responds with "Unexpected Data Value".

10.1.13.2 Operations gsmSCF→gsmSSF

Call Associated/Non Call Processing

ApplyCharging

CallInformationRequest

FurnishChargingInformation

RequestReportBCSMEvent

ResetTimer

SendChargingInformation

Call Associated/Call Processing

Connect

ConnectToResource

ContinueWithArgument

DisconnectForwardConnectionWithArgument

EstablishTemporaryConnection

Refer to subclause 10.1.6 17.1.9 Missing Parameter for the appropriate error procedures.

10.1.13.3 Operations gsmSSF→gsmSCF

ApplyChargingReport

AssistRequestInstructions

InitialDP

Refer to subclause 10.1.6 17.1.9 Missing Parameter for the appropriate error procedures.

10.1.13.4 Operations gsmSCF→gsmSRF

PlayAnnouncement

PromptAndCollectUserInformation

Refer to subclause $\underline{10.1.6}$ $\underline{17.1.9}$ -MissingParameter for the appropriate error procedures.

10.1.13.5 Operations gsmSRF→gsmSCF

AssistRequestInstructions

Refer to subclause <u>17.1.9 10.1.6 Missing Parameter</u> for the appropriate error procedures.

10.1.13.6 Operations gprsSSF/gsmSSF→gsmSCF

SMS Related

InitialDPSMS

Refer to subclause 10.1.6 MissingParameter for the appropriate error procedures.

10.1.13.7 Operations gsmSCF→gprsSSF/gsmSSF

SMS Related

ConnectSMS

FurnishChargingInformationSMS

RequestReportSMSEvent

ResetTimerSMS

Refer to subclause 10.1.6 MissingParameter for the appropriate error procedures.

10.1.13.8 Operations gprsSSF →gsmSCF

GPRS Related

<u>ApplyChargingReportGPRS</u>

InitialDPGPRS

Refer to subclause 10.1.6 MissingParameter for the appropriate error procedures.

10.1.13.9 Operations gsmSCF→gprsSSF

GPRS Related

ApplyChargingGPRS

ConnectGPRS

ContinueGPRS

FurnishChatgingInformationGPRS

 $\underline{RequestReportGPRSEvent}$

ResetTimerGPRS

 $\underline{SendChargingInformationGPRS}$

Refer to subclause 10.1.6 MissingParameter for the appropriate error procedures.

10.1.14 UnexpectedParameter

10.1.14.1 General description

10.1.14.1.1 Error description

There is an error in the received Operation argument. A valid but unexpected parameter was present in the Operation argument. The presence of this parameter is not consistent with the presence of the other parameters. The responding entity cannot start to process the Operation.

10.1.14.2 Operations gsmSCF→gsmSSF

Call Associated/Non Call Processing

ApplyCharging

CallInformationRequest

FurnishChargingInformation

RequestReportBCSMEvent

ResetTimer

SendChargingInformation

Call Associated/Call Processing

Connect

ConnectToResource

ContinueWithArgument

EstablishTemporaryConnection

Refer to subclause 10.1.6 17.1.9 Missing Parameter for the appropriate error procedures.

10.1.14.3 Operations gsmSSF→gsmSCF

ApplyChargingReport

AssistRequestInstructions

InitialDP

Refer to subclause 10.1.6 17.1.9 Missing Parameter for the appropriate error procedures.

10.1.14.4 Operations gsmSCF→gsmSRF

PlayAnnouncement

Prompt And Collect User Information

Refer to subclause 10.1.6 17.1.9 Missing Parameter for the appropriate error procedures.

10.1.14.5 Operations gsmSRF→gsmSCF

AssistRequestInstructions

Refer to subclause 17.1.910.1.6 MissingParameter for the appropriate error procedures.

10.1.14.6 Operations gprsSSF/gsmSSF→gsmSCF

SMS Related

InitialDPSMS

Refer to subclause 10.1.6 MissingParameter for the appropriate error procedures.

10.1.14.7 Operations gsmSCF→gprsSSF/gsmSSF

SMS Related

ConnectSMS

<u>FurnishChargingInformationSMS</u>

RequestReportSMSEvent

ResetTimerSMS

Refer to subclause 10.1.6 MissingParameter for the appropriate error procedures.

10.1.14.8 Operations gprsSSF →gsmSCF

GPRS Related

ApplyChargingReportGPRS

InitialDPGPRS

Refer to subclause 10.1.6 MissingParameter for the appropriate error procedures.

10.1.14.9 Operations gsmSCF→gprsSSF

GPRS Related

ApplyChargingGPRS

ConnectGPRS

<u>FurnishChatgingInformationGPRS</u>

RequestReportGPRSEvent

ResetTimerGPRS

<u>SendChargingInformationGPRS</u>

Refer to subclause 10.1.6 MissingParameter for the appropriate error procedures.

**** NEXT MODIFIED SECTION ****

10.1.15 UnknownLegID

10.1.15.1General description

10.1.15.1.1 Error description

This error is used to indicate to the gsmSCF that a specific leg, indicated by the LegID parameter value in the operation, is unknown to the gsmSSF.

10.1.15.2 Operations gsmSCF→gsmSSF

Call Associated/Non Call Processing

ApplyCharging

CallInformationRequest

Request Report BCSME vent

SendChargingInformation

Call Associated/Call Processing

ConnectToResource

ContinueWithArgument

EstablishTemporaryConnection

PlayAnnouncement

Refer to subclause <u>17.1.9</u>10.1.6 MissingParameter for the appropriate error procedures.

[CR Editors note: It is assumed that the unknownLegID error is not anymore covered by the clause 6.2 ASN.1s]

**** NEXT MODIFIED SECTION ****

10.1.16 UnknownPDPID

10.1.16.1 General description

10.1.16.1.1 Error description

This error is used to indicate to the invoking entity that a specific PDP, indicated by the PDPId parameter value in the operation, is unknown to the receiving entity.

10.1.16.2 Operations gprsSSF→gsmSCF

GPRS Related

<u>ApplyChargingReportGPRS</u>

EntityReleasedGPRS

Refer to subclause 10.1.6 MissingParameter for the appropriate error procedures.

10.1.16.3 Operations gsmSCF→gprsSSF

GPRS Related

ApplyChargingGPRS

CancelGPRS

ConnectGPRS

ContinueGPRS

ReleaseGPRS

RequestReportGPRSEvent

ResetTimerGPRS

SendChargingInformationGPRS

Refer to subclause 10.1.6 MissingParameter for the appropriate error procedures.

**** NEXT MODIFIED SECTION ****

10.1.17 UnknownGPRSReference

10.1.17.1 General description

10.1.17.1.1 Error description

This error is used to indicate to the gsmSCF or to gprsSSF that a specific instance, indicated by the GPRS-ReferenceNumber parameter value in the operation, is unknown to the gprsSSF or gsmSCF.

10.1.17.2 Operations gprsSSF→gsmSCF

GPRS Related

ApplyChargingReportGPRS

EventReportGPRS

EntityReleasedGPRS

10.1.17.3 Operations gsmSCF→gprsSSF

GPRS Related

ApplyChargingGPRS

CancelGPRS

FurnishChargingInformationGPRS

RequestReportGPRSEvent

<u>SendChargingInformationGPRS</u>

**** NEXT MODIFIED SECTION ****

10.1.18 Overlapping Dialogue

10.1.18.1 General description

10.1.18.1.1 Error description

This error is used to indicate to the gsmSCF a specific instance, indicated by the GPRS-ReferenceNumber parameter value in the operation, already has an TCAP dialogue open. This error cause typically is obtained when both the gsmSCF and gprsSSF open a new dialogue at the same time. While the gprsSSF waits for response to an operation send in TC-BEGIN it may receive an operation from the gsmSCF in TC-BEGIN. In such cases the dialogue opened by the gprsSSF is maintained and the dialogue opened by the gsmSCF is closed with this error code.

10.1.18.2 Operations gsmSCF→gprsSSF

GPRS Related

ApplyChargingGPRS

CancelGPRS

<u>FurnishChargingInformationGPRS</u>

ReleaseGPRS

RequestReportGPRSEvent

SendChargingInformationGPRS

**** NEXT MODIFIED SECTION ****

10.2 Entity related error procedures

The following subclauses define the error handling for the entity related errors. Since the error situations are not originated by the reception of an operation, the invoking entity is denoted here as the entity at which the error situation is detected. The responding entity is the entity which receives the error report.

The TCAP services used for reporting errors are described in clause <u>1912</u>.

10.2.1 Expiration of T_{SSF}

10.2.1.1 General description

10.2.1.1.1 Error description

A timeout occurred in the gsmSSF on the response from the gsmSCF.

10.2.1.2 Procedures gsmSSF→gsmSCF

Procedure at the invoking entity (gsmSSF)

Timeout occurs in gsmSSF on $T_{\rm SSF}$

Precondition: gsmSSF FSM state e-Waiting for instructions or

gsmSSF FSM state & Waiting for end of User Interaction or gsmSSF FSM state & Waiting for end of Temporary connection.

Postcondition: gsmSSF FSM state a Idle.

The gsmSSF FSM-aborts the dialogue and moves to the Idle state, , the GMSC/VMSC handles the call according to the Default Call Handling parameter of the valid CSI.

the CCF routes the call if necessary (e.g., defaultrouting to a terminating announcement). The abort is reported to the maintenance functions.

10.2.2 Expiration of T_{SRF}

10.2.2.1 General Description

10.2.2.1.1 Error description

A timeout occurred in the gsmSRF on the response from the gsmSCF. <u>The procedures for handling this error are described in ETS 300 374-1, [9].</u>

This procedure concerns only the direct gsmSCF gsmSRF case.

10.2.2.2 Procedures description

10.2.2.2 Procedures gsmSRF→gsmSCF

The procedures for handling this error are described in ETS 300 374-1, [9].

Procedure at the invoking entity (gsmSRF)

Timeout occurs in gsmSRF on TSRF

Precondition: SRSM state 2 Connected or

SRSM state 3 User Interaction.

Postcondition: SRSM state 1 Idle

The gsmSRF aborts the dialogue and moves to the Idle state, all allocated resources are de allocated. The abort is reported to the maintenance functions.

3GPP/SMG Meeting #? Location, Country, 21-25 Feb 2000

Document N2a00242

e.g. for 3GPP use the format TP-99xxx or for SMG, use the format P-99-xxx

29.078 CR 044r1 Current Version: 3.2.0		
GSM (AA.BB) or 3G (AA.BBB) specification number ↑ ↑ CR number as allocated by MCC support team		
For submission to: CN#7 for approval X strategic (for SMG list expected approval meeting # here ↑ for information (for SMG use only)		
Form: CR cover sheet, version 2 for 3GPP and SMG The latest version of this form is available from: ftp://ftp.3gpp.org/Information/CR-Form-v2.ce Proposed change affects: (at least one should be marked with an X) The latest version of this form is available from: ftp://ftp.3gpp.org/Information/CR-Form-v2.ce U)SIM ME UTRAN / Radio Core Network		
Source: CN WG2 Date: 29 Feb 2000		
Subject: Collective CR on 29.078 chapter 11 (Detailed operation procedures)		
Work item: CAMEL phase 3		
Category:FCorrectionXRelease:Phase 2(only one category shall be marked with an X)BAddition of featureAddition of featureRelease 96with an X)DEditorial modificationRelease 98		
This tdoc includes agreed changes of Kyoto meeting. The changes are collected from tdocs A-10, A-21, A-34, A-46, A-48, A-52, A-53, A-90. The following CRs of Sophia Antipolis meeting have been incorporated: A-160, A-245, A-168, A-258, A-228		
Clauses affected: 11		
 Chapter numbers are modified and their changed are not indicated with change barse CR editor's notes will not be present in the approved standard. Tdoc 160 was not completely approved, however the concept was approved already in Visbs meeting. The questionable parts of the CR relate to the length of the number. Tdoc A-184 was approved by it misaligns with A-228, which was also approved. Tdoc A-184 was not incorporated to section 11. 		

**** FIRST MODIFIED SECTION ****

11 Detailed operation procedures

NOTE: The detailed operation procedures in this subclause which cross reference the gsmSCF FSMs for the preand post-conditions are for information only; refer to the note at the beginning of clause 13.

11.1 ActivityTest procedure

11.1.1 General description

This operation is used to check for the continued existence of a relationship between the gsmSCF and gsmSSF, gsmSCF and gsmSCF and assistSSF. or between the gsmSRF. If the relationship is still in existence, then the receiving entity will respond. If no reply is received within a given time period, then the gsmSCF which sent this operation will assume that the receiving entity has failed in some way and will take the appropriate action.

11.1.1.1 Parameters

None.

11.1.2 Responding entity (gsmSSF, gsmSRF or assistSSF)

11.1.2.1 Normal procedure

gsmSSF/gsmSRF/assistSSF precondition:

- (1) A relationship exists between the gsmSCF and the gsmSSF/gsmSRF/assistSSF
- (2) The SSME FSM is is the state "Idle Management"

gsmSSF/assistSSF postcondition:

- (1) The SSME-FSM stays in, or moves to the state "Non-call Associated Treatment". the state "Idle Management"
- (2) If the Dialogue ID is active and if there is a gsmSSF/assistSSF-FSM using the dialogue, the SSME sends a Return Result"ActivityTest" to the gsmSCF. The SSME-FSM returns to the state "Idle Management".

If the Dialogue ID is not active, the TC in the gsmSSF/assistSSF will issue a P-Abort, the SSME will in that case never receive the "ActivityTest" req.ind and thus will not be able to reply.

gsmSRF postconditions

(1) If the dialogue ID is active and if there is a gsmSRF using the dialogue, the SSME sends a return result "ActivityTest" to the gsmSCF.

If the dialogue ID is not active, the TCAP in the gsmSRF will issue a P-Abort, the SSME will in that case never receive the ActivityTest operation and thus will not be able to reply.

11.1.2.2 Error handling

Operation related error handling is not applicable, due to class 3 operation.

11.2 ActivityTestGPRS procedure

11.2.1 General description

This operation is used to check for the continued existence of a relationship between the gsmSCF and gprsSSF. If the relationship is still in existence, then the gprsSSF will respond. If no reply is received within a given time period, then

the gsmSCF which sent this operation will assume that the receiving entity has failed in some way and will take the appropriate action.

11.2.1.1 Parameters

None.

11.2.2 Responding entity (gprsSSF)

11.2.2.1 Normal procedure

gprsSSF precondition:

(1) A relationship exists between the gsmSCF and the gprsSSF

gprsSSF postcondition:

- (1) The SSME-FSM stays in the state" Idle Management"
- (2) If the Dialogue ID is active and if there is a gprsSSF using the dialogue, the SSME sends a Return Result "ActivityTestGPRS" to the gsmSCF. The SSME-FSM returns to the state "Idle Management".

If the Dialogue ID is not active, the TC in the gprsSSF will issue a P-Abort, the SSME will in that case never receive the "ActivityTestGPRS" req.ind and thus will not be able to reply.

11.2.2.2 Error handling

Operation related error handling is not applicable, due to class 3 operation.

Generic error handling for the operation related errors is described in Clause 8 and the TCAP services used for reporting operation errors are described in Clause 10.

11.3 ActivityTestSMS procedure

11.3.1 General description

This operation is used to check for the continued existence of a relationship between the gsmSCF and gprsSSF/gsmSSF for SMS. If the relationship is still in existence, then the gprsSSF/gsmSSF will respond. If no reply is received within a given time period, then the gsmSCF which sent this operation will assume that the receiving entity has failed in some way and will take the appropriate action.

11.3.1.1 Parameters

None.

11.3.2 Responding entity (gprsSSF or gsmSSF)

11.3.2.1 Normal procedure

SSF precondition:

(1) A relationship exists between the gsmSCF and the SSF

SSF postcondition:

- (1) The SSME-FSM stays in the state" Idle Management"
- (2) If the Dialogue ID is active and if there is a gsmSSF/gprsSSF using the dialogue, the SSME sends a Return Result "ActivityTestSMSGPRS" to the gsmSCF. The SSME FSM returns to the state "Idle Management".

If the Dialogue ID is not active, the TC in the SSF will issue a P-Abort, the SSME will in that case never receive the "ActivityTestSMSGPRS" req.ind and thus will not be able to reply.

11.3.2.2 Error handling

Operation related error handling is not applicable, due to class 3 operation.

11.4 ApplyCharging procedure

11.4.1 General description

This operation is used for interacting from the gsmSCF with the gsmSSF function: CSE control of call duration. The ApplyChargingReport operation provides the feedback from the gsmSSF to the gsmSCF.

The charging scenarios supported by this operation are those given in 3G TS 22.078 for CSE control of call duration.

As several connection configurations may be established during a call, a possibility exists for the "ApplyCharging" to be invoked at the beginning of each connection configuration, for each party.

11.4.1.1 Parameters

- aChBillingChargingCharacteristics:

This parameter specifies a list of parameters required for CSE control of call duration:

The list may contain:

- timeDurationCharging:

This list contains the following parameters:

- maxCallPeriodDuration:

This parameter specifies the period of time for which a call can progress before an ApplyChargingReport shall be sent to the gsmSCF.

- releaseIfdurationExceeded:

This parameter specifies the action to be taken at the gsmSSF when the duration specified above has been reached. If the parameter is present, then the call is released.

- Tone

If the parameter is present, then a warning tone is played when the warning tone timer expires.

tariffSwitchInterval:

This parameter indicates to the gsmSSF the time duration until the next tariff switch. The measurement of the elapsed tariff switch period commences immediately upon successful execution of this operation.

partyToCharge:

This parameter indicates the party in the call. to which the "ApplyCharging" operation should be applied. If it is not present, then it is applied to the calling party (A party).

-CallReleasedAtTepExpiry

This present indicates that the gsmSSF has released the call and terminated the dialogue. It shall be present when ACR is sent due to Tcp expiry and the gsmSSF has released the call (because ReleaseIfExceeded was present in ACH) and terminated the dialogue. In all other instances, this parameter shall be absent.

11.4.2 Responding entity (gsmSSF)

11.4.2.1 Normal procedure

gsmSSF precondition:

- (1) The gsmSSFFSM is in one of the following states:
 - "Waiting for Instructions"
 - "Waiting for End of User Interaction(WFI)",
 - "Waiting for End of User Interaction(MON)",
 - "Waiting for End of Temporary Connection(WFI)"
 - "Waiting for End of Temporary Connection(MON)",
 - "Monitoring" , or

the assisting/hand off gsmSSF FSM is in state:

"Waiting for Instructions"

gsmSSF postcondition:

(1) No FSM state transition

On receipt of this operation, the gsmSSF sets the charging data using the information elements included in the operation and acts accordingly. In addition, the gsmSSF will start the monitoring of the end of the connection configuration and other charging events, if requested.

The gsmSSF will start monitoring for the Answer event upon receipt of the ApplyCharging operation if Answer has not already been received on an outgoing connection to a Called Party, a Temporary Connection or a connection to a gsmSRF. Upon subsequent detection of the Answer event on the outgoing connection charging is started. If the Answer event has been received from an outgoing connection already when the ApplyCharging operation is received then charging starts immediately.

Upon release of an outgoing connection to the Called Party, the Temporary Connection or the gsmSRF connection any indication of Answer event receipt on the outgoing connection is cleared i.e. set to Answer event not received.

11.4.2.2 Error handling

TaskRefused: In addition to the generic error handling noted below, this error shall be indicated when:

- a previously received call period duration is pending,
- a tariffSwitchInterval is indicated when a previously received tariffSwitchInterval is pending.

Generic error handling for the operation related errors is described in Clause $\frac{810}{10}$ and the TCAP services used for reporting operation errors are described in Clause $\frac{1012}{100}$.

11.5 ApplyChargingGPRS procedure

11.5.1 General description

This operation is used for interacting from the gsmSCF with the gprsSSF function: CSE control of GPRS session or PDP context duration and volume. The ApplyChargingGPRSReport operation provides the feedback from the gprsSSF to the gsmSCF. The charging scenarios supported by this operation are those given in 3G TS 22.078 for CSE control of GPRS session and PDP context duration and volume.

11.5.1.1 Parameters

- chargingCharacteristics:

This parameter specifies a choise between parameters required for CSE control of a GPRS session or aPDP context:

- maxTransferredVolume:

This parameter specifies the maximum volume to be transferred in number of bytes.

- maxElapsedTime:

This parameter specifies the period of time for which a GPRS session or a PDP context can exist before a ApplyChargingReportGPRS shall be sent to the gsmSCF.

- tariffSwitchInterval:

This parameter indicates to the gprsSSF the time duration until the next tariff switch. The measurement of the elapsed tariff switch period commences immediately upon successful execution of this operation.

pDPIDPID:

This parameter if present specifies the identifier of a PDP context within a control relationship.

11.5.2 Responding entity (gprsSSF)

11.5.2.1 Normal procedure

gprsSSF preconditions:

- (1) A control relationship exists between the gprsSSFand the gsmSCF.
- (2) The gprsSSF is in one of the following states:

"Waiting for Instructions"; or

"Monitoring"

SSF postcondition:

(1) No gprsSSF state transition

On receipt of this operation, the gprsSSF sets the charging data using the information elements included in the operation.

The gprsSSF will start monitoring for the "PDP Context Establishment Acknowledge", "PDP context deactivation" "Detach", "Change of Position session" or "Change of Position Context" event upon receipt of the ApplyChargingGPRS operation.

11.5.2.2 Error handling

TaskRefused: In addition to the generic error handling noted below, this error shall be indicated when:

- a previously received GPRS session or PDP context period or volume duration is pending,
- a tariffSwitchInterval is indicated when a previously received tariffSwitchInterval is pending.

Generic error handling for the operation related errors is described in Clause $\frac{810}{10}$ and the TCAP services used for reporting operation errors are described in Clause $\frac{1012}{100}$.

11.6 ApplyChargingReport procedure

11.6.1 General description

This operation is used by the gsmSSF to report charging related information to the gsmSCF as requested by the gsmSCF using the "ApplyCharging" operation. A report is generated as specified in the 3G TS 23.078.

During a connection configuration the "ApplyChargingReport" operation may be invoked on multiple occasions. For each call party and each connection configuration, the "ApplyChargingReport" operation may be used several times. Note that at least one "ApplyChargingReport" operation is to be sent at the end of the connection configuration charging process.

The charging scenarios supported by this operation are 4.1 and 4.2 (refer to to EN 301 140 5, annex B).

11.6.1.1 Parameters

- CallResult:

This parameter provides the gsmSCF with the charging related information previously requested using the ApplyCharging operation. The "CallResult" is a list, and can contain the following parameters:

- timeDurationChargingResult:

This is a list, and can contain the following parameters:

- timeInformation

This is a choice of the following parameters:

timeIfNoTariffSwitch

This parameter will be present if no tariff switch has occurred since the detection of Answer for the connection to the Called Party, Temporary Connection or gsmSRF connection, otherwise it will be absent.

If present, then the elapsed time since detection of Answer is reported.

- timeIfTariffSwitch

This parameter will be present if a tariff switch has occurred since the detection of Answer for the connection to the Called Party, Temporary Connection or gsmSRF connection, otherwise it will be absent

If present, then the parameter may contain the following information:

timeSinceLastTariffSwitch

The elapsed time since detection of the last tariff switch is reported.

tariffSwitchInterval

This parameter is present only if a tariff switch was detected for the connection to the Called Party, the temporary connection or the gsmSRF connection in the reported call period. If present the time interval between either the detection of the Answer event or the previous tariff switch (whichever of these events was last detected) and the last tariff switch is reported.

- partyToCharge:

The "partyToCharge" parameter as received in the related ApplyCharging operation or deduced from the default value, to correlate the result to the request.

- CallActive:

This parameter indicates whether the call is still active or has been released.

- CallReleasedAtTcpExpiry:

This present indicates that the gsmSSF has released the call and terminated the dialogue. It shall be present when ACR is sent due to Tcp expiry and the gsmSSF has released the call (because ReleaseIfExceeded was present in ACH) and terminated the dialogue. In all other instances, this parameter shall be absent.

11.6.2 Invoking entity (gsmSSF)

11.6.2.1 Normal procedure

gsmSSF preconditions:

- (1) A relationship exists between the gsmSSF and the gsmSCF.
- (2) A charging event has been detected that was requested by the gsmSCF via an ApplyCharging operation or a Called Party, Temporary Connection or gsmSRF disconnection event has occurred. No Apply Charging Report shall be sent to the gsmSCF if the Temporary Connection or gsmSRF disconnection event has occurred when the gsmSSF was in Monitoring state and the call was in the Active phase.

gsmSSF postconditions:

- (1) If release of the call has occurred because the allowed call duration has been reached:
 - All outstanding EDPs shall be disarmed,

- ApplyChargingReport shall be sent to gsmSCF followed by any outstanding CallInformationReports, if applicable,
- The gsmSSF shall transit to the 'Idle' state
- (2) If release of the call has occurred but not because the allowed call duration has been reached:
 - If there are any outstanding EDPs or other reports then the gsmSSF shall remain in the same state, else
 - The gsmSSF shall transit to the 'Idle' state

This operation is invoked if a charging event has been detected that was requested by the gsmSCF.

11.6.2.2 Error handling

Generic error handling for the operation related errors are described in clause $\frac{1710}{1}$ and the TC services used for reporting operation errors are described in clause $\frac{1912}{1}$.

11.7 ApplyChargingReportGPRS procedure

11.7.1 General description

This operation is used by the gprsSSF to report charging related information to the gsmSCF as requested by the gsmSCF using the ApplyChargingGPRS operation. A report shall be made either when a PDP context deactivation, Change of Position Session, Change of Position Context, Detach event or Change in QoS is detected by the gprsSSF or when the gprsSSF detects that the transferred volume or elapsed time duration indicated in parameter transferredVolume or elapsedTime (received in ApplyChargingGPRS operation) has been reached. Note that sending of ApplyChargingReportGPRS shall only be made on chargable QoS changes, i.e. normally upon MS initiated QoS changes.

11.7.1.1 Parameters

- ChargingResult:

This parameter provides the SCF with the charging related information previously requested using the ApplyChargingGPRS operation. The "ChargingResult" is a choice, and can contain either of the following parameters:

transferredVolume:

This is a choice of the following parameters:

volumeIfNoTariffSwitch

This parameter will be present if no tariff switch has occurred since the detection of the event that triggered volume count (i.g. PDP context activation) occurred. If present, then the volume transferred since the tariff switch will be reported.

volumeIfTariffSwitch

This parameter will be present if a tariff switch has occurred since the detection of the event that triggered volume count (e.g. PDP context activation) occurred. If present then the parameter may contain the following information:

- volumeSinceLastTariffSwitch

The volume since the last tariffSwitch is reported.

- volumeTariffSwitchInterval

This paramter is present only if a tariff switch was detected between the start of volume count for the current volume count period. If present, the volume between either the detection the event that triggered volume count or the previous tariff switch (whichever is first) and the last tariff switch is reported.

- elapsedTime:

This is a choice of the following parameters:

- timeGPRSIfNoTariffSwitch

This parameter will be present if no tariff switch has occurred since the detection of the event that triggered time count (e.g. attach) occurred. If present then the elapsed time since that event will be present.

- timeGPRSIfTariffSwitch

This parameter will be present if a tariff switch has occurred since the detection of the event that triggered time count (e.g. attach) occurred. If present then the parameter may contain the following information:

- timeGPRSSinceLastTariffSwitch

The time since the last tariffSwitch is reported.

timeGPRSTariffSwitchInterval

This paramter is present only if a tariff switch was detected between the start of time count for the current time count period. If present, the time between either the detection the event that triggered time count or the previous tariff switch (whichever is first) and the last tariff switch is reported.

- qualityOfService

This parameter provides the SCF with the quality of service negotiated with the subscriber. This parameter is only present when the sending of Apply Charging Report GPRS operation was triggered by a change in Quality of Service.

- active:

This parameter indicates whether the session or PDP context is still established

pDPIDPID:

This parameter if present specifies the identifier of a PDP context within a control relationship for which the charging report is valid.

11.7.2 Invoking entity (gprsSSF)

11.7.2.1 Normal procedure

gprsSSF preconditions:

- (1) A relationship exists between the gprsSSF and the gsmSCF.
- (2) A charging event has been detected that was requested by the gsmSCF via an ApplyChargingGPRS operation gprsSSF postconditions:
- (1) If termination of the GPRS session or PDP context has occurred because the allowed duration or volume has been reached:
- All outstanding EDPs shall be disarmed,
 - ApplyChargingReportGPRS shall be sent to gsmSCF,
 - The gprsSSF shall transit to the 'Idle' state if no more PDP contexts are pending.

- (2) If termination of the GPRS session or a PDP context has occurred but not because the allowed duration or volume has been reached:
 - If there are any outstanding EDPs or other reports then the gprsSSF shall remain in the same state, else
 - The gprsSSF shall transit to the 'Idle' state in case there are no more PDP contexts pending.

This operation is invoked if a charging event has been detected that was requested by the gsmSCF.

11.7.2.2 Error handling

Generic error handling for the operation related errors is described in Clause $\frac{810}{10}$ and the TCAP services used for reporting operation errors are described in Clause $\frac{1012}{100}$.

11.8 AssistRequestInstructions procedure

11.8.1 General description

This operation is sent to the gsmSCF by an gsmSSF, which is acting as the assisting gsmSSF in an assist or hand off procedure, or by a gsmSRF. The operation is sent when the assisting gsmSSF or gsmSRF receives an indication from an initiating gsmSSF containing information indicating an assist or hand off procedure.

11.8.1.1 Parameters

- correlationID:
 - This parameter is used by the gsmSCF to associate the "AssistRequestInstructions" from the assisting gsmSSF or by a gsmSRF with the request from the initiating gsmSSF. The value of the "correlationID" may be extracted from the digits received from the initiating gsmSSF or be all of the digits.
- iPSSPCapabilities:

<u>Indicates which gsmSRF resources are attached, available and supported within:</u>

- the VMSC/GMSC where the gsmSSF resides, or
- the IP where the gsmSRF resides.

See ITU T Recommendation Q.1290. This parameter is applicable to this operation only in the physical scenarios corresponding to assist with relay or hand-off. The use of this parameter is network operator dependent.

11.8.2 Invoking entity (gsmSSF/gsmSRF)

11.8.2.1 Normal procedure

gsmSSF precondition:

(1) An assist indication is detected by the assisting or Hand off-gsmSSF

gsmSSF postcondition:

(1) The assisting or Hand off gsmSSF waits for instructions

On receipt of an assist indication from the initiating gsmSSF, the gsmSSF or gsmSRF shall assure that the required resources are available to invoke an "AssistRequestInstructions" operation in the gsmSSF/gsmSRF and indicate to the initiating gsmSSF that the call is accepted (refer to ITU T Recommendation Q.71). The "AssistRequestInstructions" operation is invoked by the gsmSSF or gsmSRF after the call, which initiated the assist indication, is accepted. The assisting gsmSSF FSM transitions to state "Waiting For Instructions".

11.8.2.2 Error handling

Generic error handling for the operation related errors are described in clause $\frac{1710}{2}$ and the TC services which are used for reporting operation errors are described in clause $\frac{1912}{2}$.

11.9 CallInformationReport procedure

11.9.1 General description

This operation is used to send specific call information for a single eall/call party to the gsmSCF as requested by the gsmSCF in previous "CallInformationRequest" operation. The report is sent at the end of a eall/call party connection which is indicated by one of the events specified below. This operation is not backwards compatible with core CAP CS1 in the case where the A-party is released and the B-party is kept (e.g. A-party DP-Disconnect armed in the interrupted mode).

11.9.1.1 Parameters

- requestedInformationList:
 According to the requested information the gsmSSF sends the appropriate types and values to the gsmSCF.
- legID:
 This parameter indicates the party in the call for which the information has been collected. When absent, it indicates the "outgoing" leg, this can be a leg created by Connect/Continue/ContinueWithArgument.

11.9.2 Invoking entity (gsmSSF)

11.9.2.1 Normal procedure

gsmSSF precondition:

- (1) The indicated or default party is released from the call or call setup towards the indicated or default party is not completed.
- (2) Requested call information has been collected.
- (3) "CallInformationReport" is pending due to a previously received "CallInformationRequest" operation.
- (4) A control or a monitor relationship exists between the gsmSCF and the gsmSSF.

gsmSSF postcondition:

(1) The SSF FSM in the gsmSSF shall move to the "Idle" state in the case where no other report requests are pending and no EDPs are armed otherwise the gsmSSF FSM shall remain in the same state.

If the gsmSSF FSM executes a state transition caused by one of the following events:

- release for the indicated or default leg,
- abandon for the indicated or default leg,
- Called party busy or Not Reachable for the indicated or default leg.
- gsmSSF no answer timer expiration for the indicated or default leg,
- route select failure indicated by the network-for the indicated or default leg,
- release of call initiated by the gsmSCF (ReleaseCall),

and "CallInformationRequest" is pending for the indicated or default legs then one "CallInformationReport" operation is sent for each such leg-to the gsmSCF containing all information requested for that leg.

If a "CallInformationReport" has been sent to the gsmSCF then no "CallInformationReport" is pending on that leg, i.e. a further "CallInformationReport" on that leg, for example in the case of follow-on, has to be explicitly requested by the gsmSCF.

If an event causing the "CallInformationReport" is also detected by an armed EDP-R then immediately after "CallInformationReport" the corresponding "EventReportBCSM" has to be sent.

If an event causing the "CallInformationReport" is also detected by an armed EDP-N then immediately before "CallInformationReport" the corresponding "EventReportBCSM" has to be sent.

Error handling

Operation related error handling is not applicable, due to class 4 operation.

11.9.311.9.2.2 Error handling

If requested information is not available, a "CallInformationReport" will be sent, indicating the requested information type, but with "RequestedInformationValue" filled in with an appropriate default value as specified by the network operator.

Operation related error handling is not applicable, due to class 4 operation.

11.10 CallInformationRequest procedure

11.10.1 General description

This operation is used to request the gsmSSF to record specific information about a single eall / call party and report it to the gsmSCF using the "CallInformationReport" operation.

11.10.1.1 Parameters

- requestedInformationTypeList:

This parameter specifies a list of specific items of information which is requested.

The list may contain:

- callAttemptElapsedTime:

This parameter indicates the duration between the end of CAP processing of operations initiating call setup ("Connect", "Continue" or "ContinueWithArgument") and the received answer indication from the indicated or default called party side. For a calling party leg this parameter has to be set to 0.

In case of unsuccessful call setup the network event indicating the unsuccessful call setup stops the measurement of "callAttemptElapsedTime".

callStopTime:

This parameter indicates the time stamp when the connection to the indicated or default party is released.

- callConnectedElapsedTime:

This parameter indicates the duration between the received answer indication from the indicated or defualt called party side and the release of that connection or party. For a calling party it indicates the duration between the sending of IDP and the release of that party.

---calledAddress

This parameter indicates the incoming called party address that was received by the gsmSSF (i.e., before translation by the gsmSCF) and is as available on the UNI or NNI and interpreted as per the numbering plan.

releaseCause:

This parameter indicates the release cause for the call.

See EN 300 356 1. The release cause that applied to the indicated or default party.

Any set of these values can be requested.

- legID:

This parameter indicates the party in the call for which the information shall be collected and at the end of connection of which the report shall be sent. When absent, it shall apply to the "outgoing" leg, this can be a leg created by Connect/Continue/ContinueWithArgument.

11.10.2 Responding entity (gsmSSF)

11.10.2.1 Normal procedure

gsmSSF precondition:

(1) A control relationship exists between gsmSSF and gsmSCF.

gsmSSF postcondition:

- (1) Requested call information is retained by the gsmSSF.
- (2) The gsmSSF is waiting for further instructions.

The gsmSSF may receive the "CallInformationRequest" operation within an existing call associated (CA) dialogue only.

The "CallInformationRequest" operation is accepted by the gsmSSF Finite State Machine (gsmSSF-FSM) only in the state "Waiting for Instructions". The operation does not lead to any transition to another state.

The gsmSSF allocates a record for the indicated or default party and stores the requested information if already available and prepares the recording of information items, that will become available later like for example "callStopTimeValue".

Call information may be requested for any call party (identified by a legID). The indicated leg may be any controlling leg or passive leg.

11.10.2.2 Error handling

In any other than the "Waiting for Instruction" state the "CallInformationRequest" operation will be handled as an error with the error code "UnexpectedComponentSequence".

Generic error handling for the operation related errors are described in clause $\frac{4710}{2}$ and the TC services which are used for reporting operation errors are described in clause $\frac{4912}{2}$.

11.11 Cancel procedure

11.11.1 General description

The gsmSCF uses this class 2 operation to request the gsmSRF/gsmSSF to cancel a correlated previous operation.

The gsmSRF operation to be deleted can be either a "PlayAnnouncement" operation, a "PromptAndCollectUserInformation" operation or a .

The cancellation of an operation is indicated via a respective error indication, "Canceled", to the invoking entity of the cancelled "PlayAnnouncement" or "PromptAndCollectUserInformation" operation. The "Cancel" operation can also be used to cancel all outstanding requests and enable the state machine (gsmSSF) to go to idle. In this case the "Cancel operation does not specify any specific operation to be cancelled.

11.1.1.1 Parameters

- invokeID:

This parameter specifies which operation invokation is to be cancelled, i.e. PromptAndCollectUserInformation or PlayAnnouncement.

- allRequests:

This parameter indicates that all active requests for EDP reports,"ApplyChargingReport" and "CallInformationReport" shall be cancelled.

NOTE: This cancellation is different from the invokeID based cancel mechanism described above.

11.11.2 Responding entity (gsmSRF)

In case of Cancel(invokeID) the gsmSRF is the responding entity.

11.11.2.1 Normal procedure

gsmSRF precondition:

(1) A PlayAnnouncement or PromptAndCollectUserInformation operation has been received and the gsmSRF is in the "User Interaction" state.

gsmSRF postcondition:

(1) The execution of the PlayAnnouncement or PromptAndCollectUserInformation operation has been aborted and the gsmSRF remains in the "User Interaction" state.

11.11.2.2 Error handling

Generic error handling for the operation related errors are described in clause $\frac{1710}{2}$ and the TC services which are used for reporting operation errors are described in clause $\frac{1912}{2}$.

11.11.3 Responding entity (gsmSSF)

In case of Cancel(allRequests) the gsmSSF is the responding entity.

11.11.3.1 Normal procedure

gsmSSF precondition:

(1) The gsmSSF-FSM is in the state "Waiting for Instructions" or "Monitoring".

gsmSSF postcondition:

- (1) All active requests for reports and notifications have been cancelled.
- (2) In case the gsmSSF-FSM was in state "Monitoring" it shall return to idle, or In case the gsmSSF-FSM was in state "Waiting for Instructions" it will remain in that state. A subsequent call-processing operation will move the gsmSSF-FSM state to "Idle". The call, if in active state, is further treated by gsmSSF autonomously as a normal (non-IN-) call.

11.11.3.2 Error handling

Sending of return error on cancel is not applicable in the cancel "all Requests" case. Generic error handling for the operation related errors are described in clause $\frac{1710}{2}$ and the TC services which are used for reporting operation errors are described in clause $\frac{1912}{2}$.

11.12 CancelGPRS procedure

11.12.1 General description

The gsmSCF uses this class 2 operation to request the gprsSSF to cancel all outstanding requests for a session or a specific PDP context and enable the state machine in the gprsSSF to go to "Idle" if there are no futher PDP contexts pending. The CancelGPRS operation does not specify any specific operation to be cancelled.

11.12.1.1 Parameters

- allRequests:

This parameter indicates that all active requests for EventGPRSReport and ApplyGPRSChargingReport shall be cancelled.

- pDPIDPID:

This parameter if present specifies for which PDP context the active requests for EventGPRSReport and ApplyGPRSChargingReport is to be cancelled.

11.12.2 Responding entity (gprsSSF)

11.12.2.1 Normal procedure

gprsSSF precondition:

1) The gprsSSF is in the states "Waiting for Instructions" or "Monitoring".

gprsSSF postcondition:

- 1) All active requests for ApplyChargingReportGPRS <u>and outstanding EDPs</u> have been cancelled. In <u>the case a pDPIDPDPID</u> was included only the ApplyChargingReportsGPRS and outstanding EDPs for the corresponding PDP context are cancelled.
- In case the gprsSSF was in state "Monitoring" it shall return to idle if there are no other PDP contexts pending; or

In case the gprsSSF was in state "Waiting for Instructions" it will remain in that state. A subsequent GPRS session or PDP context processing operation will move the gprsSSF to state "Idle" if there are no other PDP contexts pending.

The session or PDP context, if in active state, is further treated by gprsSSF autonomously as a normal (non-CSE controlled) session or PDP context.

All resources allocated to the dialogue are released in case there are no more PDP contexts pending.

11.12.2.2 Error handling

Sending of return error on cancel is not applicable in the cancel "allRequests" case. Otherwise <u>gG</u>eneric error handling for the operation related errors is described in Clause <u>810</u> and the TCAP services which are used for reporting operation errors are described in Clause <u>10</u>12.

11.13 Connect procedure

11.13.1 General description

This operation is used to request the gsmSSF to perform the call processing actions to route a call to a specific destination. To do so, the gsmSSF may use destination information from the calling party (e.g. dialled digits) and existing call set up information (e.g. route index to a list of trunk groups) depending on the information provided by the gsmSCF.

In general all parameters which are provided in a Connect operation to the gsmSSF shall replace the corresponding signalling parameter in the CCF in O-BCSM, in accordance with [Error! Bookmark not defined.] and shall be used for subsequent call processing. The CCF of the T-BCSM shall send corresponding signalling parameters to new call leg without using them in subsequent call processing. Parameters which are not provided by the Connect operation shall retain their value (if already assigned) in the CCF for subsequent call processing.

Refer to subclause 12.5.

11.13.1.1 Parameters

- destinationRoutingAddress:

and"scfID" are not specified separately.

This parameter contains the called party numbers (see EN 300 356-1 [Error! Bookmark not defined.]) towards which the call is to be routed. The encoding of the parameter is defined in ITU T Recommendation Q.763 [Error! Bookmark not defined.]. The "destination Routing Address" may include the "correlation ID" and "scfID" if used in the context of a hand off pocedure, but only if "correlation ID"

- alertingPattern:

This parameter indicates the type of alerting to be applied. It is defined in 3G TS 29.002.

See ITU T Recommendation Q.1290 [Error! Bookmark not defined.] It only applies if the network signalling support this parameter or if gsmSSF is the terminating local exchange for the subscriber.

- serviceInteractionIndicatorsTwo:

This parameter contains indicators which are exchanged between the gsmSSF and the gsmSCF to resolve interactions between IN based services and network based services.

- callingPartysCategory:

This parameter indicates the type of calling party (e.g., operator, pay phone, ordinary subscriber).

originalCalledPartyID:

_See EN 300 356 1 [Error! Bookmark not defined.] Original Called Number signalling information. The use of this parameter in the context of the "Connect" operation is to be specified by the network operator. For CAMEL tThis parameter carries the dialled digits if the call is forwarded by the gsmSCF.

- redirectingPartyID:

This parameter, if present, indicates the last directory number the call was redirected from.

- redirectionInformation:

This parameter contains forwarding related information, such as redirecting counter.

See ITU T Recommendation Q.763 [Error! Bookmark not defined.] Redirection Information signalling information.

- genericNumbers:

This parameter allows the gsmSCF to set the Generic Number parameter used in the network. It is used for transfer of Additional Calling Party Number.

This parameter allows the gsmSCF to modify the Generic Number information received from the gsmSSF, if any. Also, it allows the gsmSCF to precise a Generic Number information to the gsmSSF if the gsmSSF has not preciously done so.

- suppressionOfAnnouncement:

This parameter indicates that announcements and tones which are played in the exchange at non-successful call set-up attempts shall be suppressed.

- oCSIApplicable:

This parameter indicates to the GMSC/gsmSSF that the Originating CAMEL Subscription Information, if present, shall be applied on the outgoing call leg created with the Connect operation. For the use of this parameter see 3G TS 23.078 [16].

-cliPresentationIndicator

This parameter indicates the Presentation Indicator to be used in the Calling Party number.

- naCarrierInformation:

This parameter contains carrier identification code and carrier selection type to be used by gsmSSF for routing a call to a carrier.

naOliInfo:

This parameter contains originating line information which identifies the charged party number type to the carrier.

- naChargeNumber:

This parameter identifies the chargeable number for the usage of a carrier.

cug-Info

This parameter contains the CUG information, altered by the gsmSCF, for the call.

cug-Index

This parameter contains the CUG index passed between the user and the network. This is only significant within the context of a users subscription.

11.13.2 Responding entity (gsmSSF)

11.13.2.1 Normal procedure

gsmSSF precondition:

(1) A control relationship exists between the gsmSSF and the gsmSCF

- (2) BCSM: Basic call processing has been suspended at a DP.
- (3) The gsmSSF-FSM is in state "Waiting for Instructions".

gsmSSF postcondition:

- (1) The gsmSSF performs the call processing actions to route the call to the specified destination.
- (2) In the O-BCSM, call processing resumes at PIC Analyze_Information.

On receipt of this operation in the <u>gsmSSF-FSM</u> state"Waiting for Instructions", the gsmSSF performs the following actions:

- The gsmSSF cancels T_{SSF}
- If the "calling Party Number" is supplied, this value may be used for all subsequent gsmSSF processing.
- If no EDPs have been armed and neither a CallInformationReport nor an ApplyChargingReport has been requested, the <u>gsmSSFFSM</u> goes to state"Idle". Otherwise, the <u>gsmSSFFSM</u> goes to state"Monitoring".

No implicit activation or deactivation of DPs occurs.

Statistic counter(s) are not affected.

Connect completes when the CAP processing of the operation is complete and before the SSP starts the processing necessary to select a circuit.

11.13.2.2 Error handling

Generic error handling for the operation related errors are described in clause $\frac{1710}{2}$ and the TC services which are used for reporting operation errors are described in clause $\frac{1912}{2}$.

11.14 ConnectGPRS procedure

11.14.1 General description

This operation is used to request the gprsSSF to modify the APN used when establishing a PDP context.

11.14.1.1Parameters

- AccessPointName:

This parameter contains the Access Point Name (see 3G TS 29.060) towards which the PDP context shall be established. The encoding of this parameter is defined in 3G TS 24.008.

PDPIdPDPID:

This parameter identifies the PDP context for which the modified Access Point Name shall be used.

11.14.2 Responding entity (gprsSSF)

11.14.2.1 Normal procedure

gprsSSF preconditions:

- 1) A control relationship exists between the gprsSSF and the gsmSCF.
- 2) The GPRS PDP context FSM idenntified by the PDPIdPDPID is supsended at DP PDP_Context_Establishment.
- 3) The gprsSSF is in state "Waiting for Instructions".

gprsSSF postcondition:

- 1) The gprsSSF performs the actions to establish the PDP context identified by PDPIdPDPID using the given Access Point Name.
 - the gprsSSF cancels T_{SSF};
 - if no EDPs are armed, the gprsSSF transits to state "Idle". Otherwise the gprsSSF transits to state "Monitoring".

No implicit activation or deactivation of DPs occurs.

11.14.2.2 Error handling

Generic error handling for the operation related errors is described in Clause $\frac{810}{2}$ and the TCAP services which are used for reporting operation errors are described in Clause $\frac{1012}{2}$.

11.15 ConnectSMS procedure

11.15.1 General description

This operation is used to request the gsmSSF/gprsSSF to perform the Short Message processing actions to route a SM to a specific destination or to influence other SM set-up information, e.g. the Calling Party Number.

11.15.1.1 Parameters

- callingPartysNumber:

This parameter allows the gsmSCF to set the Calling Party Number parameter used in the network. It is used for showing the sending party's id to the receiving party.

destinationSubscriberNumber:

This parameter contains the receiving party number towards which the SM is to be routed by the SMSC.

- smscAddress:

This parameter contains the Short Message Service Centre address towards which the SM is to be routed. The SMSC forwards the SM to the indicated destinationSubscriberNumber.

11.15.2 Responding entity (gsmSSF or gprsSSF)

11.15.2.1 Normal procedure

gsmSSF or gprsSSF preconditions:

- 1) Mobile originating SM submission attempt has been initiated.
- 2) SM processing has been suspended at the DP SMS_Collected_Info.
- 3) The gsmSSF/gprsSSF waits for instructions.

gsmSSF/gprsSSF postcondition:

1) The gsmSSF/gprsSSF performs the SM processing actions to route the SM to the specified destination.

On receipt of this operation in the gsmSSF/gprsSSF state "Waiting for Instructions", the gsmSSF/gprsSSF performs the following actions:

- the gsmSSF/gprsSSF cancels T_{SSF};
- if the "callingPartysNumber", destinationSubscriberNumber or smscAddress are is-supplied, thisthese values may be used for all subsequent gsmSSF/gprsSSF processing;
- if no EDPs have been armed the gsmSSF/gprsSSF goes to state "Idle". Otherwise, the gsmSSF/gprsSSF goes to state "Monitoring".

No implicit activation or deactivation of DPs occurs.

Statistic counter(s) are not affected.

11.15.2.2 Error handling

Generic error handling for the operation related errors is described in Clause $\frac{\$10}{10}$ and the TCAP services which are used for reporting operation errors are described in Clause $\frac{\$10}{10}$.

11.16 ConnectToResource procedure

11.16.1 General description

This operation is used to connect a call from the gsmSSF to a specialized resource. After successful connection to the gsmSRF, the interaction with the caller can take place. The gsmSSF relays all operations for the gsmSRF and all responses from the gsmSRF.

11.16.1.1 Parameters

resourceAddress:

This parameter identifies the physical location of the gsmSRF.

iPRoutingAddress:

This parameter indicates the routeing address to set up a connection towards the gsmSRF.

- none:

This parameter indicates that the call party is to be connected to a predefined gsmSRF-in the initial CS. It is only valid when used in a single call segment CSA.

- serviceInteractionIndicatorsTwo:

This parameter contains an indicator sent from the gsmSCF to the gsmSSF, for control of the through connection to the Calling Party from the gsmSRF. Note that the Assisting gsmSSF shall always assume that Bothway Throughconnection is required, and hence will ignore this parameter if received.

This parameter contains indicators which are exchanged between SSP and SCP to resolve interactions between IN based services and network based services, respectively between different IN based services.

11.16.2 Responding entity (gsmSSF)

11.16.2.1 Normal procedure

gsmSSF precondition:

- (1) A control relationship has been established.
- (2) The gsmSSF-FSM is in the state "Waiting for Instructions" or in the state "Monitoring". When the SSF-FSM is in state Monitoring, then the call shall be in the Active Phase.

gsmSSF postcondition:

- (1) The call is switched to the gsmSRF.
- (2) A control relationship to the gsmSRF is established.
- (3) If in state "Waiting for Instructions" the FSM for the CSgsmSSF moves to the state "Waiting for End of User Interaction (WFI)". If necessary, TSSF is set.
- (4) If in state "Monitoring" the \overline{FSM} for the $\overline{CSgsmSSF}$ moves to the state "Waiting for End of User Interaction (MON)". If necessary, a guard timer T_{SSF} is set.
- NOTE 1: Whether the T_{SSF} is used or not in this case is network operator dependent. But it must be synchronized with T_{SCF esmSSF} in the SCSM.
- NOTE-2: The successful connection to the gsmSRF causes a state transition in the gsmSRF FSM from"Idle" to "Connected".

11.16.2.2 Error handling

Generic error handling for the operation related errors are described in clause $\frac{1710}{2}$ and the TC services which are used for reporting operation errors are described in clause $\frac{1912}{2}$.

11.17 Continue procedure

11.17.1 1General description

This operation is used to request the gsmSSF to proceed with call processing at the DP at which it previously suspended call processing to await gsmSCF instructions. The gsmSSF continues call processing without substituting new data from the gsmSCF.

11.17.1.1 Parameters

none

11.17.2 Responding entity (gsmSSF)

11.17.2.1 Normal procedure

gsmSSF precondition:

- (1) A control relationship exists between the gsmSSF and the gsmSCF
- (2) BCSM: Basic call processing has been suspended at any DP.
- (3) gsmSSF-FSM is in the state either
 - "Waiting for Instructions" or
 - "Waiting for End of User Interaction (WFI)" or "Waiting for End of Temporary Connection (WFI)" while being suspended at the answer DP.

NOTE: The only applicable gsmSCF-gsmSRF user interaction operation is PlayAnnouncement.

gsmSSF postcondition:

- (1) BCSM: Basic call processing continues, if all required resumptions have been received, otherwise the only action is to decrement the resumption counter(s). (For details refer to 3G TS 23.078.)
- (2) The gsmSSF remains in the same state if all resumptions have not been received; or

The gsmSSF transits to the state "Monitoring", because at least one EDP was armed, or a "CallInformationReport" or "ApplyChargingReport" was requested and no user interaction is ongoing; or

The gsmSSF transits to the state "Idle", because no EDPs were armed and neither the "CallInformationReport" nor the "ApplyChargingReport" was requested.

- (3) If in state "Waiting for End of User Interaction (WFI)" the gsmSSFFSM for the CS moves to the state "Waiting for End of User Interaction (MON)". If necessary, a guard timer T_{SSF} is set.
- (4) If in state "Waiting for End of Temporary Connection (WFI)", the gsmSSFFSM for the CS moves to the state "Waiting for End of Temporary Connection (MON)" and T_{SSF} is set.

11.17.2.2 Error handling

Operation related error handling is not applicable, due to class 4 operation.

11.18 ContinueGPRS procedure

11.18.1 General description

This operation is used to request the gprsSSF to proceed with session or PDP context processin at the DP at which it previously suspended processing to await gsmSCF instructions. The gprsSSF continues processing without substituting new data from the gsmSCF.

11.18.1.1 Parameters

pDPIDPID:

This parameter if present identifies the PDP context within the control relationship for which the processing shall continue

11.18.2 Responding entity (gprsSSF)

11.18.2.1 Normal procedure

gprsSSF precondition:

- 1) GPRS session or PDP context processing has been suspended at any DP.
- 2) gprsSSF is in state "Waiting for Instructions".

gsmSSF postcondition:

- 1) GPRS session or PDP context processing continues.
- 2) gprsSSF is in one of the following states:
 - State "Monitoring" because at least one EDP was armed or an ApplyChargingReportGPRS was requested; or
 - State "Idle" because no EDPs were armed and no ApplyChargingReportGPRS was requested.

The gprsSSF is in state "Waiting for instructions". The gprsSSF transits to state "Idle" in case no EDPs are armed and no outstanding report requests are present. The gprsSSF transits to state "Monitoring" if at least one EDP is armed, or if there is at least one outstanding ApplyChargingReportGPRS request. GPRS session or PDP context processing is resumed.

11.18.2.2 Error handling

Operation related error handling is not applicable, due to class 4 operation.

11.19 ContinueSMS procedure

11.19.1 General description

This operation is used to request the gprsSSF or gsmSSF for SMS to proceed with processing at the DP at which it previously suspended processing to await gsmSCF instructions. The gprsSSF or gsmSSF continues processing without substituting new data from the gsmSCF.

11.19.1.1 Parameters

none

11.19.2 Responding entity (gprsSSF or gsmSSF)

11.19.2.1 Normal procedure

SSF precondition:

- 1) processing has been suspended at any DP.
- 2) SSF is in state "Waiting for Instructions".

SSF postcondition:

- 1) processing continues.
- 2) SSF is in one of the following states:
 - State "Monitoring" because at least one EDP was armed; or
 - State "Idle" because no EDPs were armed.

11.19.2.2 Error handling

Operation related error handling is not applicable, due to class 4 operation.

11.20 ContinueWithArgument Procedure

11.20.1 General description

This operation is used to request the SSF to proceed with call processing at the DP at which it previously suspended call processing to await SCF instructions. It is also used to provide additional service related information to a User (Called Party or Calling Party) whilst the call processing proceeds.

In general all parameters which are provided in a ContinueWithArgument operation to the gsmSSF shall replace the corresponding signalling parameter in the CCF, in accordance with [Error! Bookmark not defined.] and shall be used for subsequent call processing. Parameters which are not provided by the ContinueWithArgument operation shall retain their value (if already assigned) in the CCF for subsequent call processing.

11.20.1.1 Parameters

- alertingPattern:

This parameter indicates the type of alerting to be applied. It is defined in 3G TS 29.002. See ITU T Recommendation Q.1290 [Error! Bookmark not defined.]. It only applies if the network signalling support this parameter or if the gsmSSF is the terminating local exchange for the subscriber.

- serviceInteractionIndicatorsTwo:

This parameter contains indicators which are exchanged between the gsmSSF and the gsmSCF to resolve interactions between IN based services and network based services.

callingPartysCategory:

This parameter indicates the type of calling party (e.g., operator, pay phone, ordinary subscriber).

originalCalledPartvID:

See EN 300 356 1 [Error! Bookmark not defined.] Original Called Number signalling information. The use of this parameter in the context of the "Connect" operation is to be specified by the network operator. For CAMEL tThis parameter carries the dialled digits if the call is forwarded by the gsmSCF.

redirectingPartyID:

This parameter, if present, indicates the last directory number the call was redirected from.

redirectionInformation:

See ITU-T Recommendation Q.763 [Error! Bookmark not defined.] Redirection Information signalling information.

genericNumbers:

This parameter allows the gsmSCF to set the Generic Number parameter used in the network. It is used for transfer of Additional Calling Party Number.

This parameter allows the gsmSCF to modify the GenericNumber information received from the gsmSSF, if any. Also, it allows the gsmSCF to precise a Generic Number information to the gsmSSF if the gsmSSF has not preciously done so.

suppressionOfAnnouncement:

This parameter indicates that announcements and tones which are played in the exchange at non-successful call set-up attempts shall be suppressed.

naCarrierInformation:

This parameter contains carrier identification code and carrier selection type to be used by gsmSSF for routing a call to a carrier.

naOliInfo:

This parameter contains originating line information which identifies the charged party number type to the carrier.

naChargeNumber:

This parameter identifies the chargeable number for the usage of a carrier.

cug-Interlock

This parameter uniquely identifies a CUG within a network.

cug-OutgoingAccess

This parameter indicates if the calling user has subscribed to the outgoing access inter-CUG accessibility subscription option.

11.20.2 Responding entity (gsmSSF)

11.20.2.1 Normal procedure

gsmSSF precondition:

- (1) A control relationship exists between the gsmSSF and the gsmSCF
- (2) BCSM: Basic call processing has been suspended at DP Collected_Info, DP Analysed_Info or DP Terminating_Attempt_Authorised.
- (3) gsmSSF-FSM is in the state "Waiting for Instructions"

gsmSSF postcondition:

(1) BCSM: Basic call processing continues with modified information.

(2) The <u>gsmSSF-FSM</u> moves to the state "Monitoring" if there exist armed EDPs or outstanding reports, otherwise the <u>gsmSSF-FSM</u> transits to "Idle".

11.20.2.2 Error handling

Generic error handling for the operation related errors are described in clause $\frac{1710}{2}$ and the TC services which are used for reporting operation errors are described in clause $\frac{1912}{2}$.

11.21 DisconnectForwardConnection procedure

11.21.1 General Description

This operation is used in the following two cases:

1) To clear a connection to a gsmSRF

This operation is used to explicitly disconnect a connection to a resource (gsmSRF) established previously with a "ConnectToResource" or an "EstablishTemporaryConnection" operation. It is used for a forward disconnection from the gsmSSF. An alternative solution is the backward disconnect from the gsmSRF, controlled by the "DisconnectFromIPForbidden" parameter in the "PlayAnnouncement" and "PromptAndCollectUserInformation" operations.

2) To clear a connection to an assisting gsmSSF

This operation is sent to the non-assisting gsmSSF of a pair of SSFs involved in an assist procedure. It is used to disconnect the temporary connection between the initiating gsmSSF and the assisting gsmSSF, and the assisting gsmSSF, and its associated gsmSRF.

11.21.1.1 Parameters

none

11.21.2 Responding entity (gsmSSF)

11.21.2.1 Normal procedure

gsmSSF precondition:

- (1) (void)
- (12) If basic call processing has been suspended at a DP, then the <u>gsmSSF-FSM</u> in the initiating gsmSSF is in the state"Waiting for End of User Interaction (WFI)" or "Waiting for End of Temporary Connection (WFI)".
- (23) If basic call processing has not been suspended at a DP, then the <u>gsmSSF-FSM</u> in the initiating gsmSSF is in the state"Waiting for End of User Interaction (MON)" or in the state"Waiting for End of Temporary Connection (MON)".

gsmSSF postcondition:

- (1) The connection to the gsmSRF or assisting gsmSSF is released.
- (2) The <u>gsmSSF-FSM</u> is in state"Waiting for Instructions" if basic call processing has been suspended at a DP, otherwise in state"Monitoring".

The receipt of "DisconnectForwardConnection" results in disconnecting the assisting gsmSSF or the PE containing the gsmSRF from the concerned call. It does not release the connection from the gsmSSF back to the end user.

This operation is accepted in the <u>gsmSSF-FSM</u> states"Waiting for End of Temporary Connection (WFI)" or "Waiting for End of Temporary Connection (MON)" or "Waiting for End of User Interaction (WFI)" or "Waiting for End of User Interaction (MON)". On receipt of this operation in these states, the gsmSSF must perform the following actions:

- The initiating gsmSSF releases the connection to the assisting gsmSSF or the relay gsmSRF.

- The gsmSSF resets T_{SSF}.
- The gsmSSF FSM goes to state "Waiting for Instructions" or "Monitoring".

NOTE: The successful disconnection to the gsmSRF causes a state transition in the gsmSRF FSM to "Idle". A current order (e.g. "PlayAnnouncement" or "PromptAndCollectUserInformation") is cancelled and any queued order (e.g. "PlayAnnouncement" or "PromptAndCollectUserInformation") is discarded.

11.21.2.2 Error handling

Generic error handling for the operation related errors are described in clause $\frac{1710}{2}$ and the TC services which are used for reporting operation errors are described in clause $\frac{1912}{2}$.

11.22 EntityReleasedGPRS procedure

11.22.1 General description

This operation is used by the gprsSSF to inform the gsmSCF that a PDP context has terminated abnormally. The operation can only be sent within a control relationship and is not allowed in a monitor relationship.

11.22.1.1 Parameters

- GPRSCause

A number giving an indication to the gprsSCF about the reason for discontinuing the PDP context. This may be used by gsmSCF if FurnishChargingInformationGPRS is to be sent to the gprsSSF.

pDPIDPID:

This parameter identifies the PDP context within the control relationship for which the processing shall be terminated.

11.22.2 Invoking entity (gprsSSF)

11.22.2.1 Normal procedure

gprsSSF preconditions:

1) State "Waiting for Instructions"; or State "Monitoring".

gprsSSF postcondition:

1) No state transition. Possible armed EDPs are ignored for the indicated PDP context. All connections and resources related to the specific PDP is released.

11.22.2.2 Error handling

Operation related error handling is not applicable, due to class 4 operation.

11.23 EstablishTemporaryConnection procedure

11.23.1 General Description

This operation is used to create a connection between an initiating gsmSSF and an assisting gsmSSF as part of a service assist procedure. It can also be used to create a connection between a gsmSSF and a gsmSRF, for the case where the gsmSRF exists in a separately addressable PE.

The assistingSSPIPRoutingAddress shall contain routing digits, a correlationID and an scfID when a temporary connection is to be established between PLMNs and no bilateral agreement exists between the involved network operators to transfer correlationID and SCFiD as separate parameters.

11.23.1.1 Parameters

- assistingSSPIPRoutingAddress:

This parameter indicates the destination address of the gsmSRF for assist procedure. The "assisting SSPIPRouting Address" may contain embedded within it, a "correlation ID" and "scfID", but only if "correlation ID" and "scfID" are not specified separately.

correlationID:

This parameter is used by the gsmSCF to associate the "AssistRequestInstructions" from the assisting gsmSSF (or the gsmSRF) with the Request from the initiating gsmSSF. The "correlationID" is used only if the correlation id is not embedded in the "assisting SSPIP Routing Address". The network operators has to decide about the actual mapping of this parameter on the used signalling system.

scfID:

This parameter indicates the gsmSCF identifier and enables the assisting SSF to identify which gsmSCF the AssistRequestInstructions shall be sent to.

See ITU T Recommendation Q.1290 [Error! Bookmark not defined.]. The "scfID" is used only if the gsmSCF id is not embedded in the "assisting SSPIP Routing Address". The network operators has to decide about the actual mapping of this parameter on the used signalling system.

serviceInteractionIndicatorsTwo:

This parameter contains an indicator sent from the gsmSCF to the gsmSSF for control of the through connection to the Calling Party.

Indicators which are exchanged between SSP and SCP to resolve interactions between IN based services and network based services, respectively between different IN based services.

- <u>naCarrierInformation:</u>

This parameter contains carrier identification code and carrier selection type to be used by gsmSSF for routing a call to a carrier.

- naOliInfo:

This parameter contains originating line information which identifies the charged party number type to the carrier.

naChargeNumber:

This parameter identifies the chargeable number for the usage of a carrier.

11.23.2 Responding entity (gsmSSF)

11.23.2.1 Normal procedure

gsmSSF precondition:

- (1) (2)—The gsmSSF-FSM is in state "Waiting for Instructions" or in state "Monitoring". When the gsmSSF is in state Monitoring, then the call shall be in the Active Phase.
- (2) (3)—The gsmSSF is not an assisting gsmSSF.

gsmSSF postcondition:

- (1) The gsmSSF performs the call processing actions to route the call to the assisting gsmSSF or gsmSRF according to the "assisting SSPIPRouting Address" requested by the gsmSCF.
- (2) The <u>CSgsmSSF</u> waits for end of temporary connection.
- (3) If in state "Waiting for Instructions" the gsmSSFFSM for the CS moves to the state "Waiting for End of Temporary Connection (WFI)". If necessary, T_{SSF} is set.
- (4) If in state "Monitoring" the gsmSSFFSM for the CS moves to the state "Waiting for End of Temporary Connection (MON)". If necessary, a guard timer T_{SSF} is set.

On receipt of this operation in the <u>gsmSSF-FSM</u> state"Waiting for Instructions" or "Monitoring", the SSP has to perform the following actions:

- Reset the T_{SSF} (optional)

NOTE: This optional means that the application timer T_{SSF} is optionally set. Whether it is used or not is network operator dependent. But it must be synchronized with T_{SCF} gsmSSF in the SCSM.

- Route the call to assisting gsmSSF or gsmSRF using assisting SSPIPRouting Address.
- The gsmSSF FSM-goes to state" Waiting for End of Temporary Connection (WFI)" (e7).

On receipt of this operation in the gsmSSF FSM state"Monitoring", the SSP has to perform the following actions:

- Route the call to assisting gsmSSF or gsmSRF using assisting SSPIPRouting Address."

11.23.2.2 Error handling

Until the connection setup has been accepted (refer to ITU-T Recommendation Q.71 [Error! Bookmark not defined.]) by the assisting gsmSSF/gsmSRF, all received failure indications from the network on the ETC establishment shall be reported to the gsmSCF as ETC error ETCFailed (e.g., busy, congestion). Note that the operation timer for ETC shall be longer then the maximum allowed time for the signalling procedures to accept the connection.

Generic error handling for the operation related errors are described in clause $\frac{1710}{2}$ and the TC services which are used for reporting operation errors are described in clause $\frac{1912}{2}$.

11.24 EventReportBCSM procedure

11.24.1 General description

This operation is used to notify the gsmSCF of a call related event previously requested by the gsmSCF in am "RequestReportBCSMEvent" operation. The monitoring of more than one event could be requested with a "RequestReportBCSMEvent" operation, but each of these requested events is reported in a separate "EventReportBCSM" operation.

11.24.1.1 Parameters

eventTypeBCSM:

This parameter specifies the type of event that is reported.

eventSpecificInformationBCSM:

This parameter indicates the call related information specific to the event.

For"RouteSelectFailure" it will contain the "FailureCause", if available.

For O-Busy it will contain the "BusyCause", if available.

If the busy event is triggered by an ISUP release message, the BusyCause is a copy of the ISUP release cause, for example: Subscriber absent, 20 or User busy, 17.

If the Busy event is trigerred by a MAP error, for example: Absent subscriber, received from the HLR, the MAP cause is mapped to the corresponding ISUP release cause.

Note: If no BusyCause is received, the gsmSCF shall assume busy.

<u>For T-Busy it will contain the "BusyCause", if available.</u> If the T-busy event is triggered by call forwarding at the GMSC/VMSC, the eventSpecificInformationBCSM will contain the CallForwarded indication.

If the busy event is triggered by an ISUP release message, the BusyCause is a copy of the ISUP release cause, for example: Subscriber absent, 20 or User busy, 17.

If the Busy event is triggered by a MAP error, for example: Absent subscriber, received from the HLR, the MAP cause is mapped to the corresponding ISUP release cause.

Note: If no BusyCause is received, the gsmSCF shall assume busy.

If the busy event is triggered by call forwarding at the GMSC, the BusyCause reflects the forwarding reason (Subscriber Absent, 20 or User busy, 17). The eventSpecificInformationBCSM will also contain the CallForwarded indication.

For O-NoAnswer it will be empty.

For T-NoAnswer it may contain the CallForwarded indication.

If the no answer event is triggered by an ISUP release message or expiry of the CAMEL timer TNRy, the eventSpecificInformationBCSM will be empty.

If the no answer event is triggered by call forwarding at the GMSC/VMSC, the eventSpecificInformationBCSM will contain the CallForwarded indication.

For O- or T-Answer it will contain the following information:

- The destination address for the call;
- The OR indicator if the call was subject to basic optimal routing as specified in 3G TS 23.079;
- The forwarding indicator if the Call Forwarding Supplementary Service was invoked.

For O- or T-Disconnect it will contain the "releaseCause", if available.

For O or T Busy it will contain the BusyCause" (for T Busy also 'call forwarded'), if available.

For O-NoAnswer it will be empty, for T-NoAnswer it will contain 'call forwarded' if applicable.

For O Answer it will contain the Backward GVNS, if available,

For T Answer it will be empty.

For O or T Disconnect it will contain the "release Cause" and/or "connect Time", if available.

The connect time, if available, indicates the duration between the received answer indication from the called party side and the release of the connection in units of 100 ms.

____legID:

This parameters indicates the party in the call for which the event is reported. gsmSSF will use the option"ReceivingSideID" only. Refer to RequestReportBCSMEvent for the applied leg numbering.

- receivingSideID:

If not included, the following defaults are assumed:

"legID" = 1 for the events O-Abandon and T-Abandon,

"legID" = 2 for the events RouteSelectFailure, O-Busy, O-NoAnswer, O-Answer, T-Busy, T-NoAnswer, and T-Answer.

The "legID" parameter shall always be included for the events O MidCall, O-Disconnect, T MidCall and T-Disconnect.

- miscCallInfo:

This parameter indicates Detection Point (DP) related information.

- messageType:

This parameter indicates whether the message is a request, i.e. resulting from a"RequestReportBCSMEvent" with monitorMode = interrupted, or a notification, i.e. resulting from a"RequestReportBCSMEvent" with "monitorMode" = "notifyAndContinue".

11.24.2 Invoking entity (gsmSSF)

11.24.2.1 Normal procedure

gsmSSF precondition:

- (1) A control or a monitoring relationship exists between the gsmSSF and the gsmSCF.
- (2) The <u>gsmSSF-FSM</u> is in the state"Monitoring", or in a User Interaction monitoring state (WfEoUI(MON)/WfEoTC(MON)); or

The gsmSSF-FSM may be in state"Waiting for Instructions" (if the O/TDisconnect DP or, O/TAnswer DP or

O_Term_Seized DP is armed and encountered); or T_the gsmSSF-FSM is in any state, except Idle (if the O/TAbandon DP or MidCall DP immediate report is armed and encountered).

(3) The BCSM proceeds to an EDP that is armed.

gsmSSF postcondition:

- (1) The <u>gsmSSF-FSM</u> stays in the state "Monitoring" if the message type was notification and there are still EDPs armed or a "CallInformationReport" or "ApplyChargingReport" requested.
- (2) The gsmSSF for CS moves to the state "idle" if the message type was notification and there are no more EDPs armed, no "CallInformationReport" or "ApplyChargingReport" are requested..
- (3) If the message type was request, the <u>gsmSSF-FSM</u> moves to the state"Waiting for Instructions" if the <u>gsmSSF-FSM</u> was in the state"Monitoring". If user interaction is ongoing the <u>gsmSSF-FSM</u> moves to a User Interaction waiting for instructions state (WfEoUI(WFI)/WfEoTC(WFI)). Call processing is interrupted.

11.24.2.2 Error handling

In case the message type is request, on expiration of T_{SSf} before receiving any operation, the gsmSSF aborts the interaction with the gsmSCF and the call is given final treatment, e.g. a final announcement.

Operation related error handling is not applicable, due to class 4 operation.

11.25 EventReportGPRS procedure

11.25.1 General description

This operation is used to notify the gsmSCF of a GPRS session or PDP context event previously requested by the gsmSCF in a RequestGPRSReportGPRSEvent operation. The monitoring of more than one event could be requested with a RequestReportGPRSEvent operation, but each of these requested events is reported in a separate EventReportGPRS operation.

11.25.1.1 Parameters

- gPRSEventType:

This parameter specifies the type of event that is reported.

- gPRSEventSpecificInformation:

This parameter indicates the session or PDP context related information specific to the event.

For Change of Position it will contain the "newRoutingAreaIdentity", if available.

For Detach and Disconnect it will contain the "initiatingEntity".

For PDP context establishment it will contain the "accessPointName".

For PDP context establishment acknowledge it will contain the "chargingID".

miscGPRSInfo:

This parameter indicates DP related information.

messageType:

This parameter indicates whether the message is a request, i.e. resulting from a RequestReportGPRSEvent with "monitorMode" = "interrupted", or a notification, i.e. resulting from a RequestReportGPRSEvent with "monitorMode" = "notifyAndContinue".

pDPIDPID:

This parameter if present identifies the PDP context within the control relationship for which the event is reported.

11.25.2 Invoking entity (gprsSSF)

11.25.2.1 Normal procedure

gprsSSF preconditions:

- (1) The gprsSSF shall be in the state "Monitoring"; or the gprsSSF may be in state "Waiting for Instructions" if the PDP context deactivate or Detach DP is armed and encountered. The gprsSSF shall be in state "Monitoring" or "WaitingForInstructions".
- (2) The GPRS session or PDP context <u>SMFSM</u> proceeds to an EDP that is armed.

gprsSSF postconditions:

- (1) The gprsSSF stays in the state "Monitoring" if the message type was notification and there are still EDPs armed or an ApplyChargingReportGPRS is requested.
- (2) The gprsSSF moves to the state "Idle" if the message type was notification and there are no more EDPs armed, or no more ApplyChargingReportGPRS is requested or no more PDP contexts pending.
- (3) The gprsSSF moves to the state "Waiting for Instructions" if the message type was request. GPRS session or PDP context processing is interrupted.

If a EDP-R is met that causes the release of a GPRS session or PDP context, all EDPs related to the session including all PDP contexts are disarmed and the event is reported via EventReportGPRS.

11.25.2.2 Error handling

In case the message type is request, on expiration of T_{SSF} before receiving any operation, the gprsSSF aborts the interaction with the gsmSCF and instructs the SGSN to handle the session or PDP context according to the default session and PDP context handling parameters of the valid CSI.

Operation related error handling is not applicable, due to class 4 operation.

11.26 EventReportSMS procedure

11.26.1 General description

This operation is used to notify the gsmSCF of a short message related event previously requested by the gsmSCF in an RequestReporSMSEvent operation. The monitoring of more than one event <u>couldcan</u> be requested with a RequestReportSMSEvent operation, but each of these requested events is reported in a separate EventReportSMS operation.

11.26.1.1 Parameters

eventTypeSMS:

This parameter specifies the type of event that is reported.

eventSpecificInformationSMS:

This parameter indicates the SM related information specific to the event.

For OSMSFailure it will contain the "FailureCause", if available.

For OSMSSubmission it will be empty.

miscCallInfo:

This parameter indicates DP related information.

- messageType:

This parameter indicates whether the message is a request, i.e. resulting from a RequestReportSMSEvent with "monitorMode" = "interrupted", or a notification, i.e. resulting from a RequestReportSMSEvent with "monitorMode" = "notifyAndContinue".

11.26.2 Invoking entity (gsmSSF or gprsSSF)

11.26.2.1 Normal procedure

gsmSSF/gprsSSF preconditions:

- (1) The gsmSSF or gprsSSF shall be in the state "Monitoring";
- (2) The FSM proceeds to an EDP that is armed.

gsmSSF/gprsSSF postconditions:

- (1) The gsmSSF or gprsSSF has applied implicit disarming of EDP's.
- (2) (1) The gsmSSF or gprsSSF moves to the state "Idle" if the message type was notification and there are no more EDPs armed which could be met.

11.26.2.2 Error handling

Operation related error handling is not applicable, due to class 4 operation.

11.27 FurnishChargingInformation procedure

11.27.1 General description

This operation is used to send chargeing related information to a logical call record. This logical call record is CAMEL specific. The first FCI of a call leg leads to the generation of a logical call record. The handling of subsequent FCI's for a call leg depends on the presence and value of the *append free format data* parameter in the FCI operation. For details see TS 23.078.

if this parameter is present, then the newly received free format data shall be appended to the free format data in the existing logical call record

if thid parameter is absent, then all data in the existing logical call record shall be replaced by the newly received free format data.

If an FCI operation is received for the called party when the gsmSSF is in state 'Monitoring', or is suspended in one of the following DPs then the charging information shall be included in the logical call record for the leg that has been or is to be established:

- Collected_Info,
- O Answer,
- Terminating_Attempt_Authorised, or
- T_Answer

If an FCI operation is received for the called party when the gsmSSF is suspended in any other DP then the charging information shall be included in the logical call record created for the last failed or disconnected called party.

11.27.1.1 Parameters

 FCIBillingChargingCharacteristics: This parameter contains the following sub-parameters;
FCIBCCCAMELsequence1: This parameter contains the following sub-parameters;
FreeFormatData: This parameter contains free-format billing and/or charging characteristic

____PartyToCharge:

This parameter indicates the party to bill and/or charge.

—___AppendFreeFormatData:

This parameter indicates that the free format data in the FCI operation shall be appended to the data in the logical call record. This parameter indicates whether previous FCI free format data is appended or overwritten. See 3G TS 23.078.

11.27.2 Responding entity (gsmSSF)

11.27.2.1 Normal procedure

Normal procedure

gsmSSF preconditions:

```
(1) gsmSSF State "Waiting for Instructions" or
gsmSSF State "Waiting for End of User Interaction" or
gsmSSF State "Waiting for End of Temporary Connection" or
gsmSSF state "Monitoring"
gsmSSF postcondition:
```

(1) No FSM state transition.

On receipt of this operation the gsmSSF performs actions to create the call record if necessary, and writes the free-format information carried in the operation into the call record. An FCI operation will create a Logical Call Data Record (CDR) if such a record does not already exist for the indicated leg. Refer to sect. 18.49.111.26.1 for the handling in the case of successive FCI's for a call leg.

The Logical CDRs will be associated for a given call into one or more physical CDRs, as specified in 3G TS 22.105.

A logical CDR is output when a disconnection event is propagated to the Leg associated with it, or when a Connect operation to create a connection to a Follow-on Called Party is received. Successive FCIs indicating the calling leg (leg1) may overwrite data from previously received FCI(s) indicating that calling leg during that entire call or call attempt. Successive FCIs indicating the called leg (leg2) may overwrite any previously received data from FCI(s) indicating that called leg until the called leg representing that particular called party number is released from or releases the call. When a new called party is created as a result of a follow-on call, and an FCI indicating the called leg is received, then a new CAMEL Logical CDR is created for that portion of the call. From then on, any subsequent FCIs for the called party may overwrite the data from any previous FCI(s) for the called leg presenting that particular called party number; however, CAMEL Logical CDR(s) that have been output already are not affected.

It should be noted that nNo CAMEL Logical CDR is output at the end of a user interaction.

11.27.2.2 Error handling

Generic error handling for the operation related errors are described in clause <u>4710</u> and the TC services which are used for reporting operation errors are described in clause <u>4912</u>.

11.28 FurnishChargingInformationGPRS procedure

11.28.1 General description

This operation is used to send chargeing related information to a logical GPRS record. This logical GPRS record is CAMEL specific. The first GPRS FCI leads to the generation of a logical GPRS record. Receipt of subsequent FCIs shall overwrite or append the contents of the logical record.

11.28.1.1 Parameters

FCIGPRSBillingChargingCharacteristics:
 This parameter contains the following sub-parameters;

 FCIBCCCAMELsequence1:
 This parameter contains the following sub-parameters;

 FreeFormatData
 This parameter contains free-format billing and/or charging characteristics.

 AppendFreeFormatData
 This parameter indicates that the free format in the FCI operation shall be appended of the data in the logical GPRS context record. This parameter indicates whether previous FCI free format data is appended or overwritten. See 3G TS 23.078.

- PDPIdPDPID

This parameter if present, indicates the PDP context's logical call record to which the free format data belongs to.

11.28.2 Responding entity (gprsSSF)

11.28.2.1 Normal procedure

gprsSSF preconditions:

1) gprsSSF State "Waiting for Instructions" or "Monitoring".

gprsSSF postcondition:

(1) No FSM state transition.

On receipt of this operation the SSF performs actions to create the GPRS charging record if necessary, and writes the free-format information carried in the operation into the GPRS record. Note that aAn FCI operation will create a Logical GPRS Data Record (CDR) if such a record does not already exist. Subsequent FCI operations received, will either overwrite or append the data previously written in the free-format CDR field depending on the presence and value of the IE Append Free Format Data

The Logical CDRs will be associated for a given session or PDP context into one or more physical CDRs, as specified in 3G TS 22.105015.

11.28.2.2 Error handling

Generic error handling for the operation related errors is described in Clause $\frac{\$10}{10}$ and the TCAP services which are used for reporting operation errors are described in Clause $\frac{\$10}{10}$.

11.29 FurnishChargingInformationSMS procedure

11.29.1 General description

This operation is used to send chargeing related information to a logical SM record. This logical SM record is CAMEL specific. The first SMS FCI leads to the generation of a logical SM record. Receipt of subsequent FCIs shall overwrite or append the contents of the logical SM record.

11.29.1.1 Parameters

- FCISMSBillingChargingCharacteristics: This parameter contains the following sub-parameters; - FCIBCCCAMELsequence1:

This parameter contains the following sub-parameters;

FreeFormatData

This parameter contains free-format billing and/or charging characteristics.

-__AppendFreeFormatData

This parameter indicates whether previous FCI free format data is appended or overwritten. See 3G TS 23.078.

<<u>CR editor's note: an empty bullet is deleted></u>

11.29.2 Responding entity (gsmSSF or gprsSSF)

11.29.2.1 Normal procedure

gsmSSF or gprsSSF preconditions:

(1) gsmSSF/gprsSSF State "Waiting for Instructions"

gsmSSF or gprsSSF postcondition:

(1) No FSM state transition.

On receipt of this operation the SSF performs actions to create the SM charging record if necessary, and writes the free-format information carried in the operation into the SM record. An FCI operation will create a Logical SM Data Record (CDR) if such a record does not already exist. Subsequent FCI operations received, by default, will overwrite the data previously written in the free-format CDR field, as specified in 3G TS 23.078. It is also possible to append free format data with consequent FCI operations.

The Logical CDRs will be associated for a given SMS submission into one or more physical CDRs, as specified in 3G TS 22.005 and 22.015.

11.29.2.2 Error handling

Generic error handling for the operation related errors is described in Clause $\frac{810}{10}$ and the TCAP services which are used for reporting operation errors are described in Clause $\frac{1012}{100}$.

11.30 InitialDP procedure

11.30.1 General description

This operation is sent by the gsmSSF after detection of a TDP-R in the BCSM, to request the gsmSCF for instructions to complete the call.

11.30.1.1 Parameters

serviceKey:

This parameter <u>identifies</u><u>indicates</u> <u>forto</u> the gsmSCF <u>unambiguously</u> the requested IN service. It is used to address the <u>correctrequired</u> application/SLP within the gsmSCF (not for SCP addressing).

calledPartyNumber:

This parameter contains the number used to identify the called party in the forward direction, i.e. see EN 300 356-1. This parameter shall be sent only in the Mobile Terminating and Mobile Forwarding cases.

- callingPartyNumber:

This parameter carries the calling party number to identify the calling party or the origin of the call. See EN 300 356-1 Calling Party Number signalling information.

- callingPartysCategory:

<u>Indicates the type of calling party (e.g., operator, pay phone, ordinary subscriber).</u> See EN 300 356-1 Calling Party Category signalling information.

- locationNumber:

This parameter is used to convey the geographical area address for mobility services, see ITU-T Recommendation Q.762 . It is used when "calling Party Number" does not contain any information about the geographical location of the calling party (e.g., origin dependent routeing when the calling party is a mobile subscriber).

- originalCalledPartyID:

This parameter carries the dialled digits if the call has met call forwarding on the route to the gsmSSF. See EN 300 356-1 Original Called Number signalling information.

- highlayerCompatibility:

This parameter indicates the type of the high layer compatibility, which will be used to determine the ISDN - teleservice of a connected ISDN terminal. For encoding DSS1 (EN 300 403-1 [Error! Bookmark not defined.]) is used. The highlayerCompatibility can also be transported by ISUP (e.g. within the ATP (see ITU-T Recommendation Q.763 [Error! Bookmark not defined.]) parameter).

- additionalCallingPartyNumber:

The calling party number provided by the access signalling system of the calling user, e.g. provided by a PBX.

- bearerCapability:

This parameter indicates the type of the bearer capability connection or the transmission medium requirements to the user. It is a network option to select which of the two parameters to be used:

bearerCap:

This parameter contains the value of the DSS1 Bearer Capability parameter (EN 300 403-1 [Error! Bookmark not defined.]) in case the gsmSSF is at local exchange level or the value of the ISUP User Service Information parameter (ITU T Recommendation Q.763 [Error! Bookmark not defined.]) in case the gsmSSF is at transit exchange level.

The parameter"bearerCapability" shall only be included in the "InitialDP" operation in case the DSS1 Bearer Capability parameter or the ISUP User Service Information parameter is available at the SSP.

If two values for bearer capability are available at the gsmSSF or if User Service Information and User Service Information Prime are available at the gsmSSF the bearer Cap shall contain the value of the preferred bearer capability respectively the value of the User Service Information Prime parameter.

eventTypeBCSM:

This parameter indicates the armed BCSM DP event, resulting in the "InitialDP" operation.

- redirectingPartyID:

This parameter indicates the last directory number the call was redirected from.

- redirectionInformation:

It contains forwarding related information, such as redirecting counter.

See ITU-T Recommendation Q.763 [Error! Bookmark not defined.] Redirection Information signalling information.

- iPSSPCapabilities:

<u>Indicates which gsmSRF resources supported within the VMSC/GMSC the gsmSSF resides in are attached and available.</u>

- serviceInteractionIndicatorsTwo:

This parameter contains indicators which are exchanged between the gsmSSF and the gsmSCF to resolve interactions between IN based services and network based services.

- iMSI:

IMSI of the mobile subscriber for which the service is invoked. For encoding see 3G TS 29.002 [Error! Bookmark not defined.].

- subscriberState:

The state of the mobile subscriber for which the service is invoked. The possible states are busy, idle and not reachable. For encoding see 3G TS 29.002 [Error! Bookmark not defined.].

- locationInformation:

This parameter indicates the whereabouts of the MS, and the age of the information defining the whereabouts. For encoding see 3G TS 29.002 [Error! Bookmark not defined.].

- ext-BasicServiceCode:

Indicates the Basic Service Code. For encoding see 3G TS 29.002 [Error! Bookmark not defined.].

- callReferenceNumber:

This parameter gives the call reference number assigned to the call by the CCF. For encoding see 3G TS 29.002 [Error! Bookmark not defined.].

- mscAddress:

This parameter gives the mscId assigned to the MSC. For encoding see 3G TS 29.002 [Error! Bookmark not defined.].

- gmscAddress:

This parameter gives the gmscId assigned to the GMSC. For encoding see 3G TS 29.002 [Error! Bookmark not defined.].

This parameter contains the number used to identify the called party in the forward direction. It may also include service selection information, including * and # characters.

time&Timezone:

This parameter contains the time that the gsmSSF was triggered, and the time zone that the invoking gsmSSF resides in.

gsm-ForwardingPending:

This parameter indicates that a forwarded-to-number was received and the call will be forwarded due to GSM supplementary service call forwarding in the GMSC.

naCarrierInformation:

This parameter contains the carrier identification code and carrier selection type associated with the calling subscriber of a mobile originating call, the called subscriber of a mobile terminating call or the forwarding subscriber of a mobile fowarded call.

cug-Index

This parameter is used to select a CUG for an outgoing call at the user, or to indicate an incoming CUG call to the user.

- cug-Interlock

This parameter uniquely identifies a CUG within a network.

- cug-OutgoingAccess

This parameter indicates if the calling user has subscribed to the outgoing access inter-CUG accessibility subscription option.

11.30.2 Invoking entity (gsmSSF)

11.30.2.1 Normal procedure

gsmSSF precondition:

(1) An event fulfilling the criteria for the DP being executed has been detected.

gsmSSF postcondition:

(1) A control relationship has been established if the DP was armed as a TDP-R. The <u>gsmSSF-FSM</u> moves to the State"Waiting for Instructions".

Following a trigger detection (due to the DP criteria assigned being met) related to an armed TDP in the BCSM caused by a call origination attempt, the gsmSSF checks if SS7 overload is not in effect for the call.

29078044r1.doc

If these conditions are met, then the "InitialDP" operation is invoked by the gsmSSF. The address of the gsmSCF is fetched from the valid CSI. The gsmSSF provides all available parameters.

Otherwise, the gsmSSF instructs the GMSC/MSC to handle the call according to the Default Call Handling parameter of the valid CSI. Otherwise the gsmSSF proceeds with call handling without CAMEL Service.

The gsmSSF application timer T_{SSF} is set when the gsmSSF sends"InitialDP" for requesting instructions from the gsmSCF. It is used to prevent excessive call suspension time.

11.30.2.2 Error handling

If the destination gsmSCF is not accessible then the call proceeds according to the 'default call handling' parameter in the CSI.-

On expiration of T_{SSF} before receiving any operation, the gsmSSF aborts the interaction with the gsmSCF and the call continues according to the 'default call handling' parameter in the CSI.

If the calling party abandons after the sending of "InitialDP", then the gsmSSF aborts the control relationship by means of an abort to TC. Note that TC will wait until the first response message from the gsmSCF has been received before it sends an abort to the gsmSCF (see also clause 17).

Generic error handling for the operation related errors are described in clause $\frac{1710}{2}$ and the TC services which are used for reporting operation errors are described in clause $\frac{1912}{2}$.

11.31 InitialDPGPRS procedure

11.31.1 General description

This operation is sent by the gprsSSF after detection of a TDP-R in the GPRS session or PDP context state machine, to request the gsmSCF for instructions to complete the session or PDP context.

11.31.1.1 Parameters

- serviceKey:

This parameter <u>identifies indicates</u> <u>forto</u> the gsmSCF <u>unambiguously</u> the requested IN service. It is used to address the <u>correct required</u> application/SLP within the gsmSCF (not for SCP addressing).

- gPRSEventType:

This parameter indicates the armed GPRS Attach/Detach SM or PDP Context SM DP event, resulting in the InitialDPGPRS operation.

- mSISDN:

MSISDN of the mobile subscriber for which the CAMEL service is invoked. For encoding see 3G TS 29.002 [15].

- iMSI:

IMSI of the mobile subscriber for which the CAMEL service is invoked. For encoding see 3G TS 29.002 [15].

- timeAndTimezone:

This parameter contains the time that the gprsSSF was triggered, and the time zone that the invoking gprsSSF resides in.

gPRSMSClass:

This parameter contains the MS Station capabilites of the mobile subscriber for which the CAMEL service is invoked.

- mSNetworkCapabilities

This parameter contains the Network Capabilities for the session.

- mSRadioAccessCapabilities

This parameter contains the Radio Access Capabilities of the MS.

- pDPType:

This parameter identifies the PDP type and the actual PDP address.

- pDPTypeOrganization:

This parameter contains the type of PDP address, e.g. ETSI or an IETF type of address. For encoding see GSM 3G TS 29.060 [x].

- pDPTypeNumber:

This parameter is the address that the PDP context of the MS for which the CAMEL service is invoked for, that identifies the MS from the externa packet data network. For encoding see 3G TS 29.060 [x].

- qualityOfService:

This parameter contains the negotiated quality of service for the PDP current PDP context. For encoding see 3G TS 24.008.

accessPointName:

This parameter contains the requested address that the MS for which the CAMEL service is invoked for wants to connect to. For encoding see 3G TS 29.060 [X].

- routeingAreaIdentity:

This parameter contains the location information of the MS for which the CAMEL service is invoked from. For encoding see 3G TS 29.060.

- chargingID:

This parameter contains the charging ID that uniquely identifies the PDP context for the MS for which the CAMEL service is invoked from. For encoding see 3G TS 32.015.

sGSNcapabilities:

This parameter specifies the capabilities which the SGSN node can provide for the CAMEL service control.

11.31.2 Invoking entity (gprsSSF)

11.31.2.1 Normal procedure

gprsSSF preconditions:

1) An attach or PDP context activation attempt has been initiated and the event was armed as a TDP gprsSSF postcondition:

1) A control relationship has been established and the gprsSSF is in state "waiting for instructions".

The address of the gsmSCF that the InitialDPGPRS operation shall be sent to is fetched from the valid CSI. The gprsSSF provides all available parameters.

A control relationship is established to the gsmSCF. The gprsSSF application timer T_{SSF} is set when the gprsSSF sends InitialDPGPRS for requesting instructions from the gsmSCF. It is used to prevent from excessive session or PDP context duration or volume usage.

11.31.2.2 Error handling

If the destination gsmSCF is not accessible then the gprsSSF instructs the SGSN to handle the session or PDP context according to the Default session or PDP context handling parameter of the valid CSI.

On expiration of T_{SSF} before receiving any operation, the gprsSSF aborts the interaction with the gsmSCF and instructs the SGSN to handle the call according to the Default session or PDP context handling parameter of the valid CSI.

If the MS abandons the establishment of a session or PDP context after the sending of InitialGPRSEvent, then the gprsSSF aborts the control relationship after the first response from the gsmSCF has been received.

Generic error handling for the operation related errors is described in Clause $\frac{810}{10}$ and the TCAP services which are used for reporting operation errors are described in Clause $\frac{1012}{100}$.

11.32 InitialDPSMS procedure

11.32.1 General description

This operation is sent by the gsmSSF or gprsSSF after detection of a TDP-R in the FSM, to request the gsmSCF for instructions to complete the MO SMS submission.

11.32.1.1 Parameters

- DestinationSubscriberNumber.

This IE contains a number to identify the Destination short message entity.

CallingPartyNumber.

This parameter carries the MSISDN of the sending MS.

EventType.

This parameter indicates the armed FSM DP event, resulting in the InitialDPSMS operation.

IMSI.

IMSI of the mobile subscriber for which the CAMEL service is invoked. For encoding see 3G TS 29.002 [15].

LocationInformationInMSC.

This parameter indicates the location of the sending MS when the SM is sent via MSC.

LocationInformationInSGSN.

This parameter indicates the location of the sending MS when the SM is sent via GPRS SGSN.

ServiceKey.

This parameter <u>identifies</u>indicates <u>forto</u> the gsmSCF <u>unambiguously</u> the requested IN service. It is used to address the <u>correctrequired</u> application/SLP within the gsmSCF (not for gsmSCF addressing).

TimeAndTimeZone.

This parameter contains the time that the gsmSSF/gprsSSF was triggered, and the time zone that the invoking gsmSSF/gprsSSF resides in.

- TPDataCodingScheme.
- SMSCAddress.

This I.E defines the address of the SMSC to which the MO short message is intended to be submitted.

11.32.2 Invoking entity (gsmSSF or gprsSSF)

11.32.2.1 Normal procedure

gsmSSF/gprsSSF preconditions:

- 1) A MO SMS submission attempt has been initiated.
- 2) An event has been detected at a DP.

gsmSSF/gprsSSF postcondition:

1) A control relationship has been established and the gsmSSF/gprsSSF waits for instructions from the gsmSCF.

The address of the gsmSCF the <u>InitialSMSEventInitialDPSMS</u> operation shall be sent to is fetched from the SMS-CSI. The gsmSSF or gprsSSF provides all available parameters.

A control relationship is established to the gsmSCF. The gsmSSF/gprsSSF application timer T_{SSF} is set when the gsmSSF/gprsSSF sends $\frac{InitialSMSEventInitialDPSMS}{InitialDPSMS}$ for requesting instructions from the gsmSCF. It is used to prevent from excessive SMS delivery suspension time.

11.32.2.2 Error handling

If the destination gsmSCF is not accessible then the gsmSSF/gprsSSF instructs the MSC/SGSN to handle the SM according to the Default SMS Handling parameter of the SMS-CSI.

On expiration of T_{SSF} before receiving any operation, the gsmSSF/gprsSSF aborts the interaction with the gsmSCF and instructs the VMSC/SGSN to handle the SM according to the Default SMS Handling parameter of the SMS-CSI.

If the sending mobile party abandons after the sending of InitialDPSMS, then the gsmSSF/gprsSSF abortscloses the control relationship after the first answer message from the gsmSCF has been received, and after the SMSC has responded or a timer has expired.

Generic error handling for the operation related errors is described in Clause $\frac{810}{2}$ and the TCAP services which are used for reporting operation errors are described in Clause $\frac{1012}{2}$.

11.33 PlayAnnouncement procedure

11.33.1 General description

This operation is used for inband interaction with a GSMuser. When used to apply user treatment to the indicated leg, the user treatment can be audible (e.g. inband tone) or visual (e.g. text displayed).

11.33.1.1 Parameters

- informationToSend:

This parameter indicates an announcement, a tone or display information to be sent to the end user by the gsmSRF.

- inbandInfo:

This parameter specifies the inband information to be sent.

- messageID:

This parameter indicates the message(s) to be sent, this can be one of the following:

- elementaryMessageID:

This parameter indicates a single announcement.

- text:

This parameter indicates a text to be sent. The text shall be transformed to inband information (speech) by the gsmSRF. This parameter consist of two subparameters, messageContent and attributes. The attributes of text may consist of items such as language.

- elementaryMessageIDs:

This parameter specifies a sequence of announcements.

variableMessage:

This specifies an announcement with one or more variable parts.

- numberOfRepetitions:

This parameter indicates the maximum number of times the message shall be sent to the end-user.

- duration:

This parameter indicates the maximum time duration in seconds that the message shall be played/repeated. ZERO indicates endless repetition.

- interval:

This parameter indicates the time interval in seconds between repetitions, i.e. the time between the end of the announcement and the start of the next repetition. This parameter can only be used when the number of repetitions is > 1.

tone:

This parameter specifies a tone to be sent to the end-user.

- toneID:

This parameter indicates the tone to be sent.

- duration:

This parameter indicates the time duration in seconds of the tone to be sent. ZERO indicates infinite duration.

- displayInformation:

This parameter indicates a text string to be sent to the end user. This information can not be received by a PSTN end user.

NOTE: As the current signalling systems (DSS1/ISUP) do not provide an indication whether or not information can be displayed by the user's terminal, in case of user interaction with an ISDN user two consecutive"PlayAnnouncement" operations are sent. The first contains the display information, the second contains the inband information to be sent to the user. Since the execution of the display information by the gsmSRF should take a limited amount of time, the inband information will be immediately sent by the gsmSRF to the user, in sequence with the display information.

- disconnectFromIPForbidden:

This parameter indicates whether or not the gsmSRF should be disconnected from the user when all information has been sent.

- requestAnnouncementComplete:

This parameter indicates whether or not a "SpecializedResourceReport" shall be sent to the gsmSCF when all information has been sent.

11.33.2 Responding entity (gsmSRF)

11.33.2.1 Normal procedure

gsmSRF precondition:

(1) The SRSM-FSM is in the state "Connected", or in the state "User Interaction" if the gsmSRF received previously an operation from the gsmSCF..

gsmSRF postcondition:

- (1) The gsmSRF sends the information to the user as indicated by "informationToSend".
- (2) The SRSM-FSM moves to the state "User Interaction", or remains in the same state.
- (3) If all information has been sent and "RequestAnnouncementComplete" was set TRUE, the SRSM sends a "SpecializedResourceReport" operation to the gsmSCF.

(4) If all information has been sent and "disconnectFromIPForbidden" was set FALSE, the SRSM disconnects the gsmSRF from the user.

The announcement sent to the end-user is ended in the following conditions:

- if neither duration or number Of Repetitions is specified, then the network specific announcement ending conditions shall apply; or
- if"numberOfRepetitions" is specified, when all repetitions have been sent, or
- if duration is specified, when the duration has expired. The announcement is repeated until this condition is met,
- if "duration" and "number Of Repetitions" is specified, when one of both conditions is satisfied (whatever comes first).

The Play Announcement procedure may be used during the Active Phase of the call.

11.33.2.2 Error handling

If a Cancel operation is received before or during the processing of the operation then the operation is immediately cancelled and the error "Canceled" is reported to the invoking entity.

Generic error handling for the operation related errors are described in clause $\frac{1710}{2}$ and the TC services which are used for reporting operation errors are described in clause $\frac{1912}{2}$.

11.34 PromptAndCollectUserInformation procedure

11.34.1 General description

This operation is used to interact with a call party in order to collect information.

11.34.1.1 Parameters

- collectedInfo:
 - collectedDigits:
 - minimumNbOfDigits:

If this parameter is missing, the default value is defined to be 1. The "minimumNbOfDigits" specifies the minimum number of valid digits to be collected.

- maximumNbOfDigits:

This parameter shall always be present and specifies the maximum number of valid digits to be collected. The following applies:

"maximumNbOfDigits" \geq "minimumNbOfDigits".

- endOfReplyDigit:

This parameter indicates the digit(s) used to signal the end of input, and can be one or two digits.

In case the "maximumNbOfDigits" > "minimumNbOfDigits" the following applies:

If "endOfReplyDigit" is not present, the end of input is indicated:

- when the inter-digit timer expires; or
- when the number of valid digits received equals the "maximumNbOfDigits".

If "endOfReplyDigit" is present, the end of input is indicated:

- when the inter-digit timer expires; or

- when the end of reply digit is received; or
- when the number of valid digits received equals the "maximumNbOfDigits".

When the end of input is attained, the collected digits are sent from gsmSRF to the gsmSCF. In the case the number of valid digits received is less than the "minimumNbOfDigits" when the inter-digit timer expires or when the end of reply digit is received, the input is specified as being erroneous.

- cancelDigit:

If this parameter is present, the cancel digit(s) can be entered by the user to request a possible retry. This parameter can be one or two digits. All digits already received by the gsmSRF are discarded and the same PromptAndCollectUserInformation procedure is performed again, thus e.g. the same announcement to request user information is given to the user and information is collected. If this parameter is not present, the user is not able to request a possible retry.

- startDigit:

If this parameter is present, the start digit indicates the start of the valid digits to be collected. The digits that are received by the gsmSRF before this start digit is received, are discarded and are not considered to be valid. This parameter can be one or two digits.

If this parameter is not present, all received digits are considered to be valid.

When the end of input is attained, the collected digits are sent from gsmSRF to the gsmSCF, including the 'startDigit' if received by the gsmSRF.

- firstDigitTimeOut:

If this parameter is present, the first digit should be received by the gsmSRF before the first-digit timer expiration. If the first digit is not received before first-digit timer expiration, the input is regarded to be erroneous. After receipt of the first valid or invalid input digit, the corresponding first-digit timer is stopped.

If this parameter is not present, then the gsmSRF uses a default value for the first-digit timer.

If "startDigit" is present, the first-digit timer is stopped after the start digit is received.

interDigitTimeOut:

If this parameter is present any subsequent valid or invalid digit, should be received by the gsmSRF before the inter-digit timer expires. As a result the inter-digit timer is reset and restarted.

If a subsequent valid or invalid digit is not received before the inter-digit timer expires and the number of received valid digits is less than the "minimumNbOfDigits", the input is regarded to be unsuccessful.

If a subsequent valid or invalid digit is not received before the inter-digit timer expires and the number of received valid digits is greater than the "minimumNbOfDigits", and less than or equal to the "maximumNbOfDigits", the input is regarded to be successful.

If the "interDigitTimeOut" is not present, then the gsmSRF uses a default value for the inter-digit timer.

- errorTreatment:

This optional parameter defines what specific action should be taken by the gsmSRF in the event of error conditions occurring. The default value is stdErrorAndInfo.

interruptableAnnInd:

This parameter is optional, where the default value is TRUE.

If this parameter is TRUE, the announcement is interrupted after the first valid or invalid digit is received by the gsmSRF. If the announcement is interrupted, a possible start-digit timer will not apply anymore. However, if the announcement has not been interrupted, a possible start-digit timer is started after the announcement has been finished.

If this parameter is present and explicitly set to FALSE, the announcement will not be interrupted after the first digit is received by the gsmSRF. The received digits during the announcement are discarded and

considered to be invalid. All other specified parameters ("minimumNbOfDigits", "maximumNbOfDigits", "endOfReplyDigit", etc.) do not apply before the announcement has been finished. The possible start-digit timer is started after the announcement has been finished.

- voiceInformation:

This parameter is optional, where the default value is FALSE. If the "voiceInformation" parameter is FALSE, all valid or invalid digits are entered by DTMF.

If this parameter is present and explicitly set to TRUE, the calling user is required to provide all valid or invalid information by speech. The gsmSRF will perform voice recognition and translation of the provided information into digits. A possible end of reply digit will also have to be provided by speech.

- voiceBack:

This parameter is optional, where the default value is FALSE. If the "voiceBack" parameter is FALSE, no voice back information is given by the gsmSRF.

If this parameter is present and explicitly set to TRUE, the valid input digits received by the gsmSRF will be announced back to the calling user immediately after the end of input is received. The invalid input digits will not be announced back to the calling user. A possible end of reply digit is not voiced back.

disconnectFromIPForbidden:

This parameter indicates whether the gsmSRF should initiate disconnection to the gsmSSF after the interaction has been completed. If the parameter is not present or set to TRUE, the gsmSRF shall not initiate disconnection.

- informationToSend:

This parameter indicates an announcement or tone to be sent to the end user by the gsmSRF.

- inbandInfo:

This parameter specifies the inband information to be sent.

- messageID:

This parameter indicates the message(s) to be sent, this can be one of the following:

- elementaryMessageID:

This parameter indicates a single announcement.

- text:

This parameter indicates a text to be sent. The text shall be transformed to inband information (speech) by the gsmSRF. The attributes of text may consist of items such as language.

elementaryMessageIDs:

This parameter specifies a sequence of announcements.

- variableMessage:

This parameter specifies an announcement with one or more variable parts.

numberOfRepetitions:

This parameter indicates the maximum number of times the message shall be sent to the end-user.

- duration:

This parameter indicates the maximum time duration in seconds that the message shall be played/repeated. ZERO indicates endless repetition.

- interval:

This parameter indicates the time interval in seconds between repetitions, i.e. the time between the end of the announcement and the start of the next repetition. This parameter can only be used when the number of repetitions is greater than one.

- tone:

This parameter specifies a tone to be sent to the end-user.

toneID:

This parameter indicates the tone to be sent.

duration:

This parameter indicates the time duration in seconds of the tone to be sent. ZERO indicates infinite duration.

Result Parameter:

digitsResponse:

This parameter contains the information collected from the end-user.

11.34.2 Responding entity (gsmSRF)

11.34.2.1 Normal procedure

gsmSRF precondition:

(1) The SRSM-FSM is in the state"Connected", or in state"User Interaction" if the gsmSRF received previously an operation from the gsmSCF.

gsmSRF postcondition:

- (1) The gsmSRF has sent the information to the end-user as indicated by "informationToSend".
- (2) The collected information from the end-user is sent to the gsmSCF as RETURN RESULT of the "PromptAndCollectUserInformation".
- (3) If the "disconnect From IPF or bidden" was set to FALSE, the gsmSRF initiates a bearer channel disconnect to the gsmSSF and the SRSM FSM moves to the state "Idle".
- (4) Otherwise the SRSM FSM moves to the state"User Interaction", or remains in the same state..

The announcement send to the end-user is ended in the following conditions:

- if neither "duration" or "number Of Repetitions" is specified, then the network specific announcement ending conditions shall apply; or
- if"numberOfRepetitions" is specified, when all repetitions have been sent, or
- if duration is specified, when the duration has expired. The announcement is repeated until this condition is met, or
- if "duration" and "number Of Repetitions" is specified, when one of both conditions is satisfied (whatever comes first).

The above conditions are overruled if the parameter"interruptableAnnInd" is not set to FALSE and the end-user has responded with a digit during the sending of the announcement. In this case the announcement is ended immediately. The above procedures apply only to inband information and tones send to the end-user, for "displayInformation" the end conditions are met upon sending, i.e. no interruption can occur.

The parameter "errorTreatment" specifies how the gsmSRF shall treat the error. The default value "reportErrorToSCF" means that the error shall be reported to gsmSCF by means of Return Error with "ImproperCallerResponse". The value "help" indicates that no error shall be reported to gsmSCF but assistance shall be given to the end-user in form of a network dependent default announcement (which may dependent on the context, i.e. the send message). The

value"repeatPrompt" indicates that no error shall be reported to the gsmSCF but the prompt shall be repeated to the end-user. The last two procedures shall only be done once per"PromptAndCollectUserInformation" operation.

The Prompt and Collect User Information procedure shall not be used for User Interaction during the Active Phase of the call.

Note on processing "endOfInput"

The receipt of any"endOfInput" condition (e.g endOfReplyDigit, cancelDigit, firstDigitTimeout, interDigitTimeout) terminates immediately the ongoing input. In other words when e.g an endOfReplyDigit is received, the receipt of a subsequent cancelDigit will not be processed anymore.

11.34.2.2 Error handling

If a Cancel operation is received before or during the processing of the operation then the operation is immediately cancelled and the error "Canceled" is reported to the invoking entity.

Generic error handling for the operation related errors are described in clause $\frac{1710}{1}$, the TC services which are used for reporting operation errors are described in clause $\frac{1912}{1}$.

If any of the parameter restrictions are violated (e.g. minimumNbOfDigits > maximumNbOfDigits) then an operation error has occured.

11.35 ReleaseCall procedure

11.35.1 General description

This operation is used by the gsmSCF to tear down a call at any phase. This operation may not be sent to an assisting gsmSSF, except in the case of hand off procedure.

11.35.1.1 Parameters

- releaseCause:

A number giving an indication to the gsmSSF about the reason of releasing this specific call. This may be used by gsmSSF for generating specific tones to the different parties in the call or to fill in the "cause" in the release message.

11.35.2 Responding entity (gsmSSF)

11.35.2.1 Normal procedure

gsmSSF precondition:

- (1) A control or monitoring relationship exists between gsmSCF and gsmSSF.
- (2) The gsmSSF-FSM is in state" Waiting for Instructions" or state "Monitoring"

gsmSSF postcondition:

(1) The gsmSSF-FSM changes to state "Idle" after sending any outstanding "CallInformationReport" or "ApplyChargingReport". Possible armed EDPs are ignored. All connections and resources related to the call are released.

11.35.2.2 Error handling

Operation related error handling is not applicable, due to class 4 operation.

11.36 ReleaseGPRS procedure

11.36.1 General description

This operation is used to tear down by the gsmSCF an existing GPRS session or PDP context at any phase. The operation can only be sent within a control relationship and is not allowed in a monitor relationship.

11.36.1.1 Parameters

- GPRSCause

A number giving an indication to the gprsSSF about the reason of releasing the session or a specific PDP context. This may be used by gprsSSF for generating specific indications to the MS or to fill in the "cause" in the release message.

- pDPIDPID:

This parameter if present identifies the PDP context within the control relationship for which the processing shall be released.

11.36.2 Responding entity (gprsSSF)

11.36.2.1 Normal procedure

gprsSSF preconditions:

- (1) A control relationship exists between gsmSCF and gprsSSF. More specifically, in order to tear down an individual PDP context, an EDP-R must be armed for that PDP context. In order to make a SCP controlled detach an EDP-R must be armed for the GPRS session.
- (2) 1)—The gprsSSF is in Sstate "Waiting for Instructions"; or State "Monitoring".

gprsSSF postcondition:

(1) 1)—"Idle", after sending any outstanding ApplyGPRSChargingReport and no more PDP contexts are pending. Possible armed EDPs are ignored. All connections and resources related to the session or PDP context for the corresponding pDPIDPDID are released.

11.36.2.2 Error handling

Operation related error handling is not applicable, due to class 4 operation.

11.37 ReleaseSMS procedure

11.37.1 General description

This operation is used to tear down by the gsmSCF an MO SMS submission attempt. The operation can only be sent within a control relationship and is not allowed in a monitor relationship.

11.37.1.1 Parameters

- RPCause

A number giving an indication to the gsmSSF or gprsSSF about the reason of releasing this specific SM. This may be used by gsmSSF/gprsSSF; it may forward the cause to the originating MS.

11.37.2 Responding entity (gsmSSF or gprsSSF)

11.37.2.1 Normal procedure

gsmSSF/gprsSSF preconditions:

- 1) State "Waiting for Instructions".
- 2) FSM is in the DP SMS_Collected_Info.

gsmSSF/gprsSSF postcondition:

1) "Idle". Possible armed EDPs are ignored. All resources related to the SM are released.

11.37.2.2 Error handling

Operation related error handling is not applicable, due to class 4 operation.

11.38 RequestReportBCSMEvent procedure

11.38.1 General description

This operation is used to request the gsmSSF to monitor for a call-related event (e.g., BCSM events such as busy or no answer), then send a notification back to the gsmSCF when the event is detected.

NOTE: If the RequestReportBCSMEvent requests arming of the current DP from which the call processing was suspended, the next occurrence of the DP encountered during BCSM processing will be detected (i.e. not the current one from which the call was suspended).

The DP arming principle is as follows:

- The DPs O_Disconnect and T_Disconnect can be armed as well as for leg1 as leg2 depending on what direction (either from the A-party which is connected to leg1 or from the B-party connected to the passive leg) events have to be captured. As an example the Disconnect DP can be armed as well as for leg1 and leg2, in that case if a release request is received from the A-party it will be detected by the Disconnect DP armed for leg1, while a release request from the B-party shall be detected by arming the leg2 Disconnect DP.
- The O_Abandon DP can only be armed for leg1 (controlling) in the O_BCSM and the T_Abandon can only be armed for leg12 (passive) in the T_BCSM.

Table 18-9: DP Arming Table for O-BCSM:

O_BCSM	Controlling leg1	Passive leg2	Default_leg_ID
Analysed_Information DP	X	X	1
Route_Select_Failure DP	-	X	2
O_Called_Party_Busy DP	-	X	2
O_No_Answer DP	-	X	2
O_Answer DP	-	X	2
O_Disconnect DP	X	X	- ⁰² 1
O_Abandon DP	X	-	1
o1) Only applicable as TDP, be armed as EDP. O12) The "legID" parameter sh Nomenclature: X = Arming Applic - = Not Applic	all be included	that can be en	countered cannot

Table 18-10: DP Arming Table for T-BCSM:

T_BCSM	Controlling leg	Passive leg	Default Leg ID	
T_Busy DP	X	-	2	
T_No_Answer DP	X	-	2	
T_Answer DP	X	-	2	
T_Disconnect DP	X	X	_ t <u>1</u> 2	
T_Abandon DP	-	X t32	1	
t1) Only applicable as TDP, because first DP that can be encountered cannot be armed as EDP. T12) The "legID" parameter shall be included T23) T_Abandon can only be armed for the passive leg. Nomenclature: X = Arming Applicable - = Not Applicable				

11.38.1.1 Parameters

bcsmEvents:

This parameter specifies the event or events of which a report is requested.

eventTypeBCSM:

This parameter specifies the type of event of which a report is requested. Values collectedInfo,analyzedInformation and termAttemptAuthorized are not valid for the eventTypeBCSM parameter.

- monitorMode:

This parameter indicates how the event shall be reported. When the "monitor Mode" is "interrupted", the event shall be reported as a request, if the "monitor Mode" is "notify And Continue", the event shall be reported as a notification, if the "monitor Mode" is "transparent", the event shall not be reported.

- legID:

This parameter indicates the party in the call for which the event shall be reported. gsmSCF will use the option "sendingSideID" only.

- sendingSideID:

If not included, the following defaults are assumed for LegID:

"legID" = 1 for the events O-Abandon and T-Abandon,

"legID" = 2 for the events RouteSelectFailure, O-Busy, O-NoAnswer, O-Answer, , T-Busy, T-NoAnswer, and T-Answer.

The "legID" parameter shall always be included for the events O-Disconnect and T-Disconnect.

dPSpecificCriteria:

This parameter indicates information specific to the EDP to be armed.

applicationTimer:

This parameter indicates the NoAnswer timer value for the NoAnswer event. If the user does not answer the call within the allotted time, the gsmSSF reports the event to the gsmSCF. This timer shall be shorter than the network no-answer timer.

11.38.2 Responding entity (gsmSSF)

11.38.2.1 Normal procedure

gsmSSF precondition:

- (1) A control relationship exists between the gsmSSF and the gsmSRF.
- (2) The gsmSSF is in either the state "Waiting for Instructions" or the state "Monitoring".

NOTE: In state "monitoring" only requests to disarm detection points (with MonitorMode set to "Transparent") or send notifications of events (with MonitorMode set to "NotifyAndContinue") shall be accepted.

gsmSSF postcondition:

- (1) The requested EDPs have been armed or disarmed as indicated.
- (2) Previously requested events are monitored until ended by a transparent monitor mode, until the end of the call, until the EDPs are detected or until the corresponding leg is released.
- (3) The gsmSSF remains in the same state, unless all EDPs have been disarmed and no CallInformationReport or ApplyChargingReport has been requested; in the latter case the gsmSSF moves to the state "Idle".

11.38.2.2 Error handling

Generic error handling for the operation related errors are described in clause $\frac{1710}{2}$ and the TC services which are used for reporting operation errors are described in clause $\frac{1912}{2}$.

11.39 RequestReportGPRSEvent procedure

11.39.1 General description

This operation is used to request the gprsSSF to monitor for a session or PDP context related event (e.g., events such as PDP context establishment or detach), then send a notification back to the gsmSCF when the event is detected.

11.39.1.1 Parameters

- gPRSEvent:

This parameter specifies the event or events of which a report is requested.

- gPRSEventType:

This parameter specifies the type of event of which a report is requested.

- monitorMode:

This parameter indicates how the event <u>should shall</u> be reported. When the "monitorMode" is "interrupted", the event shall be reported as a request, if the "monitorMode" is "notifyAndContinue", the event shall be reported as a notification, if the "monitorMode" is "transparent", the event shall not be reported.

pDPIDPID:

This parameter if present identifies the PDP context within the control relationship for which the event reporting is requested.

11.39.2 Responding entity (gprsSSF)

11.39.2.1 Normal procedure

gprsSSF precondition:

- 1) A control relationship exists between the gprsSSF and the gsmSCF.
- 2) The gprsSSF is in either the state "Waiting for Instructions" or the state "Monitoring".

NOTE: In state "monitoring" only requests to disarm detection points (with MonitorMode set to "Transparent") or send notifications of events (with MonitorMode set to "NotifyAndContinue") shall be accepted.

gprsSSF postconditions:

- 1) The requested EDPs have been armed or disarmed as indicated.
- Previously requested events are monitored until ended by a transparent monitor mode, until the end of the session or PDP context or until the EDPs are detected.
- 3) The gprsSSF remains in the same state, unless all EDPs have been disarmed and no more ApplyChargingReportGPRS has been requested. If no more PDP contexts are pending the gprsSSF moves to the state "Idle".

11.39.2.2 Error handling

Generic error handling for the operation related errors is described in Clause $\frac{810}{10}$ and the TCAP services which are used for reporting operation errors are described in Clause $\frac{1012}{100}$.

11.40 RequestReportSMSEvent procedure

11.40.1 General description

This operation is used to request the gsmSSF or gprsSSF to monitor for a SM related event (e.g., FSM events such as failure or successful delivery), then send a notification back to the gsmSCF when the event is detected.

11.40.1.1 Parameters

smsEvents:

This parameter specifies the event or events of which a report is requested.

eventTypeSMS:

This parameter specifies the type of event of which a report is requested. Value SMSCollectedInfo is not valid for the RequestReportSMSEvent operation.

monitorMode:

This parameter indicates how the event should shall be reported. When the "monitorMode" is "interrupted", the event shall be reported as a request, if the "monitorMode" is "notifyAndContinue", the event shall be reported as a notification, if the "monitorMode" is "transparent", the event shall not be reported.

11.40.2 Responding entity (gsmSSF or gprsSSF)

11.40.2.1 Normal procedure

gsmSSF/gprsSSF precondition:

- 1) A control relationship exists between the gsmSSF/gprsSSF and the gsmSCF.
- 2) The gsmSSF/gprsSSF is in either the state "Waiting for Instructions".

NOTE: In state "monitoring" only requests to disarm detection points (with MonitorMode set to "Transparent") or send notifications of events (with MonitorMode set to "NotifyAndContinue") shall be accepted.

gsmSSF/gprsSSF postconditions:

- 1) The requested EDPs have been armed or disarmed as indicated.
- 2) Previously requested events are monitored until ended by a transparent monitor mode, until the end of the SM submission, until the EDPs are detected or until the SM submission fails.
- 3) The gsmSSF/gprsSSF remains in the same state. If no EDPs are armed after the operation, then the gsmSSF/gprsSSF transits to state IDLE.

11.40.2.2 Error handling

Generic error handling for the operation related errors is described in Clause $\frac{\$10}{12}$ and the TCAP services which are used for reporting operation errors are described in Clause $\frac{\$10}{12}$.

11.41 ResetTimer procedure

11.41.1 General description

This class 2 operation is used by the gsmSCF to refresh the T_{SSf} application timer, in order to avoid the T_{SSf} time-out at the gsmSSF.

11.41.1.1 Parameters

- timerID:
 - This parameter has a default value identifying the T_{SSf} timer.
- timerValue

This parameter specifies the value to which the T_{SSf} is to be set.

11.41.2 Responding entity (gsmSSF)

11.41.2.1 Normal procedure

gsmSSF precondition:

(1) (void)

- (1) (2)—Basic call processing has been suspended at a DP.
- (2) (3)—The gsmSSFFSM for the CS is in the "Waiting for Instruction" state or in the "Waiting for End of User Interaction" state or in the "Waiting for End of Temporary Connection" state.

NOTE: Whether the T_{ssf} is used or not in the state"Waiting for End of User Interaction" or in the state"Waiting for End of Temporary Connection" is network operator dependent.

gsmSSF postcondition:

- (1) The T_{SSf} timer has been reset.
- (2) The gsmSSFFSM for the CS remains in the same state.

11.41.2.2 Error handling

Generic error handling for the operation related errors are described in clause $\frac{1710}{2}$ and the TC services which are used for reporting operation errors are described in clause $\frac{1912}{2}$.

11.42 ResetTimerGPRS procedure

11.42.1 General description

This class 2 operation is used by the gsmSCF to refresh the T_{SSF} application timer, in order to avoid the T_{SSF} time-out at the gprsSSF.

11.42.1.1 Parameters

- timerValue:

This parameter specifies the value to which the T_{SSF} timer is to be set.

timerID:

This parameter has a default value identifying the T_{SSF} timer.

pDPIDPID:

This parameter if present specifies the identifier of a PDP context within a control relationship.

11.42.2 Responding entity (gprsSSF)

11.42.2.1 Normal procedure

gprsSSF preconditions:

- 1) Session or PDP context establishment attempt has been initiated.
- 2) Session or PDP context processing has been suspended at a DP.
- 3) The gprsSSF is in the "Waiting for Instruction" state.

gprsSSF postconditions:

- 1) The T_{SSF} timer has been reset.
- 2) The gprsSSF remains in the same state.

11.42.2.2 Error handling

Generic error handling for the operation related errors is described in Clause $\frac{810}{10}$ and the TCAP services which are used for reporting operation errors are described in Clause $\frac{1012}{100}$.

11.43 ResetTimerSMS procedure

11.43.1 General description

This class 2 operation is used by the gsmSCF to refresh the T_{SSf} application timer, in order to avoid the T_{SSf} time-out at the gsmSSF or gprsSSF.

11.43.1.1 Parameters

- timerID:

This parameter has a default value identifying the T_{SSf} timer.

timerValue:

This parameter specifies the value to which the T_{SSf} is to be set.

11.43.2 Responding entity (gsmSSF or gprsSSF)

11.43.2.1 Normal procedure

SSF precondition:

- 1) Basic eall SM processing has been suspended at a DP.
- 2) The SMS FSM for the CS is in the "Waiting for Instruction" state.

SSF postcondition:

- (1) The T_{SSf} timer has been reset.
- (2) The SSF remains in the same state.

11.43.2.2 Error handling

Generic error handling for the operation related errors are described in clause $\frac{1710}{2}$ and the TC services which are used for reporting operation errors are described in clause $\frac{1912}{2}$.

11.44 SendChargingInformation procedure

11.44.1 General description

This operation is used to instruct the gsmSSF on the advice of charge information to be sent by the gsmSSF. The SCI operation may be invoked on multiple occasions.

The SCI operation can be used for MO and MT calls in the VMSC. In the case of a MT call the CSE provided e-parameters are not used by mobile if a call forwarding or follow-on call occurs.

11.44.1.1 Parameters

sCIBillingChargingCharacteristics:

This parameter is a choice between two lists of information.

The first list shall only be sent before an answer event has been detected from the current Called Party, Temporary Connection or connection to an gsmSRF. It contains the following parameters:

- aOCBeforeAnswer:

This is a list of the following information:

aOCInitial:

This is a set of GSM Charge Advice Information elements, as defined in GSM3G TS 22.024 [26?], and these CAI elements are sent by the gsmSSF to the MS when an ANSWER is received and a tariff switch has not yet occurred.

- aOCSubsequent:

This list may indicate the following information:

- CAIElements

This is a set of GSM Charge Advice Information elements, as defined in 3G TS 22.024 [26?], and these CAI elements are sent to the MS when Answer is detected and a tariff switch has occurred previously, or when Answer has previously been detected and a tariff switch occurs.

- tariffSwitchInterval:

This parameter indicates to the gsmSSF the time duration until the next tariff switch. The measurement of the elapsed tariff switch period commences immediately upon successful execution of this operation.

The second list in the Choice shall only be sent after an answer event has been detected from the current Called Party, Temporary Connection or connection to an gsmSRF. It contains the following parameters:

- aOCAfterAnswer:

This list may indicate the following information:

- cAIElements:

This is a set of GSM Charge Advice Information elements, as defined in 3G TS 22.024 [26?], and these CAI elements are sent to the MS by the gsmSSF when Answer is detected and a tariff switch has occurred previously, or when Answer has previously been detected and a tariff switch occurs in the call.

- tariffSwitchInterval:

This parameter indicates to the gsmSSF the time duration until the next tariff switch. The measurement of the elapsed tariff switch period commences immediately upon successful execution of this operation.

- legID:

This parameter indicates where the charging information shall be sent, but for CAP only leg1 is allowed. For Mobile Originated calls, only leg 1 shall be used. For Mobile Terminated calls in the VMSC, only leg 2 shall be used.

11.44.2 Responding entity (gsmSSF)

11.44.2.1 Normal procedure

gsmSSF precondition:

(1) FSM: for CSgsmSSF State"Waiting for Instructions", or gsmSSF-FSM State"Waiting for End of User Interaction", or gsmSSF-FSM State"Waiting for End of Temporary Connection", or gsmSSF-FSM State"Monitoring", or Assisting/hand-off gsmSSF-FSM State b:"Waiting for Instructions".

gsmSSF postcondition:

(1) No FSM state transition

On receipt of this operation the gsmSSF performs actions to send the advice of charge information to the indicated Call Partys MS.

If advice of charge is to be provided to a GSM MS in conjunction with CSE control of call duration then the following sequence of operations shall be sent from the gsmSCF to the gsmSSF in the following order, in the same TCAP TC-CONTINUE component;

ApplyCharging; SendChargingInformation

These operations will be processed sequentially by the gsmSSF, in the order that they are sent by the gsmSCF. Note also that in this case parameter TariffSwitchInterval may be present in either in the ApplyCharging operation or the SendChargingInformation operation, but not in both operations. It is recommended that it shall be transported in the ApplyCharging operation.

The TariffSwitchInterval information received with either of these operations shall set the same tariff switch timer in the gsmSSF, and this duration timer shall run from the time of successful operation execution.

11.44.2.2 Error handling

TaskRefused: In addition to the generic error handling noted below, this error shall be indicated when:

a tariffSwitchInterval is indicated when a previously received tariffSwitchInterval is pending.

Generic error handling for the operation related errors are described in clause $\frac{4710}{2}$ and the TC services which are used for reporting operation errors are described in clause $\frac{4912}{2}$.

11.45 SendChargingInformationGPRS Procedure

This operation is used to instruct the gprsSSF on the advice of charge information to be sent by the gprsSSF, provided the SGSN supports Advice Of Charge. The operation may be invoked on multiple occasions.

11.45.1 Parameters

- SCIGPRSBillingChargingCharacteristics:

This parameter contains the Advice of Charge information:

- aOCGPRS:

This parameter specifies the Advice of Charge information that shall be forwarded to the MS. It may contain one or more of the following parameters:

- aOCInitial:

This is a set of GSM Charge Advice Information elements, as defined in 3G TS 22.024. These CAI elements are sent by the gprsSSF to the MS when an Activate PDP Context Accept or Attach Accept is sent to MS and a tariff switch has not yet occurred. It may also be sent at any other time e.g. upon change of QoS or RAI.

- aOCSubsequent:

This parameter may indicate the following information:

- CAIElements

This is a set of GSM Charge Advice Information elements, as defined in 3G TS 22.024. These CAI elements are sent to the MS when an Activate PDP Context Accept or Attach Accept is detected and a tariff switch has occurred previously, or when Activate PDP Context Accept or Attach Accept has previously been detected and a tariff switch occurs.

- tariffSwitchInterval:

This parameter indicates to the gprsSSF the time duration until the next tariff switch. The measurement of the elapsed tariff switch period commences immediately upon successful execution of this operation.

11.45.2 Responding Entity (gprsSSF)

11.45.2.1 Normal Procedure

gprsSSF preconditions:

A control relationship exist between the gprsSSF and the gsmSCF.

The gprsSSF FSM is in state "Waiting for Instructions" or in state "Monitoring".

gprsSSF postconditions:

No state transition.

On receipt of this operation the gprsSSF performs actions to send the advice of charge information to the MS, provided Advice Of Charge is supported by the SGSN.

If advice of charge is to be provided to a GSM MS in conjunction with CSE control of session or PDP context duration or volume , then the following sequence of operations shall be sent from the gsmSCF to the gprsSSF in the following order and in the same TCAP TC-CONTINUE component:

ApplyChargingGPRS; SendChargingInformationGPRS.

These operations will be processed sequentially by the gprsSSF, in the order that they are sent by the gsmSCF. Note also that in this case parameter TariffSwitchInterval may be present in either in the ApplyChargingGPRS operation or the SendChargingInformationGPRS operation, but not in both operations. It is recommended that it shall be transported in the ApplyGPRSCharging operation.

The TariffSwitchInterval information received with either of these operations shall set the same tariff switch timer in the gprsSSF, and this duration timer shall run from the time of successful operation execution.

11.45.2.2 Error handling

TaskRefused: In addition to the generic error handling noted below, this error shall be indicated when:

a tariffSwitchInterval is indicated when a previously received tariffSwitchInterval is pending.

Generic error handling for the operation related errors is described in Clause <u>1310</u> and the TCAP services which are used for reporting operation errors are described in Clause <u>1512</u>.

11.46 SpecializedResourceReport procedure

11.46.1 General description

This operation is used as the response to a "PlayAnnouncement" operation when the announcement completed indication is set.

11.46.1.1 Parameters

none

11.46.2 Invoking entity (gsmSRF)

11.46.2.1 Normal procedure

gsmSRF precondition:

- (1) The gsmSRFSCSM FSM is in the state C3.2.1"User Interaction", R2,"Controlling gsmSRF", A3"User Interaction" or H3"User Interaction".
- (2) A"PlayAnnouncement" operation is being executed for which the parameter "RequestAnnouncementComplete" was set TRUE.
- (3) All information has been sent to the user.

gsmSRF postcondition:

(1) The $\underline{\mathsf{gsmSRF}}\underline{\mathsf{SRSM}}$ remains in the same state.

(2) If the "DisconnectFromIPForbidden" parameter was set FALSE, the gsmSRFSRSM initiates a bearer channel disconnect sequence to the gsmSSF using the applicable bearer channel signalling system after sending the "SpecializedResourceReport" operation to the gsmSCF. The gsmSRFSRSM FSM moves to the state "Idle".

11.46.2.2 Error handling

Operation related error handling is not applicable, due to class 4 operation.

3GPP TSG CN WG2 Subgroup A adhoc Sophia Antipolis, France, 21-25 February 2000

Document N2A000241

e.g. for 3GPP use the format TP-99xxx or for SMG, use the format P-99-xxx

			CHANGE I	REQ	UEST		see embedded help r instructions on how			
			29.078	CR	045r1		Current Versi	ion: 3	.2.0	
GSM (AA.BB) oi	r 3G	(AA.BBB) specific	ation number↑		↑ CR i	number a	s allocated by MCC	support te	am	
For submission	al me	eeting # here ↑	for approval X for information			non-strate	strategic (for SMG use only)			
Form: CR cover sheet, version 2 for 3GPP and SMG The latest version of this form is available from: ftp://ftp.3gpp.org/Information/CR-Form-v2.doc Proposed change affects: (at least one should be marked with an X) The latest version of this form is available from: ftp://ftp.3gpp.org/Information/CR-Form-v2.doc UTRAN / Radio Core Network X										
Source:		CN WG2					Date:	Feb.	22nd, 2	000
Subject:		Corrections	to services assur	ned fror	n lower laye	ers				
Work item: CAMEL Pr			ase 3							
Category: (only one category shall be marked with an X)	F A B C D	Addition of	modification of fea		ırlier release	e X	Release:	Relea Relea Relea	e 2 ase 96 ase 97 ase 98 ase 99 ase 00	X
Reason for		Clause 12.1								

change:

- a. Procedures related to ActiveServiceFiltering not used in CAMEL PH3 were removed.
- Procedures related to AC negotiation were removed.
- Hand-off case was removed.
- d. CUSF not used for CAMEL was removed.
- For SMS messages, gsmSSF/gprsSSF has option to send last CAP operation in TC-END or to send a separate TC-END with zero components to align with IN CS2 handling.
- f. Several editorial corrections (e.g. reference, clause number) were made.

Clause 12.2 General

- g. Clause 12.2 was restructured to incorporate the content of clause 4.1.3 to align with IN CS2 structure.
- h. Clarification described in CAMEL PH2 was reintroduced.
- Reference for SCCP was changed to ITU-T to make the 3G specifications reference more visible and global.
- Editorial corrections (e.g. miss spelling, global replacement of "IN" with "CAMEL/CAP", deletion of ITU-T IN-CS2&3 terminology, etc.) were made.

Clause 12.2.2

- a. Item (3) under Numbering does not suite for application of SCCP to CAMEL. Two types of NPI (I,e, data and telex) was removed.
- b. The address format, which has been agreed in CAMEL phase 2, is lost during drafting, so these sections were re-introduced.

- c. The usage of ANSI SCCP introduced in CAMEL phase 2 was missing.
- d. Table of SCCP address format was added as additional useful information for understanding to ensure inter-network operability (e.g. Numbering plan etc.) based on ITU-T recommendation Q.713.

Clause 12.2.3

a. As SCCP congestion control and management are not widely used, it may be optionally used in case of intra-network signalling but shall not be used in case of inter-network signalling.

Clauses affecte	<u>ed:</u> 12
Other specs Affected:	
Other comments:	Proposal of N2A000034, N2A000042, N2A000054, and N2A000066 are merged into this CR. Editor's note is is only described to explain what should be done.
help.doc	< double-click here for help and instructions on how to create a CR.

12 Services assumed from lower layers

12.1 Services assumed from TCAP

The SS7 application layer protocol defined in this 3G TS, is a protocol to provide communication between a pair of application processes. In the SS7 environment this is represented as communication between a pair of application-entities (AEs) using the TC. The function of an AE is provided by a set of application-service-elements (ASEs). The interaction between AEs is described in terms of their use of the services provided by the ASEs.

If AC are to be used for FE differentiation within a physical node then the version of TC used must support the dialogue portion of TC (ie ETS 300 287-1 [6]).

This requirement applies to all interfaces, not just those used for internetworking.

Table 19-1 defines which versions of TC are the minimum versions required to support the defined IN-CAP interfaces:

Table 1219-1: Minimum TC requirements for CAP interfaces

	Interface	IN CS2			
gsm	SSF - gsmSCF	Blue Book (note)			
gsmSCF - gsmSRF		Blue Book (note)			
Note:		needs to be indicated, then			
	ETS 300 287-1 [6] is the minimum version				
required.					

12.1.1 Common procedures

This subclause defines the procedures and mapping which apply between CAP and TC to be used in the absence of specific procedures and mapping instructions for the specific CAP interfaces as defined in subsequent subclauses.

12.1.1.1 Normal procedures

This subclause describes the procedures and TCAP primitives that shall be used for transmitting messages between AEs under normal operation.

The CAP, as TC-user, uses only the structured dialogue facility provided by TCAP. The following situations can occur when a message is sent between two PE:

- a dialogue shall be established: the TC-user issues a TC-BEGIN request primitive.
- a dialogue shall be maintained: the TC-user issues a TC-CONTINUE request primitive.
- a dialogue shall no longer be maintained: the TC-user issues a TC-END request primitive with either basic end or with pre-arranged end depending on the following conditions:
 - Basic End
 - In the case the dialogue is established, operations, leading to a termination of the relationship, can be transmitted by the FE with a TC-END request primitive (basic) in case the FE is not interested in the reception of any ERROR or REJECT components for these sent operations. Once the FE dialogue resources have been released, any ERROR or REJECT components received for these operations will be discarded by TC as described in ETS 300 287-1 [x].
 - In case the dialogue is established and the FE has received an operation, leading to the termination of the relationship, does not wish to continue dialogue and there is no operation to be sent, a TC-END request primitive (basic) with zero components can be sent from the FE.
 - Pre-arranged End
 - Where an entity is interested in possible ERROR or REJECT messages on response to sent operations leading to a termination of the relationship, the dialogue is ended with a TC-END request primitive

(pre-arranged end) after the last associated operation timer expires. The receiving entity can end the dialogue with a TC-END request primitive (pre-arranged end) after successful processing of these operations (i.e. the relationship is terminated).

- in general, the use of prearranged end shall be limited to the case for both communicating entities clearly recognizable that peer entity applies prearranged end. In all other cases, basic end shall be used.
- a dialogue shall not be established: for class 2 or 4 operations only the sending TC user issues a TC BEGIN request primitive and ends the dialogue locally after operation timeout by means of a prearranged end. Upon reception of the TC BEGIN indication primitive the receiving TC user shall end the dialogue locally.

12.1.1.2 Abnormal procedures

This subclause describes the procedures and TCAP primitives that shall be used for reporting abnormal situations between AEs. The error cases are defined in clause 4710.

The following primitives shall be used to report abnormal situations:

- operation errors, as defined in the CAP, are reported with TC-U-ERROR request primitive.
- rejection of a TCAP component by the TC-user shall be reported with TC-U-REJECT request primitive.
- when the FE detecting error or rejecting operation decides the termination of TC dialogue, TC-END request primitive (basic) with error or reject can be used for the termination of TC dialogue.
- when the gsmSSF <u>sor</u> the gsmSRF, or the CUSF detecting error or rejecting operation recognizes the possibility to continue dialogue, TC-CONTINUE request primitive with error or reject can be used for the continuation of TC dialogue.
- a dialogue shall be aborted by the TC-user with a TC-U-ABORT request primitive.
- on expiration of application timer TSSF or TSRF-or TCUSF, dialogue shall be terminated by means of by TC-U-ABORT primitive with an Abort reason, regardless of TCAP dialogue is established or not.

For abnormal situations detected by TCAP the same rules shall apply for reception of TC-R-REJECT indication as for transmission of TC-U-REJECT request and for transmission of TC-P-ABORT indication as for transmission of TC-U-ABORT request primitive.

The following rules shall be applied to terminate the TCAP dialogue under abnormal situations:

- in the case that abort condition is detected and TCAP dialogue is established, TCAP dialogue is terminated by TC-U-ABORT primitive with an Abort reason.
- in the case that abort condition is detected and TCAP dialogue is not established, TCAP dialogue is locally terminated by TC-U-ABORT primitive. (in the case such as application time out).

In error situations prearranged end shall not be used to terminate the TCAP dialogue. In case any AE encounters an error situation the peer entity shall be explicitly notified of the error, if possible. If from any entity"s point of view the error encountered requires the relationship to be ended, it shall close the dialogue via a TC-END request primitive with basic end or via a TC-U-ABORT request primitive, depending on whether any pending ERROR or REJECT component is to be sent or not.

In case an entity receives a TC-END indication primitive and after all components have been considered, the FSM is not in a state to terminate the relationship, an appropriate internal error should be provided.

In cases when a dialogue needs to be closed by the initiating entity before its establishment has been completed (before the first TC indication primitive to the TC-BEGIN request primitive has been received from the responding entity), the TC-user shall issue a TC-END request primitive with prearranged end or a TC-U-ABORT request primitive. The result of these primitives will be only local, any subsequent TC indication received for this dialogue will be handled according to the abnormal procedures as specified in ETS 300 287-1 [6](ETS 300 287-1 [Error! Bookmark not defined.]).

12.1.1.3 Dialogue handling

12.1.1.3.119.1.1.3.1 Dialogue establishment

The establishment of an CAP dialogue involves two application processes as described in clause 1, one that is the dialogue-initiator and one that is the dialogue-responder.

AC negotiation may not be supported in all PE and/or all networks.

This procedure is driven by the following signals:

- A TC-BEGIN request primitive from the dialogue-initiator.
- A TC-BEGIN indication primitive occurring at the responding side
- The first TC-CONTINUE indication primitive occurring at the initiating side or under specific conditions:
 - A TC-END indication primitive occurring at the initiating side
 - A TC-U-ABORT indication primitive occurring at the initiating side
 - A TC-P-ABORT indication primitive occurring at the initiating side

Sending of a TC-BEGIN request

Before issuing a TC-BEGIN request primitive, TC-USER shall store the AC-name and if present the user-information parameter.

TC-USER shall request the invocation of the associated operations using the TC-INVOKE service. See subclause <u>1912</u>.1.1.4.1 for a description of the invocation procedure.

After processing of the last invocation request, TC-USER shall issue a TC-BEGIN request primitive.

The initiator TC-USER then waits for a TC indication primitive and will not issue any other requests, except a TC-U-ABORT request or a TC-END request with the release method parameter set to "pre-arranged release".

If no TC indication primitive is expected because no dialogue is to be established according to the rules as stated in subclauses 19.1.2.1.1 and 19.1.2.1.2, TC USER will wait for the last associated TCAP operation timer to expire and issue a TC END request with the release method parameter set to "pre arranged release".

Receipt of a TC-BEGIN indication

On receipt of a TC-BEGIN indication primitive, responder TC-USER shall:

- Analyse the application-context-name if included in the primitive. If it is supported, process any other indication primitives received from TC as described in clause 1912.1.1.4.1.
- If no dialogue is to be established according to the rules as stated in subclauses 19.1.2.1.1 and 19.1.2.1.2, TC USER will wait for the last indication primitive from TC and issue a TC END request with the release method parameter set to pre arranged release.
- If the application-context-name included in the primitive is not supported, issue a TC-U-ABORT request primitive. If an alternative application context can be offered its name is included in the TC-U-ABORT request primitive.

It is for further study whether or not the application context negotiation is limited only for using the TC U ABORT primitive.

Receipt of the first TC-CONTINUE indication

On receipt of the first TC-CONTINUE indication primitive for a dialogue, TC-USER shall check the value of the application-context-name parameter. If this value matches the one used in the TC-BEGIN request primitive, TC-USER shall process the following TC component handling indication primitives as described in subclause <u>1912</u>.1.1.4.1, otherwise it shall issue a TC-U-ABORT request primitive.

It is for further study whether or not the application context negotiation is limited only for using the TC U ABORT primitive.

Receipt of a TC-END indication

On receipt of a TC-END indication primitive in the dialogue initiated state, TC-USER shall check the value of the application-context-name parameter. If this value match the one used in the TC-BEGIN request primitive, then the TC-USER shall process the following TC component handling indication primitives as described in subclause 4912.1.1.4.1.

Receipt of a TC-U-ABORT indication

Receipt of a TC-U-ABORT indication primitive is described as part of user abort procedure (see 4912.1.1.3.4.) If the abort reason is AC name not supported, the responding side may propose an alternative AC name in the TC U ABORT indication. If an alternative AC is proposed the receiving entity shall check this name and if it can be supported a new dialogue may be established.

Receipt of a TC-P-ABORT indication

Receipt of a TC-P-ABORT indication primitive is described as part of provider abort procedure (see 4912,1.1.3.5.)

12.1.1.3.219.1.1.3.2 Dialogue continuation

Once established the dialogue is said to be in a continuation phase.

Both application processes can request the transfer of CAP APDUs until one of them requests the termination of the dialogue.

Sending entity

TC-USER shall process any component handling request primitives as described in subclause 4912.1.1.4.1.

After processing the last component handling request primitive, TC-USER shall issue a TC-CONTINUE request primitive.

Receiving entity

On receipt of a TC-CONTINUE indication primitive TC-USER shall accept zero, one or several TC component handling indication primitives and process them as described in subclause <u>1912</u>.1.1.4.1.

12.1.1.3.319.1.1.3.3 Dialogue termination

Both the dialogue-initiator and the dialogue-responder have the ability to request the termination of a dialogue after it has been established when no dialogue is to be established or when a dialogue is no longer to be maintained according to the rules as stated in subclauses <u>1912</u>.1.2.1.1 and <u>1912</u>.1.2.1.2.

The dialogue termination procedure is driven by the following events:

- A TC-END request primitive
- A TC-END indication primitive

Sending of TC-END request

When the dialogue shall no longer be maintained, TC-USER shall process any component handling request primitives as described in subclause <u>1912</u>.1.1.4.1

After processing the last component handling request primitive (if any), TC-USER shall issue a TC-END request primitive with the release method parameter set to "basic end" or "prearranged release", according to the rules as stated in subclauses <u>4912</u>.1.2.1.1 and <u>4912</u>.1.2.1.2.

When no dialogue is to be established, refer to subclauses 1912.1.1.3.1.

Receipt of a TC-END indication

On receipt of a TC-END indication primitive, the TC-USER shall accept any component handling indication primitives and process them as described in subclause <u>1912</u>.1.1.4.1.

After processing the last component handling primitive all dialogue related resources are released.

12.1.1.3.419.1.1.3.4 User abort

Both the dialogue-initiator and the dialogue-responder have the ability to abort a dialogue at any time.

The user abort procedure is driven by one of the following events:

- A TC-U-ABORT request primitive
- A TC-U-ABORT indication primitive

Sending of TC-U-ABORT request

After issuing a TC-U-ABORT request primitive, all dialogue related resources are released.

Receipt of a TC-U-ABORT indication

On receipt of a TC-U-ABORT indication all dialogue related resources are released.

12.1.1.3.519.1.1.3.5 Provider abort

TC has the ability to abort a dialogue at both the dialogue-initiator side and the dialogue-responder side.

The provider abort procedure is driven by the following event:

- A TC-P-ABORT indication primitive

Receipt of a TC-P-ABORT indication

On receipt of a TC-P-ABORT indication, all dialogue related resources are released.

12.1.1.3.619.1.1.3.6 Mapping to TC dialogue primitives

The TC-UNI service is not used by CAP.

The mapping of parameters onto the TC Dialogue services is as follows:

The use of parameters of the TC-BEGIN service is as defined in subclause <u>1912</u>.1.1.3.7 with the following qualifications:

- The Destination Address parameter of the TC-BEGIN service shall be set to the CAP address of the AE which is to respond to the TC-BEGIN service.
- NOTE 1: The address used in this parameter may be mapped by SCCP address translation to one of a number of alternative AEs.
- The AC Name parameter of the TC-BEGIN service shall be set according to the specific interface being used between the initiating AE and the responding AE.
- The Originating Address parameter of the TC-BEGIN service shall be set to the unambiguous CAP address of the AE initiating the TC-BEGIN service.

The use of parameters of the TC-CONTINUE service is as defined in subclause $\underline{1912}.1.1.3.7$ with the following qualifications:

- The AC Name parameter of the TC-CONTINUE service shall be set to the value of the AC Name parameter of the TC-BEGIN service for the same Dialogue ID parameter value.
- If present, the Originating Address parameter of the TC-CONTINUE service shall be set to the unambiguous CAP address of the AE initiating the TC-CONTINUE service. This parameter is only present in the first TC-CONTINUE service after a TC-BEGIN service with the same Dialogue ID parameter value.

The use of parameters of the TC-END service is as defined in subclause 4912.1.1.3.7 with the following qualifications:

- The AC Name parameter of the TC-END service shall be set to the value of the AC Name parameter of the TC-BEGIN service for the same Dialogue ID parameter value. This parameter is only present if the TC-END service is used immediately after the TC-BEGIN service.

The use of parameters of the TC-U-ABORT service is as defined in subclause <u>1912</u>.1.1.3.7 with the following qualifications:

- The Abort Reason parameter of the TC-U-ABORT service shall be used as specified in ETS 300 287-1 [6].
- The AC Name parameter of the TC-U-ABORT service shall be set to either the value used in the TC-BEGIN service or an alternative value which can be used to establish the dialogue between the initiating AE and the responding AE.

NOTE 2: This parameter is only present if the TC-U-ABORT is the immediate response to a TC-BEGIN indication.

The use of parameters of the TC-P-ABORT service is as defined in subclause <u>1912</u>.1.1.3.7 with the following qualifications:

- The P-Abort parameter of the TC-P-ABORT service is set by TC to indicate the reason why TC aborted the dialogue. It shall take the values as defined in ETS 300 287-1 [6].

12.1.1.3.719.1.1.3.7 Default mapping to TC dialogue parameters

Dialogue Id

The value of this parameter is associated with the CAP invocation in an implementation dependent manner. This parameter uniquely identifies a specific TC dialogue to a remote CAP AE for an CAP AE.

Application-context-name

The application-context-name parameter is set according to the set of operations which need to be supported by the TC dialogue. The defined AC Names can be found in clauses 6 to $\frac{118}{2}$.

User information

[Editor's note: style to be changed from Arial to Times New Roman – from here]

This parameter may be used by both initiating and responding application processes. The receiving side may ignore this parameter if received. The User Information parameter shall be encoded in accordance with the definition provided in Q.773 (section 3.2) [x] and the definition of EXTERNAL type provided in X.690[34], with the restriction that:

- a size (1..10) constraint of SEQUENCE OF EXTERNAL;
- an Object Identifier shall always be present to identify the user information and the entity which sent it;
- a single-ASN-1-type is used for encoding.

For the use of CAP defined TC-U-Abort reason, the following ASN.1 notation applies:

CAP-U-ABORT-Data {ccitt(0) identified-organization(4) etsi(0) mobileDomain(0) gsm-Network(1) modules(3) cap-u-abort-data(56) version1(0)}

DEFINITION ::=

BEGIN

 $id\text{-}CAP\text{-}U\text{-}ABORT\text{-}Reason \ OBJECT \ IDENTIFIER ::= \{ccitt(0) \ identified\text{-}organization(4) \ etsi(0) \ mobileDomain(0) \ gsm\text{-}Network(1) \ AS(1) \ cap\text{-}u\text{-}abort\text{-}reason(2) \ version1(0)\}$

cAP-U-ABORT-Reason-Abstract-Syntax ABSTRACT-SYNTAX ::= {CAP-U-ABORT-REASON IDENTIFIED BY id-CAP-U-ABORT-Reason}

CAP-U-ABORT-REASON ::= ENUMERATED {

no-reason-given(1),

application-timer-expired(2),

not-allowed-procedures(3),

```
abnormal-processing(4),
congestion(5)
}
```

- -- application-timer-expired shall be set when application timer (e.g. Tssf) is expired.
- -- not-allowed-fsm-procedures shall be set when received signal is not allowed in CAP procedures.
- -- For example, when class4 operation is received from SCF and the operation is not allowed in SSF FSM
- -- (SSF FSM cannot continue state transition). (e.g. ReleaseCall operation received in Waiting for End of
- -- Temporary Connection state.)
- -- abnormal-processing shall be set when abnormal procedures occur at entity action.
- -- congestion shall be set when requested resource is unavailable due to congestion at TC user (CAP) level.
- -- no-reason-given shall be set when any other reasons above do not apply

END -- of CAP-U-ABORT-Data

[Editor's note: style to be changed from Arial to Times New Roman – to here]

Component present

This parameter is used by TC-USER as described in ETS 300 287-1 [6].

Termination

Quality of service

The quality of service of TC request primitives is set by the TC-USER to the following value:

- Sequencing requested
- return option, this parameter is set by TC-USER in an implementation dependent manner

12.1.1.4 Component handling

12.1.1.4.1<u>19.1.1.4.1</u> Procedures for CAP operations

This subclause describes the procedures for CAP operations.

Operation invocation

TC-USER shall build an operation argument from the parameters received and request the invocation of the associated operation using the TC-INVOKE procedure. If a linked ID parameter is inserted in the primitive this indicates a child operation and implies that the operation is linked to a parent operation.

Operation invocation receipt

On receipt of a TC-INVOKE indication primitive, TC-USER shall

- If the operation code does not correspond to an operation supported by the application-context, request the transfer of a reject component using the TC-U-REJECT request primitive, with the appropriate problem code (unrecognized operation);
- If a linked ID is included, perform the following checks: If the operation referred to by the linked ID does not allow linked operations or if the operation code does not correspond to a permitted linked operation, or if the

parent operation invocation is not active, issue a TC-U-REJECT request primitive with the appropriate problem code (linked response unexpected or unexpected linked operation);

- If the type of the argument is not the one defined for the operation, request the transfer of a reject component using the TC-U-REJECT request primitive, with the appropriate problem code (mistyped parameter);
- if the operation cannot be invoked because the CAP related dialogue is about to be released, requests the transfer of the reject component using the TC-U-REJECT request primitive with the problem code (Initiating Release);
- if sufficient CAP related resources are not available to perform the requested operation, request the transfer of a reject component using the TC-U-REJECT request primitive with the problem code (Resource Limitation);
- Otherwise, accept the TC-INVOKE indication primitive. If the operation is to be user confirmed, TC-USER waits for the corresponding response.

Operation Response

For user confirmed operations, TC-USER shall:

- If no error indication is included in the response to a class 1 or 3 operation, construct a result information element from the parameters received and request its transfer using the TC-RESULT-L service.
- If an error indication is included in the response to a class 1 or 2 operation, construct an error parameter from the parameters received and request its transfer using the TC-U-ERROR request primitive.

Receipt of a response

On receipt of a TC-RESULT-NL indication, TC-USER shall:

- Request the transfer of a reject component using the TC-U-REJECT request primitive, with the appropriate problem code (mistyped parameter).

On receipt of a TC-RESULT-L indication, TC-USER shall:

- if the type of the result parameter is not the one defined for the result of this operation, request the transfer of a reject component using the TC-U-REJECT request primitive, with the appropriate problem code (mistyped parameter);
- otherwise, accept the TC-RESULT-L indication primitive.

On receipt of a TC-U-ERROR indication, TC-USER shall:

- if the error code is not defined for the TC-USER or is not one associated with the operation referred to by the invoke ID, request the transfer of a reject component using the TC-U-REJECT request primitive, with the appropriate problem code (unrecognized error or unexpected error);
- if the type of the error parameter is not the one defined for this error, request the transfer of a reject component using the TC-U-REJECT request primitive, with the appropriate problem code (mistyped parameter);
- Otherwise, accept the TC-U-ERROR indication primitive.

On receipt of a TC-U-REJECT indication primitive which affects a pending operation, TC-USER shall:

- accept the TC-U-REJECT indication primitive.

On receipt of a TC-L-REJECT indicating return result problem, return error unexpected, TC-USER shall inform the application process.

On receipt of a TC-L-REJECT indicating return error problem, return error unexpected, TC-USER shall inform the application process.

This event occurs when the local TC detects a protocol error in an incoming component which affects an operation.

When the problem code indicates a general problem, it is considered that the event cannot be related to an active operation even if the invoke Id is provided by TC. This is because it is unclear whether the invoke Id refers to a local or remote invocation. The behaviour of TC-USER in such a case is described in the subclause headed other events.

On receipt of a TC-L-CANCEL indication, the TC-USER shall:

- if the associated operation is a class 1 operation, inform the application process;
- if the associated operation is a class 2 operation and no linked operations are defined for this operation, ignore the primitive;
- if the associated operation is a class 2 operation and has linked operations but none of them has been invoked, inform the application process;
- if the associated operation is a class 2 operation and a linked operation invocation has already been received in response to this operation, ignore the primitive;
- if the associated operation is a class 3 operation, inform the application process;
- if the associated operation is a class 4 operation, ignore the primitive;

Other events

This subclause describes the behaviour of TC-USER on receipt of a component handling indication primitive which cannot be related to any operation or which does not affect a pending one.

On receipt of a TC-U-REJECT indication primitive which does not affect an active operation (i.e. indicating a return result or return error problem), it is up to the application process to abort, continue or terminate the dialogue, if not already terminated by the sending application process according to the rules as stated in subclause <u>1912</u>.1.2.1.2. This is also applicable for invoke problems related to a class 4 linked operation.

On receipt of a TC-R-REJECT indication (i.e. when a protocol error has been detected by the peer TC entity) which does not affect an active operation, it is up to the application process to abort, continue or terminate the dialogue, if not already terminated by the sending application process according to the rules as stated in subclause <u>1912</u>.1.2.1.2.

On receipt of a TC-L-REJECT indication primitive (i.e. when a protocol error has been detected by the local TC entity) which cannot be related to an active operation, it is up to the application process to continue, or to terminate the dialogue and implicitly trigger the transmission of the reject component or to abort the dialogue.

On receipt of a TC-NOTICE indication primitive, which informs the TC-USER that a message cannot be delivered by the Network Layer, it is for the application process to decide whether to terminate the dialogue or retry.

This primitive can only occur if the Return Option has been set (see clause 1912.1.1.3.6).

12.1.1.4.219.1.1.4.2 Mapping to TC component primitives

The mapping of parameters onto the TC Component services is as follows:

The TC-U-CANCEL service is not used.

The TC-RESULT-NL service is not used.

The use of parameters of the TC-INVOKE service is as defined in subclause <u>4912</u>.1.1.4.3 with the following qualifications:

- The Operation parameter of the TC-INVOKE service shall contain the *operation.&operationCode* value of the CAP operation to be invoked. The operation must be one of the valid operations supported by the negotiated AC for the TC dialogue and must be invokable by the local AE.
- The Parameters parameter of the TC-INVOKE service shall contain a value of the *operation*. & ArgumentType value for the operation being invoked, as specified by the Operation parameter.

The use of parameters of the TC-RESULT-L service is as defined in subclause <u>1912</u>.1.1.4.3 with the following qualifications:

- The Invoke Id parameter of the TC-RESULT-L service shall be set to the value of the Invoke Id parameter of the TC-INVOKE service from the remote AE to which a result is being sent.
- The Operation parameter of the TC-RESULT-L service be set to the value of the Operation parameter of the TC-INVOKE service from the remote AE which contains the same Invoke Id Parameter value.
- The Parameters parameter of the TC-RESULT-L service shall contain the *operation.&ResultType* value for the operation result, as specified by the Operation parameter.

The use of parameters of the TC-U-ERROR service is as defined in subclause <u>1912</u>.1.1.4.3 with the following qualifications:

- The Invoke Id parameter of the TC-U-ERROR service shall be set to the value of the Invoke Id parameter of the TC-INVOKE service from the remote AE to which an error is being sent.
- The Error parameter of the TC-U-ERROR service shall be set to the value of the *error*.&*errorCode* of the error to be sent. It must be one of the errors which is expected for the invoked operation as defined in the *operation*.&*Errors* specification
- The Parameters parameter of the TC-U-ERROR service shall be set to the value of the *error*.&*ParameterType* of the error to be sent, as identified by the Error parameter.

The use of parameters of the TC-U-REJECT service is as defined in subclause <u>1912</u>.1.1.4.3 with the following qualifications:

- The Invoke Id parameter of the TC-U-REJECT service shall be set to the Invoke Id Parameter of the TC component service from the remote AE which is being rejected.

The use of parameters of the TC-L-CANCEL service is as defined in subclause 4912.1.1.4.3.

12.1.1.4.319.1.1.4.3 Default mapping to TC component parameters

Invoke Id

This parameter is set by the sending application process. It represents the unique identity of an instance of an operation which is invoked by a AE within a specific TC dialogue. The TC dialogue is identified by the Dialogue Id parameter.

Linked Id

This parameter is set by the sending application process. It represents the Invoke Id of an operation which was received from the remote AE for a specific TC dialogue to which the operation being invoked by the local AE is to be linked. This parameter is only present if the original operation invoked by the remote AE is defined as having linked operations. The type of local operation invoked must be the same type as one of the operations defined as being linked.

Dialogue Id

The value of this parameter is associated with the CAP invocation in an implementation dependent manner. It represents the identity of the established TC dialogue which will carry the component services between the local AE and the remote AE.

Class

The value of this parameter is set according to the type of the operation to be invoked according to the operation definitions in clauses $5-\underline{6}$ through 108.

Time out

The value of this parameter is set according to the type of operation invoked.

Last component

This parameter is used as described in ETS 300 287-1 [6].

Problem code

This parameter is used as described in subclause $\frac{19}{12}$.1.1.4.1.

Abort reason

This parameter is used by TC-USER, and attributes and coding are specified by network operator.

12.1.2 gsmSSF-gsmSCF and gprsSSF-gsmSCF interfaces

12.1.2.1 Normal procedures

12.1.2.1.119.1.2.1.1 gsmSSF-to-gsmSCF messages

This subclause defines the normal procedures for TC messages from the gsmSSF to the gsmSCF.

gsmSSF-FSM related messages

A dialogue shall be established when the gsmSSF-FSM moves from the state **Idle** to the state **ActiveWaitingForInsrtuctions**. The InitialDP operation shall be transmitted in the same message.

The CAP operation InitialDP shall be sent with a TC-BEGIN request primitive.

For all other operations sent from the gsmSSF-FSM, the dialogue shall be maintained except for the following cases.

When the gsmSSF-FSM makes a non-error case state transition to the state **Idle** and there is one or more pending operation and TCAP dialogue is established, TCAP dialogue can be terminated by TC-END primitive with component(s). When the gsmSSF sends the last EventReportBCSM, ApplyChargingReport or CallInformationReport the dialogue may be ended from the gsmSSF by a TC-END request primitive with basic end.

In the case that there is no pending operation and TCAP dialogue is established, TCAP dialogue can be terminated by TC-END primitive with zero component or prearranged end. When the gsmSSF-FSM makes a non-error case state transition to the state **Idle** and there is no operation to be sent, the dialogue is ended by means of a TC-END request primitive (basic) with zero components, or the dialogue is locally ended by means of a TC-END request primitive with prearranged end.

In the case where a call release is initiated by any other entity than an gsmSCF, the gsmSSF can end a dialogue with a TC-END request primitive with zero component or prearranged end if a TCAP dialogue is established and the gsmSSF has no pending call information requests (or pending requests which should be treated in the same way, see subclause 4912.1.1.1) nor any armed EDP.

When the gsmSSF has sent the last EventReportBCSM, ApplyChargingReport or CallInformationReport the dialogue may be ended from the gsmSCF by a TC-END request primitive with basic end.

Assisting/Hand off gsmSSF FSM related messages

A dialogue shall be established when the Assisting/Hand-off gsmSSF-FSM moves from the state **Idle** to the state **Active**. The AssistRequestInstructions operation shall be transmitted with a TC-BEGIN request primitive.

For all other operations sent from the Assisting/Hand off gsmSSF-FSM, the dialogue shall be maintained except for the following cases.

When the <u>Assisting gsmSSF-FSM</u> makes a non-error case state transition to the state **Idle** and there is one or more pending operation and TCAP dialogue is established, TCAP dialogue can be terminated by TC-END primitive with component(s). When the gsmSSF sends the last ApplyChargingReport, the dialogue may be ended from the gsmSSF by a TC-END request primitive with basic end.

In the case that there is no pending operation and TCAP dialogue is established, TCAP dialogue can be terminated by TC-END primitive with zero component or prearranged end. When the <u>Assisting gsmSSF-FSM</u> makes a non-error case state transition to the state **Idle** and there is no operation to be sent, the dialogue is ended by means of a TC-END request primitive (basic) with zero components, or the dialogue is locally ended by means of a TC-END request primitive with prearranged end.

When the gsmSSF has sent the last ApplyChargingReport, the dialogue may be ended from the gsmSCF by a TC END request primitive with basic end.

The following procedures shall be followed:

- The dialogue shall be maintained when the ActivityTest Return Result is sent.
- No dialogue shall be established when the ServiceFilteringResponse operation is sent. The operation is sent with a TC BEGIN request primitive and the dialogue is ended by means of a TC END request primitive with prearranged end.
- A dialogue shall no longer be maintained when the Return Result of the ActivateServiceFiltering operation is sent. The dialogue is ended by means of a TC END request primitive with basic end, the Return Result is transmitted with the same request.
- The dialogue is locally terminated by means of a TC-END request primitive with prearranged end, upon reception of a TC-BEGIN indication primitive with a CallGap operation.

12.2.1.219.1.2.1.2 gsmSCF-to-gsmSSF messages

This subclause defines the normal procedures for TC messages from the gsmSCF to the gsmSSF.

SCSM-FSM related messages

No dialogue shall be established when the SCSM FSM moves from state **Idle** to state **Idle** upon receipt of InitialDP operation. The operation is received with a TC BEGIN indication primitive and the dialogue is locally terminated by means of a TC END request primitive with prearranged end.

A dialogue shall be established when the SCSM-FSM moves from state **Idle** to state **Preparing gsmSSF Instructions** upon the receiptreceives of InitialDP operation for TDP-R or AssistRequestInstructions operation.

For subsequent operations sent from the SCSM-FSM, the dialogue shall be maintained except for the following cases, i.e. all other operations are sent after a dialogue was established from the gsmSSF (the gsmSCF has previously received a TC-BEGIN indication primitive with an InitialDP operation or an AssistRequestInstructions operation).

The dialogue shall no longer be maintained when the prearranged end condition is met in the gsmSCF. When the gsmSCF does not expect any messages other than possibly REJECT or ERROR messages for the operations sent and when the last associated operation timer expires, the dialogue is locally ended by means of a TC-END request primitive with prearranged end.

Alternatively, the sending of operations, leading to the termination of the relationship, by means of a TC-END request primitive (basic end) is possible.

SCME-FSM related messages

The operations sent from the SCME-FSM shall be issued according to the following procedures:

- The dialogue shall be maintained when the ActivityTest operation is sent.
- A dialogue shall not be established when a CallGap operation is sent without using a SCSM associated dialogue.
 The operation is sent using a TC-BEGIN request primitive and the dialogue is terminated with a prearranged end
- For sending one or more CallGap operations, the SCME FSM may use an existing SCSM FSM associated dialogue which was initiated by a gsmSSF-FSM (i.e. established for the transmission of the InitialDP operation). The dialogue shall be maintained and the CallGap operation(s) shall be sent with the first response of the SCSM FSM to the InitialDP operation.
- A dialogue shall be established when an ActivateServiceFiltering operation is sent. The operation shall be transmitted with a TC BEGIN request primitive.
- The dialogue is locally terminated upon reception of a ServiceFilteringResponse operation using a TC END request primitive with prearranged end.

12.1.3 gsmSSF/gprsSSF-to-gsmSCF SMS related messages

A dialogue shall be established when the gsmSSF/gprsSSF has finalised trigger processing and moves to the state **Waiting for Instructions**. The relevant CAP operation, which can only be the <u>InitialSMSEventInitialDPSMS</u> operation, shall be transmitted in the same message.

For all other operations sent from the gsmSSF/gprsSSF, the dialogue shall be maintained.

The dialogue shall no longer be maintained when the prearranged end condition is met in the gsmSSF/gprsSSF. When the gsmSSF/gprsSSF makes a state transition to the state **Idle**, the dialogue is locally ended by means of a TC-END request primitive with prearranged end.

When the gsmSSF/gprsSSF has sent the last EventReportSMS operation the dialogue may be ended from the gsmSCF by a TC-END request primitive with basic end. The gsmSSF/gprsSSF has option to send last CAP operation in TC-END or to send a separate TC-END with zero components.

12.1.4 gsmSCF-to-gsmSSF/gprsSSF SMS related messages

All operations are sent after a dialogue was established from the gsmSSF/gprsSSF (the gsmSCF has previously received a TC-BEGIN indication primitive with an InitialSMSEvent operation).

The dialogue shall no longer be maintained when the prearranged end condition is met in the gsmSCF. When the gsmSCF does not expect any messages other than possibly REJECT or ERROR messages for the operations sent and when the last associated operation timer expires, the dialogue is locally ended by means of a TC-END request primitive with prearranged end.

Alternatively, the sending of operations, leading to the termination of the control relationship, by means of a TC-END request primitive (basic end) is possible.

12.1.4.1.119.1.2.1.3 Use of dialogue handling services

Dialogue handling services are used to trigger the sending of the APDUs associated with the operations involved in the CAP packages.

Component grouping is performed under the control of the application-process through an appropriate usage of the TC-BEGIN and TC-CONTINUE service.

The TC-END service is solely used to support the dialogue closing procedure (i.e it is never used to trigger the sending of components).

On receipt of an empty TC-CONTINUE.req primitive, the FE should ignore the primitive.

On receipt of an TC-END.req with a CAP request, the FE should not perform the request and consider the requested TC-END service as a dialogue closing procedure. The dialogue is then terminated (see clause <u>1912</u>.1.1.1).

It is an application-process responsibility to provide in the TC-BEGIN-req primitive a destination address which can be used by the underlying SCCP to route the message to the proper FE if this FE is addressed through the SS7 network.

The pre-arranged end can be used.

12.1.4.2 Abnormal procedures

The following procedures also apply to the gsmSCF-gsmSRF-and gsmSCF-CUSF interfaces.

12.1.4.2.119.1.2.2.1 gsmSCF-to-gsmSSF/gsmSRF messages

Considering that gsmSSF, and gsmSRF, and CUSF do not have the logic to recover from error cases detected on the gsmSCF-gsmSSF/gsmSRF/CUSF interface, the following shall apply:

- Operation errors and rejection of TCAP components shall be transmitted to the gsmSSF and, respectively, the gsmSRF, and the CUSF with a TC-END request primitive, basic end.

If, in violation of the above procedure, an ERROR or REJECT component is received with a TC-CONTINUE indication primitive, the gsmSSF and, respectively, the gsmSRF and the CUSF shall abort the dialogue with a TC-U-ABORT request primitive.

In the case of the gsmSSF relay, it is for further study how to map messages to ROSE capability of bearer signalling system between the gsmSSF and the gsmSRF, and what services are assumed from ROSE.

12.1.4.2.219.1.2.2.2 gsmSSF/gsmSRF/ -to-gsmSCF messages

Operation errors and rejection of TCAP components shall be transmitted to the gsmSCF according to the following rules:

- The dialogue shall be maintained when the preceding message, which contained the erroneous component, indicated that the dialogue shall be maintained. I.e. the error or reject shall be transmitted with a TC-CONTINUE request primitive if the erroneous component was received with a TC-CONTINUE indication primitive.
 - On receipt of an ERROR or REJECT component the gsmSCF decides on further processing. It may either continue, explicitly end or abort the dialogue.
- In all other situations the dialogue shall no longer be maintained. I.e. the error or reject shall be transmitted with a TC-END request primitive, basic end, if the erroneous component was received with a TC-BEGIN indication primitive.
- on expiration of application timer TSSF or TSRF, dialogue shall be terminated by means of by TC-U-ABORT primitive with an Abort reason, regardless of TCAP dialogue is established or not.

If the error processing in the gsmSSF/gsmSRF/CUSF leads to the case where the gsmSSF/gsmSRF/CUSF is not able to process further gsmSCF operations while the dialogue is to be maintained, the gsmSSF/gsmSRF/CUSF aborts the dialogue with a TC-END request primitive with basic end or a TC-U-ABORT request primitive, depending on whether any pending ERROR or REJECT component is to be sent or not.

The gsmSSF can end a dialogue with a TC-U-ABORT request primitive in case call release is initiated by any other entity then the gsmSCF and the gsmSSF has no pending call information requests (or pending requests which should be treated in the same way, i.e., ApplyCharging nor any armed EDP to notify the gsmSCF of the call release (for alternative way, see subclause <u>4912</u>.1.2.1.1).

In the case of the gsmSSF relay, it is for further study how to map messages to ROSE capability of bearer signalling system between the gsmSSF and the gsmSRF, and what services are assumed from ROSE.

The CUSF can end a dialogue with a TC U ABORT request primitive in case the association release between the user and the network is initiated by any other entity.

12.1.5 gsmSCF-to-gsmSSF/gprsSSF SMS related messages

Considering that the gsmSSF/gprsSSF does not have the logic to recover from error cases detected on the gsmSCF-gsmSSF/gprsSSF interface, the following shall apply:

- operation errors and rejection of TCAP components shall be transmitted to the gsmSSF/gprsSSF with a TC-END request primitive, basic end.

If, in violation of the above procedure, an ERROR or REJECT component is received with a TC-CONTINUE indication primitive, the gsmSSF/gprsSSF shall abort the dialogue with a TC-U-ABORT request primitive.

12.1.6 gsmSSF/gprsSSF-to-gsmSCF SMS related messages

Operation errors and rejection of TCAP components shall be transmitted to the gsmSCF according to the following rules:

the dialogue shall be maintained when the preceding message, which contained the erroneous component, indicated that the dialogue shall be maintained. I.e. the error or reject shall be transmitted with a TC-CONTINUE request primitive if the erroneous component was received with a TC-CONTINUE indication primitive;

 on receipt of an ERROR or REJECT component the gsmSCF decides on further processing. It may either continue, explicitly end or abort the dialogue;

If the error processing in the gsmSSF/gprsSSF leads to the case where the gsmSSF/gprsSSF is not able to process further gsmSCF operations while the dialogue is to be maintained, the gsmSSF/gprsSSF aborts the dialogue with a TC-U-ABORT request primitive.

The gsmSSF/gprsSSF aborts a dialogue with a TC-U-ABORT request primitive if release is initiated by any other entity than the gsmSCF and the gsmSSF/gprsSSF has no armed EDPs to notify the gsmSCF.

12.1.6.1.119.1.2.2.3 Use of dialogue handling services

On receipt of a TC-U-REJECT.ind in the FE, this primitive should be ignored. It is up to the application process to abort, continue or terminate the dialogue, if not already terminated by the sending application process according to the rules as stated in clause 1912.1.1.2. This is also applicable for invoke problems related to a class 4 linked operation.

A TC-U-REJECT.req should be sent followed by a TC-CONTINUE.req.

On receipt of a TC-R-REJECT.ind in the FE, this primitive should be ignored. It is up to the application process to abort, continue or terminate the dialogue, if not already terminated by the sending application process according to the rules as stated in clause 4912.1.1.2. This is also applicable for invoke problems related to a class 4 linked operation.

On receipt of a TC-L-REJECT indication primitive (i.e. when a protocol error has been detected by the local TC entity) which cannot be related to an active operation, it is up to the application process to continue or to terminate the dialogue and implicitly trigger the transmission of the reject component or to abort the dialogue.

On receipt of a TC-NOTICE indication the TC-USER is informed that a message cannot be delivered by the Network Layer. It occurs if the Return Option has been set (see subclause <u>1912</u>.1.1.3.7). It is for the application process to decide whether to terminate the dialogue or retry.

The application-process is the sole user of the TC-P-ABORT service and TC-NOTICE service.

The receipt of a TC-U-ABORT-Ind or TC-P-ABORT-Ind on a dialogue terminates all request processing.

12.1.6.2 Dialogue handling

12.1.6.2.1 19.1.2.3.1	Dialogue establishment
12.1.6.2.2 19.1.2.3.2	Dialogue continuation
12.1.6.2.3 19.1.2.3.3	Dialogue termination
12.1.6.2.4 19.1.2.3.4	User abort
12.1.6.2.5 19.1.2.3.5	Provider abort

12.1.6.2.619.1.2.3.6 Mapping to TC dialogue primitives

The gsmSSF-gsmSCF IN services can be mapped onto TC services. This subclause defines the mapping of the gsmSSF-gsmSCF IN services onto the services of the TC dialogue handling services defined in ETS 300 287-1 [6].

- a) The TC-BEGIN service is used to invoke the operations of the gsmSCF-gsmSSF connection packages as defined in clause 5.6.
- b) The TC-CONTINUE service is used to report the success of the operations invoked in a TC-BEGIN service and to invoke or respond to any other operations.
- c) The TC-U-ABORT service is used to report the failure of operations of the connection pactages packages as defined in clause 56.

The mapping of the parameters onto the TC-BEGIN primitive is defined in subclause <u>1912</u>.1.1.3.6 with the following qualifications:

The AC Name parameter shall take the value of the application-context-name field of the
 es2ssfcapgsmssf-scfGenericAC, or es2ssfcapgsmssf-scfAssistHandoffAC or
 es2ssf-scfServiceManagementAC-object if the initiating AE is a gsmSSF-orthe cs2scf-ssfGenericAC,
 es2scf-ssfTraffieManagementAC, cs2scf-ssfServiceManagementAC or cs2scf-ssfTriggerManagementAC
 object if the originating AE is a gsmSCF.

The mapping of the parameters onto the TC-CONTINUE primitive is defined in subclause 4912.1.1.3.6.

The mapping of the parameters onto the TC-U-ABORT primitive is defined in subclause <u>1912</u>.1.1.3.6 with the following qualifications:

- The Application-Context-Name parameter shall be used as specified in ETS 300 287-1 [6]. When the responding AE refuses a dialogue because the application-context-name it receives is not supported, this parameter shall have the value of the application-context-name field of the es2ssfcapgsmssf-scfGenericAC-or es2ssfcapgsmssf-scfAssistHandoffAC, es2ssf-scfServiceManagementAC or es2scf-ssfGenericAC-object if the responding AE is a gsmSCF-or the, es2scf-ssfTrafficManagementAC, es2scf-ssfServiceManagementAC or es2scf-ssfTriggerManagementAC object if the responding AE is a gsmSSF.

The use of the parameters of the TC-END service is defined in subclause 1912.1.1.3.6.

12.1.6.3 Component Handling

12.1.6.3.119.1.2.4.1 Procedures for CAP operations

The CAP ASEs are users of the TC component handling services except for the TC-L-REJECT and TC-L-CANCEL services which are used by the application-process. Receipt of a TC-L-REJECT-Ind leads the application-process to abandon the dialogue (i.e. it issues a TC-U-ABORT-Request primitive).

The TC-U-CANCEL service is never used.

12.1.6.3.219.1.2.4.2 Mapping to TC component parameters

The gsmSSF-gsmSCF IN ASE services are mapped onto the TC component handling services. The mapping of operations and errors onto TC services is defined in subclause <u>1912</u>.1.1.4.2 with the following qualifications:

The timeout parameter of the TC-INVOKE-Req primitives is set according to clause 6.

12.1.7 gsmSCF-gsmSRF interface

12.1.7.1 Normal procedures

12.1.7.1.119.1.3.1.1SCF-to/from-gsmSRF messages

A dialogue is established when the gsmSRF sends an AssistRequestInstructions operation to the gsmSCF. For all other operations sent to/from the gsmSRF, the dialogue shall be maintained.

In the case that there is no pending operation and TCAP dialogue is established, TCAP dialogue can be terminated by TC-END primitive with zero component. When the SCSM makes a non-error case state transition to end user interaction and there is no operation to be sent, the dialogue is ended by means of a TC-END request primitive (basic) with zero components.

The dialogue shall no longer be maintained when sending the SpecialisedResourceReport operation for PlayAnnoucement with disconnection from the gsmSRF set to true or Return Result of the PromptAndCollectUserInformation with disconnection from the gsmSRF set to true with disconnection from the gsmSRF set to true. The dialogues is ended by means of a TC-END request primitive with basic end, and the one of above operations is transmitted with the same request.

Regardless of whether pending operation exists or not, when the SRSM-FSM is informed of the disconnection of bearer connection (in the case of gsmSCF initiated disconnection or call abandon from call party) and dialogue is established, the dialogue is ended by means of a TC-END request primitive (basic) with zero components or TC-END request primitive (prearranged end).

The dialogue shall no longer be maintained when the prearranged end condition is met in the gsmSRF. When the SRSM-FSM is informed the disconnection of bearer connection and TCAP dialogue is not established, TCAP dialogue is locally terminated by TC-END primitive with prearranged end.

When the gsmSCF does not expect any messages other than possibly REJECT or ERROR messages for the operations sent and when the last associated operation timer expires, the dialogue is locally ended by means of a TC-END request primitive with prearranged end. Alternatively, the sending of operations, leading to the termination of the relationship, by means of a TC-END request primitive (basic end) is possible.

In the relay case, the gsmSRF-gsmSCF relationship uses the gsmSSF-gsmSCF TCAP dialogue. This is possible, because begin and end of the gsmSRF-gsmSCF relationship are embedded in the gsmSSF-gsmSCF relationship. gsmSRF-gsmSCF information shall be exchanged with TC-CONTINUE request primitives.

In the case of the gsmSSF relay, it is for further study how to map messages to ROSE capability of bearer signalling system between the gsmSSF and the gsmSRF, and what services are assumed from ROSE.

12.1.7.2 Abnormal procedures

12.1.7.3 Dialogue handling

12.1.7.3.119.1.3.3.1 Dialogue establishment

12.1.7.3.219.1.3.3.2 Dialogue continuation

12.1.7.3.319.1.3.3.3 Dialogue termination

12.1.7.3.419.1.3.3.4 User abort

12.1.7.3.519.1.3.3.5 Provider abort

12.1.7.3.619.1.3.3.6 Mapping to TC dialogue primitives

The gsmSCF-gsmSRF IN services can be mapped onto TC services. This subclause defines the mapping of the gsmSCF-gsmSRF IN services onto the services of the TC dialogue handling services defined in ETS 300 287-1 [6].

- a) The TC-BEGIN service is used to invoke the operations of the **gsmSRF-gsmSCF** connection packages as defined in clause $7\underline{6}$.
- b) The TC-CONTINUE service is used to report the success of the operations invoked in a TC-BEGIN service and to invoke or respond to any other operations.
- c) The TC-U-ABORT service is used to report the failure of operation of the **gsmSCF-gsmSRF** operations packages as defined in clause $7\underline{6}$.

The mapping of parameters onto the TC Dialogue services is as defined in subclause $\frac{19}{12}$.1.1.3.6 with the following qualifications:

The mapping of the parameters onto the TC-BEGIN primitive is defined in subclause <u>1912</u>.1.1.3.6 with the following qualifications:

- The AC Name parameter shall take the value of the application-context-name field of the **gsmSRF-gsmSCF-ac** object.

12.1.7.4 Component handling

12.1.7.4.119.1.3.4.1 Procedures for CAP operations

12.1.7.4.219.1.3.4.2 Mapping to TC component parameters

The mapping of parameters for the TC component services is defined in subclause $\frac{19}{12}$.1.1.4.2 with the following qualifications.

The Timeout Parameter of the TC-INVOKE service is set according to clause 76.

12.2 Services assumed from SCCP

This clause describes the services required from the SCCP that may be used by the <u>INCAMEL</u>-applications for the <u>INCAMEL</u> application <u>Protocol Part (CAP)</u> used between the gsmSSF, <u>assisting gsmSSF</u>, <u>gsmSRF, gprsSSF</u>, and gsmSCF_and <u>gsmSRF</u>, <u>SDF</u> and <u>CUSF</u>.

The following SCCP revisions are supported by CAP version 3:

- Signalling Connection Control Part, Signalling System no. 7 CCITT ('Blue Book SCCP')
- Signalling Connection Control Part, Signalling System no. 7 ITU-T Recommendation Q.711 to Q.716 ('White Book SCCP')

Note - Support of White Book SCCP at the receiving side shall be mandated from 00:01hrs, 1st July 2002(UTC).

• ANSI T1.112-1996 [x]: "American National Standards for Telecommunications— Signalling System Number 7 (SS7) — Signalling Connection Control Part (SCCP)".

When CAP uses White Book SCCP to send a message, and SCCP segments the message into one or more XUDT messages, then the transmission of this message may fail.

Failure will occur when the destination SCCP, or any intermediate SCCP, does not support White Book SCCP.

Support of ANSI T1.112 SCCP applies only to PLMNs in North America. Interworking between a PLMN in North America and a PLMN outside North America will involve a STP to translate between ANSI SCCP and ITU-T/CCITT SCCP.

12.2.1 Normal procedures

The SCCP forms the link between the TC and the MTP and provides (in conjunction with the MTP) the network services for the <a href="https://example.com/links-network-

12.2.2 Service functions from SCCP

12.2.2.1 SCCP connectionless seervices

The services described are those given in the SCCP [2]ITU-T recommendations Q.711 to Q.716 and ETS 300 009 1 (SCCP User Guide)[3]-should be consulted to identify possible interworking and compatibility issues between the different SCCP versions.

The following Connection-less services are expected from the SCCP:

- (a) Network Addressing to enable signalling connections between SCCP users,
- (b) Sequence Control to enable the SCCP users to invoke sequence guaranteed or sequence not guaranteed options for a given stream of messages to the same destination,
- (c) Segmentation/reassembly of large user messages (only for 'White Book SCCP'),

- (d) Return Option to enable the SCCP users to invoke "discard message on error" or "return message on error" for a given message not able to be delivered by the SCCP to the destination SCCP user, due to routeing or segmentation/re-assembly failure.
- (e) Congestion control

The primitives used for the above services are given below.

The N-UNITDATA request and N-UNITDATA indication primitives are used to send and receive data. The parameters of these primitives include the Called and Calling Addresses, Sequence Control, Return Option and User Data with the addressing parameters always mandatory.

The N-NOTICE indication primitive is used to return undelivered data if return option is set and a routeing/segmentation error occurs.

12.2.2.1.1 Sub-System Number (SSN)

The use of SSN is a network operator option and values for intra-PLMN usage are network specific. A CAP SSN has been reserved for inter-PLMN use, as defined in 3G TS 23.003[x].

12.2.2.1.112.2.2.1.219.2.2.1.1 Addressing

The addressing elements consist of information contained within the Calling and the Called Party Addresses which are sent by the application to the lower layers.

The application expects the SCCP to route messages by either (a) the use of the Destination Point Code (DPC) plus the Subsystem Number (SSN), or (b) the use of the GT plus optionally the SSN. The application also specifies to the lower layer whether to route the message on the DPC or the GT.

Method (a) above may be used when the application is aware of the destination point code and the destination SSN located at that point code to which the message is to be delivered. Within a national network different SSNs, according to ETS 300 009 1 [3]ITU-T SCCP recommendation Q.713[x], may be allocated for the different network specific applications, e.g. a SSN may be allocated for a gsmSCF functionality.

Method (b) above may be used when a message is to be delivered to a SCCP-user which can be identified by the combination of the elements within the GT. An example of the use of this method is when messages have to be delivered between different networks. This method may be used since the originating network is unaware of the point code and SSN's allocations within the destination network. The network that determines the end-node to which the message is to be delivered has to perform a GT Translation to derive the destination Point Code and the SSN. If optionally the original address contained the SSN, then this may be used as the destination SSN, or the translation may, if required, provide an appropriate new SSN. Where the destination node is in another network (and is not the gateway node) then the application populates the SSN field with either the SSN in use at the destination or zero.

When GT is used for addressing, the <u>IN-CAMEL</u> application expects that the SCCP supports the following elements as defined in <u>ITU-T SCCP recommendation Q.713[x]ETS 300 009-1 [3]</u>:

Address Indicator:

The application will set this indicator to indicate one or any combination of the elements signalling point code, GT, subsystem number in the address information octets.

GT Indicator:

This indicator specifies the method employed for the formatting of the address information. There are four values (1 to 4), for example, the value 4 indicates that the format includes the numbering plan, the nature of the address indicator and the translation type. The format with the indicator value 4 is always used for internetwork connections.

Translation Type:

The Translation Types are defined within ITU-T SCCP recommendation Q.713[x]ETS 300 009 1 [3].

Numbering Plan:

(1) The *proposed*" generic numbering plan" is described within the <u>ITU-T SCCP recommendation Q.713[x] SCCP</u> <u>ETS 300 009 1 [3]</u>. This numbering plan identifies the SCCP nodes or SCCP subsystems unambiguously such

that messages may be efficiently routed within one or more networks, and is particularly useful when used in the Calling Address for the sending of a response message back to the originating node. This is achieved by having an international and a national part in the generic numbering plan. For response messages the responding node analyses the international part of the generic numbering plan to determine the gateway node to which the response is to be routed. Having routed to the gateway node, the national part (which was populated within the originating network) is analysed to determine the originating node within the originating network.

- (2) A numbering plan which would define particular nodes based specifically on services is *outside the scope of IN CS2CAMEL*.
- (3) The SCCP caters for a number of other numbering plans (e.g. ISDN, Data, Telex, Mobile etc. numbering plans). The whole range catered for is shown in [2]. These may be used by IN CAMEL applications if deemed suitable.

Encoding Scheme:

This identifies the encoding scheme employed by the application and is generally BCD encoded with odd or even number of digits.

GT Address Information:

These are the actual address digits supplied by the application and may be BCD digits or encoded as indicated by the encoding scheme.

The network provider must ensure that any change of GT value during translation preserves any CAP specific information contained in the initial GT value.

This requirement applies to all interfaces, not just those used for internetworking.

If *route on SSN* is to be supported from the originating node then a <u>ITU-T</u> non-zero internationally standardized SSN is required for international internetworking.

In the absence of a <u>ITU-T</u> standardized non-zero SSN for CAP services, the use of *route on GT* is mandatory from the origin node to the network containing the destination node.

The version of SCCP used to support CAP operations shall be at least ITU T White Book 1992.

When the SCCP of CCITT Signalling System No. 7 is used ,the format and coding of address parameters carried by the SCCP for that purpose shall comply with ITU-T Recommendation Q.713[x] with the following restrictions:

1) Intra-PLMN addressing

For communication between entities within the same PLMN, the use of SCCP addressing is network specific, and method (a) and (b) are both applicable.

2) Inter-PLMN addressing

method (b) with the mandatory SSN is only applicable with the following format:

i) Called Party Address

- SSN indicator = a standardised SSN shall be used. The SSN used shall be that specified for CAP in 3G TS 23.003[x];
- Point Code indicator = 0;
- Global title indicator = 0100 (Global title includes translation type, numbering plan, encoding scheme and nature of address indicator);
- Translation type = 0 (Not used);
- Routing indicator = 0 (Routing on global title);

—The format is also described in the table below (for NP=1, NAI=4):

<u>8</u>	<u>7</u>	<u>6</u>	<u>5</u>	4	3	2	1	
0	RI = 0	GTI = 4	(0100)			SSNI = 1	PCI = 0	Octet 1
SSN = a value for CAP as specified in 3G TS 23.003						Octet 2		
Translation type = 0						Octet 3		
Numl	pering plan =	1 (E.164)		Encodi	ng scheme = 1	or 2		Octet 4

Nature of address indicator = 4 (International)						
Country code digit 2 (if present)	Country code digit 1	Octet 6				
National Destination Code (NDC) Digit 1	Country code digit 3 (if present)	Octet 7				
NDC digit 3 (if present)	NDC digit 2 (if present)	Octet 8				
NDC digit 5 (if present)	NDC digit 4 (if present)	Octet 9				
Equipment idntification digit 2	Equipment idntification digit 1	Octet 10				
<u></u>	<u></u>	<u></u>				
_filler = 0 (if needed)	Equipment idntification digit m	Octet n				

Note - Country code, National Destination Code, and SN(equipment id) are provided as example, so each digit may differ for each Inter-PLMN addressing case. (e.g., there is a case where only CC digit 1 shall be used). See ITU-T recommendation Q.713[x] for translation rules.

ii) Calling Party Address

- SSN indicator = a standardised SSN shall be used. The SSN used shall be that specified for CAP in 3G TS 23.003[x];
- Point code indicator = 0;
- Global title indicator = 0100 (Global title includes translation type, numbering plan, encoding scheme and nature of address indicator);
- Translation type = 0 (Not used);
- Routing indicator = 0 (Routing on Global Title).

The format is also described in the table below (for NP=1, NAI=4):

<u>8</u> <u>7</u> <u>6</u> <u>5</u>	<u>4</u> <u>3</u>	2	1				
0 RI = 0 GTI = 4		SSNI = 1	PCI = 0	Octet 1			
SSN = a value for CAP as specified in 3G TS 23.003							
<u>Translation type = 0</u>				Octet 3			
Numbering plan = 1 (E.164)	Encoding scheme = 1 o	<u>r 2</u>		Octet 4			
<u>0</u> Nature of address indicator = 4 (Intern	<u>ational)</u>	Octet 5					
Country code digit 2 (if present)	Country code digit 1	Octet 6					
National Destination Code (NDC) Digit 1	Country code digit 3 (if	Octet 7					
NDC digit 3 (if present)	NDC digit 2 (if present)	Octet 8					
NDC digit 5 (if present)	NDC digit 4 (if present)	Octet 9					
Equipment idntification digit 2	Equipment idntification	Octet 10					
<u></u>	<u></u>	<u></u>					
<u>filler = 0 (if needed)</u>	Equipment idntification	Octet n					

Note - Country code, National Destination Code, and SN(equipment id) are provided as example, so each digit
may differ for each Inter-PLMN addressing case. (e.g., there is a case where only CC digit 1 shall be used). See
ITU-T recommendation Q.713[x] for translation rules.

When the SCCP of ANSI Signalling System No. 7 is used, the format and coding of address parameters carried by the SCCP for the purpose of signalling transfer shall comply with ANSI Recommendation T1.112 [x] with the following restrictions:

1) Intra-PLMN addressing

For communication between entities within the same PLMN, the use of SCCP addressing is network specific.

2) Inter-PLMN addressing

- a) Called Party Address
 - SSN indicator = a standardised SSN shall be used. The SSN used shall be that specified for CAP in 3G TS 23.003[x];
 - Point Code indicator = 0;
 - Global title indicator = 0010 (Global title includes translation type);
 - the Translation Type (TT) field shall be coded according to the content of the address information as follows:

TT = 9 (decimal), if IMSI is included

TT = 14 (decimal), if MSISDN is included,

Or TT = 10 (decimal), if a Network Element address is included. (If TT=10, then Number Portability is not applicable, if TT=14, then Number Portability is applicable)

- Routing indicator = 0 (Routing on global title);

b) Calling Party Address

- SSN indicator = a standardised SSN shall be used. The SSN used shall be that specified for CAP in 3G TS 23.003[x];
- Point code indicator = 0;
- Global title indicator = 0010 (Global title includes translation type);
- the Translation Type (TT) field shall be coded according to the content of the address information as follows:

TT = 9 (decimal), if IMSI is included

TT = 14 (decimal), if MSISDN is included,

Or TT = 10 (decimal), if a Network Element address is included. (If TT=10, then Number Portability is not applicable, if TT=14, then Number Portability is applicable)

- Routing indicator = 0 (Routing on Global Title).

12.2.2.1.219.2.2.1.212.2.2.1.3 Sequence control

The application will specify whether SCCP protocol class 0 or 1 is required. Class 0 provides a basic connection-less service where the sequence of message delivery is not guaranteed. Class 1 connection-less service provides a guaranteed sequence delivery of messages (with the same called address) for a given stream of messages. Class 1 shall be requested by any application that can send more than 1 TCAP message to its peer (consecutive TR-CONTINUE) before receiving a response from its peer (TR-CONTINUE or TR-END).

On receipt of a TC-RESULT-NL indication, the TC-USER shall request the transfer of a reject component using TC-U-REJECT request primitive, with the appropriate problem code (mistyped parameter).

The return option may be used if requested by the application (Network Operator to determine).

12.2.2.1.319.2.2.1.312.2.2.1.4 Return on error

Return on Error mechanism may be required by the <u>INCAMEL</u>-applications such that the application is aware of messages that have not been delivered to the destination by the SCCP. The return option allows the return of the message that was not delivered due to routeing or segmentation/re-assembly failure back to the issuing user. This return option may be required in all segments of a long message or only in the first segment by the <u>IN-CAMEL</u> applications.

If the return option is invoked by the application and the message is not delivered then the SCCP specifies the "return reason" as specified in <u>ITU-T SCCP recommendation Q.713[x][3]</u>. The N-NOTICE primitive is used to return the undelivered message to the originating user.

12.2.2.1.420.2.2.1.412.2.2.1.6 Segmentation / reassembly

The application expects that since the SCCP can send up to 260 octets of user data (including the address information and TC-message) in a UDT message (248 octets in a XUDT message performing segmentation and congestion control), segmentation is available for long user messages.

Also the SCCP is expected to perform the reassembly function on received segmented messages and deliver the reassembled message to the user.

However, it should be noted that even though the theoretical maximum size of SCCP-user data and addresses that can be segmented by the SCCP is 3 968 octets, the SCCP-user would limit the length to about 2 560 octets to allow for the largest known addresses. Note that the application must also allow for the octets used for the TC-message in the 2 560 octets.

The IN-CAMEL application does not expect the SCCP to segment the long message into more than 16 segments.

12.2.2.1.519.2.2.1.512.2.2.1.7 Congestion control

To help control of possible congestion that might occur in the lower layers the application may assign a value to indicate the importance of the message. The use of this parameter requires the use of SCCP (1997) ITU-T Recommendations.

Also there exist other congestion control mechanisms as indicated below in SCCP Management.

These congestion control methods are network operator option in case of intra-PLMN network signalling, and shall not be used in case of inter-PLMN network signalling..

12.2.2.2 SCCP connection oriented services

The use by **IN-CAMEL** applications for the Connection-oriented services is outside the scope of **IN-CS2CAMEL**.

12.2.2.3 SCCP management

The subsystems used within the <u>IN scenarioCAMEL application</u> expect the SCCP to provide management procedures to maintain network performance by re-routeing in the event of failure of a subsystem, and in case of network congestion by use of the congestion handling procedure. These procedures have appropriate interactions with the SCCP user as described in <u>ETS 300 009 1 [3]ITU-T SCCP recommendations Q.713[x] and Q.714[x]</u>.

To achieve the above the SCCP is expected to perform the following procedures:

- Signalling point status management (which include the signalling point prohibited, signalling point allowed, signalling point congested, and local MTP availability sub procedures).
- Subsystem status management (which include the subsystem prohibited, subsystem allowed, and subsystem status test sub procedures).
- Co-ordinated state change (a procedure which allows a duplicated subsystem to be withdrawn from service without affecting the performance of the network).

These SCCP management procedures are network operator option in case of intra-PLMN network signalling, and shall not be used in case of inter-PLMN network signalling..

3GPP TSG-N2A Sophia Antipolis, France, 21 - 25 Jan 2000

Tdoc 3GPP **N2A000303**

(revision of N2000302)

	CHANGE REQUEST Please see embedded help file at the bottom of this page for instructions on how to fill in this form correctly.						
	29.078 CR 048r2 Current Version: 3.2.0						
GSM (AA.BB) or 3G	GSM (AA.BB) or 3G (AA.BBB) specification number ↑ ↑ CR number as allocated by MCC support team						
For submission to: CN#7 for approval X strategic (for SMG list expected approval meeting # here ↑ for information (for SMG use only)							
Proposed change (at least one should be r							
Source:	CN WG2 29/02/2000						
Subject:	Transfer of destination address to gsmSCF						
Work item:	CAMEL Phase 3						
Category: (only one category shall be marked with an X)	Corresponds to a correction in an earlier release Release 96 Release 97 Corresponds to a correction in an earlier release Release 97 Release 98						
Reason for change:							
Clauses affected	d: 5.1; (see 'Other Comments' below)						
Other specs affected:	Other 3G core specifications → List of CRs: Other GSM core specifications → List of CRs: MS test specifications → List of CRs: BSS test specifications → List of CRs: O&M specifications → List of CRs:						
Other comments: This CR is based on Tdoc N2-99847, presented in Visby, July 1999. This CR should have been incorporated into the draft version of 29.078 for CAMEL Phase 3. This revision has had section 11 removed due to its contents being agreed and passed on to Keijo (Nokia) to incorporate in his combined section 11 CR.							
help.doc	devide aliab have for bala and instructive and by the second of OD						

<----- double-click here for help and instructions on how to create a CR.

****First/Last Modified Section ****

5.1 Data types

```
-- The Definition of Common Data Types follows
 \begin{tabular}{ll} ${\tt CAP-datatypes} & \{{\tt ccitt}(0) \ identified-organization(4) \ ???(0) \ ???Domain(1) \ ???-network(1) \ modules(3) \ CAP-datatypes \ (50) \ version3(0) \end{tabular} 
DEFINITIONS IMPLICIT TAGS ::=
BEGIN
    tc-Messages, classes FROM CAP-object-identifiers
         {ccitt(0) identified-organization(4) ???(0) ???Domain(1) ???-network(1) module(0) CAP-
object-identifiers(17) version3(0)}
    InvokeIdType
FROM TCAPMessages tc-Messages
    EXTENSION,
        PARAMETERS-BOUND,
        SupportedExtensions {}
FROM CAP-classes classes
EventSpecificInformationBCSM {PARAMETERS-BOUND : bound} ::= CHOICE {
    routeSelectFailureSpecificInfo [2] SEQUENCE {
             failureCause
                                        [0] Cause {bound}
                                                                       OPTIONAL,
             ···
},
    oCalledPartyBusySpecificInfo
                                        [3] SEQUENCE {
             busyCause
                                        [0] Cause {bound}
                                                                       OPTIONAL,
    oNoAnswerSpecificInfo
                                        [4] SEQUENCE {
             -- no specific info defined --
    oAnswerSpecificInfo
                                        [5] SEQUENCE {
                                            CalledPartyNumber,
             destinationAddress
                                        [0] NULL
             or-Call
                                                                       OPTIONAL,
             forwardedCall
                                            NULL
                                                                       OPTIONAL,
                                        [1]
            no specific info defined
             },
    oDisconnectSpecificInfo [7] SEQUENCE { releaseCause [0] Cause {bound}
                                                                       OPTIONAL,
             },
    tBusySpecificInfo _
                                        [8] SEQUENCE {
                                        [0] Cause {bound}
                                                                       OPTIONAL.
             busyCause
             callForwarded
                                        [50] NULL
                                                                       OPTIONAL.
             },
    {\tt tNoAnswerSpecificInfo}
                                        [9] SEQUENCE {
             callForwarded
                                        [50] NULL
                                                                       OPTIONAL,
             },
    tAnswerSpecificInfo
                                        [10] SEQUENCE {
             destinationAddress
                                            CalledPartyNumber,
                                                                       OPTIONAL,
                                        [0] NULL
             forwardedCall
                                        [1] NULL
                                                                       OPTIONAL,
                no specific info defined
    tDisconnectSpecificInfo [12] SEQUENCE {
                                        [0] Cause {bound}
                                                                       OPTIONAL,
             releaseCause
             },
    }
```

3GPP TSG CN WG2 A Sophia Antipolis, France, 21-25 February 2000

Document rev of N2A000187 e.g. for 3GPP use the format TP-99xxx or for SMG, use the format P-99-xxx

			CHANGE	REQ	UES1	Pleas page	e see embedded help i for instructions on how		
			29.078	CR	052	r1	Current Versi	on: 3.2.0	
GSM (AA.BB) or	3G (AA.BBB) specifica	tion number↑		1	CR numbei	r as allocated by MCC	support team	
For submissio	ıl me	eting # here ↑		approval ormation	X	io form in our	strate non-strate	egic use or	nly)
Proposed cha	nge	e affects:	(U)SIM	ME	version or th		N / Radio	Core Network	
Source:		CN WG2					Date:	23.02.2000	
Subject:		Clarification	on CUG handlin	ng and sy	<mark>/ntactica</mark>	l error c	orrection on ASI	V.1	
Work item:		CAMEL Pha	se 3						
Category: (only one category shall be marked with an X)	F A B C D	Addition of f	nodification of fe		arlier rele	ease	X Release:	Phase 2 Release 96 Release 97 Release 98 Release 99 Release 00	X
Reason for change:		Syntactical e	error correction o	on ASN.1	l and alio	gnment	to 23.078.		
Clauses affect	ed								
Other specs affected:	N E		ifications	S	ightarrow List c $ ightarrow$ List c $ ightarrow$ List c $ ightarrow$ List c	of CRs: of CRs: of CRs:	CR 23.078-102	2r1	
<u>Other</u>									
comments:		: doub	le-click here for	help and	Linstruct	ions on	how to create a	CR	

— First modified section —

6 Circuit Switched Call Control

6.1 gsmSSF/CCF - gsmSCF Interface

6.1.1 Operations and arguments

```
CAP-gsmSSF-gsmSCF-ops-args {ccitt(0) identified-organization(4) 3GPP(???) mobileDomain(1) ???3g-
network(1) modules(3) CAP-gsmSSF-gsmSCF-ops-args (5) version3(1)}
DEFINITIONS IMPLICIT TAGS::=
BEGIN
IMPORTS
    errortypes, datatypes, operationcodes, classes, ros-InformationObjects
FROM CAP-object-identifiers
    {ccitt(0) identified-organization(4) ???(0) ???Domain(1) ???-network(1) modules(0) CAP-object-
identifiers(17) version3(0)}
    OPERATION
FROM Remote-Operations-Information-Objects ros-InformationObjects
tc-Messages, classes FROM CAP-object-identifiers
        {ccitt(0) identified-organization(4) ???(0) ???Domain(1) ???-network(1) module(0) CAP-
object-identifiers(17) version3(0)}
    InvokeIdTvpe
FROM TCAPMessages tc-Messages
    TMST.
    Ext-BasicServiceCode
\label{eq:from map-commonDataTypes } \{ \texttt{ccitt(0)} \ identified-organization(4)} \ etsi(0) \ mobile \texttt{Domain(0)} \} \\
gsm-Network(1) modules(3) map-CommonDataTypes(18) version6(6)}
    CUG-Interlock,
    LocationInformation,
    SubscriberState
FROM MAP-MS-DataTypes {ccitt(0) identified-organization(4) etsi(0) mobileDomain(0)
gsm-Network(1) modules(3) map-MS-DataTypes(11) version6(6)}
    CallReferenceNumber,
    SuppressionOfAnnouncement
FROM MAP-CH-DataTypes {ccitt(0) identified-organization(4) etsi(0) mobileDomain(0)
gsm-Network(1) modules(3) map-CH-DataTypes(13) version6(6)}
    ISDN-AddressString
FROM MAP-CommonDataTypes {ccitt identified-organization(4) etsi(0) mobileDomain(0)
gsm-Network (1) modules (3) map-CommonDataTypes (18) version6(6)}
        PARAMETERS-BOUND
FROM CAP-classes classes
ConnectArg {PARAMETERS-BOUND : bound} ::= SEQUENCE {
    destinationRoutingAddress
                                     [0] DestinationRoutingAddress {bound}.
                                                                                   OPTIONAL.
    alertingPattern
                                     [1] AlertingPattern
    originalCalledPartyID
                                      [6] OriginalCalledPartyID {bound}
                                                                                   OPTIONAL,
    extensions
                                     [10] SEQUENCE SIZE(1..bound.&numOfExtensions) OF
                                         ExtensionField {bound}
                                                                                   OPTIONAL,
    {\tt serviceInteractionIndicatorsTwo}
                                         [15] ServiceInteractionIndicatorsTwo
                                                                                   OPTIONAL,
    callingPartysCategory
                                     [28] CallingPartysCategory
                                                                                   OPTIONAL,
    redirectingPartyID
                                      [29] RedirectingPartyID {bound}
                                                                                   OPTIONAL,
    {\tt redirectionInformation}
                                     [30] RedirectionInformation
                                                                                   OPTIONAL,
    genericNumbers
                                      [14] GenericNumbers {bound}
                                                                                   OPTIONAL,
    suppressionOfAnnouncement
                                     [55] SuppressionOfAnnouncement
                                                                                   OPTIONAL,
                                      [56] OCSIApplicable
    oCSIApplicable
                                                                                   OPTIONAL,
    na-Info
                                     [57] NA-Info
                                                                                   OPTIONAL,
    cliPresentationIndicator
                                      [58] CliPresentationIndicator
                                                                                   OPTIONAL,
    connectArgExtension
                                     [59] ConnectArgExtension
                                                                                   OPTIONAL,
   na-Info is included at the discretion of the gsmSCF operator.
ConnectArgExtension
                                      ::= SEQUENCE {
    cug-Interlock
                                     [0] CugCUG-Interlock
                                                                                       OPTIONAL,
                                     [1] NULL
                                                                                   OPTIONAL,
    cuq-OutqoingAccess
```

```
ContinueWithArgumentArg {PARAMETERS-BOUND : bound} ::= SEQUENCE {
    alertingPattern
                                      [1] AlertingPattern
                                                                                      OPTIONAL,
                                      [6] SEQUENCE SIZE(1..bound.&numOfExtensions) OF
    ExtensionField {bound} serviceInteractionIndicatorsTwo [7] ServiceInteractionIndicatorsTwo
                                                                                      OPTIONAL,
                                                                                      OPTIONAL,
    originalCalledPartyID
                                      [50] OriginalCalledPartyID {bound}
                                                                                      OPTIONAL,
    callingPartysCategory
                                      [51] CallingPartysCategory
                                                                                      OPTIONAL,
    redirectingPartyID
                                      [52] RedirectingPartyID {bound}
                                                                                      OPTIONAL,
    redirectionInformation
                                 [53] RedirectionInformation
    redirection:...

genericNumbers

suppressionOfAnnouncement [55] SuppressionOfAnnouncement [56] NA-Info [57] CugCUG-Interlock
                                                                                     OPTIONAL,
                                      [54] GenericNumbers {bound}
                                                                                      OPTIONAL,
                                     [55] SuppressionOfAnnouncement
                                                                                      OPTIONAL.
                                                                                     OPTIONAL,
                                                                                          OPTIONAL.
                                                                                      OPTIONAL,
InitialDPArg {PARAMETERS-BOUND : bound} ::= SEQUENCE {
                                           [0] ServiceKey
                                           [2] CalledPartyNumber {bound}
    calledPartyNumber
                                                                                               OPTIONAL,
    callingPartyNumber
                                           [3] CallingPartyNumber {bound}
                                                                                               OPTIONAL,
                                           [5] CallingPartysCategory
    callingPartysCategory
    iPSSPCapabilities
                                           [8] IPSSPCapabilities {bound}
                                                                                               OPTIONAL,
                                           [10] LocationNumber {bound}
[12] OriginalCalledPartyID {bound}
    locationNumber
    originalCalledPartyID
                                                                                               OPTIONAL.
                                           [15] SEQUENCE SIZE(1..bound.&numOfExtensions) OF
    extensions
                                                                     ExtensionField {bound} OPTIONAL,
                                          [23] HighLayerCompatibility OPTIONAL,
    highLayerCompatibility
    additionalCallingPartyNumber
                                           [25] AdditionalCallingPartyNumber {bound}
                                                                                               OPTIONAL,
    bearerCapability
                                          [27] BearerCapability {bound}
                                                                                               OPTIONAL,
    eventTypeBCSM
                                           [28] EventTypeBCSM
                                                                                               OPTIONAL,
    redirectingPartyID
                                          [29] RedirectingPartyID {bound}
                                                                                               OPTIONAL,
    redirectionInformation
                                           [30] RedirectionInformation
                                                                                               OPTIONAL.
    serviceInteractionIndicatorsTwo [32] ServiceInteractionIndicatorsTwo
                                                                                               OPTIONAL,
                                           [50] IMSI
                                                                                               OPTIONAL,
    subscriberState
                                           [51] SubscriberState
                                                                                               OPTIONAL,
    locationInformation
                                           [52] LocationInformation
                                                                                               OPTIONAL.
    ext-basicServiceCode
                                          [53] Ext-BasicServiceCode
                                                                                               OPTIONAL,
                                                                                               OPTIONAL,
    callReferenceNumber
                                          [54] CallReferenceNumber
                                                                                               OPTIONAL,
    mscAddress
                                          [55] ISDN-AddressString
    calledPartyBCDNumber
                                          [56] CalledPartyBCDNumber
                                                                                               OPTIONAL,
                                          [57] TimeAndTimezone
                                                                                               OPTIONAL,
    timeAndTimezone
    gsm-ForwardingPending
                                          [58] NULL
                                                                                               OPTIONAL,
    initialDPArgExtension
                                          [59] InitialDPArgExtension
                                                                                               OPTIONAL,
    }
InitialDPArgExtension
                                      ::= SEQUENCE {
    naCarrierInformation
                                          [0] NACarrierInformation
                                                                                      OPTIONAL,
    gmscAddress
                                           [1] ISDN-AddressString
                                           [2] Cause
    cause
                                                                                      OPTIONAL,
                                           [5] CUG-Info
    cug-Info
    cug-Index
                                           [3<del>6</del>] CUG-Index
                                                                                      OPTIONAL,
                                                                                      OPTIONAL,
    cug-Interlock
                                           [\overline{4}] CUG-Interlock
    cug-OutgoingAccess
                                           [5] NULL
}
-- If iPSSPCapabilities is not present then this denotes that a colocated gsmSRF is not supported by the gsmSSF. If present, then the gsmSSF supports a colocated gsmSRF capable
    of playing announcements via elementaryMessageIDs and variableMessages, the playing of
   tones and the collection of DTMF digits. Other supported capabilities are explicitly
-- detailed in the IPSSPCapabilities parameter itself.
-- naCarrierInformation is included at the discretion of the gsmSSF operator.
```

— next modified section —

11.29 InitialDP procedure

...

11.29.1.1 Parameters

•••

- cug-Index

This parameter is used to select a CUG for an outgoing call at the user, or to indicate an incoming CUG call to the user.

- cug-Interlock

This parameter uniquely identifies a CUG within a network.

- cug-OutgoingAccess

This parameter indicates if the calling user has subscribed to the outgoing access inter-CUG accessibility subscription option.

3GPP TSG CN WG2 A Sophia Antipolis, France, 21-25 February 2000

Document N2A000193

e.g. for 3GPP use the format TP-99xxx or for SMG, use the format P-99-xxx

			CHANGE	REQ	UES	Please page fo			ile at the bottom of th to fill in this form con	
			29.078	CR	053		Current '	Versi	on: 3.2.0	
GSM (AA.BB) or 3G (AA.BBB) specification number ↑ ↑ CR number as allocated by MCC support team										
For submission to: CN #07			for approval X for information			strategic (for SMG use only)				
Form: CR cover sheet, version 2 for 3GPP and SMG The latest version of this form is available from: ftp://ftp.3gpp.org/Information/CR-Form-v2.doc Proposed change affects: (at least one should be marked with an X) The latest version of this form is available from: ftp://ftp.3gpp.org/Information/CR-Form-v2.doc USIM WE UTRAN / Radio Core Network X										
Source:		CN WG2					<u> </u>	Date:	07.02.2000	
Subject:		Correction	of GPRS session	descript	tion					
Work item:		CAMEL Ph	ase 3							
Category: (only one category shall be marked with an X)	F A B C D	Addition of	modification of fe		arlier rele		K Relea	ase:	Phase 2 Release 96 Release 97 Release 98 Release 99 Release 00	X
Reason for change:	The terms GPRS session, GPRS attach/detach and PDP context are used in the GPRSstandards in various contexts and ways. The current set of contributions align those terminologies to the 23.078 terminology, as this one is used most consistently.									
Clauses affected:										
Other specs affected:					CR 23.07	8-106				
Other comments:										
help.doc										

<----- double-click here for help and instructions on how to create a CR.

— First modified section —

8 GPRS Control

8.1 gsmSCF/gprsSSF operations and arguments

```
ApplyChargingGPRS
                                         ::= OPERATION
    ARGUMENT
         ApplyChargingGPRSArg
     ERRORS {
         MissingParameter |
         UnexpectedComponentSequence |
         UnexpectedParameter
         UnexpectedDataValue
         ParameterOutOfRange
         SystemFailure |
         TaskRefused
         UnknownPDPID
-- Direction gsmSSF -> gprsSCF, Timer T_{acg} -- This operation is used for interacting from the gsmSCF with the gprsSSF CSE-controlled
    GPRS session or PDP context charging mechanism.
    tariffSwitchInterval is measured in 1 second units.
ApplyChargingReportGPRS
                                         ::= OPERATION
    ARGUMENT
         ApplyChargingReportGPRSArg
     ERRORS {
         MissingParameter |
         UnexpectedComponentSequence |
         UnexpectedParameter
         UnexpectedDataValue
         ParameterOutOfRange
         SystemFailure |
         TaskRefused
         UnknownPDPID
-- Direction gprsSSF -> gsmSSF, Timer T_{agcr} -- The ApplyChargingReportGPRS operation provides the feedback from the gprsSCF to the gsmSCF
-- CSE-controlled GPRS session charging mechanism.
furnishChargingInformationGPRS {PARAMETERS-BOUND : bound} OPERATION ::= {
     ARGUMENT
                       FurnishChargingInformationGPRSArg {bound}
    RETURN RESULT
                      FALSE
    ERRORS
                  {missingParameter |
                  taskRefused
                  unexpectedComponentSequence |
                  unexpectedDataValue |
                  unexpectedParameter}
     CODE
                  opcode-furnishChargingInformationGPRS
-- Direction: gsmSCF → gprsSSF, Timer: Tfcig
-- This operation is used to request the gprsSSF to generate, register a logical record or to -- include some information in the default logical GPRS record.
-- The registered logical record is intended for off line charging of the GPRS session or PDP
```

- Next modified section -

11.7 ApplyChargingReportGPRS procedure

•••

-- context.

11.7.1.1 Parameters

- active:

This parameter indicates whether the GPRS session or PDP context is still established

..

— Next modified section —

11.12 CancelGPRS procedure

...

11.12.2 Responding entity (gprsSSF)

11.12.2.1 Normal procedure

gprsSSF precondition:

1) The gprsSSF is in the states "Waiting for Instructions" or "Monitoring".

gprsSSF postcondition:

- 1) All active requests for ApplyChargingReportGPRS have been cancelled. In case a pDPID was included only the ApplyChargingReportsGPRS and outstanding EDPs for the corresponding PDP context are cancelled.
- 2) In case the gprsSSF was in state "Monitoring" it shall return to idle if there are no other PDP contexts pending; or

In case the gprsSSF was in state "Waiting for Instructions" it will remain in that state. A subsequent GPRS session or PDP context processing operation will move the gprsSSF to state "Idle" if there are no other PDP contexts pending.

The <u>GPRS</u> session or PDP context, if in active state, is further treated by gprsSSF autonomously as a normal (non-CSE controlled) GPRS session or PDP context.

All resources allocated to the dialogue are released in case there are no more PDP contexts pending.

— Next modified section —

11.18 ContinueGPRS procedure

11.18.1 General description

This operation is used to request the gprsSSF to proceed with <u>GPRS</u> session or PDP context processing at the DP at which it previously suspended processing to await gsmSCF instructions. The gprsSSF continues processing without substituting new data from the gsmSCF.

— Next modified section —

11.24 EventReportGPRS procedure

. . .

11.24.1.1 Parameters

- gPRSEventType:

This parameter specifies the type of event that is reported.

gPRSEventSpecificInformation:
 This parameter indicates the <u>GPRS</u> session or PDP context related information specific to the event.

...

11.24.2 Invoking entity (gprsSSF)

11.24.2.1 Normal procedure

• • •

If a EDP-R is met that causes the release of a GPRS session or PDP context, all EDPs related to the <u>GPRS</u> session including all PDP contexts are disarmed and the event is reported via EventReportGPRS.

11.24.2.2 Error handling

In case the message type is request, on expiration of T_{SSF} before receiving any operation, the gprsSSF aborts the interaction with the gsmSCF and instructs the SGSN to handle the <u>GPRS</u> session or PDP context according to the default <u>GPRS</u> session and <u>PDP</u> context handling parameters of the valid CSI.

Operation related error handling is not applicable, due to class 4 operation.

— Next modified section —

11.27 FurnishChargingInformationGPRS procedure

•••

11.27.2 Responding entity (gprsSSF)

11.27.2.1 Normal procedure

...

The Logical CDRs will be associated for a given <u>GPRS</u> session or PDP context into one or more physical CDRs, as specified in 3G TS 22.105.

11.27.2.2 Error handling

Generic error handling for the operation related errors is described in Clause 8 and the TCAP services which are used for reporting operation errors are described in Clause 10.

— Next modified section —

11.30 InitialDPGPRS procedure

11.30.1 General description

This operation is sent by the gprsSSF after detection of a TDP-R in the GPRS session or PDP context state machine, to request the gsmSCF for instructions to complete the GPRS session or PDP context.

11.30.1.1 Parameters

. . .

gPRSMSClass:

This parameter contains the MS Station capabilities of the mobile subscriber for which the CAMEL service is invoked.

mSNetworkCapabilities

This parameter contains the Network Capabilities for of the GPRS session.

mSRadioAccessCapabilities

This parameter contains the Radio Access Capabilities of the MS.

...

11.30.2 Invoking entity (gprsSSF)

11.30.2.1 Normal procedure

...

A control relationship is established to the gsmSCF. The gprsSSF application timer T_{SSF} is set when the gprsSSF sends InitialDPGPRS for requesting instructions from the gsmSCF. It is used to prevent from excessive <u>GPRS</u> session or PDP context duration or volume usage.

11.30.2.2 Error handling

If the destination gsmSCF is not accessible then the gprsSSF instructs the SGSN to handle the <u>GPRS</u> session or PDP context according to the Default <u>GPRS</u> session or <u>PDP</u> context handling parameter of the valid CSI.

On expiration of T_{SSF} before receiving any operation, the gprsSSF aborts the interaction with the gsmSCF and instructs the SGSN to handle the call according to the Default <u>GPRS</u> session or <u>PDP</u> context handling parameter of the valid CSI.

If the MS abandons the establishment of a <u>GPRS</u> session or PDP context after the sending of InitialGPRSEvent, then the gprsSSF aborts the control relationship after the first response from the gsmSCF has been received.

Generic error handling for the operation related errors is described in Clause 8 and the TCAP services which are used for reporting operation errors are described in Clause 10.

— Next modified section —

11.35 ReleaseGPRS procedure

...

11.35.1.1 Parameters

GPRSCause

A number giving an indication to the gprsSSF about the reason of releasing the <u>GPRS</u> session or a specific PDP context. This may be used by gprsSSF for generating specific indications to the MS or to fill in the "cause" in the release message.

11.35.2 Responding entity (gprsSSF)

11.35.2.1 Normal procedure

gprsSSF preconditions:

1) State "Waiting for Instructions"; or State "Monitoring".

gprsSSF postcondition:

1) "Idle", after sending any outstanding ApplyGPRSChargingReport and no more PDP contexts are pending. Possible armed EDPs are ignored. All connections and resources related to the GPRS session or PDP context for the corresponding pDPID are released.

— Next modified section —

11.38 RequestReportGPRSEvent procedure

11.38.1 General description

This operation is used to request the gprsSSF to monitor for a <u>GPRS</u> session or PDP context related event (e.g., events such as PDP context establishment or detach), then send a notification back to the gsmSCF when the event is detected.

...

11.38.2 Responding entity (gprsSSF)

11.38.2.1 Normal procedure

...

gprsSSF postconditions:

- 1) The requested EDPs have been armed as indicated.
- 2) Previously requested events are monitored until ended by a transparent monitor mode, until the end of the <u>GPRS</u> session or PDP context or until the EDPs are detected.
- 3) The gprsSSF remains in the same state, unless all EDPs have been disarmed and no more ApplyChargingReportGPRS has been requested. If no more PDP contexts are pending the gprsSSF moves to the state "Idle".

— Next modified section —

11.41 ResetTimerGPRS procedure

•••

11.41.2 Responding entity (gprsSSF)

11.41.2.1 Normal procedure

gprsSSF preconditions:

- 1) GPRS Session or PDP context establishment attempt has been initiated.
- 2) GPRS Session or PDP context processing has been suspended at a DP.
- 3) The gprsSSF is in the "Waiting for Instruction" state.

- Next modified section -

11.44 SendChargingInformationGPRS Procedure

•••

11.44.2 Responding Entity (gprsSSF)

11.44.2.1 Normal Procedure

gprsSSF preconditions:

A control relationship exist between the gprsSSF and the gsmSCF.

The gprsSSF FSM is in state "Waiting for Instructions" or in state "Monitoring".

gprsSSF postconditions:

No state transition.

On receipt of this operation the gprsSSF performs actions to send the advice of charge information to the MS, provided Advice Of Charge is supported by the SGSN.

If advice of charge is to be provided to a GSM MS in conjunction with CSE control of <u>GPRS</u> session or PDP context duration or volume, then the following sequence of operations shall be sent from the gsmSCF to the gprsSSF in the following order and in the same TCAP TC-CONTINUE component:

ApplyChargingGPRS; SendChargingInformationGPRS.

These operations will be processed sequentially by the gprsSSF, in the order that they are sent by the gsmSCF. Note also that in this case parameter TariffSwitchInterval may be present in either in the ApplyChargingGPRS operation or the SendChargingInformationGPRS operation, but not in both operations. It is recommended that it shall be transported in the ApplyGPRSCharging operation.

The TariffSwitchInterval information received with either of these operations shall set the same tariff switch timer in the gprsSSF, and this duration timer shall run from the time of successful operation execution.

3GPP N2A Meeting Sofia Antipolis, France, 21-25 Feb 2000

Document N2A000287e.g. for 3GPP use the format TP-99xxx or for SMG, use the format P-99-xxx

	CHANGE REQUEST Please see embedded help file at the bottom of this page for instructions on how to fill in this form correctly.							
	29.078 CR 056r1 Current Version: 3.2.0							
GSM (AA.BB) or 3G (AA.BBB) specification number ↑ ↑ CR number as allocated by MCC support team								
For submission to: CN#7 for approval X strategic non-strategic use only) Strategic non-strategic (for SMG non-strategic use only) (for SMG non-strate								
Form: CR cover sheet, version 2 for 3GPP and SMG The latest version of this form is available from: ftp://ftp.3gpp.org/Information/CR-Form-v2.doc Proposed change affects: (at least one should be marked with an X) The latest version of this form is available from: ftp://ftp.3gpp.org/Information/CR-Form-v2.doc U)SIM ME UTRAN / Radio Core Network X								
Source:	CN WG2 25 Feb 2000							
Subject:	Increasing the parameter constants							
Work item:	CAMEL Phase 3							
Category: (only one category shall be marked with an X)	Corresponds to a correction in an earlier release Release 96 Release 97 Functional modification of feature Release 98							
Reason for change:	 (1) NUM-OF-MESSAGE-IDS: The maximum number of a list of announcements (messageIDs) is restricted by CAMEL phase 2 protocol to '5'. However this limitation is not enough in case a complex announcement menu was issued towards the caller. It is recommended to increase the maximum number to 2exp(4) = 16 (2) MAXIMUM-FOR-DIGITS: The maximum of requestable digits for the prompt and collect user information procedure is restricted by CAMEL phase 2 protocol to 16 digits (parameter minimumNbOfDigits and maximumNbOfDigits in type CollectedDigits) and indirectly limited for the PAC-Result (where type Digits is used) to 20 digits (11 minus 1 byte header information, 2 digits in 1 byte). 16 digits may be sufficient for applications, requesting an user input of a dialable number, but not so for a voucher application in a prepaid service context. A voucher ID may exceed this limit. Real applications deal e.g. with 22 Digits. It is recommended to enlarge the min/maximum digit number – to be safe - to 30. This would result either in the extension of Digit type to max length '16'. 							
Clauses affected: 5.1, 5.5								
Other specs affected:								

Other comments:

Example outlining the problem

An announcement menu may consist of 7 items 'welcome', 'You can choose among the following items', '1. Enquire your Credit Account', '2. recharge via voucher', '3. administer PIN', '4. choose language', '5. Help'.

The Cancel digit is provided.

In case the announcement has to be split into 2 operations – taking the current restriction into account – the user initiated cancel invoke would lead SSF/SRF internally (!) to repetition of the first 5 announcement parts, but not – as in the example - items 4 and 5! This may confuse the caller.

Other solutions than the simple range constraint enhancement would lead to a more complex service logic, signalling overhead and functional restrictions (e.g. cancel digit mechanism not really usable).

*** Change in the clause 5.1 Data Types ***

CR editor's note: Change for item (2)

```
CollectedDigits
                                             ::= SEQUENCE {
    minimumNbOfDigits
                            [0] INTEGER (1..30<del>16</del>)
                                                     DEFAULT 1,
    maximumNbOfDigits
                            [1] INTEGER (1..\overline{3016}),
    endOfReplyDigit
                            [2] OCTET STRING (SIZE (1..2))
                                                             OPTIONAL,
    cancelDigit
                            [3] OCTET STRING (SIZE (1..2))
                                                             OPTIONAL,
    startDigit
                            [4] OCTET STRING (SIZE (1..2))
                                                             OPTIONAL,
    firstDigitTimeOut
                            [5] INTEGER (1..127)
                                                             OPTIONAL,
    interDigitTimeOut
                            [6] INTEGER (1..127)
                                                             OPTIONAL,
                            [7] ErrorTreatment
    errorTreatment
                                                             DEFAULT stdErrorAndInfo,
    interruptableAnnInd
                            [8] BOOLEAN
                                                             DEFAULT TRUE,
    voiceInformation
                                                             DEFAULT FALSE,
                            [9] BOOLEAN
                            [10] BOOLEAN
                                                             DEFAULT FALSE
    voiceBack
```

*** Change in the clause 5.5 Class ***

CR editor's note: Change for item (1) and (2).

```
-- The following instance of the parameter bound is just an example
networkSpecificBoundSet PARAMETERS-BOUND ::=
    {\tt MINIMUM-FOR-ACH-BILLING-CHARGING}
                                                  5
                                                  177
    MAXIMUM-FOR-ACH-BILLING-CHARGING
    MINIMUM-FOR-ATTRIBUTES
                                                  2
    MAXIMUM-FOR-ATTRIBUTES
                                                  10
    MAXIMUM-FOR-BEARER-CAPABILITY
                                                  11
    MINIMUM-FOR-CALLED-PARTY-BCD-NUMBER
    MAXIMUM-FOR-CALLED-PARTY-BCD-NUMBER
                                                  41
    {\tt MINIMUM-FOR-CALLED-PARTY-NUMBER}
    MAXIMUM-FOR-CALLED-PARTY-NUMBER
                                                  12
    MINIMUM-FOR-CALLING-PARTY-NUMBER
    MAXIMUM-FOR-CALLING-PARTY-NUMBER
                                                  10
    MINIMUM-FOR-CALL-RESULT
    MAXIMUM-FOR-CALL-RESULT
                                                  24
    MINIMUM-FOR-CARRIER
    MAXIMUM-FOR-CARRIER
    MINIMUM--FOR-CAUSE
    MAXIMUM-FOR-CAUSE
    MINIMUM-FOR-DIGITS
    MAXIMUM-FOR-DIGITS
                                                  <del>11</del>16
    MINIMUM-FOR-FCI-BILLING-CHARGING
    MAXIMUM-FOR-FCI-BILLING-CHARGING
                                                  49
    MINIMUM-FOR-FCI-BILLING-CHARGING
                                                  1
    MAXIMUM-FOR-FCI-BILLING-CHARGING
                                                  40
    MINIMUM-FOR-GENERIC-NUMBER
    MAXIMUM-FOR-GENERIC-NUMBER
                                                  11
    MINIMUM-FOR-IP-SSP-CAPABILITIES
                                                  1
    MAXIMUM-FOR-IP-SSP-CAPABILITIES
                                                  4
    MINIMUM-FOR-LOCATION-NUMBER
    MAXIMUM-FOR-LOCATION-NUMBER
                                                  10
    MINIMUM-FOR-MESSAGE-CONTENT
                                                  127
    MAXIMUM-FOR-MESSAGE-CONTENT
    MINIMUM-FOR-ORIGINAL-CALLED-PARTY-ID
    MAXIMUM-FOR-ORIGINAL-CALLED-PARTY-ID
                                                  10
    MINIMUM-FOR-REDIRECTING-ID
    MAXIMUM-FOR-REDIRECTING-ID
                                                  10
    {\tt MINIMUM-FOR-gsmSCF-ID}
    MAXIMUM-FOR-gsmSCF-ID
                                                  10
    MINIMUM-FOR-SCI-BILLING-CHARGING
    MAXIMUM-FOR-SCI-BILLING-CHARGING
                                                  69
    MINIMUM-FOR-TIME-AND-TIME-ZONE
                                                  8
    MAXIMUM-FOR-TIME-AND-TIME-ZONE
    NUM-OF-BCSM-EVENT
                                                  10
    NUM-OF-EXTENSIONS
                                                  10
    NUM-OF-GENERIC-NUMBERS
    NUM-OF-INFO-ITEMS
    NUM-OF-MESSAGE-IDS
                                                  16<del>5</del>
ÉND
```

3GPP/SMG Meeting #01/00 Sophia Antipolis, France, 21-25 Feb 2000

Document N2A00306

e.g. for 3GPP use the format TP-99xxx or for SMG, use the format P-99-xxx

	СН	ANGE R	REQUE	EST Ple	ase see embedded help ge for instructions on how			
		23.078	CR 0	35r3	Current Vers	ion: 3.3.0		
GSM (AA.BB) or 3G (AA.BBB) specification number ↑ ↑ CR number as allocated by MCC support team								
For submission		for approval for information for 3GPP and SMG The latest version of			strategic (for SMG use only) m is available from: ftp://ftp.3gpp.org/Information/CR-Form-v2.doc			
Proposed change affects: (at least one should be marked with an X) (U)SIM ME UTRAN / Radio Core Network X								
Source:	CN WG2				Date:	29/02/00		
Subject:	Correction of Tra	nslation Infor	mation Fla	g in the VL	R for DTN.			
Work item:	CAMEL Phase 3							
(only one category shall be marked	F Correction A Corresponds to a B Addition of featur C Functional modification D Editorial modification	re ication of feat		release	X Release:	Phase 2 Release 96 Release 97 Release 98 Release 99 Release 00	X	
Reason for change:								
Clauses affect	ed: 4.3.6.2.1, 4.	7.2.2, 4.7.2.3	(new sect	ion)				
Other specs affected:	Other 3G core spe Other GSM core sp MS test specifications BSS test specifications O&M specifications	pecifications ons ions	→ → →	List of CRs	:			
Other comments:								

<----- double-click here for help and instructions on how to create a CR.

**** First Modified Section ****

2 Normative references

The following documents contain provisions which, through reference in this text, constitute provisions of the present document.

- References are either specific (identified by date of publication, edition number, version number, etc.) or non-specific.
- For a specific reference, subsequent revisions do not apply.
- For a non-specific reference, the latest version applies.
- A non-specific reference to an ETS shall also be taken to refer to later versions published as an EN with the same number.

[1]	GSM 01.04: "Digital cellular telecommunications system (Phase 2+); Abbreviations and acronyms".
[2]	3G TS 22.078: "Digital cellular telecommunications system (Phase 2+); Customized Applications for Mobile network Enhanced Logic (CAMEL) - Phase 3. Service description. Stage 1
[3]	3G TS 23.018: "Digital cellular telecommunications system (Phase 2+); Basic call handling; Technical realisation".
[33]	3G TS 24.008: "Digital cellular telecommunications system (Phase 2+); Mobile radio interface layer 3 specification"
[34]	3G TS 23.032: "3rd Generation Partnership Project; Technical Specification Group Core Network; Universal Geographical Area Description (GAD)"
[35]	3G TS 23.072: "Call Deflection (CD) Supplementary Service - Stage 2"

**** Next Modified Section ****

4.3.6.2.1 Translation Information Flag

A flag (The TIF-CSI) in the CAMEL Subscriber data in the HLR indicates,

-when the subscriber registers a forwarded-to number, that the HLR shall not attempt to perform any translation, number format checks, prohibited FTN checks, or call barring checks. (see 3G TS 23.082) (cf. 4.7.2).

If the flag is absent, this indicates that a translation is needed in the HLR and the usual procedure applies as defined in the current version of <u>3G TS GSM 03.82 23.082 [27]</u>. In particular, the interaction with barring services shall be performed by the HLR at the registration of the FTN.

when the subscriber invokes the Call Deflection supplementary service, A flag (TIF) in the CAMEL Subscriber data in the VLR indicates, when the subscriber registers a forwarded to number for Deflected To Numbers, that the VLR shall not attempt to perform any translation, number format checks, prohibited DTN checks, or call barring checks. (see 3G TS 23.072)ef. 4.7.2).

If the flag is absent, this indicates that a translation is needed in the VLR and the usual procedure applies as defined in the current version of <u>3G TS GSM 03.82 23.072 [35]</u>. In particular, the interaction with barring services shall be performed by the VLR at the registration of the DTN invocation of Call Deflection.

**** Next Modified Section ****

4.7.2 Call forwarding services

. .

4.7.2.2 Invocation of Call Forwarding

The functional behaviour for the invocation of the Call Forwarding supplementary service is defined in 3G TS 23.018 [3] and 3G TS 23.082. The following additional requirements apply.

When eCall fForwarding is invoked for a CAMEL subscriber with O-CSI or D-CSI, the gsmSSF shall send the FTN to the gsmSCF in the format in which it was received from the HLR. When Call Forwarding is invoked for a CAMEL subscriber with D-CSI or if a N-CSI is present in the forwarding MSC, then the FTN shall be treated as defined in section 4.2.1.2.2.

If the Service Interaction Indicators Two parameter was included in the Initial Address Message, <u>the Continue_With Argument message</u> or the Connect message, <u>these the appropriate indicator</u> shall be applied for the forwarded call.

An HLR shall not send an FTN which is not in international E.164 format to a GMSC which does not support CAMEL phase 2, i.e. if the HLR is handling a request from a GMSC for routeing information and the forwarded-to number is registered in a format other than international E.164, the service logic in the HLR shall behave as if the call forwarding is provisioned but not registered.

**** New Section ****

4.7.2.3 Invocation of Call Deflection

The functional behaviour for the invocation of the Call Deflection supplementary service is defined in 3G TS 23.018 [3] and 3G TS 23.072 [35]. The following additional requirements applyies.

When Call Deflection is invoked forby a CAMEL subscriber with O-CSI or D-CSI, the gsmSSF shall send the DTN to the gsmSCF in the format in which it was received from the MS. When Call Deflection is invoked by a CAMEL subscriber with D-CSI or if a N-CSI is present in the VMSC, then the DTN shall be treated as defined in section 4.2.1.2.2.

If the Service Interaction Indicators Two parameter was included in the Initial Address Message, the Continue With Argument message or the Connect message, the appropriate indicator shall be applied for the deflected call.

3GPP-CN2 SWGA ad hoc Meeting # Sophia Antiplois, 21-25 February 2000

Document N2A000228

CHANGE REQUEST								
		29.078	CR	058	Current Version	on: 3.2.0		
For submission	to: CN#7	for approval X for information				strategic non-strategic		
Proposed change affects: (U)SIM ME UTRAN / Radio Core Network X								
Source:	CN WG2				Date:	18-02-2000		
Subject:	User Interaction in Monitoring							
Work item:	CAMEL Ph	ase 3						
A B C	F Correction A Corresponds to a correction in an earlier release B Addition of feature C Functional modification of feature D Editorial modification X Release: Release 96 Release 97 Release 98 Release 99 X Release 00							
Reason for change:	 Three principles for User Interaction in Monitoring are presented in this CR: (1) User Interaction in Monitoring shall only take place when the gsmSSF is in the Active Phase of the Call. (2) When User Interaction in Monitoring in monitoring state terminates, the gsmSSF shall not send an Appy Charging Report to the gsmSCF. (3) Prompt and Collect User Information shall not be used during the Active Phase of the call. 							
<u>Clauses affected:</u> 11.6, 11.16, 11.23, 11.34								
Other specs affected:								
Other comments:								

*** First Modified Section ***

11.6 ApplyChargingReport procedure

11.6.1 General description

This operation is used by the gsmSSF to report charging related information to the gsmSCF as requested by the gsmSCF using the "ApplyCharging" operation.

During a connection configuration the "ApplyChargingReport" operation may be invoked on multiple occasions. For each call party and each connection configuration, the "ApplyChargingReport" operation may be used several times. Note that at least one "ApplyChargingReport" operation is to be sent at the end of the connection configuration charging process.

The charging scenarios supported by this operation are 4.1 and 4.2 (refer to to EN 301 140-5, annex B).

11.6.1.1 Parameters

- CallResult:

This parameter provides the gsmSCF with the charging related information previously requested using the ApplyCharging operation. The "CallResult" is a list, and can contain the following parameters:

timeDurationChargingResult:

This is a list, and can contain the following parameters:

- timeInformation

This is a choice of the following parameters:

timeIfNoTariffSwitch

This parameter will be present if no tariff switch has occurred since the detection of Answer for the connection to the Called Party, Temporary Connection or gsmSRF connection, otherwise it will be absent.

If present, then the elapsed time since detection of Answer is reported.

- timeIfTariffSwitch

This parameter will be present if a tariff switch has occurred since the detection of Answer for the connection to the Called Party, Temporary Connection or gsmSRF connection, otherwise it will be absent.

If present, then the parameter may contain the following information:

- timeSinceLastTariffSwitch
The elapsed time since detection of the last tariff switch is reported.

- tariffSwitchInterval

This parameter is present only if a tariff switch was detected for the connection to the Called Party, the temporary connection or the gsmSRF connection in the reported call period. If present the time interval between either the detection of the Answer event or the previous tariff switch (whichever of these events was last detected) and the last tariff switch is reported.

partyToCharge:

The "partyToCharge" parameter as received in the related ApplyCharging operation or deduced from the default value, to correlate the result to the request.

- CallActive:

This parameter indicates whether the call is still active or has been released.

11.6.2 Invoking entity (gsmSSF)

11.6.2.1 Normal procedure

gsmSSF preconditions:

- (1) A relationship exists between the gsmSSF and the gsmSCF.
- (2) A charging event has been detected that was requested by the gsmSCF via an ApplyCharging operation or a Called Party, Temporary Connection or gsmSRF disconnection event has occurred. No Apply Charging Report shall be sent to the gsmSCF if the Temporary Connection or gsmSRF disconnection event has occurred when the SSF-FSM was in Monitoring state and the call was in the Active phase.

gsmSSF postconditions:

- (1) If release of the call has occurred because the allowed call duration has been reached:
 - All outstanding EDPs shall be disarmed,
 - ApplyChargingReport shall be sent to gsmSCF followed by any outstanding CallInformationReports, if applicable,
 - The gsmSSF shall transit to the 'Idle' state
- (2) If release of the call has occurred but not because the allowed call duration has been reached:
 - If there are any outstanding EDPs or other reports then the gsmSSF shall remain in the same state, else
 - The gsmSSF shall transit to the 'Idle' state

This operation is invoked if a charging event has been detected that was requested by the gsmSCF.

11.6.2.2 Error handling

Generic error handling for the operation related errors are described in clause 17 and the TC services used for reporting operation errors are described in clause 19.

*** Next Modified Section ***

11.16 ConnectToResource procedure

11.16.1 General description

This operation is used to connect a call from the gsmSSF to a specialized resource. After successful connection to the gsmSRF, the interaction with the caller can take place. The gsmSSF relays all operations for the gsmSRF and all responses from the gsmSRF.

11.16.1.1 Parameters

resourceAddress:

This parameter identifies the physical location of the gsmSRF.

- iPRoutingAddress:

This parameter indicates the routeing address to set up a connection towards the gsmSRF.

- none:

This parameter indicates that the call party is to be connected to a predefined gsmSRF in the initial CS. It is only valid when used in a single call segment CSA.

serviceInteractionIndicatorsTwo:

This parameter contains indicators which are exchanged between SSP and SCP to resolve interactions between IN based services and network based services, respectively between different IN based services.

11.16.2 Responding entity (gsmSSF)

11.16.2.1 Normal procedure

gsmSSF precondition:

- (1) A control relationship has been established.
- (2) The SSF-FSM is in the state "Waiting for Instructions" or in the state "Monitoring". When the SSF-FSM is in state Monitoring, then the call shall be in the Active Phase.

gsmSSF postcondition:

- (1) The call is switched to the gsmSRF.
- (2) A control relationship to the gsmSRF is established.
- (3) If in state "Waiting for Instructions" the FSM for the CS moves to the state "Waiting for End of User Interaction (WFI)". If necessary, T_{SSF} is set.
- (4) If in state "Monitoring" the FSM for the CS moves to the state "Waiting for End of User Interaction (MON)". If necessary, a guard timer T_{SSF} is set.
- NOTE 1: Whether the T_{SSF} is used or not in this case is network operator dependent. But it must be synchronized with $T_{SCF-gsmSSF}$ in the SCSM.
- NOTE 2: The successful connection to the gsmSRF causes a state transition in the gsmSRF FSM from "Idle" to "Connected".

11.16.2.2 Error handling

Generic error handling for the operation related errors are described in clause 17 and the TC services which are used for reporting operation errors are described in clause 19.

*** Next Modified Section ***

11.23 EstablishTemporaryConnection procedure

11.23.1 General Description

This operation is used to create a connection between an initiating gsmSSF and an assisting gsmSSF as part of a service assist procedure. It can also be used to create a connection between a gsmSSF and a gsmSRF, for the case where the gsmSRF exists in a separately addressable PE.

11.23.1.1 Parameters

- assistingSSPIPRoutingAddress:

This parameter indicates the destination address of the gsmSRF for assist procedure. The "assisting SSPIPRouting Address" may contain embedded within it, a "correlation ID" and "scfID", but only if "correlation ID" and "scfID" are not specified separately.

- correlationID:

This parameter is used by the gsmSCF to associate the "AssistRequestInstructions" from the assisting gsmSSF (or the gsmSRF) with the Request from the initiating gsmSSF. The "correlationID" is used only if the correlation id is not embedded in the "assistingSSPIPRoutingAddress". The network operators has to decide about the actual mapping of this parameter on the used signalling system.

- scfID:

See ITU-T Recommendation Q.1290 [Error! Bookmark not defined.]. The "scfID" is used only if the gsmSCF id is not embedded in the "assisting SSPIPRouting Address". The network operators has to decide about the actual mapping of this parameter on the used signalling system.

serviceInteractionIndicatorsTwo
 Indicators which are exchanged between SSP and SCP to resolve interactions between IN based services and network based services, respectively between different IN based services.

11.23.2 Responding entity (gsmSSF)

11.23.2.1 Normal procedure

gsmSSF precondition:

- (1) The SSF-FSM is in state "Waiting for Instructions" or in state "Monitoring".

 When the SSF-FSM is in state Monitoring, then the call shall be in the Active Phase.
- (2) The gsmSSF is not an assisting gsmSSF.

gsmSSF postcondition:

- (1) The gsmSSF performs the call processing actions to route the call to the assisting gsmSSF or gsmSRF according to the "assisting SSPIPRouting Address" requested by the gsmSCF.
- (2) The CS waits for end of temporary connection.
- (3) If in state "Waiting for Instructions" the FSM for the CS moves to the state "Waiting for End of Temporary Connection (WFI)". If necessary, T_{SSF} is set.
- (4) If in state"Monitoring" the FSM for the CS moves to the state"Waiting for End of Temporary Connection (MON)". If necessary, a guard timer T_{SSF} is set.

On receipt of this operation in the SSF-FSM state"Waiting for Instructions" or "Monitoring", the SSP has to perform the following actions:

- Reset the T_{SSF} (optional)

NOTE: This "optional" means that the application timer T_{SSF} is optionally set. Whether it is used or not is network operator dependent. But it must be synchronized with $T_{SCF-gsmSSF}$ in the SCSM.

- Route the call to assisting gsmSSF or gsmSRF using "assisting SSPIPR outing Address".
- The gsmSSF FSM goes to state"Waiting for End of Temporary Connection (WFI)" (e7).

On receipt of this operation in the gsmSSF FSM state"Monitoring", the SSP has to perform the following actions:

- Route the call to assisting gsmSSF or gsmSRF using assisting SSPIPRouting Address."

11.23.2.2 Error handling

Until the connection setup has been accepted (refer to ITU-T Recommendation Q.71 [Error! Bookmark not defined.]) by the assisting gsmSSF/gsmSRF, all received failure indications from the network on the ETC establishment shall be reported to the gsmSCF as ETC error ETCFailed (e.g., busy, congestion). Note that the operation timer for ETC shall be longer then the maximum allowed time for the signalling procedures to accept the connection.

Generic error handling for the operation related errors are described in clause 17 and the TC services which are used for reporting operation errors are described in clause 19.

*** Next Modified Section ***

11.33 PlayAnnouncement procedure

11.33.1 General description

This operation is used for inband interaction with a GSMuser. When used to apply user treatment to the indicated leg, the user treatment can be audible (e.g. inband tone) or visual (e.g. text displayed).

11.33.1.1 Parameters

informationToSend:

This parameter indicates an announcement, a tone or display information to be sent to the end user by the gsmSRF.

- inbandInfo:

This parameter specifies the inband information to be sent.

- messageID:

This parameter indicates the message(s) to be sent, this can be one of the following:

elementaryMessageID:

This parameter indicates a single announcement.

- text:

This parameter indicates a text to be sent. The text shall be transformed to inband information (speech) by the gsmSRF. This parameter consist of two subparameters, messageContent and attributes. The attributes of text may consist of items such as language.

- elementaryMessageIDs:

This parameter specifies a sequence of announcements.

- variableMessage:

This specifies an announcement with one or more variable parts.

- numberOfRepetitions:

This parameter indicates the maximum number of times the message shall be sent to the end-user.

- duration:

This parameter indicates the maximum time duration in seconds that the message shall be played/repeated. ZERO indicates endless repetition.

- interval:

This parameter indicates the time interval in seconds between repetitions, i.e. the time between the end of the announcement and the start of the next repetition. This parameter can only be used when the number of repetitions is > 1.

- tone:

This parameter specifies a tone to be sent to the end-user.

- toneID:

This parameter indicates the tone to be sent.

- duration:

This parameter indicates the time duration in seconds of the tone to be sent. ZERO indicates infinite duration.

- displayInformation:

This parameter indicates a text string to be sent to the end-user. This information can not be received by a PSTN end-user.

NOTE: As the current signalling systems (DSS1/ISUP) do not provide an indication whether or not information can be displayed by the user's terminal, in case of user interaction with an ISDN user two consecutive "PlayAnnouncement" operations are sent. The first contains the display information, the second contains the inband information to be sent to the user. Since the execution of the display information by the gsmSRF should take a limited amount of time, the inband information will be immediately sent by the gsmSRF to the user, in sequence with the display information.

disconnectFromIPForbidden:

This parameter indicates whether or not the gsmSRF should be disconnected from the user when all information has been sent.

requestAnnouncementComplete:
 This parameter indicates whether or not a"SpecializedResourceReport" shall be sent to the gsmSCF when all information has been sent.

11.33.2 Responding entity (gsmSRF)

11.33.2.1 Normal procedure

gsmSRF precondition:

(1) The SRSM-FSM is in the state "Connected", or in the state "User Interaction" if the gsmSRF received previously an operation from the gsmSCF..

gsmSRF postcondition:

- (1) The gsmSRF sends the information to the user as indicated by "informationToSend".
- (2) The SRSM-FSM moves to the state"User Interaction", or remains in the same state.
- (3) If all information has been sent and "RequestAnnouncementComplete" was set TRUE, the SRSM sends a "SpecializedResourceReport" operation to the gsmSCF.
- (4) If all information has been sent and "disconnectFromIPForbidden" was set FALSE, the SRSM disconnects the gsmSRF from the user.

The announcement sent to the end-user is ended in the following conditions:

- if neither duration or number Of Repetitions is specified, then the network specific announcement ending conditions shall apply; or
- if"numberOfRepetitions" is specified, when all repetitions have been sent, or
- if duration is specified, when the duration has expired. The announcement is repeated until this condition is met, or
- if "duration" and "number Of Repetitions" is specified, when one of both conditions is satisfied (whatever comes first).

The Play Announcement procedure may be used during the Active Phase of the call.

11.33.2.2 Error handling

If a Cancel operation is received before or during the processing of the operation then the operation is immediately cancelled and the error "Canceled" is reported to the invoking entity.

Generic error handling for the operation related errors are described in clause 17 and the TC services which are used for reporting operation errors are described in clause 19.

*** Next Modified Section ***

11.34 PromptAndCollectUserInformation procedure

11.34.1 General description

This operation is used to interact with a call party in order to collect information.

11.34.1.1 Parameters

- collectedInfo:
 - collectedDigits:
 - minimumNbOfDigits:

If this parameter is missing, the default value is defined to be 1. The "minimumNbOfDigits" specifies the minimum number of valid digits to be collected.

- maximumNbOfDigits:

This parameter shall always be present and specifies the maximum number of valid digits to be collected. The following applies:

"maximumNbOfDigits" \geq "minimumNbOfDigits".

- endOfReplyDigit:

This parameter indicates the digit(s) used to signal the end of input, and can be one or two digits.

In case the "maximumNbOfDigits" > "minimumNbOfDigits" the following applies:

If "endOfReplyDigit" is not present, the end of input is indicated:

- when the inter-digit timer expires; or
- when the number of valid digits received equals the "maximumNbOfDigits".

If "endOfReplyDigit" is present, the end of input is indicated:

- when the inter-digit timer expires; or
- when the end of reply digit is received; or
- when the number of valid digits received equals the "maximumNbOfDigits".

When the end of input is attained, the collected digits are sent from gsmSRF to the gsmSCF. In the case the number of valid digits received is less than the "minimumNbOfDigits" when the inter-digit timer expires or when the end of reply digit is received, the input is specified as being erroneous.

- cancelDigit:

If this parameter is present, the cancel digit(s) can be entered by the user to request a possible retry. This parameter can be one or two digits. All digits already received by the gsmSRF are discarded and the same PromptAndCollectUserInformation procedure is performed again, thus e.g. the same announcement to request user information is given to the user and information is collected. If this parameter is not present, the user is not able to request a possible retry.

- startDigit:

If this parameter is present, the start digit indicates the start of the valid digits to be collected. The digits that are received by the gsmSRF before this start digit is received, are discarded and are not considered to be valid. This parameter can be one or two digits.

If this parameter is not present, all received digits are considered to be valid.

When the end of input is attained, the collected digits are sent from gsmSRF to the gsmSCF, including the 'startDigit' if received by the gsmSRF.

- firstDigitTimeOut:

If this parameter is present, the first digit should be received by the gsmSRF before the first-digit timer expiration. If the first digit is not received before first-digit timer expiration, the input is regarded to be erroneous. After receipt of the first valid or invalid input digit, the corresponding first-digit timer is stopped.

If this parameter is not present, then the gsmSRF uses a default value for the first-digit timer.

If "startDigit" is present, the first-digit timer is stopped after the start digit is received.

interDigitTimeOut:

If this parameter is present any subsequent valid or invalid digit, should be received by the gsmSRF before the inter-digit timer expires. As a result the inter-digit timer is reset and restarted.

If a subsequent valid or invalid digit is not received before the inter-digit timer expires and the number of received valid digits is less than the "minimumNbOfDigits", the input is regarded to be unsuccessful.

If a subsequent valid or invalid digit is not received before the inter-digit timer expires and the number of received valid digits is greater than the "minimumNbOfDigits", and less than or equal to the "maximumNbOfDigits", the input is regarded to be successful.

If the "interDigitTimeOut" is not present, then the gsmSRF uses a default value for the inter-digit timer.

- errorTreatment:

This optional parameter defines what specific action should be taken by the gsmSRF in the event of error conditions occurring. The default value is stdErrorAndInfo.

- interruptableAnnInd:

This parameter is optional, where the default value is TRUE.

If this parameter is TRUE, the announcement is interrupted after the first valid or invalid digit is received by the gsmSRF. If the announcement is interrupted, a possible start-digit timer will not apply anymore. However, if the announcement has not been interrupted, a possible start-digit timer is started after the announcement has been finished.

If this parameter is present and explicitly set to FALSE, the announcement will not be interrupted after the first digit is received by the gsmSRF. The received digits during the announcement are discarded and considered to be invalid. All other specified parameters ("minimumNbOfDigits", "maximumNbOfDigits", "endOfReplyDigit", etc.) do not apply before the announcement has been finished. The possible start-digit timer is started after the announcement has been finished.

voiceInformation:

This parameter is optional, where the default value is FALSE. If the "voiceInformation" parameter is FALSE, all valid or invalid digits are entered by DTMF.

If this parameter is present and explicitly set to TRUE, the calling user is required to provide all valid or invalid information by speech. The gsmSRF will perform voice recognition and translation of the provided information into digits. A possible end of reply digit will also have to be provided by speech.

voiceBack:

This parameter is optional, where the default value is FALSE. If the "voiceBack" parameter is FALSE, no voice back information is given by the gsmSRF.

If this parameter is present and explicitly set to TRUE, the valid input digits received by the gsmSRF will be announced back to the calling user immediately after the end of input is received. The invalid input digits will not be announced back to the calling user. A possible end of reply digit is not voiced back.

- disconnectFromIPForbidden:

This parameter indicates whether the gsmSRF should initiate disconnection to the gsmSSF after the interaction has been completed. If the parameter is not present or set to TRUE, the gsmSRF shall not initiate disconnection.

- informationToSend:

This parameter indicates an announcement or tone to be sent to the end user by the gsmSRF.

- inbandInfo:

This parameter specifies the inband information to be sent.

- messageID:

This parameter indicates the message(s) to be sent, this can be one of the following:

- elementaryMessageID:

This parameter indicates a single announcement.

- text:

This parameter indicates a text to be sent. The text shall be transformed to inband information (speech) by the gsmSRF. The attributes of text may consist of items such as language.

- elementaryMessageIDs:

This parameter specifies a sequence of announcements.

- variableMessage:

This parameter specifies an announcement with one or more variable parts.

- numberOfRepetitions:

This parameter indicates the maximum number of times the message shall be sent to the end-user.

- duration:

This parameter indicates the maximum time duration in seconds that the message shall be played/repeated. ZERO indicates endless repetition.

- interval:

This parameter indicates the time interval in seconds between repetitions, i.e. the time between the end of the announcement and the start of the next repetition. This parameter can only be used when the number of repetitions is greater than one.

- tone:

This parameter specifies a tone to be sent to the end-user.

- toneID:

This parameter indicates the tone to be sent.

- duration:

This parameter indicates the time duration in seconds of the tone to be sent. ZERO indicates infinite duration

Result Parameter:

- digitsResponse:

This parameter contains the information collected from the end-user.

11.34.2 Responding entity (gsmSRF)

11.34.2.1 Normal procedure

gsmSRF precondition:

(1) The SRSM-FSM is in the state "Connected", or in state "User Interaction" if the gsmSRF received previously an operation from the gsmSCF.

gsmSRF postcondition:

- (1) The gsmSRF has sent the information to the end-user as indicated by "informationToSend".
- (2) The collected information from the end-user is sent to the gsmSCF as RETURN RESULT of the "PromptAndCollectUserInformation".
- (3) If the "disconnectFromIPForbidden" was set to FALSE, the gsmSRF initiates a bearer channel disconnect to the gsmSSF and the SRSM FSM moves to the state "Idle".
- (4) Otherwise the SRSM FSM moves to the state"User Interaction", or remains in the same state..

The announcement send to the end-user is ended in the following conditions:

- if neither "duration" or "number Of Repetitions" is specified, then the network specific announcement ending conditions shall apply; or
- if"numberOfRepetitions" is specified, when all repetitions have been sent, or
- if duration is specified, when the duration has expired. The announcement is repeated until this condition is met, or
- if "duration" and "number Of Repetitions" is specified, when one of both conditions is satisfied (whatever comes first).

The above conditions are overruled if the parameter"interruptableAnnInd" is not set to FALSE and the end-user has responded with a digit during the sending of the announcement. In this case the announcement is ended immediately. The above procedures apply only to inband information and tones send to the end-user, for "displayInformation" the end conditions are met upon sending, i.e. no interruption can occur.

The parameter "errorTreatment" specifies how the gsmSRF shall treat the error. The default value "reportErrorToSCF" means that the error shall be reported to gsmSCF by means of Return Error with "ImproperCallerResponse". The value "help" indicates that no error shall be reported to gsmSCF but assistance shall be given to the end-user in form of a network dependent default announcement (which may dependent on the context, i.e. the send message). The value "repeatPrompt" indicates that no error shall be reported to the gsmSCF but the prompt shall be repeated to the end-user. The last two procedures shall only be done once per "PromptAndCollectUserInformation" operation.

The Prompt and Collect User Information procedure shall not be used for User Interaction during the Active Phase of the call.

Note on processing "endOfInput"

The receipt of any "endOfInput" condition (e.g endOfReplyDigit, cancelDigit, firstDigitTimeout, interDigitTimeout) terminates immediately the ongoing input. In other words when e.g an endOfReplyDigit is received, the receipt of a subsequent cancelDigit will not be processed anymore.

11.34.2.2 Error handling

If a Cancel operation is received before or during the processing of the operation then the operation is immediately cancelled and the error "Canceled" is reported to the invoking entity.

Generic error handling for the operation related errors are described in clause 17, the TC services which are used for reporting operation errors are described in clause 19.

If any of the parameter restrictions are violated (e.g. minimumNbOfDigits > maximumNbOfDigits) then an operation error has occured.