3GPP TSG-T (Terminals) Meeting #27 Tokyo, Japan, 9-11 March 2005

TP-050025

Agenda Item: 6.3.3

Source: T3

CRs to TS 51.011 Title:

Approval **Document for:**

This document contains the following change requests that are approved by 3GPP TSG T3 and forwarded to 3GPP TSG T#27 for approval:

Doc-2nd- Level	Spec	CR	Rev	Rel	Subject	Cat	Ver- old	Ver- new	WI
T3-050108	51.011	035		Rel-4	Incorrect references regarding UCS2 coding	F	5.0.0	5.1.0	TEI4

3GPP TSG T WG3 Meeting #35 Barcelona, Spain, 8th – 11th February 2005

T3-050108

(revised from T3-050034)

		CHAN	GE REQ	UES	T	CR-Form-v7.1
*	51.011	CR <mark>035</mark>	жrev	- 3	Current version	^{1:} <mark>4.13.0</mark> [≇]
For H L	ELP on using this for	m. see bottom o	of this page or	look at	the pop-up text ov	ver the 業 symbols.

For <u>HELP</u>	on using this form, see bottom of this page or look at the	pop-up text over the % symbols.
Proposed chai	nge affects: UICC apps器 <mark>X</mark> ME <mark>X</mark> Radio Ac	ccess Network Core Network
Title:	94 Incorrect references regarding LICC2 anding	
ritie:	器 Incorrect references regarding UCS2 coding	
Source:	ж <mark>Т3</mark>	
Work item cod	le: 器 TEI-4	Date: 第 11/02/2005
Category:	₩ F	Release: # Rel-4
Category.	Use <u>one</u> of the following categories:	Use <u>one</u> of the following releases:
	F (correction)	Ph2 (GSM Phase 2)
	A (corresponds to a correction in an earlier release	1 = = - /
	B (addition of feature),	R97 (Release 1990)
	C (functional modification of feature)	R98 (Release 1997)
	D (editorial modification)	R99 (Release 1999)
	Detailed explanations of the above categories can	Rel-4 (Release 4)
	be found in 3GPP TR 21.900.	Rel-5 (Release 5)
	20 10 dila ili 001 1 <u>111 2 11000</u> .	Rel-6 (Release 6)
		Rel-7 (Release 7)
		·
Reason for ch	ange: Several chapters refer – regarding UCS2 information.	codings - to an annex with void
Summary of cl	hange: # Modified the reference from annex B to TS	

Reason for change:

Several chapters refer – regarding UCS2 codings - to an annex with void information.

Summary of change:

Modified the reference from annex B to TS 31.101 and an incorrect reference regarding UCS2 coding within the chapter of EF_MMSN. Set the reference to TS 102 221 to "Void", because it is not used anymore.

Consequences if not approved:

The reference within the chapter of EF_SPN, EF_SAI, EF_SLL, EF_ADN refers to an empty annex B. Additional in chapter of EF_MMSN, the reference regarding UCS2 coding is incorrect.

Clauses affected: Other specs Affected:	# 2, 10.3.11, 10.3.54, 10.4.1.1, 10.4.1.2, 10.5.1. Y N X Other core specifications X Test specifications X O&M Specifications X O&
Other comments:	*

How to create CRs using this form:

Comprehensive information and tips about how to create CRs can be found at http://www.3gpp.org/specs/CR.htm. Below is a brief summary:

- 1) Fill out the above form. The symbols above marked \(\mathcal{H} \) contain pop-up help information about the field that they are closest to.
- 2) Obtain the latest version for the release of the specification to which the change is proposed. Use the MS Word "revision marks" feature (also known as "track changes") when making the changes. All 3GPP specifications can be

- downloaded from the 3GPP server under $\underline{\text{ftp://ftp.3gpp.org/specs/}}$ For the latest version, look for the directory name with the latest date e.g. 2001-03 contains the specifications resulting from the March 2001 TSG meetings.
- 3) With "track changes" disabled, paste the entire CR form (use CTRL-A to select it) into the specification just in front of the clause containing the first piece of changed text. Delete those parts of the specification which are not relevant to the change request.

2 References

The following documents contain provisions which, through reference in this text, constitute provisions of the present document.

- References are either specific (identified by date of publication, edition number, version number, etc.) or non-specific.
- For a specific reference, subsequent revisions do not apply.
- For a non-specific reference, the latest version applies. In the case of a reference to a 3GPP document (including a GSM document), a non-specific reference implicitly refers to the latest version of that document *in the same Release as the present document*.
- [1] Void. [2] 3GPP TR 21.905: "Vocabulary for 3GPP Specifications". [3] Void. [4] 3GPP TS 02.09: "Security aspects". 3GPP TS 22.011: "Service accessibility". [5] [6] 3GPP TS 42.017: "Subscriber Identity Modules (SIM); Functional characteristics". 3GPP TS 22.024: "Description of Charge Advice Information (CAI)". [7] [8] 3GPP TS 22.030: "Man-Machine Interface (MMI) of the User Equipment (UE)". [9] 3GPP TS 22.086: "Advice of Charge (AoC) Supplementary Services - Stage 1". [10] 3GPP TS 23.003: "Numbering, addressing and identification". [...] [50] 3GPP TS 23.057: "Mobile Execution Environment (MExE); Functional description; Stage 2". [51] 3GPP TS 23.122: "NAS Functions related to Mobile Station (MS) in idle mode". 3GPP TS 31.102: "Characteristics of the USIM Application". [52] 3GPP TS 22.101: "Service aspects; Service principles". [53] 3GPP TS 23.097: "Multiple Subscriber Profile (MSP) (Phase 2) - Stage 2". [54] 3GPP TS 31.101: "UICC-Terminal interface; Physical and logical characteristics" [55] ISO/IEC 8825 (1990): "Information technology; Open Systems Interconnection; Specification of [56] Basic Encoding Rules for Abstract Syntax Notation One (ASN.1)" [57] Void.ETSI TS 102 221 Release 4: "UICC-Terminal interface; Physical and logical characteristics" 3GPP TS 23.140: "Multimedia Messaging Service (MMS); Functional description; stage 2". [58] [59] 3GPP TS 44.018: "Mobile Radio Interface Layer 3 Specification; Radio Resource Control Protocol". [...]

10.3.11 EF_{SPN} (Service Provider Name)

This EF contains the service provider name and appropriate requirements for the display by the ME.

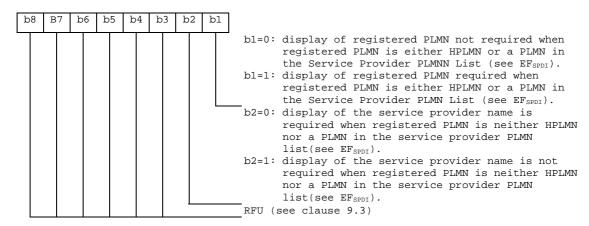
Identifier: '6F46'		Structure: transparent			Optional
Fi	le Size: 17 bytes		Update	r: low	
Access Condit READ UPDAT INVALI REHAE	ГЕ	ALW. ADM ADM ADM			
Bytes		Descriptio	n	M/O	Length
1	Display Condition		М	1 byte	
2 to 17	Service Provider	· Name		М	16 bytes

- Display Condition

Contents: display condition for the service provider name in respect to the registered PLMN (see TS 22.101 [53]).

Coding: see below

Byte 1:



Service Provider Name

Contents: service provider string

Coding: the string shall use either

- the SMS default 7-bit coded alphabet as defined in TS 23.038 [12] with bit 8 set to 0. The string shall be left justified. Unused bytes shall be set to 'FF'; or
- one of the UCS2 code options defined in annex B TS 31.101 [55].

[...]

10.3.54 EF_{MMSUP} (MMS User Preferences)

If service n°57 is "allocated and activated", this file shall be present.

This EF contains values for Multimedia Messaging Service User Preferences, which can be used by the ME for user assistance in preparation of mobile multimedia messages (e.g. default values for parameters that are often used).

Identifier: '6FD1'		Str	Structure: Linear Fixed Optional			Optional
Record Length: X	oytes		l	Jpdate acti	vity: I	ow
Access Conditions: READ UPDATE DEACTIVATE ACTIVATE	CHV1 CHV1 ADM ADM					
Bytes		Des	cription	M/	O O	Length
1 to X	MMS Use	r Prefere	ence TLV Objects	N	1	X bytes

- MMS User Preference tags

Description	Tag Value
MMS Implementation Tag	'80'
MMS User preference profile name Tag	'81'
MMS User Preference information Tag	'82'

- MMS User Preference information

Description	Value	M/O	Length (bytes)
MMS Implementation Tag	'80'	М	1
Length	1	M	Note
MMS Implementation information		M	1
MMS User preference profile name Tag	'81'	M	1
Length	X	M	Note
MMS User profile name		M	X
MMS User Preference information Tag	'82'	M	1
Length	Y	M	Note
MMS User Preference information		M	Y
Note: The length is coded according to IS	O/IEC 8825 [56]	•	

- MMS Implementation Tag '80'

For contents and coding see 10.3.51

- MMS User preference profile name Tag '81'

Contents:

Alpha-tagging of the MMS user preference profile.

Coding:

this alpha-tagging shall use either:

- the SMS default 7-bit coded alphabet as defined in TS 23.038 [12] with bit 8 set to 0. The alpha identifier shall be left justified.

or:

- one of the UCS2 coded options as defined in the annex of TS 31.101 102 221 [55].
- MMS User Preference information Tag '82'

Contents:

The following information elements may be coded; Sender Visibility, Delivery Report, Read-Reply, Priority, Time of Expiry and Earliest Delivery Time.

Coding:

Depending upon the MMS implementation as indicated in Tag '80'.

An Example for the coding of these parameters can be found in Annex K.1.

[...]

10.4.1.1 EF_{sal} (SoLSA Access Indicator)

This EF contains the 'LSA only access indicator'. This EF shall always be allocated if DF_{SoLSA} is present.

If the indicator is set, the network will prevent terminated and/or originated calls when the MS is camped in cells that are not included in the list of allowed LSAs in EF_{SLL} . Emergency calls are, however, always allowed.

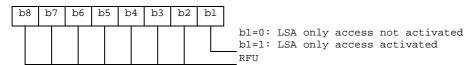
The EF also contains a text string which may be displayed when the MS is out of the served area(s).

Identifier: '4F30'		Structure: transparent		rent	Optional	
File size: X + 1 bytes			Į	Update activity: low		
		CHV [,] ADM ADM ADM	1			
Bytes		Descriptio	n	M/O	Length	
1	LSA only access indicator			M	1 byte	
2 to X+1	LSA only access	indication te	ext	M	X bytes	

- LSA only access indicator

Contents: indicates whether the MS is restricted to use LSA cells only or not.

Coding:



- LSA only access indication text

Contents: text to be displayed by the ME when it's out of LSA area.

Coding: the string shall use either

- the SMS default 7-bit coded alphabet as defined in TS 23.038 [12] with bit 8 set to 0. The alpha identifier shall be left justified. Unused bytes shall be set to 'FF'; or
- one of the UCS2 coded options as defined in annex BTS 31.101 [55].

[...]

10.4.1.2 EF_{SLL} (SoLSA LSA List)

This EF contains information describing the LSAs that the user is subscribed to. This EF shall always be allocated if DF_{SoLSA} is present.

Each LSA is described by one record that is linked to a LSA Descriptor file. Each record contains information of the PLMN, priority of the LSA, information about the subscription and may also contain a text string and/or an icon that identifies the LSA to the user. The text string can be edited by the user.

Identifier: '4F31'		Str	ucture: linear fixed		Optional
Record length: X + 10 bytes			Update	activity	r: low
Access Conditions: READ UPDATE INVALIDATE		CHV' CHV' ADM	•		
REHAE	BILITATE				
Bytes	Description			M/O	Length
1 to X	LSA name			0	X bytes
X+1	Configuration parameters			М	1 byte
X+2	RFU	RFU			1 byte
X+3	Icon Identifier			М	1 byte
X+4 Priority			М	1 byte	
X+5 to X+7	X+5 to X+7 PLMN code			М	3 bytes
X+8 to X+9	LSA Descriptor File Identifier			М	2 byte
X+10	LSA Descriptor I	Record Ident	ifier	М	1 byte

LSA name

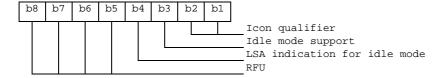
Contents: LSA name string to be displayed when the ME is camped in the corresponding area, dependant on the contents of the LSA indication for idle mode field.

Coding: the string shall use either

- the SMS default 7-bit coded alphabet as defined in TS 23.038 [12] with bit 8 set to 0. The alpha identifier shall be left justified. Unused bytes shall be set to 'FF'; or
- one of the UCS2 coded options as defined in annex BTS 31.101 [55].
- Configuration parameters

Contents: Icon qualifier, control of idle mode support and control of LSA indication for idle mode.

Coding:



[...]

10.5.1 EF_{ADN} (Abbreviated dialling numbers)

This EF contains Abbreviated Dialling Numbers (ADN) and/or Supplementary Service Control strings (SSC). In addition it contains identifiers of associated network/bearer capabilities and identifiers of extension records. It may also contain an associated alpha-tagging.

Identifier: '6F3A'		Str	Structure: linear fixed			Optional
Record length: X+14 bytes				Update activ	ity:	low
Access Conditions: READ CHV1 UPDATE CHV1 INVALIDATE CHV2 REHABILITATE CHV2						
Bytes		Description			С	Length
1 to X	Alpha Identifie	r		0		X bytes
X+1	Length of BCD	Length of BCD number/SSC contents				1 byte
X+2	TON and NPI			M		1 byte
X+3 to X+12 Dialling Number/SSC String			M		10 bytes	
X+13	Capability/Configuration Identifier			M		1 byte
X+14	Extension1 Re	cord Identifie	er	М		1 byte

- Alpha Identifier

Contents:

Alpha-tagging of the associated dialling number.

Coding:

this alpha-tagging shall use either

- the SMS default 7-bit coded alphabet as defined in TS 23.038 [12] with bit 8 set to 0. The alpha identifier shall be left justified. Unused bytes shall be set to 'FF'; or
- one of the UCS2 coded options as defined in annex B TS 31.101 [55].

NOTE 1: The value of X may be from zero to 241. Using the command GET RESPONSE the ME can determine the value of X.

- Length of BCD number/SSC contents

Contents:

this byte gives the number of bytes of the following two data items containing actual BCD number/SSC information. This means that the maximum value is 11, even when the actual ADN/SSC information length is greater than 11. When an ADN/SSC has extension, it is indicated by the extension1 identifier being unequal to 'FF'. The remainder is stored in the EF_{EXT1} with the remaining length of the additional data being coded in the appropriate additional record itself (see clause 10.5.10).

Coding:

according to TS 24.008 [47].

[...]