Source: T3

Title: Change Requests on GPRS Operator Preferences

Document for: Approval

The CRs to TS 31.102 and TS 51.011 were approved at TSG-T #12 in June, but the subsequent TSG-SA #12 meeting requested that they be postponed until the service requirements were clarified. TSG-SA1 did this as their subsequent meeting in July and so the same CRs are presented again for approval.

The two CRs to TS 21.111 and TS 42.017 related to the requirements for the feature and have been endorsed by SA1.

T3 Doc	Spec	CR	Rel	Cat	Subject
T3-010534	42.017	001	Rel-4	С	GPRS operator preferences
T3-010532	21.111	006	Rel-4	С	GPRS Operator Preferences
T3-010373	51.011	002	Rel-4	C	Addition of GPRS operator preferences
T3-010385	31.102	082	Rel-4	С	Addition of Operators Preferences file for GPRS service usage

												CR-Form-v4
			(CHAN	GE	REC	QUE	ST	-			CR-FUIII-V4
* TS	42	.017	CR	CR00	1 3	€ ev	-	ж	Current ve	rsion:	4.0.0	¥
For <u>HELP</u> on u	sing t	his for	m, see	bottom o	of this p	page c	r look	at th	e pop-up te	xt ove	r the ₩ sy	mbols.
Proposed change a	affec	ts: #	(U)	SIMX	ME/U	JE	Rad	dio Ad	ccess Netwo	ork	Core N	letwork
Title:	GP	RS Op	erator	Preferen	ces							
Source: #	T3											
Work item code: 光	TEI								Date:	₩ 4 th	Septemb	er 2001
Category:	Deta	F (corr A (corr B (add C (fund D (edit iled exp	rection) respond lition of ctional torial m planatio	ds to a cor feature), modification odification ins of the a FR 21.900	rection on of fea) above c	ature)			2	of the fo (GSI (Reli (Reli (Reli (Reli	L 4 ollowing re M Phase 2 ease 1996 ease 1997 ease 1999 ease 4) ease 5)))))
Reason for change	e: #	mobi parai	les ro meter	am betv	ween ot be o	IPv4 optim	netw ally s	orks et.	rade from and IPv6 A more dy	netw	orks the	n these
Summary of chang	r e: ૠ	-	Follo	wing line a	added:	"GPF	S Ope	erator	Preferences"	,		
Consequences if not approved:	Ж	Incor netw		t and poo	or beha	viour	of GP	RS/U	MTS termin	als wh	en acces	sing the
Clauses affected:	ж	6.1										
Other specs affected:	#	Te	est spe	re specifi cification ecification	S	3	#					
Other comments:	ж											

How to create CRs using this form:

Comprehensive information and tips about how to create CRs can be found at: http://www.3gpp.org/3G Specs/CRs.htm. Below is a brief summary:

- 1) Fill out the above form. The symbols above marked **#** contain pop-up help information about the field that they are closest to.
- 2) Obtain the latest version for the release of the specification to which the change is proposed. Use the MS Word "revision marks" feature (also known as "track changes") when making the changes. All 3GPP specifications can be

- downloaded from the 3GPP server under ftp://ftp.3gpp.org/specs/ For the latest version, look for the directory name with the latest date e.g. 2001-03 contains the specifications resulting from the March 2001 TSG meetings.
- 3) With "track changes" disabled, paste the entire CR form (use CTRL-A to select it) into the specification just in front of the clause containing the first piece of changed text. Delete those parts of the specification which are not relevant to the change request.

6.1 Mandatory storage

The SIM shall provide storage capability for the following:

- Administrative information: indicates mode of operation of the SIM, e.g. normal, type approval.
- IC card identification: a number uniquely identifying the SIM and the card issuer.
- SIM service table: indicates which optional services are provided by the SIM.
- International Mobile Subscriber Identity (IMSI).
- Location information: comprising Temporary Mobile Subscriber Identity (TMSI), Location Area Information (LAI), Current value of Periodic Location Updating Timer (T3212) and the Location update status.
- Cipher key (Kc) and cipher key sequence number.
- BCCH information: list of carrier frequencies to be used for cell selection.

- GPRS Operator Preferences

- Access control class(es): (see GSM 02.11 [6]).
- Forbidden PLMNs: (see GSM 02.11 [6]).
- HPLMN search period: used to control the time interval between HPLMN searches (see GSM 02.11 [6]).
- Language preference; subscriber preferred language(s) of MMI.
- Phase identification.

Location Information, Cipher Key and Cipher Key Sequence Number shall be updated on the SIM after each call termination and when the MS is correctly deactivated in accordance with the manufacturer's instructions.

In addition the SIM shall manage and provide storage for the following information in accordance with the security requirements of clause 5:

- CHV:
- CHV enabled/disabled indicator:
- CHV error counter:
- Unblock CHV:
- Unblock CHV error counter;
- Subscriber authentication key (Ki).

													OD 5
			(CHAN	NGE	RE	ΞQ	UE	ST	•			CR-Form-v4
ж	TS 21	.111	CR	006		\mathfrak{H}	ev	-	ж	Current	version	4.0.0) [#]
For <u>HELP</u> (on using	this for	m, see	e bottom	of this	page	e or	look i	at th	e pop-up	text ov	er the X s	ymbols.
Proposed chan	ge affec	cts: #	(U)	SIMX	ME	/UE		Radi	io Ac	cess Net	twork	Core N	Network
Title:	₩ GF	PRS Op	erator	Peferer	nces								
Source:	ж <u>Т3</u>	,											
Work item code	e:Ж <mark>ТЕ</mark>	1								Date	e: ж 4	th Septem	ber 2001
Category: Reason for cha	Deta be f	F (com A (com B (add C (fund D (edit ailed expound in	rection) respon fition of ctional torial m blanatic 3GPP	ds to a co f feature), modificat nodificatio ons of the TR 21.900 s chang oam be	prrection of fence of the second of the seco	eature categ	ne,	i.e.	upg orks	e) R96 R97 R98 R99 REI REI rade fro	ne of the (G: (G: (R: (R: (R: (R: (R: (L-4 (R: (L-5 (R: (Dm IPV)	following re SM Phase 2 elease 1990 elease 1990 elease 1990 elease 4) elease 5)	2) 5) 7) 8) 9) 6, or en these
				o overc				-			y		
Summary of ch	ange: ೫		T	he follow	ving line	e is a	adde	d : " <u>(</u>	GPR.	S Operator	r Prefere	ences"	
Consequences not approved:	if %	Incor netw	_	nt and po	or beh	avio	ur of	GPR	RS/U	MTS tern	ninals w	hen acces	ssing the
Clauses affecte	ed: #	10.1											
Other specs affected:	*	Te	est spe	ore speci ecification ecification	ns	าร	Ж						
Other commen	ts: #												

How to create CRs using this form:

Comprehensive information and tips about how to create CRs can be found at: http://www.3gpp.org/3G Specs/CRs.htm. Below is a brief summary:

- 1) Fill out the above form. The symbols above marked **#** contain pop-up help information about the field that they are closest to.
- 2) Obtain the latest version for the release of the specification to which the change is proposed. Use the MS Word "revision marks" feature (also known as "track changes") when making the changes. All 3GPP specifications can be

- downloaded from the 3GPP server under ftp://ftp.3gpp.org/specs/ For the latest version, look for the directory name with the latest date e.g. 2001-03 contains the specifications resulting from the March 2001 TSG meetings.
- 3) With "track changes" disabled, paste the entire CR form (use CTRL-A to select it) into the specification just in front of the clause containing the first piece of changed text. Delete those parts of the specification which are not relevant to the change request.

10.1 USIM information storage requirements

The USIM shall contain information elements for 3G network operations. The USIM may contain information elements related to the subscriber, 3G services and home environment or service provider related information.

The UICC shall provide storage capability for the following:

- UICC related information:
 - IC card identification: a number uniquely identifying the UICC and the card issuer;
 - Preferred language(s);
 - Directory of applications.
 - USIM related information:
 - Administrative information: indicates mode of operation of the USIM, e.g. normal, type approval;
 - USIM service table: indicates which optional services are provided by the USIM;
 - IMSI;
 - Language indication;
 - Location information;
 - Cipher key (Kc) and cipher key sequence number;
 - Access control class(es);
 - Forbidden PLMNs;
 - Phase identification;
 - Ciphering Key for GPRS;
 - GPRS location information;
 - GPRS Operator Preferences
 - Cell Broadcast related information;
 - Emergency call codes;
 - Phone numbers (ADN, FDN, SDN);
 - Short messages and related parameters;
 - Capability and Configuration parameters;
 - HPLMN search period [FFS];
 - BCCH information: list of carrier frequencies to be used for cell selection [FFS].
 - Information accessible to the USIM and other applications:
 - ADN.

In addition, the USIM shall manage and provide storage for the following information in accordance with the security requirements of clause 5:

- PIN;
- PIN enabled/disabled indicator;
- PIN error counter:
- Unblock PIN;
- Unblock PIN error counter;
- Data integrity keys;
- Subscriber authentication keys.

			СН	ANG	SE R	EQ	UE	ST					CR-Form-	·v3
ж <mark>51.</mark>	011		CR 00	2	ж	rev	-	# (Current	vers	ion:	4.0.0) #	
For <u>HELP</u> on u	sing	this for	n, see bot	tom of	this pa	ge or	look	at the	рор-ир	text	over t	he ₩ s	ymbols.	
Proposed change a	affec	ts: #	(U)SIM	X	ME/UE	X	Rad	io Acc	ess Net	twork		Core	Network	
Title: #	Intro	duction	of USIM F	eatures	in to the	e SIM	[
Source: 第	Т3													
Work item code: 第	TEI								Date	e: #	10 th	May 20	001	
Category: Ж	В								Release	e: Ж	REL	-4 (R	elease 4)	
	Deta	F (esse A (corre B (Add: C (Fund D (Edite	ne following intial correct control correct control correct co	ction) a correcture), lification) f the abo	ction in	ure)		elease,	2	6 7 8 9	(GSM (Relea (Relea (Relea	Phase ase 199 ase 199 ase 199 ase 199 ase 4)	6) 7) 8)	
Reason for change	: ¥		ed during t e incorpora									ome US	IM feature	es
Summary of chang	e: #		port for the Request to			IM fea	atures	from 3	31.102 ha	ave b	een in	cluded	vithin this	
		• EF	-OPL											
			-PNN											
			-MBDN an	id EF-E.	XT6									
			-MBI -MWIS											
			-CFIS and	EF-EXT	Г7									
			nally, a sec			ion 5	has be	een ado	ded but is	s indi	cated	as not u	sed.	
Consequences if not approved:	ж	Inabilit	y to get nec	essary s	standard	lised f	feature	es for 2	2G opera	tors				
Clauses affected:	Ж	10.3.ff(10.3.7, 10.3 new), 10.3. (new), 11.5	gg(new), 10.3.1	hh(nev	w), 10	.3.ii(n	ew), 10.5	5.4.2,	10.7,	11.5.1,	e(new),	

Other specs Affected:	# Other core specifications # Test specifications O&M Specifications
Other comments:	3 33 31.102 makes use of EF-EXTN5 but GSM 11.11 does not. To keep consistency between the 31.102 features that are being introduced into GSM 11.11, the use of EF-EXTN6 and EF-EXTN7 has been maintained, this results in EF-EXTN5 being marked as "not used".

How to create CRs using this form:

Comprehensive information and tips about how to create CRs can be found at: http://www.3gpp.org/3G Specs/CRs.htm. Below is a brief summary:

- 1) Fill out the above form. The symbols above marked **#** contain pop-up help information about the field that they are closest to.
- 2) Obtain the latest version for the release of the specification to which the change is proposed. Use the MS Word "revision marks" feature (also known as "track changes") when making the changes. All 3GPP specifications can be downloaded from the 3GPP server under ftp://www.3gpp.org/specs/ For the latest version, look for the directory name with the latest date e.g. 2000-09 contains the specifications resulting from the September 2000 TSG meetings.
- 3) With "track changes" disabled, paste the entire CR form (use CTRL-A to select it) into the specification just in front of the clause containing the first piece of changed text. Delete those parts of the specification which are not relevant to the change request.

2 References

The following documents contain provisions which, through reference in this text, constitute provisions of the present document.

- References are either specific (identified by date of publication, edition number, version number, etc.) or non-specific.
- For a specific reference, subsequent revisions do not apply.
- For a non-specific reference, the latest version applies.

[1]	not used
[2]	3GPP TS 01.04: "Abbreviations and acronyms".
[3]	3GPP TS 02.07: "Mobile Stations (MS) features".
[4]	3GPP TS 02.09: " Security aspects".
[5]	3GPP TS 22.011: " Service accessibility".
[6]	3GPP TS 02.17: "Subscriber Identity Modules (SIM) Functional characteristics".
[7]	3GPP TS 22.024: " Description of Charge Advice Information (CAI)".
[8]	3GPP TS 02.30: "Man-Machine Interface (MMI) of the Mobile Station (MS)".
[9]	3GPP TS 22.086: "Advice of charge (AoC) Supplementary Services - Stage 1".
[10]	3GPP TS 23.003: "Numbering, addressing and identification".
[11]	3GPP TS 03.20: "Security related network functions".
[12]	3GPP TS 23.038: "Alphabets and language-specific information".
[13]	3GPP TS 23.040: "Technical realization of the Short Message Service (SMS) Point-to-Point (PP)".
[14]	3GPP TS 23.041: "Technical realization of Short Message Service Cell Broadcast (SMSCB)".
[15]	3GPP TS 04.08: "Mobile radio interface layer 3 specification".
[16]	3GPP TS 24.011: "Point-to-Point (PP) Short Message Service (SMS) support on mobile radio interface".
[17]	GSM 09.91: "Digital cellular telecommunications system (Phase 2); Interworking aspects of the Subscriber Identity Module - Mobile Equipment (SIM - ME) interface between Phase 1 and Phase 2".
[18]	CCITT Recommendation E.118: "The international telecommunication charge card".
[19]	CCITT Recommendation E.164: "Numbering plan for the ISDN era".
[20]	CCITT Recommendation T.50: "International Alphabet No. 5". (ISO 646: 1983, "Information processing - ISO 7-bits coded characters set for information interchange".)
[21]	ISO/IEC 7810 (1995): "Identification cards - Physical characteristics".
[22]	ISO/IEC 7811-1 (1995): "Identification cards - Recording technique - Part 1: Embossing".
[23]	ISO/IEC 7811-3 (1995): "Identification cards - Recording technique - Part 3: Location of embossed characters on ID-1 cards".
[24]	ISO/IEC 7816-1 (1998): "Identification cards - Integrated circuit(s) cards with contacts, Part 1: Physical characteristics".

[25]	ISO/IEC 7816-2 (1988): "Identification cards - Integrated circuit(s) cards with contacts, Part 2: Dimensions and locations of the contacts".
[26]	ISO/IEC 7816-3 (1997): "Identification cards - Integrated circuit(s) cards with contacts, Part 3: Electronic signals and transmission protocols".
[27]	3GPP TS 11.14: "Specification of the SIM Application Toolkit for the Subscriber Identity Module - Mobile Equipment (SIM - ME) interface".
[28]	3GPP TS 11.12: "Digital cellular telecommunications system (Phase 2); Specification of the 3 Volt Subscriber Identity Module - Mobile Equipment (SIM - ME) interface".
[29]	3GPP TS 22.022: "Personalization of Mobile Equipment (ME) Mobile functionality specification".
[30]	ISO 639 (1988): "Code for the representation of names of languages".
[31]	ISO/IEC 10646-1 (1993): "Information technology - Universal Multiple-Octet Coded Character Set (UCS) - Part 1: Architecture and Basic Multilingual Plane".
[32]	3GPP TS 23.060: "General Packet Radio Service (GPRS); Service description; Stage 2".
[33]	3GPP TS 23.073: "Support of Localised Service Area (SoLSA); Service description; Stage 2".
[34]	3GPP TS 11.19: "Specification of the Cordless Telephony System Subscriber Identity Module for both Fixed Part and Mobile Station".
[35]	ISO/IEC 7816-4 (1995): "Identification cards - Integrated circuit(s) cards with contacts, Part 4: Interindustry commands for interchange".
[36]	TIA/EIA-136-005: "Introduction, Identification, and Semi-Permanent Memory, November 1998".
[37]	TIA/EIA-136-123-A: "Digital Control Channel Layer 3, November 1998".
[38]	TIA/EIA-136-140-A: "Analogue Control Channel, November 1998".
[39]	TIA/EIA-136-510-A: "Authentication, Encryption of Signaling Information/User Data and Privacy, November 1998".
[40]	ANSI TIA/EIA-41: "Cellular Radio Telecommunications Intersystem Operations".
[41]	EIA/TIA-553: "Mobile Station-Land Station Compatibility Specification".
[42]	3GPP TS 22.067: "Enhanced Multi Level Pre-emption and Priority (eMLPP) Services - Stage 1".
[43]	TR45 AHAG "Common Cryptographic Algorithms, Revision C," October 27, 1998.
[44]	ETS 300.812: "Terrestrial Trunk Radio; Specification of the Subscriber Identity Module - Mobile Equipment (SIM - ME) interface".
[45]	3GPP TS 03.22: "Functions related to Mobile Station (MS) in idle mode and group receive mode".
[46]	3GPP TS 05.05: "Radio transmission and reception".
[47]	3GPP TS 24.008: "Mobile Radio Interface Layer 3 specification, Core Network Protocols".
[48]	3GPP TS 04.18: "Mobile radio interface layer 3 specification, Radio Resource Control Protocol".
[49]	3GPP TS 04.60: "General Packet Radio Service (GPRS); Mobile Station (MS) - Base Station System (BSS) interface; Radio Link Control/ Medium Access Control (RLC/MAC) protocol".
[50]	3GPP TS 23.057: "Mobile Station Application Execution Environment (MExE); Functional description; Stage 2".
[51]	3GPP TS 23.122: "Technical Specification Group Core Network; NAS Functions related to Mobile Station (MS) in idle mode".

[52]	3GPP TS 31.102: "Characteristics of the USIM application".
[53]	3GPP TS 22.101: "Technical Specification Group Services and System Aspects – Service <u>Aspects".</u>
[54]	3GPP TS 23.097: "Multiple Subscriber Profile (MSP)"

3.2 Abbreviations

For the purposes of the present document, the following abbreviations apply, in addition to those listed in TS 01.04 [2]:

A3 Algorithm 3, authentication algorithm; used for authenticating the subscriber

A38 A single algorithm performing the functions of A3 and A8

A5 Algorithm 5, cipher algorithm; used for enciphering/deciphering data

Algorithm 8, cipher key generator; used to generate K_o

ACM Accumulated Call Meter

ADM Access condition to an EF which is under the control of the authority which creates this file

ADN Abbreviated Dialling Number
AHAG Ad-Hoc Authentication Group

A-Key Authentication Key

ALW ALWays

AMPS Analogue Mobile Phone System
ANSI American National Standards Institute

AoC Advice of Charge

APDU Application Protocol Data Unit

ATR Answer To Reset

BCCH Broadcast Control CHannel
BCD Binary Coded Decimal
BDN Barred Dialling Number
BTS Base Transmitter Station

CB Cell Broadcast

CBMI Cell Broadcast Message Identifier

CCITT The International Telegraph and Telephone Consultative Committee (now ITU

Telecommunications Standardization sector)

CCP Capability/Configuration Parameter

CHV Card Holder Verification information; access condition used by the SIM for the verification of

the identity of the user

CLA CLAss

CNL Co-operative Network List
CPBCCH COMPACT Packet BCCH
CTS Cordless Telephony System
DCK De-personalization Control Keys

DCS Digital Cellular System

DF Dedicated File (abbreviation formerly used for Data Field)

DTMF Dual Tone Multiple Frequency

ECC Emergency Call Code EF Elementary File

EIA Electronics Industries Alliance (North America)

eMLPP enhanced Multi-Level Precedence and Pre-emption Service

ETSI European Telecommunications Standards Institute

etu elementary time unit FDN Fixed Dialling Number

GSM Global System for Mobile communications

HPLMN Home PLMN
IC Integrated Circuit
ICC Integrated Circuit(s) Card

ID IDentifier

IEC International Electrotechnical Commission

IEI Information Element Identifier

IMSI International Mobile Subscriber Identity
 ISO International Organization for Standardization
 Kc Cryptographic key; used by the cipher A5

Ki Subscriber authentication key; the cryptographic key used by the authentication algorithm, A3,

and cipher key generator, A8

LAI Location Area Information; information indicating a cell or a set of cells

lgth The (specific) length of a data unit

LND Last Number Dialled

LSA Localised Service Area

LSA ID Localised Service Area Identity

LSB Least Significant Bit
MCC Mobile Country Code
ME Mobile Equipment
MF Master File

MMI Man Machine Interface
MNC Mobile Network Code
MS Mobile Station
MSB Most Significant Bit

MSISDN Mobile Station international ISDN number

NAM Numeric Assignment Module

NET NETwork NEV NEVer

NPI Numbering Plan Identifier OFM Operational Feature Monitor

OPLMN Operator Controlled PLMN (Selector List)

OTA Over The Air

PDC Personal Digital Communications

PIN/PIN2 Personal Identification Number / Personal Identification Number 2 (obsolete terms for CHV1

and CHV2, respectively)

PLMN Public Land Mobile Network

PPS Protocol and Parameter Select (response to the ATR)

PUK/PUK2 PIN Unblocking Key / PIN2 Unblocking Key (obsolete terms for UNBLOCK CHV1 and

UNBLOCK CHV2, respectively)

RAND A RANDom challenge issued by the network

RFU Reserved for Future Use SDN Service Dialling Number

SID System IDentity

SIM Subscriber Identity Module SMS Short Message Service

SoLSA Support of Localised Service Area
SRES Signed RESponse calculated by a SIM
SSC Supplementary Service Control string
SW1/SW2 Status Word 1 / Status Word 2

TETRA TErrestrial Trunk RAdio

TIA Telecommunications Industries Association (North America)

TMSI Temporary Mobile Subscriber Identity

TON Type Of Number
TP Transfer layer Protocol
TPDU Transfer Protocol Data Unit
TS Technical Specification
UNBLOCK CHV1/2 value to unblock CHV1/CHV2
VBS Voice Broadcast Service
VGCS Voice Group Call Service

VPLMN Visited PLMN

10.3.7 EF_{sst} (SIM service table)

This EF indicates which services are allocated, and whether, if allocated, the service is activated. If a service is not allocated or not activated in the SIM, the ME shall not select this service.

Identifier: '6F38'		Str	ucture: transparent		Mandatory	
File	size: X bytes, X ≥	2	Update	activity	v: low	
Access Condit	ions:	CHV ²	1			
UPDAT	ΓΕ	ADM				
INVAL		ADM				
REHA	BILITATE	ADM				
Bytes		Descriptio	n	M/O	Length	
1	Services n°1 to	n°4		М	1 byte	
2	Services n°5 to	n°8		М	1 byte	
3	Services n°9 to	n°12		0	1 byte	
4	Services nº13 to	n°16		0	1 byte	
5	Services nº17 to	n°20		0	1 byte	
6	Services n°21 to	n°24		0	1 byte	
7	Services n°25 to	n°28		0	1 byte	
8	Services n°29 to	n°32		0	1 byte	
etc.						
Х	Services (4X-3)	to (4X)		0	1 byte	

-Services

Contents: Service n°1: CHV1 disable function

Service n°2: Abbreviated Dialling Numbers (ADN)
Service n°3: Fixed Dialling Numbers (FDN)
Service n°4: Short Message Storage (SMS)
Service n°5: Advise of Charge (ApC)

Service n°5: Advice of Charge (AoC)

Service n°6: Capability Configuration Parameters (CCP)

Service n°7: PLMN selector
Service n°8: RFU
Service n°9: MSISDN
Service n°10: Extension1
Service n°11: Extension2
Service n°12: SMS Parameters

Service n°13: Last Number Dialled (LND)
Service n°14: Cell Broadcast Message Identifier

Service n°15: Group Identifier Level 1
Service n°16: Group Identifier Level 2
Service n°17: Service Provider Name

Service n°18: Service Dialling Numbers (SDN)

Service n°19: Extension3 Service n°20: RFU

Service n°21: VGCS Group Identifier List (EF_{VGCS} and EF_{VGCSS})
Service n°22: VBS Group Identifier List (EF_{VBS} and EF_{VBSS})

Service n°23: enhanced Multi-Level Precedence and Pre-emption Service

Service n°24: Automatic Answer for eMLPP
Service n°25: Data download via SMS-CB
Service n°26: Data download via SMS-PP

Service n°27: Menu selection Service n°28: Call control Service n°29: Proactive SIM

Service n°30: Cell Broadcast Message Identifier Ranges

Service n°31: Barred Dialling Numbers (BDN)

Service n°32: Extension4

Service n°33: De-personalization Control Keys Service n°34: Co-operative Network List Service n°35: Short Message Status Reports

Service n°36: Network's indication of alerting in the MS
Service n°37: Mobile Originated Short Message control by SIM

Service n°38: GPRS Service n°39: Image (IMG)

Service n°40: SoLSA (Support of Local Service Area)

Service n°41: USSD string data object supported in Call Control

Service n°42: RUN AT COMMAND command

Service n°43: User controlled PLMN Selector with Access Technology
Service n 44: Operator controlled PLMN Selector with Access Technology

Servi	ce n 45	HPLMN Selector with Access Technology
Servi	ce n 46:	CPBCCH Information
Servi	ce n 47:	Investigation Scan
Servi	ce n°48:	Extended Capability Configuration Parameters
Servi	ce n°49:	MExE
Servi	ce n°50	RPLMN last used Access Technology
<u>Servi</u>	ce n°aa	PLMN Network Name
Servi	ce n°bb	Operator PLMN List
<u>Servi</u>	ce n°cc:	Mailbox Dialling Numbers
<u>Servi</u>	ce n°dd:	Message Waiting Indication Status
<u>Servi</u>	ce n°ee:	Call Forwarding Indication Status

10.3.aa EF_{PNN} (PLMN Network Name)

This EF contains the full and short form versions of the network name for the registered PLMN. The ME shall use these versions in place of its own versions of the network name for the PLMN (stored in the ME's memory list), and also in place of the versions of the network name received when registered to the PLMN, as defined by 3G TS 24.008 [47].

The first record in this EF is used for the default network name when registered to the HPLMN. Subsequent records are to be used for other network names.

Identifier: '6Fxx'		Str	ucture: linear fi	xed	<u>Optional</u>		
Recor	d length: X byte	<u>S</u>	<u>L</u>	Jpdate a	activity:	low	
Access Condition READ UPDATE		ALW.	AYS				
ACTIVAT DEACTIVE		ADM ADM					
<u>Bytes</u>		Descripti	<u>on</u>		M/O	<u>Length</u>	
<u>1 to X</u>	Network name	TLV objects			<u>M</u>	X bytes	

- Network Name TLV objects.

The content and coding (Full name for network and Short name for network) is defined below, where the fields within the objects are defined in 3G TS 24.008 [47]:

Coding of the Network Name TLV objects

<u>Length</u>	<u>Description</u>	<u>Status</u>
1 byte	Full name for network IEI	<u>M</u>
	(This shall be the same as that used in the	
	MM information message).	
1 byte	Length of Full name for network Name	M
	<u>contents</u>	
Y bytes	Full name for network contents (Octets 3 to n	<u>M</u>
	of network name information element)	
1 byte	Short name for network IEI	<u>O</u>
	(This shall be the same as that used in the MM	
	information message).	
1 byte	Length of Short name for network	<u>C1</u>
Z bytes	Short name for network contents (Octets 3 to	<u>C1</u>
	n of network name information element)	
C1: this field s	shall be present if the short name for network IEI is	present

Unused bytes shall be set to 'FF'.

10.3.bb EF_{OPL} (Operator PLMN List)

This EF contains a prioritised list of Location Area Information (LAI) identities that are used to associate a specific operator name contained in EF_{PNN} with the LAI. The ME shall use this EF in association with the EF_{PNN} in place of any network name stored within the ME's internal list and any network name received when registered to the PLMN, as defined by 3G TS 24.008 [47].

If the EF_{PNN} is not present then this file shall not be present.

<u>Identifier</u>	: '6Fxx'	<u>S</u>	tructure: linear fixed		<u>Optional</u>
Record len	Record length: X bytes, X >= 6 Update a		activity:	low	
Access Condition READ UPDATE DEACTIVATE	/ATE	ALW ADN ADN	<u> </u>		
<u>Bytes</u>		Descrip	<u>tion</u>	M/O	<u>Length</u>
<u>1 to 5</u>	Location Area Identity		<u>M</u>	5 bytes	
<u>6</u>	PLMN Network	k Name Red	cord Identifier	<u>M</u>	1 byte

Location Area Identity

Contents:

Location Area Information, this comprises of the MCC, MNC and LAC

Coding: according to 3G TS 24.008 [47]

A BCD value of 'D' in any of the MCC and/or MNC digits shall be used to indicate a "wild" value for that corresponding MCC/MNC digit

A value of '0000' in the LAC shall be used to indicate a "wild" value for the LAC

- PLMN Network Name Record Identifier

Contents:

Identifier of operator name to be displayed

Coding:

A value of '00' indicates that the name is to be taken from other sources, see 3G TS 22.101 [53]

A value in the range '01' to 'FE' indicates the record number in EF_{PNN} that shall be displayed as the registered PLMN name

NOTE: The intent of this file is to provide exceptions to the other sources of a network name. Care should be taken not to introduce too many PLMN entries. An excessive number of entries could result in a longer initialisation period.

10.3.cc EF_{MBDN} (Mailbox Dialling Numbers)

This EF contains dialling numbers to access mailboxes associated with Voicemail, Fax, Electronic Mail and other messages. It may also contain associated alpha-tags for each supported mailbox. Each dialling number shall be associated with a message waiting indication group type using EF_{MBI} (see 3G TS 23.038 [12] for message waiting indication group types).

This EF is mandatory if EF_{SST} indicates that the Mailbox Dialling Numbers service is available.

<u>Identifier</u>	Identifier: '6Fxx' Structure: line		ucture: linear fixed		<u>Optional</u>
Record	length: X+14 by	t <u>es</u>	<u>Update</u>	activity	: low
Access Conditio	ins:				
READ	<u></u>	PIN			
UPDATE		PIN/A	ADM .		
	(fixed during administrative			manag	ement)
DEACTIVATE ADM					
ACTIVATE ADM					
_	T				T
<u>Bytes</u>		<u>Descripti</u>	<u>on</u>	M/O	<u>Length</u>
<u>1 to X</u>	Alpha Identifie	<u>r</u>		<u>O</u>	X bytes
<u>X+1</u>	Length of BCD	number/SS	C contents	M	1 byte
<u>X+2</u>	TON and NPI			M	1 byte
X+3 to X+12	Dialling Number	er/SSC conte	ents ents	<u>M</u>	10 bytes
<u>X+13</u>	Extended Cap	ability Config	uration Parameters	<u>M</u>	1 byte
<u>X+14</u>	Extension 6 Re	ecord Identifi	<u>er</u>	<u>M</u>	1 byte

For contents and coding of all data items see the respective data items of the EF_{ADN} (subclause 10.5.1), with the exception that extension records are stored in the EF_{EXT6} and with the exception that Capability/Configuration parameters are stored in the EF_{ECCP}

NOTE: The value of X (the number of bytes in the alpha-identifier) may be different to the length denoted X in EF_{ADN} .

10.3.dd EF_{MBI} (Mailbox Identifier)

This EF contains information to associate mailbox dialling numbers in EF_{MBDN} with a message waiting indication group type and subscriber profile (as defined in 3G TS 23.097 [54]). A message waiting indication group type may either be Voicemail, Fax, Electronic Mail or Other (as defined in 3G TS 23.038 [12] for Data Coding Scheme).

This EF contains as many records as there are subscriber profiles (shall be record to subscriber profile). Each record contains references to mailbox dialling numbers in EF_{MBDN} (one reference for each message waiting indication group type).

This EF is mandatory if EF_{SST} indicates that the Mailbox Dialling Numbers service is available.

Identifier	r: '6Fxx' Structure: linear fixed				<u>Optional</u>	
Record length: X bytes, X>=4 Update			activity:	: low		
Access Conditio	ns:	PIN				
UPDATE		PIN PIN/A	ADM			
(fixed during administrative management)						
DEACTIVATE ADM						
ACTIVAT	ACTIVATE ADM					
	1					
<u>Bytes</u>		<u>Descripti</u>	<u>on</u>	M/O	<u>Length</u>	
<u>1</u>	Mailbox Dialling Number Identifier – Voicemail		M	1 byte		
<u>2</u>	Mailbox Dialling Number Identifier – Fax		<u>M</u>	1 byte		
<u>3</u>	Mailbox Dialling Number Identifier – Electronic		<u>M</u>	1 byte		
	<u>Mail</u>					
<u>4</u>	Mailbox Diallin	g Number Id	<u>entifier – Other</u>	<u>M</u>	<u>1byte</u>	

⁻ Mailbox Dialling Number Identifier (message waiting group type = Voicemail, Fax, Electronic Mail or Other).

Coding:

Identifies the mailbox dialling number to be associated with message waiting type.

 $^{\circ}$ 00' – no mailbox dialling number associated with message waiting indication group type $^{\circ}$ xx' – record number in EF_{MBDN} associated with message waiting indication group type

10.3.ee EF_{MWIS} (Message Waiting Indication Status)

This EF contains the status of indicators that define whether or not a Voicemail, Fax, Electronic Mail or Other message is waiting (as defined in 3G TS 23.038 [12] for message waiting indication group types). The ME uses the status after re-activation to determine whether or not to display the respective message-waiting indication on its display.

This EF contains as many records as there are subscriber profiles (shall be record to subscriber profile) as defined in 3G TS 23.097 [54] for MSP.

Identifier: '	Identifier: '6Fxx' Stru		ucture: Linear fixed		<u>Optional</u>
Record length: X bytes, X >= 5 Update ac			activity:	<u>high</u>	
Access Conditions: READ PIN UPDATE PIN DEACTIVATE ADM ACTIVATE ADM					
<u>Bytes</u>		Descrip	<u>tion</u>	M/O	<u>Length</u>
<u>1</u>	Message Waiting Indicator Status		<u>M</u>	1 byte	
<u>2</u>	Number of Voicemail Messages Waiting			<u>M</u>	1 byte
<u>3</u>	3 Number of Fax Messages Waiting			<u>M</u>	1 byte
4	Number of Electronic Mail Messages Waiting			<u>M</u>	1 byte
<u>5</u>	Number of C	ther Messag	es Waiting	<u>M</u>	1 byte

Message Waiting Indication Status

Contents:

Indicates the status of the message-waiting indication.

Coding:

The indicator status for each indicator type is 1 bit long and set as follows:

<u>bit = 1: Set Indication Active</u> bit = 0: Set Indication Inactive



Number of Voicemail Messages Waiting

Contents:

Contains the number of voicemail messages waiting (see 3G TS 23.040 [13]).

Coding:

Binary.

Number of Fax Messages Waiting

Contents:

Contains the number of fax messages waiting (see 3G TS 23.040 [13]).

Coding:

Binary.

Number of Electronic Mail Messages Waiting

Contents

Contains the number of electronic mail messages waiting (see 3G TS 23.040 [13])

Coding:

Binary.

Number of Other Messages Waiting

Contents:

Contains the number of other messages waiting (see 3G TS 23.040 [13]).

Coding:

Binary.

10.3.ff EF_{CFIS} (Call Forwarding Indication Status)

This EF contains the status of indicators that are used to record whether call forward is active. The ME uses the status after re-activation to determine whether or not to display the respective Call Forwarding indicator on its display.

This EF contains as many records as there are subscriber profiles (shall be record to subscriber profile) as defined in 3G TS 23.097 [54] for MSP.

Identifier:	'6Fxx'	Stru	ucture: Linear Fixed		<u>Optional</u>
Record length: 16 bytes Update a		activity:	low		
Access Condition	ıs:				
READ	<u> </u>	PIN			
UPDATE		PIN			
DEACTIV	ATE	ADM			
ACTIVAT	<u>E</u>	ADM			
<u>Bytes</u>	<u>Description</u>		M/O	<u>Length</u>	
<u>1</u>	MSP number			M	1 byte
<u>2</u>	CFU indicato	CFU indicator status		M	1 byte
<u>3</u>	Length of BC	Length of BCD number		M	1 byte
<u>4</u>	TON and NPI	<u> </u>		M	1 byte
<u>5 to 14</u>	Dialling Number		M	10 bytes	
<u>15</u>	Extended Capability Configuration Parameters		<u>M</u>	1 byte	
<u>16</u>	Extension 7 F	Record Identi	<u>fier</u>	<u>M</u>	1 byte

NOTE: For contents and coding of data items not detailed below, see the respective data items of EF_{ADN} (subclause 10.5.1), with the exception that Capability/Configuration parameters are stored in the EF_{ECCP} and Extension 7 Record Identifier is used.

MSP number:

Contents:

<u>The MSP number contains the Profile Identity of the subscriber profile. The Profile Identity shall be between 1 and 4 as defined in 3G TS 23.097 [54] for MSP.</u>

Coding:

Binary.

CFU indicator status:

Contents:

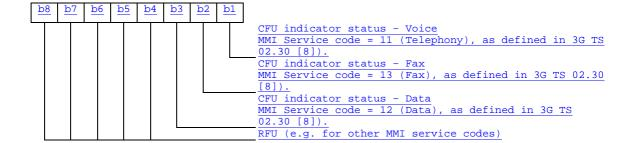
Indicates the status of the call forward unconditional indicator. Service code = 21 (CFU) or 002 (for CFU part of all CF), as defined in 3G TS 02.30 [8]

Coding:

The indicator status for each indicator type is 1 bit long and is set as follows:

bit = 1: Set indication active

bit = 0: Set indication inactive



10.3.gg EF_{EXT5} (Extension5)

This EF is not used

10.3.hh EF_{EXT6} (Extension6)

This EF contains extension data of an MBDN (see MBDN in 10.3.cc).

<u>Identifi</u>	ier: '6Fxx' Structure: linear fixed			<u>Optional</u>	
Reco	ord length: 13 bytes	<u>S</u>	<u>Update</u>	activity	: low
Access Condit READ UPDAT DEACT ACTIVA	ΓΕ	PIN PIN/A (fixed ADM ADM	ADM I during administrative	e manaç	gement)
Bytes		Descriptio	<u>n</u>	M/O	<u>Length</u>
1	Record type			M	1 byte
2 to 12	Extension data			M	11 bytes
<u>13</u>	<u>Identifier</u>			<u>M</u>	1 byte

For contents and coding, see subclause 10.5.10 (EF_{EXT1}).

10.3.ii EF_{EXT7} (Extension7)

This EF contains extension data of a CFIS (Call Forwarding Indication Status - see 10.3.ff).

<u>Identifi</u>	er: '6Fxx'	Str	ructure: linear fixed		<u>Optional</u>
Reco	ord length: 13 byte	<u>s</u>	<u>Update</u>	activity	<u>/: low</u>
Access Condit READ UPDAT DEACT ACTIVA	ΓΕ ΓΙVATE	PIN PIN ADM ADM			
<u>Bytes</u>		Descriptio	<u>n</u>	M/O	<u>Length</u>
<u>1</u>	Record type			<u>M</u>	1 byte
2 to 12	Extension data			<u>M</u>	11 bytes
<u>13</u>	<u>Identifier</u>			M	1 byte

For contents and coding see subclause 10.5.10 (EF_{EXT1}).

10.5.4.2 EF_{ECCP} (Extended Capability Ceonfiguration Pparameters)

This EF contains parameters of required network and bearer capabilities and ME configurations associated with a call established using an abbreviated dialling number, a fixed dialling number, an MSISDN, a last number dialled, a service dialling number, or a barred dialling number, a mailbox dialling number or a call forwarding indication status number.

The number of records of the EF_{ECCP} shall be equal to the number of records of the EF_{CCP} . Each record of the EF_{CCP} shall have a corresponding record in the EF_{ECCP} with the same record number.

If an ME has to update a record, then the ME shall update each record of both files, EF_{CCP} with 10 bytes and EF_{ECCP} with X bytes (X \geq 15).

If an ME has to read a record, then the ME shall check the consistency between the record of the EF_{ECCP} and the corresponding record of the EF_{CCP} and update the record of the EF_{ECCP} with the value of the corresponding record of the EF_{CCP} .

Identifi	er: '6F4F'	Structure: linear fixed		xed		Optional
Reco	Record length: X (X≥15)		U	Update activity: low		: low
Access Condit READ UPDAT INVALI REHAE	Έ	CHV ⁻ CHV ⁻ ADM ADM	1			
Bytes		Descriptio	n		M/O	Length
1 to X	Bearer capability information element			М	X bytes	

- Bearer capability information element

Contents and Coding:

see TS 24.008 [47]. The Information Element Identity (IEI) shall be excluded, i.e. the first byte of the EF_{ECCP} record shall be Length of the bearer capability contents.

Unused bytes are filled with 'FF'.

10.7 Files of GSM

This subclause contains a figure depicting the file structure of the SIM. DF_{GSM} shall be selected using the identifier '7F20'. If selection by this means fails, then DCS 1800 MEs shall, and optionally GSM MEs may then select DF_{GSM} with '7F21'.

- NOTE 1: The selection of the GSM application using the identifier '7F21', if selection by means of the identifier '7F20' fails, is to ensure backwards compatibility with those Phase 1 SIMs which only support the DCS 1800 application using the Phase 1 directory DF_{DCS1800} coded '7F21'.
- NOTE 2: To ensure backwards compatibility with those Phase 1 DCS 1800 MEs which have no means to select DF_{GSM} two options have been specified. These options are given in GSM 09.91 [17].

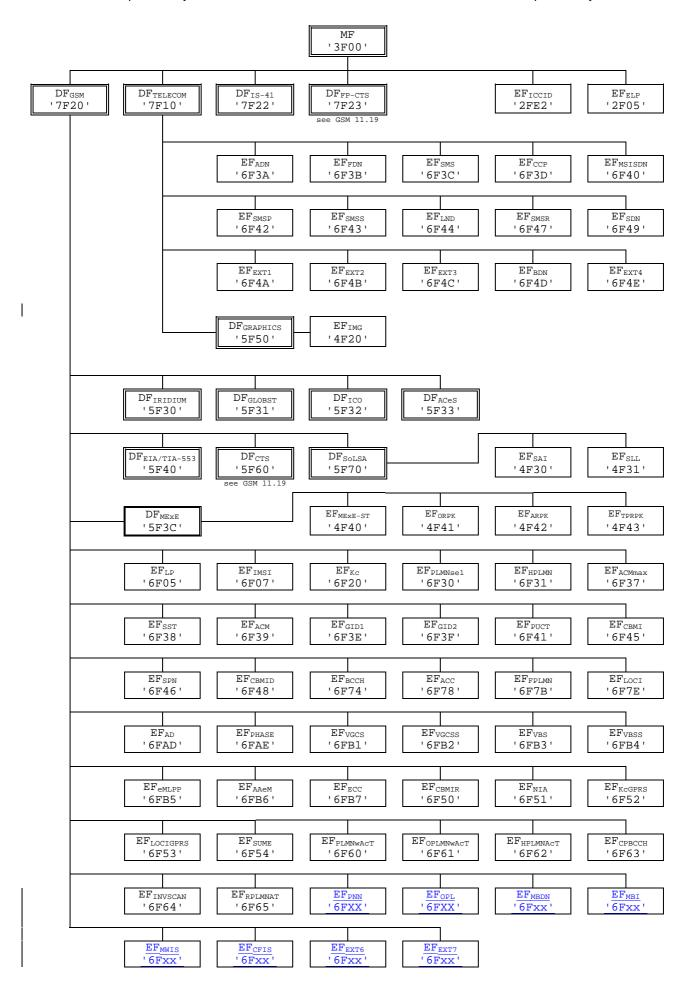


Figure 8: File identifiers and directory structures of GSM

11.5.1 Dialling numbers

The following procedures may not only be applied to EF_{ADN} and its associated extension files EF_{CCP} and EF_{EXT1} as described in the procedures below, but also to EF_{EFDN} , EF_{MSISDN} , EF_{LND} , EF_{BDN_2} and EF_{SDN} and EF_{MBDN} and their associated extension files. If these files are not allocated and activated, as denoted in the SIM service table, the current procedure shall be aborted and the appropriate EFs shall remain unchanged.

As an example, the following procedures are described as applied to ADN.

Requirement: Service n°2 "allocated and activated"

(Service n°3 for FDN,

Service n°9 for MSISDN,

Service n°13 for LND,

Service n°18 for SDN₂,

Service n°31 for BDN,

Service n°cc for MBDN)

Update:

The ME analyses and assembles the information to be stored as follows (the byte identifiers used below correspond to those in the description of the EFs in subclauses 10.5.1, 10.5.4 and 10.5.10):

- i) The ME identifies the Alpha-tagging, Capability/Configuration Identifier and Extension1 Record Identifier.
- ii) The dialling number/SSC string shall be analysed and allocated to the bytes of the EF as follows:
 - if a "+" is found, the TON identifier is set to "International";
 - if 20 or less "digits" remain, they shall form the dialling number/SSC string;
 - if more than 20 "digits" remain, the procedure shall be as follows:

Requirement:

Service n°10 "allocated and activated";

(Service n°10 applies also for MSISDN and LND;

Service n°11 for FDN;

Service n°19 for SDN;

Service n°32 for BDN:

Service n°cc for MBDN).

The ME seeks for a free record in EF_{EXT1}. If an Extension1 record is not marked as "free", the ME runs the Purge procedure. If an Extension1 record is still unavailable, the procedure is aborted.

The first 20 "digits" are stored in the dialling number/SSC string. The value of the length of BCD number/SSC contents is set to the maximum value, which is 11. The Extension1 record identifier is coded with the associated record number in the EF_{EXT1} . The remaining digits are stored in the selected Extension1 record where the type of the record is set to "additional data". The first byte of the Extension1 record is set with the number of bytes of the remaining additional data. The number of bytes containing digit information is the sum of the length of BCD number/SSC contents of EF_{ADN} and byte 2 of all associated chained Extension1 records containing additional data (see subclauses 10.5.1 and 10.5.10).

iii) If a called party subaddress is associated to the ADN/SSC the procedure shall proceed as follows:

Requirement:

Service n°10 "allocated and activated"

(Service n°10 applies also for MSISDN and LND;

Service n°11 for FDN; Service n°19 for SDN; Service n°32 for BDN; Service n°cc for MBDN.)

If the length of the called party subaddress is less than or equal to 11 bytes (see TS 04.08 [15] for coding):

- the ME seeks for a free record in EF_{EXT1}. If an Extension1 record is not marked as "free", the ME runs the Purge procedure. If an Extension1 record is still unavailable, the procedure is aborted;
- the ME stores the called party subaddress in the Extension1 record, and sets the Extension1 record type to "called party subaddress".

If the length of the called party subaddress is greater than 11 bytes (see TS 04.08 [15] for coding):

- the ME seeks for two free records in EF_{EXT1}. If no such two records are found, the ME runs the Purge procedure. If two Extension1 records are still unavailable, the procedure is aborted;
- the ME stores the called party subaddress in the two Extension1 records. The identifier field in the
 Extension1 record containing the first part of the subaddress data is coded with the associated EF_{EXT1}
 record number containing the second part of the subaddress data. Both Extension1 record types are set to
 "called party subaddress".

Once i), ii), and iii) have been considered the ME performs the updating procedure with EF_{ADN}. If the SIM has no available empty space to store the received ADN/SSC, or if the procedure has been aborted, the ME advises the user.

NOTE 1: For reasons of memory efficiency the ME is allowed to analyse all Extension1 records to recognize if the additional or subaddress data to be stored is already existing in EF_{EXT1}. In this case the ME may use the existing chain or the last part of the existing chain from more than one ADN (LND, MSISDN). The ME is only allowed to store extension data in unused records. If existing records are used for multiple access, the ME shall not change any data in those records to prevent corruption of existing chains.

Erasure: The ME sends the identification of the information to be erased. The content of the identified

record in EF_{ADN} is marked as "free".

Request: The ME sends the identification of the information to be read. The ME shall analyse the data of

 EF_{ADN} (subclause 10.5.1) to ascertain, whether additional data is associated in EF_{EXT1} or EF_{CCP} . If necessary, then the ME performs the reading procedure on these EFs to assemble the complete

ADN/SSC.

Purge: The ME shall access each EF which references EF_{EXT_1} (EF_{EXT_2} , EF_{EXT_6}) for storage and shall

identify records in these files using extension data (additional data or called party subaddress). Note that existing chains have to be followed to the end. All referred Extension1 (Extension2. Extension6) records are noted by the ME. All Extension1 (Extension2. Extension6) records not

noted are then marked by the ME as "free" by setting the whole record to 'FF'.

NOTE 2: Dependent upon the implementation of the ME, and in particular the possibility of erasure of ADN/SSC records by Phase 1 MEs, which have no knowledge of the EF_{EXT1}, it is possible for Extension1 records to be marked as "used space" (not equal to 'FF'), although in fact they are no longer associated with an ADN/SSC record.

The following three procedures are only applicable to service n°3 (FDN).

FDN capability request. The ME has to check the state of service $n^{\circ}3$, i.e. if FDN is "enabled" or "disabled". In case of enabled FDN, the ME has to switch to a restrictive terminal mode (see TS 02.07). To ascertain the state of FDN, the ME checks in EF_{SST} whether or not ADN is activated. If ADN is not activated, service $n^{\circ}3$ is enabled. If ADN is activated, the ME checks the response data of EF_{ADN} . If EF_{ADN} is invalidated, service $n^{\circ}3$ is enabled. In all other cases service $n^{\circ}3$ is disabled.

FDN disabling. The FDN disabling procedure requires that CHV2 verification procedure has been performed successfully and that ADN is activated. If not, FDN disabling procedure will not be executed successfully. To disable FDN capability, the ME rehabilitates EF_{ADN} . The invalidate/rehabilitate flag of EF_{ADN} , which is implicitly set by the REHABILITATE command, is at the same time the indicator for the state of the service $n^{\circ}3$. If ADN is not activated, disabling of FDN is not possible and thus service $n^{\circ}3$ is always enabled (see FDN capability request).

NOTE 3: If FDN is disabled (by rehabilitating EF_{ADN}) using an administrative terminal then the FDN disabling procedure of this administrative terminal need also to rehabilitate EF_{IMSI} and EF_{LOCI} to ensure normal operation of the SIM in a phase 1 ME or a phase 2 ME which does not support FDN.

FDN enabling. The FDN enabling procedure requires that CHV2 verification procedure has been performed successfully. If not, FDN enabling procedure will not be executed successfully. To enable FDN capability, the ME invalidates EF_{ADN} . The invalidate/rehabilitate flag of EF_{ADN} , which is implicitly cleared by the INVALIDATE command, is at the same time the indicator for the state of the service $n^{\circ}3$ (see FDN capability request). If ADN is not activated, service $n^{\circ}3$ is always enabled.

Invalidated ADNs may optionally still be readable and updatable depending on the file status (see subclause 9.3)

The following three procedures are only applicable to service n°31 (BDN).

BDN capability request. The ME has to check the state of service $n^{\circ}31$, i.e. if BDN is "enabled" or "disabled". BDN service is "enabled" only if service $n^{\circ}31$ is allocated and activated, and EF_{BDN} is not invalidated. In all other cases, the BDN service is "disabled".

BDN disabling. The BDN disabling procedure requires that CHV2 verification procedure has been performed successfully. If not, BDN disabling procedure will not be executed successfully. To disable BDN capability, the ME invalidates EF_{BDN} . The invalidate/rehabilitate flag of EF_{BDN} , which is implicitly cleared by the INVALIDATE command, is at the same time the indicator for the state of the service $n^{\circ}31$ (see BDN capability request).

BDN enabling. The BDN enabling procedure requires that CHV2 verification procedure has been performed successfully. If not, BDN enabling procedure will not be executed successfully. To enable BDN capability, the ME rehabilitates EF_{BDN} . The invalidate/rehabilitate flag of EF_{BDN} , which is implicitly set by the REHABILITATE command, is at the same time the indicator for the state of the service $n^{\circ}31$ (see BDN capability request).

Invalidated BDNs (when BDN capability is disabled) may optionally still be readable and updatable depending on the file status (see subclause 9.3).

11.5.aa PLMN Network Name

Requirement: Service n°aa "available".

Request: The ME performs the reading procedure with EF_{PNN}.

11.5.bb Operator PLMN List

Requirement: Service n°bb "available".

Request: The ME performs the reading procedure with EF_{OPL}

11.5.cc Message Waiting Indication

- Requirement: Service n°dd "available".

- Request: The ME performs the reading procedure with EF_{MWIS}.

- Update: The ME performs the updating procedure with EF_{MWIS}.

11.5.dd Call Forwarding Indication Status

- Requirement: Service n°ee "available".

- Request: The ME performs the reading procedure with EF_{CFIS}.

- Update: The ME performs the updating procedure with EF_{CFIS}.

Annex D (informative): Suggested contents of the EFs at pre-personalization

If EFs have an unassigned value, it may not be clear from the main text what this value should be. This annex suggests values in these cases.

File IdentificationDescription'2FE2'ICC identificationoperator dependar'2F05'Extended Language preference'FFFF''6F05'Language preference'FF''6F07'IMSIoperator dependar'6F20'Ciphering key Kc'FFFF07'	nt (see 10.1.1)
'2F05'Extended Language preference'FFFF''6F05'Language preference'FF''6F07'IMSIoperator dependar	
'6F05' Language preference 'FF' '6F07' IMSI operator dependar	
'6F20' Ciphering key Kc 'FFFF07'	nt (see 10.3.2)
'6F30' PLMN selector 'FFFF'	
'6F31' HPLMN search period 'FF'	
'6F37' ACM maximum value '000000' (see note	1)
'6F38' SIM service table operator dependar	nt (see 10.3.7)
'6F39' Accumulated call meter '000000'	
'6F3E' Group identifier level 1 operator dependar	
'6F3F' Group identifier level 2 operator dependar	nt
'6F41' PUCT 'FFFFF0000'	
'6F45' CBMI 'FFFF'	
'6F46' Service provider name 'FFFF'	
'6F48' CBMID 'FFFF'	
'6F49' Service Dialling Numbers 'FFFF'	
'6F74' BCCH information 'FFFF'	
'6F78' Access control class operator dependar	nt (see 10.1.12)
'6F7B' Forbidden PLMNs 'FFFF'	
'6F7E Location information 'FFFFFFF xxxxxx	: 0000 FF 01'
(see note 2)	
'6FAD' Administrative data operator dependar	nt (see 10.3.15)
'6FAE' Phase identification see 10.3.16	
'6F3A' Abbreviated dialling numbers 'FFFF'	
'6F3B' Fixed dialling numbers 'FFFF'	
'6F3C' Short messages '00FFFF'	
'6F3D' Capability configuration parameters 'FFFF'	
'6F40' MSISDN storage 'FFFF'	
'6F42' SMS parameters 'FFFF'	
'6F43' SMS status 'FFFF'	
'6F44' Last number dialled 'FFFF'	
'6F47' Short message status reports '00FFFF'	
'6F4A' Extension 1 'FFFF' '6F4B' Extension 2 'FFFF'	
'6F4B' Extension 2 'FFFF' '6F4C' Extension 3 'FFFF'	
'6F4D' Barred dialling numbers 'FFFF'	
'6F4E' Extension 4 'FFFF'	
'6F4F' Extended capability configuration parameters 'FFFF'	
'6F51' Network's indication of alerting 'FFFF'	
'6F52' GPRS Ciphering key KcGPRS 'FFFF07'	
	F xxxxxx 0000 FF 01'
'6F54' SetUpMenu Elements operator dependar	
'6F58' Comparison method information 'FFFF'	it (See 10.3.34)
'6F60' User controlled PLMN Selector with Access 'FFFFF0000FF	FFF0000'
Technology	
'6F61' Operator controlled PLMN Selector with 'FFFFF0000FF	FFFF0000'
Access Technology	
'6F62' HPLMN Selector with Access Technology 'FFFFF0000FF	FFFF0000'
'6F63' CPBCCH information 'FFFF'	
'6F64' Investigation Scan '00'	
'6F65' RPLMN last used Access Technology '0000'	
'4F20' Image data '00FFFF'	
'4F30' SoLSA Access Indicator) '00FFFF'	
'4F31' SoLSA LSA List 'FFFF'	
<u>'6Fxx'</u> PLMN Network Name Operator dependant	<u>t</u>
'6Fxx' Operator PLMN List Operator dependant	
<u>'6Fxx'</u> <u>Mailbox Dialling Numbers</u> <u>Operator dependan</u>	
<u>'6Fxx'</u> Extension 6 '00 FFFF'	
<u>'6Fxx'</u> <u>Mailbox Identifier</u> <u>Operator dependan</u>	<u>t</u>
<u>'6Fxx'</u> <u>Message Waiting Indication Status</u> <u>'00 00 00 00 00'</u>	
<u>'6Fxx'</u> Call Forwarding Indication Status 'xx 00 FFFF'	
Of AA Call Forwarding Indication Status XX 00 FFFF	

NOTE 1: The value '000000' means that ACMmax is not valid, i.e. there is no restriction on the ACM. When assigning a value to ACMmax, care should be taken not to use values too close to the maximum possible value 'FFFFFF', because the INCREASE command does not update EF_{ACM} if the units to be added would exceed 'FFFFFF'. This could affect the call termination procedure of the Advice of Charge function.

NOTE 2: xxxxxx stands for any valid MCC and MNC, coded according to TS 04.08 [15].

Annex I (informative): EF changes via Data Download or SIM Toolkit applications

This annex defines if changing the content of an EF by the network (e.g. by sending an SMS), or by SIM Toolkit Application (e.g. by using the SIM API), is advisable. Updating of certain EFs, "over the air" such as EF_{ACC} could result in unpredictable behaviour of the MS; these are marked "Caution" in the table below. Certain EFs are marked "No"; under no circumstances should "over the air" changes of these EFs be considered.

File identification	Description	Change advised
'2F05'	Extended Language preference	Yes
'2FE2'	ICC identification	No
'4F20'	Image data	Yes
'4Fxx'	Image Instance data Files	Yes
'6F05'	Language preference	Yes
'6F07'	IMSI	Caution (note)
'6F20'	Ciphering key Kc	No
'6F2C'	De-personalization Control Keys	Caution
'6F30'	PLMN selector	Caution
'6F31'	HPLMN search period	Caution
'6F32'	Co-operative network	Caution
'6F37'	ACM maximum value	Yes
'6F38'	SIM service table	Caution
'6F39'	Accumulated call meter	Yes
'6F3A'	Abbreviated dialling numbers	Yes
'6F3B'	Fixed dialling numbers	Yes
'6F3C'	Short messages	Yes
'6F3D'	Capability configuration parameters	Yes
'6F3E'	Group identifier level 1	Yes
'6F3F'	Group identifier level 2	Yes
'6F40'	MSISDN storage	Yes
'6F41'	PUCT	Yes
'6F42'	SMS parameters	Yes
'6F43'	SMS status	Yes
'6F44'	Last number dialled	Yes
'6F45'	CBMI	Caution
'6F46'	Service provider name	Yes
'6F47'	Short message status reports	Yes
'6F48'	CBMID	Yes
'6F49'	Service Dialling Numbers	Yes
'6F4A'	Extension 1	Yes
'6F4B'	Extension 2	Yes
'6F4C'	Extension 3	Yes
'6F4D'	Barred dialling numbers	Yes
'6F4E'	Extension 4	Yes
'6F50'	CBMIR	Yes
'6F51'	Network's indication of alerting	Caution
'6F52'	GPRS Ciphering key KcGPRS	No
'6F53'	GPRS Location Information	Caution
'6F58'	Comparison method information	
'6F60'	User controlled PLMN Selector with Access Technology	see 3GPP TS 22.011
'6F61'	Operator controlled PLMN Selector with Access Technology	Caution
'6F62'	HPLMN Selector with Access Technology	Caution
'6F63'	CPBCCH information	No
'6F64'	Investigation scan	Caution
'6F65'	RPLMN last used Access Technology	No
'6F74'	BCCH information	No
'6F78'	Access control class	Caution
'6F7B'	Forbidden PLMNs	Caution
'6F7E'	Location information	No (note)
'6FAD'	Administrative data	Caution
'6FAE'	Phase identification	Caution

File identification	Description	Change advised	
'6FB1'	Voice Group Call Service	Yes	
'6FB2'	Voice Group Call Service Status	Yes	
'6FB3'	Voice Broadcast Service	Yes	
'6FB4'	Voice Broadcast Service Status	Yes	
'6FB5'	Enhanced Multi Level Pre-emption and Priority	Yes	
'6FB6'	Automatic Answer for eMLPP Service	Yes	
'6FB7'	Emergency Call Codes	Caution	
<u>'6Fxx'</u>	PLMN Network Name	Yes	
<u>'6Fxx'</u>	Operator PLMN List	<u>Yes</u>	
<u>'6Fxx'</u>	Mailbox Dialling Numbers	<u>Yes</u>	
<u>'6Fxx'</u>	Extension 6	<u>Yes</u>	
<u>'6Fxx'</u>	Mailbox Identifier	Caution	
<u>'6Fxx'</u>	Message Waiting Indication Status	Caution	
<u>'6Fxx'</u>	Call Forwarding Indication Status	Caution	
<u>'6Fxx'</u>	Extension 7	Yes	
NOTE: If EF _{IMSI} is changed, the SIM should issue REFRESH as defined in TS 11.14 [27] and update EF _{LOCI} accordingly.			

Tdoc T3-010385

(revised version of T3-010244)

										CR-Form-v3
			CHAN	GE RE	EQU	EST				
[≆] TS	31.1	02 CR	082	Ж 1	rev _	æ	Current vers	sion: 🗸	4.0.0	ж
For <u>HELP</u> or	n using th	nis form, see	e bottom o	of this pag	e or loo	k at the	e pop-up text	over th	ne ₩ syn	nbols.
Proposed chang	e affects	s: # (U)	SIMX	ME/UE	X Ra	idio Ac	cess Networ	k	Core Ne	twork
Title:	₩ Addi	tion of Ope	rators Pref	ferences f	ile for G	PRS s	ervice usage)		
Source:	Ж Т3									
Work item code:	ж TEI						Date: ∺	10/05	5/01	
Category:	ж <mark>В</mark>						Release: #	REL-	4	
	F A E C Detail	ne of the following of	correction) ds to a corr f feature), I modification ons of the a	rection in a on of featul) bove categ	re)		Use <u>one</u> of 2 e) R96 R97 R98 R99 REL-4 REL-5	(GSM F (Releas (Releas (Releas	Phase 2) se 1996) se 1997) se 1998) se 1999) se 4)	eases:
Reason for chan							defines the cully specify th			
Summary of cha	nge: ₩	connection service tab	s. Therefo le for the a rator Pref	ore this fie addition of erences T	ld being the opt LV enc	option ional fe oded tr	ey parameter lal has one c eature. Seco ransparent fil dure	hange indly the	in the US addition	n of the
Consequences in not approved:	f #	Indetermina manufactu		iour of GP	RS ser	vices d	ependant on	the Te	rminal	
Clauses affected	l:	4.2.8, 4.4,	4.7, 5.3.2x	x, Annex A	, Annex	D, An	nex E			
Other specs Affected:	*	Test spe	ore specifications ecifications	5	×					
Other comments	: ¥									

4.2.8 EF_{UST} (USIM Service Table)

This EF indicates which services are available. If a service is not indicated as available in the USIM, the ME shall not select this service.

Identifi	ifier: '6F38' Stru		ucture: transparent	arent Mandatory	
	SFI: '04'				
File s	size: X bytes, X >=	1	Update activity: low		
Access Condit READ UPDAT DEACTIVE	ΓΕ ΓΙVATE	PIN ADM ADM ADM			
Bytes		Descriptio	n	M/O	Length
1	Services n°1 to	n°8		М	1 byte
2	Services n°9 to	n°16		0	1 byte
3	Services n°17 to	o nº24		0	1 byte
4	Services n°25 to	o nº32		0	1 byte
etc.					
X	Services n°(8X-	7) to n°(8X)		0	1 byte

-Services

Contents: Service n°1: Local Phone Book

Service n°2: Fixed Dialling Numbers (FDN)

Service n°3: Extension 2

Service n°4: Service Dialling Numbers (SDN)

Service n°5: Extension3

Service n°6: Barred Dialling Numbers (BDN)

Service n°7: Extension4

Service n°8: Outgoing Call Information (OCI and OCT)
Service n°9: Incoming Call Information (ICI and ICT)

Service n°10: Short Message Storage (SMS)

Service n°11: Short Message Status Reports (SMSR)
Service n°12: Short Message Service Parameters (SMSP)

Service n°13: Advice of Charge (AoC)

Service n°14: Capability Configuration Parameters (CCP)

Service n°15: Cell Broadcast Message Identifier

Service n°16: Cell Broadcast Message Identifier Ranges

Service n°17: Group Identifier Level 1
Service n°18: Group Identifier Level 2
Service n°19: Service Provider Name

Service n°20: User controlled PLMN selector with Access Technology

Service n°21: MSISDN Service n°22: Image (IMG)

Service n°23: Not used (reserved for SoLSA)

Service n°24: Enhanced Multi-Level Precedence and Pre-emption Service

Service n°25: Automatic Answer for Emlpp

Service n°26: RFU

Service n°27: GSM Access

Service n°28: Data download via SMS-PP
Service n°29: Data download via SMS-CB
Service n°30: Call Control by USIM
Service n°31: MO-SMS Control by USIM
Service n°32: RUN AT COMMAND command
Service n°33: Packet Switched Domain

Service n°33: Packet Switched Domain
Service n°34: Enabled Services Table
Service n°35: APN Control List (ACL)
Service n°36: Depersonalisation Control Keys

Service n°37: Co-operative Network List
Service n°38: GSM security context
Service n°39 CPBCCH Information
Service n°40 Investigation Scan

Service n°41 MExE

Service n°42 Operator controlled PLMN selector with Access Technology

Service n°43 HPLMN selector with Access Technology

Service n° XX GPRS Operator Preferences

The EF shall contain at least one byte. Further bytes may be included, but if the EF includes an optional byte, then it is mandatory for the EF to also contain all bytes before that byte. Other services are possible in the future and will be coded on further bytes in the EF. The coding falls under the responsibility of the 3GPP.

Coding:

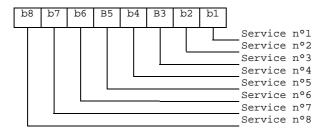
1 bit is used to code each service:

bit = 1: service available;

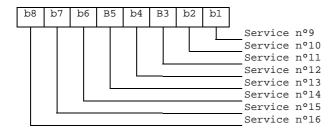
bit = 0: service not available.

Service available means that the USIM has the capability to support the service and that the service is available for the user of the USIM unless the service is identified as "disabled" in EF_{EST}.
 Service not available means that the service shall not be used by the USIM user, even if the USIM has the capability to support the service.

First byte:



Second byte:



etc.

4.4.x EF_{GPRSOperPrefs} (GPRS Operator Preferences)

This EF contains the Operators preferences for the use of the GPRS service.

<u>Identifi</u>	er: '6Fxx'	Structure: transp		<u>parent</u>		<u>Optional</u>
<u>SF</u>	l :'xx'					
F	ile size: X bytes			Update	activity	r: low
Access Condit READ UPDAT DEACT ACTIV	ΓΕ ΓΙVATE	PIN ADM ADM ADM				
<u>Bytes</u>		Descriptio	<u>n</u>		M/O	<u>Length</u>
<u>1 – X</u>	TLV object(s) co		RS operator		<u>M</u>	

- EF_{OperPrefs} Cell Information tags

Tag Value	Tag Description
<u>'Ax'</u>	GPRS operator preferences Tag
<u>'80'</u>	GPRS Class A Attachment preferences in Home PLMN tag
<u>'81'</u>	GPRS Class A Detachment preferences in Home PLMN tag
<u>'82'</u>	GPRS Class A Attachment preferences in Roaming PLMN tag
<u>'83'</u>	GPRS Class A Detachment preferences in Roaming PLMN tag

After the constructed 'Ax' Tag object the TLVs thereafter define preferences for the terminal settings for a particular Class of terminal. These preferences cannot be repeated i.e. the tag value cannot be repeated.

- GPRS Attachment Preferences for Class A in home PLMN TLV

Contents

This TLV defines the Operators Class A terminal GPRS Attachment Preferences when in the Home PLMN.

Coding

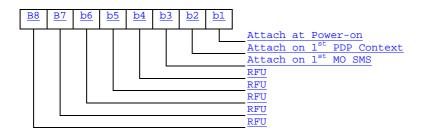
<u>Description</u>	M/O	<u>Length</u>
GPRS Class A Attachment Preferences in Home PLMN Tag	<u>M</u>	<u>1</u>
Length	<u>M</u>	<u>1</u>
Class A Attachment Terminal Preferences	M	1

- Class A Attachment Terminal Preferences

Contents

The operators GPRS Attachment Preferences in home PLMN for GPRS Class A terminal operation

Coding



- bit = 1: rule selected;
- bit = 0: rule not selected.

If bits b1 to b8 are not selected then this specifically means that the ME attachment rules take preference.

- GPRS Class A terminal Detachment Preferences in home PLMN TLV

Contents

This TLV details the Operator Preferences for GPRS detachment when in the Home PLMN

Coding

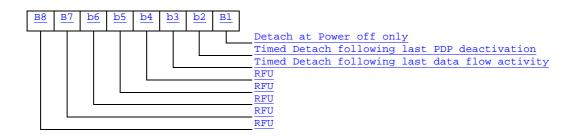
<u>Description</u>	M/O	<u>Length</u>
GPRS Detachment Class A Preferences in home PLMN Tag	<u>M</u>	1
Length	<u>M</u>	<u>1</u>
Terminal Detachment Preferences	<u>M</u>	<u>1</u>
Detachment Timer Value	<u>M</u>	<u>2</u>

-Terminal Detachment Preferences

Contents

The operators GPRS Detachment Preferences in home PLMN for GPRS Class A terminal operation

Coding



- bit = 1: activation rule selected;
- bit = 0: activation rule not selected.

If bit b1 is selected then bits b2 to b8 are ignored.

If bit b2 is selected bit b3 is ignored.

If bit b3 is selected bit b2 is ignored.

If bits b1 to b8 are not selected then this specifically means that the ME detachment rules take preference.

- Detachment Timer Value

Contents

The timer value for the Operator Preferences for timed GPRS detachment for Class A operation in home PLMN for use when bit b2 or b3 is set.

Coding

Value in minutes coded on two bytes: 0 to 65535 ('FFFF')

Value of '0000' means timer expires immediately.

Value of 'FFFF' means timer never expires.

- GPRS Class A Terminal Attachment Preferences in Roaming PLMN TLV

Contents

This TLV details the Operator Preferences for GPRS Attachment when in the Roaming PLMN

Coding

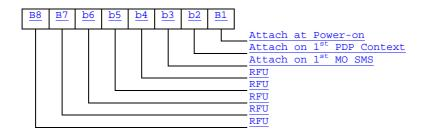
<u>Description</u>	M/O	<u>Length</u>
GPRS Class A Attachment Preferences in Roaming PLMN Tag	<u>M</u>	<u>1</u>
Length	<u>M</u>	<u>1</u>
Class A Attachment Terminal Preferences	<u>M</u>	<u>1</u>

- Class A Attachment Terminal Preferences

Contents

The operators GPRS Attachment Preferences in Roaming PLMN for GPRS Class A terminal operation

Coding



- bit = 1: rule selected;
- bit = 0: rule not selected.

If bits b1 to b8 are not selected then this specifically means that the ME attachment rules take preference.

- GPRS Class A Terminal Detachment Preferences in Roaming PLMN TLV

Contents

This TLV details the Operator Preferences for GPRS detachment when in the Roaming PLMN

Coding

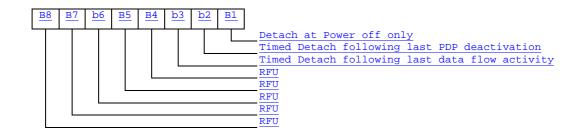
<u>Description</u>	M/O	<u>Length</u>
GPRS Detachment Class A Preferences in Roaming PLMN Tag	<u>M</u>	<u>1</u>
Length	<u>M</u>	<u>1</u>
Terminal Detachment Preferences	<u>M</u>	<u>1</u>
<u>Detachment Timer Value</u>	<u>M</u>	<u>2</u>

- Terminal Detachment Preferences

Contents

The operators GPRS Detachment Preferences in home PLMN for GPRS Class A terminal operation

Coding



- bit = 1: activation rule selected;
- bit = 0: activation rule not selected.

If bit b1 is selected then bits b2 to b8 are ignored.

If bit b2 is selected bit b3 is ignored.

If bit b3 is selected bit b2 is ignored.

If bits b1 to b8 are not selected then this specifically means that the ME detachment rules take preference.

- Detachment Timer Value

Contents

The timer value for the Operator preferences for timed GPRS detachment for Class A terminal operation in Roaming PLMN for use when either bit b2 or b3 is set.

Coding

Value in minutes coded on two bytes: 0 to 65535 ('FFFF')

Value of '0000' means timer expires immediately.

Value of 'FFFF' means timer never expires.

4.7 Files of USIM

This subclause contains two figures depicting the file structure of the UICC and the ADF_{USIM} . ADF_{USIM} shall be selected using the AID and information in EF_{DIR} .

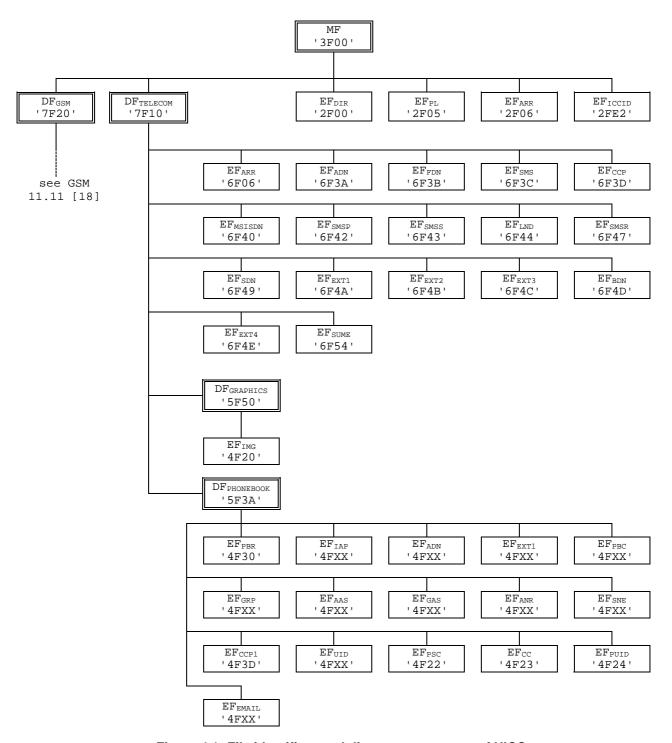
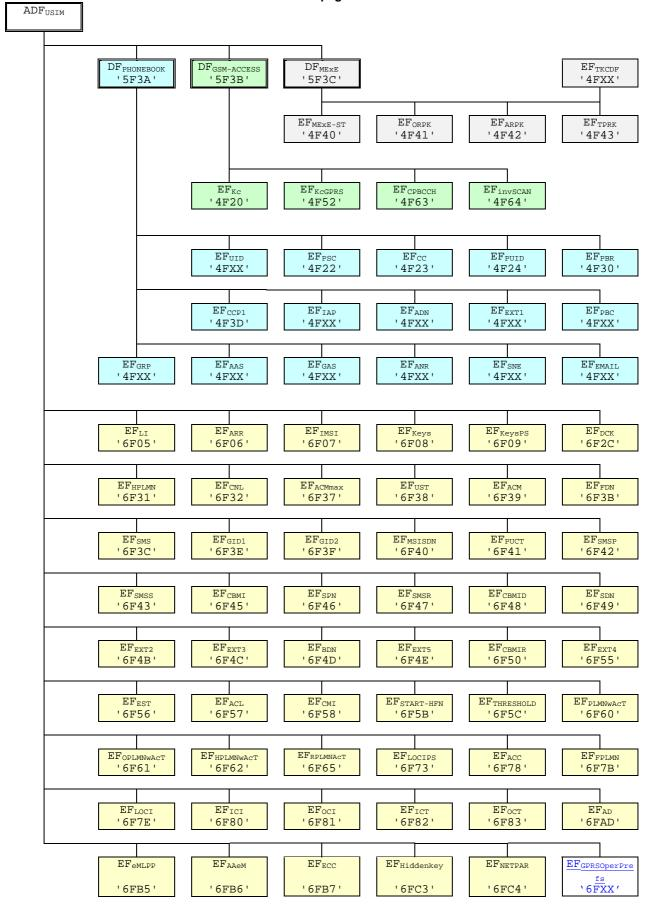


Figure 4.1: File identifiers and directory structures of UICC



5.3.2x

Requirement: Service n° XX Present

Request: The ME performs the reading procedure with EF_{GPRSOperPref}.

Annex A (informative): EF changes via Data Download or USAT applications

This annex defines if changing the content of an EF by the network (e.g. by sending an SMS), or by a USAT Application, is advisable. Updating of certain EFs "over the air" such as EF_{ACC} could result in unpredictable behaviour of the UE; these are marked "Caution" in the table below. Certain EFs are marked "No"; under no circumstances should "over the air" changes of these EFs be considered.

File identification	Description	Change advised
'2F00'	Application directory	
'2F05'	Preferred languages	Yes
'2F06'	Access rule reference	
'2FE2'	ICC identification	No
'4F20'	mage data	Yes
'4FXX'	Image Instance data Files	Yes
'4FXX'	Unique identifier	Yes
'4F22'	Phone book synchronisation counter	Yes
'4F23'	Change counter	Yes
'4F24'	Previous unique identifier	Yes
'4F30'	Phone book reference file	Yes
'4FXX'	Capability configuration parameters 1	Yes
'4F75'	CPBCCH Information	No
'4F76	Investigation Scan	Caution
'4FXX'	Additional number alpha string	Yes
'4FXX'	Additional number	Yes
'4FXX'	Second name entry	Yes
'4FXX'	Grouping information alpha string	Yes
'4FXX'	Phone book control	Yes
'4FXX'	E-mail addresses	Yes
'4FXX'	Index administration phone book	Yes
'4FXX'	Extension 1	Yes
'4FXX'	Abbreviated dialling numbers	Yes
'4FXX'	Grouping file	Yes
'6F05'	Language indication	Yes
'6F07'	IMSI	Caution (Note 1)
'6F08'	Ciphering and integrity keys	No
'6F09'	Ciphering and integrity keys for packet switched domain	No
'6F20'	Ciphering key Kc	No
'6F2C'	De-personalization Control Keys	Caution
'6F31'	HPLMN search period	Caution
'6F32'	Co-operative network list	Caution
'6F37'	ACM maximum value	Yes
'6F38'	USIM service table	Caution
'6F39'	Accumulated call meter	Yes
'6F3B'	Fixed dialling numbers	Yes
'6F3C'	Short messages	Yes
'6F3D'	Capability configuration parameters	Yes
'6F3E'	Group identifier level 1	Yes
'6F3F'	Group identifier level 2	Yes
	Continued	I

File identification	Description	Change advise
'6F40'	MSISDN storage	Yes
'6F41'	PUCT	Yes
'6F42'	SMS parameters	Yes
'6F43'	SMS status	Yes
'6F44'	Last number dialled	Yes
'6F45'	СВМІ	Caution
'6F46'	Service provider name	Yes
'6F47'	Short message status reports	Yes
'6F48'	CBMID	Yes
'6F49'	Service Dialling Numbers	Yes
'6F4B'	Extension 2	Yes
'6F4C'	Extension 3	Yes
'6F4D'	Barred dialling numbers	Yes
'6F4E'	Extension 5	Yes
'6F4F'	Capability configuration parameters 2	Yes
'6F50'	CBMIR	Yes
'6F52'	GPRS Ciphering key KcGPRS	No
'6F54'	SetUp Menu Elements	Yes
'6F56'	Enabled services table	
'6F57'	Access point name control list	
'6F58'	Comparison method information	
'6F5B'	Initialisation value for Hyperframe number	Caution
'6F5C'	Maximum value of START	Yes
'6F60'	User controlled PLMN selector with Access Technology	No
'6F61'	Operator controlled PLMN selector with Access Technology	Caution
'6F62'	HPLMN selector with Access Technology	Caution
'6F63'	RPLMN last used Access Technology	Caution
'6F73'	Packet switched location information	Caution
'6F78'	Access control class	Caution
'6F7B'	Forbidden PLMNs	Caution
'6F7E'	Location information	No (Note 1)
'6F80'	Incoming call information	Yes
'6F81'	Outgoing call information	Yes
'6F82'	Incoming call timer	Yes
'6F83'	Outgoing call timer	Yes
'6FAD'	Administrative data	Caution
'6FB5'	Enhanced Multi Level Pre-emption and Priority	Yes
'6FB6'	Automatic Answer for eMLPP Service	Yes
'6FB7'	Emergency Call Codes	Caution
'6FC2'	Group identity	No
'6FC3'	Key for hidden phone book entries	140
'6FC4'	Network Parameters	No
<u>'6Fxx'</u>	GPRS Operator Preferences	Caution
<u> </u>	STATE SPORGED TOTOLOGISTOS	<u>Cadion</u>
OTE1: If EF _{IMSI} is EF _{LOCI} acc	changed, the UICC should issue REFRESH as defined in TS 3	31.111 and update

Annex D (informative): Tags defined in 31.102

Tag	Name of Data Element	Usage
'A0'	GSM cell information	Network Parameters (EF _{NETPAR})
	The following are encapsulated under 'A0':	
	'80' GSM Camping Frequency data object	
	'81' GSM Neighbour Frequency Information data object	
'A1'	FDD cell information	Network Parameters (EF _{NETPAR})
	The following are encapsulated under 'A1':	
	'80' FDD Intra Frequency data object	
	'81' FDD Inter Frequency Information data object	
'A2'	TDD cell information	Network Parameters (EF _{NETPAR})
	The following are encapsulated under 'A2':	
	'80' TDD Intra Frequency data object	
	'81' TDD Inter Frequency Information data object	
'D8'	Indicator for type 1 EFs (amount of records equal to master EF)	Phone Book Reference File (EF _{PBR})
'D9'	Indicator for type 2 EFs (EFs linked via the index administration file)	Phone Book Reference File (EF _{PBR})
'DA'	Indicator for type 3 EFs (EFs addressed inside a TLV object)	Phone Book Reference File (EF _{PBR})
	The following are encapsulated under 'XZ':	
	'C0' EF _{ADN} data object	
	'C1' EF _{IAP} data object	
	'C2' EF _{ECT1} data object	
	'C3' EF _{SNE} data object	
	'C4' EF _{ANR} data object	
	'C5' EF _{PBC} data object	
	'C6' EF _{GRP} data object	
	'C7' EF _{AAS} data object	
	'C8' EFGAS data object	
	'C9' EF _{UID} data object	
	'CA' EF _{EMAIL} data object 'CB' EF _{CCP1} data object	
'DB'	- 00(1	Poppose to ALITHENTICATE
DB DB	Successful 3G authentication Synchronisation failure	Response to AUTHENTICATE Response to AUTHENTICATE
'DD'	Access Point Name	APN Control List (EF _{ACL})
'AX'	GPRS Operator Preferences:	APN CONTO LIST (EFACL)
AA	The following are encapsulated under 'AX':	
	'80' GPRS Class A Attachment Preferences in Home PLMN	
	data object	
	'81' GPRS Class A Detachment Preferences in Home PLMN	
	data object	
	'82' GPRS Class A Attachment Preferences in Roaming PLMN	
	data object	
	'83' GPRS Class A Detachment Preferences in Roaming PLMN	
	data object	

Annex E (informative):

Suggested contents of the EFs at pre-personalization

If EFs have an unassigned value, it may not be clear from the main text what this value should be. This annex suggests values in these cases.

ile Identification	Description	Value
'2F00'	Application directory	Card issuer/operator dependant
'2F05'	Preferred languages	'FFFF'
'2F06'	Access rule reference	Card issuer/operator dependant
'2FE2'	ICC identification	operator dependant
'4F20'	Image data	'00FFFF'
'4FXX'	Image instance data files	'FFFF'
'4FXX'	Unique identifier	'0000'
'4F22'	Phone book synchronisation counter	'0000000'
'4F23'	Change counter	'0000'
'4F24'	Previous unique identifier	'0000'
'4F30'	Phone book reference file	Operator dependant
'4FXX'	Capability configuration parameters 1	'FFFF'
'4F63'	CPBCCH Information	'FFFF'
'4F64'	Investigation PLMN scan	'00'
'4FXX'	E-mail addresses	'FFFF'
'4FXX'	Additional number alpha string	'FFFF'
'4FXX'	Second name entry	'FFFF'
'4FXX'	Abbreviated dialling numbers	'FFFF'
'4FXX'	Grouping file	'0000'
'4FXX'	Grouping information alpha string	'FFFF'
'4FXX'	Phone book control	'0000'
'4FXX'	Index administration phone book	'FFFF'
'4FXX'	Additional number	'FFFF'
'4FXX'	Extension 1	'00FFFF'
'6F05'	Language indication	'FFFF'
'6F07'	IMSI	Operator dependant
'6F08'	Ciphering and integrity keys	'07FFFF'
'6F09'	Ciphering and integrity keys for packet switched domain	'07FFFF'
'6F20'	Ciphering key Kc	'FFFF07'
'6F2C'	De-personalization control keys	'FFFF'
'6F31'	HPLMN search period	'FF'
'6F32'	Co-operative network list	'FFFF'
'6F37'	ACM maximum value	'000000' (see note 1)
'6F38'	USIM service table	Operator dependant
'6F39'	Accumulated call meter	'000000'
'6F3B'	Fixed dialling numbers	'FFFF'
'6F3C'	Short messages	'00FFFF'
'6F3E'	Group identifier level 1	Operator dependant
'6F3F'	Group identifier level 2	Operator dependant
'6F40'	MSISDN storage	'FFFF'
'6F41'	PUCT	'FFFFF0000'
'6F42'	SMS parameters	'FFFF'
'6F43'	SMS status	'FFFF'
'6F45'	CBMI	'FFFF'
'6F46'	Service provider name	Operator dependant
'6F47'	Short message status reports	'00FFFF'
'6F48'	CBMID	'FFFF'
'6F49'	Service Dialling Numbers	'FFFF'
'6F4B'	Extension 2	'00FFFF'
'6F4C'	Extension 3	'00FFFF'
<u> </u>		

File Identification	Description	Value
'6F4D'	Barred Dialling Numbers	'FFFF'
'6F4E'	Extension 5	'00FFFF'
'6F4F'	Capability configuration parameters 2	'FFFF'
'6F50'	CBMIR	'FFFF'
'6F52'	GPRS Ciphering key KcGPRS	'FFFF07'
'6F54'	SetUp Menu Elements	Operator dependant
'6F55'	Extension 4	'FFFF'
'6F56'	Enabled services table	Operator dependant
'6F57'	Access point name control list	'00FFFF'
'6F58'	Comparison method information	'FFFF'
'6F5B'	Initialisation value for Hyperframe number	'0000'
'6F5C'	Maximum value of START	Operator dependant
'6F60'	User controlled PLMN selector with Access Technology	'FFFFF0000FFFFF0000'
'6F61'	Operator controlled PLMN selector with Access Technology	'FFFFF0000FFFFF0000'
'6F62'	HPLMN selector with Access Technology	'FFFFF0000FFFFFF0000'
'6F65'	RPLMN last used Access Technology	'0000'
'6F73'	Packet switched location information	'FFFFFFF FFFFFF xxxxxx 0000 FF 01' (see note 2)
'6F78'	Access control class	Operator dependant
'6F7B'	Forbidden PLMNs	'FFFF'
'6F7E	Location information	'FFFFFFF xxxxxx 0000 FF 01' (see note 2)
'6F80'	Incoming call information	'FFFF 000000 00 01FFFF'
'6F81'	Outgoing call information	'FFFF 000000 01FFFF'
'6F82'	Incoming call timer	'000000'
'6F83'	Outgoing call timer	'000000'
'6FAD'	Administrative data	Operator dependant
'6FB5'	EMLPP	Operator dependant
'6FB6'	AaeM	'00'
'6FB7'	Emergency call codes	Operator dependant
'6FC2'	Group identity	'FFFFFFF'
'6FC3'	Key for hidden phone book entries	'FFFF'
'6FC4'	Network Parameters	'FFFF'
<u>'xxxx'</u>	GPRS Operator Preferences	Operator dependant

NOTE 1: The value '000000' means that ACMmax is not valid, i.e. there is no restriction on the ACM. When assigning a value to ACMmax, care should be taken not to use values too close to the maximum possible value 'FFFFFF', because the INCREASE command does not update EF_{ACM} if the units to be added would exceed 'FFFFFF'. This could affect the call termination procedure of the Advice of Charge function.

NOTE 2: xxxxxx stands for any valid MCC and MNC, coded according to 3G TS 24.008 [9].