From: TSG S3

To: TSG S2

Cc: TSG N2

LS on EUIC

During their meeting in Antwerp, Jan 19-21, S3 has considered the impact of Enhanced User Identity Confidentiality on the security architecture (TS 33.102). The attached CR to TS 33.102 (S3-000081) was agreed by S3.

Attached: S3-000081

| 3G CHANGE REQUEST Please see embedded help file at the bottom of this page for instructions on how to fill in this form correctly | | | | | | | | | |
|------------------------------------------------------------------------------------------------------------------------------------------|---------------------------------------------------------------------------------------------------------------------------------------------------------------------------------------------------------------------------------------------------------------------------------|--------------------------|------------------------------------------------------|---------|----------------------|--------------------------------------------------------------------------------------------------------|-------------|---------------|--|
| | | | 33.102 | CR | | Currer | nt Version: | 3.3.1 | |
| | specification | number ↑ | | ↑ CR nι | umber as allocated b | y 3G support to | eam | | |
| For submission to TSG | | | for appro for informa R cover sheet, version 1 | ation | be marked | box should ed with an X) his form is available from: ftp://ftp.3gpp.org/Information/3GCRF-xx.rtf | | | |
| Proposed change affects: USIM X ME X UTRAN Core Network (at least one should be marked with an X) | | | | | | | | ore Network X | |
| Source: | T-Mo | bil | | | | | Date: 2 | 000-Jan-18 | |
| Subject: | Refin | Refinement EUIC | | | | | | | |
| 3G Work item: Security | | | | | | | | | |
| (only one category E shall be marked C | A Corresponds to a correction in a 2G specification Addition of feature B Addition of feature C Functional modification of feature D Editorial modification Clarification needed after meeting with N2 experts | | | | | | | | |
| Reason for change: | | | | | | | | | |
| Clauses affecte | <u>d:</u> | <mark>2.1, 3.3, 6</mark> | .2 and annex I | В | | | | | |
| Other specs affected: | Other 3G core specifications \rightarrow List of CRs:Other 2G core specifications \rightarrow List of CRs:MS test specifications \rightarrow List of CRs:BSS test specifications \rightarrow List of CRs:O&M specifications \rightarrow List of CRs: | | | | | | | | |
| Other comments: | | | | | | | | | |

help.doc

<----- double-click here for help and instructions on how to create a CR.

2.1 Normative references

- [1] 3G TS 21.133: "3rd Generation Partnership Project (3GPP); Technical Specification Group (TSG) SA; 3G Security; Security Threats and Requirements".
- [2] 3G TS 33.120: "3rd Generation Partnership Project (3GPP); Technical Specification Group (TSG) SA; 3G Security; Security Principles and Objectives".
- [3] UMTS 33.21, version 2.0.0: "Security requirements".
- [4] UMTS 33.22, version 1.0.0: "Security features".
- [5] UMTS 33.23, version 0.2.0: "Security architecture".
- [6] Proposed UMTS Authentication Mechanism based on a Temporary Authentication Key.
- [7] TTC Work Items for IMT-2000 System Aspects.
- [8] Annex 8 of "Requirements and Objectives for 3G Mobile Services and systems" "Security Design Principles".
- [9] ETSI GSM 09.02 Version 4.18.0: Mobile Application Part (MAP) Specification.
- [10] ISO/IEC 11770-3: Key Management Mechanisms using Asymmetric Techniques.
- [11] ETSI SAGE: Specification of the BEANO encryption algorithm, Dec. 1995 (confidential).
- [12] ETSI SMG10 WPB: SS7 Signalling Protocols Threat Analysis , Input Document AP 99-28 to SMG10 Meeting#28, Stockholm, Sweden.
- [13] 3G TS 33.105: "3rd Generation Partnership Project (3GPP); Technical Specification Group (TSG) SA; 3G Security; Cryptographic Algorithm Requirements".
- [26]
 3G TS 23.003: 3rd Generation Partnership Project (3GPP); Technical Specification Group (TSG)

 Core Network (CN); Numbering, addressing and identification

3.3 Abbreviations

For the purposes of the present document, the following abbreviations apply:

| AK | Anonymity Key |
|-----------------------------|---------------------------------------------------------------------------------|
| AKA | Authentication and key agreement |
| AMF | Authentication management field |
| AUTN | Authentication Token |
| AV | Authentication Vector |
| СК | Cipher Key |
| CKSN | Cipher key sequence number |
| CS | Circuit Switched |
| D _{SK(X)} (data) | Decryption of "data" with Secret Key of X used for signing |
| EMSI | Encrypted Mobile Subscriber Identity |
| E _{KSXY(i)} (data) | Encryption of "data" with Symmetric Session Key #i for sending data from X to Y |
| $E_{PK(X)}(data)$ | Encryption of "data" with Public Key of X used for encryption |
| GI | Group Identifier |
| GK | Group Key |
| Hash(data) | The result of applying a collision-resistant one-way hash-function to "data" |
| HE | Home Environment |
| HLR | Home Location Register |
| IK | Integrity Key |
| IMSI | International Mobile Subscriber Identity |
| IV | Initialisation Vector |
| KAC _X | Key Administration Centre of Network X |
| | |

| | Symmetric Session Key #i for sending data from X to Y |
|----------------------|----------------------------------------------------------------------------------------------|
| KS _{XY} (i) | Key Set Identifier |
| KSI KSS | |
| | Key Stream Segment |
| LAI | Location Area Identity |
| MAP | Mobile Application Part |
| MAC | Message Authentication Code |
| MAC-A | The message authentication code included in AUTN, computed using f1 |
| MS MSC | Mobile Station |
| | Mobile Services Switching Centre |
| MT | Mobile Termination |
| NE _X | Network Element of Network X |
| PS D TMSI | Packet Switched |
| P-TMSI | Packet-TMSI |
| Q | Quintet, UMTS authentication vector |
| RAI | Routing Area Identifier |
| RAND | Random challenge |
| RND _X | Unpredictable Random Value generated by X |
| SQN | Sequence number |
| SQN _{UIC} | Sequence number user for enhanced user identity confidentiality |
| SQN _{HE} | Sequence number counter maintained in the HLR/AuC |
| SQN _{MS} | Sequence number counter maintained in the USIM |
| SGSN | Serving GPRS Support Node |
| SIM | (GSM) Subscriber Identity Module |
| SN T | Serving Network |
| | Triplet, GSM authentication vector |
| TE | Terminal Equipment |
| Text1 | Optional Data Field |
| Text2 | Optional Data Field |
| Text3 | Public Key algorithm identifier and Public Key Version Number (eventually included in Public |
| TMOL | Key Certificate) |
| TMSI | Temporary Mobile Subscriber Identity |
| TTP | Trusted Third Party |
| UE | User equipment |
| UEA | UMTS Encryption Algorithm |
| UIA | UMTS Integrity Algorithm |
| UIDN | User Identity Decryption Node |
| USIM | User Services Identity Module |
| VLR | Visitor Location Register |
| X | Network Identifier |
| XEMSI VDES | Extended Encrypted Mobile Subscriber Identity |
| XRES | Expected Response |
| Y | Network Identifier |

6.2 Identification by a permanent identity

The mechanism described in here allows the identification of a user on the radio path by means of the permanent <u>user</u> <u>subscriber</u> identity (<u>IMUIIMSI</u>).

The mechanism should be invoked by the serving network whenever the user cannot be identified by means of a temporary identity. In particular, it should be used when the user registers for the first time in a serving network, or when the serving network cannot retrieve the <u>IMUI-IMSI</u> from the <u>TMUI-TMSI</u> by which the user identifies itself on the radio path.

The mechanism is illustrated in Figure 4.



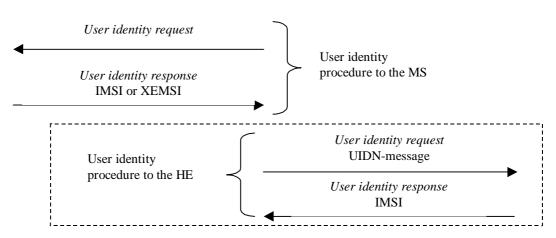


Figure 4: Identification by the permanent identity

The mechanism is initiated by the visited SN/VLR that requests the user to send its permanent identity. According to the user's preferences, his response may contain either 1) the <u>IMUI-IMSI</u> in cleartext, or 2) the <u>Extended Encrypted</u> <u>Mobile Subscriber Identity (XEMSI)</u>.

A mobile station configured for Enhanced User Identity Confidentiality shall always use the XEMSI instead of the IMSI. XEMSI consists of the User Identity Decryption Node (UIDN, see below) address and a UIDN-message. For details concerning the structure of the XEMSI see [26]. UIDN address shall exist of a global title according to E164, user's HE identity in cleartext and an HE message that contains an encrypted IMUI.

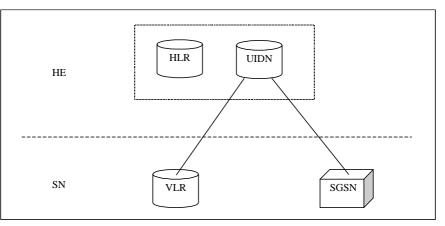
The term HE-id denotes an expression which is sufficient to route the user identity request message to an appropriate network element in the HE. Annex B contains a proposal to use MCC, MNC and the first three digits of the user's MSIN as routing information to address an HE/HLR.

In case the response contains the <u>IMULIMSI</u> in cleartext, the procedure is ended successfully. This variant represents a breach in the provision of user identity confidentiality.

In case the response contains an encrypted IMUI<u>the XEMSI</u>, the visited SN/VLR/SGSN forwards the HE-UIDN message to the user's <u>UIDN/HE</u> in a request to send the user's <u>IMUIIMSI</u>. The user's <u>UIDN/HE</u> then derives the <u>IMUI</u> IMSI from the <u>HEUIDN</u>-message and sends the <u>IMUI IMSI</u> back to the SN/VLR/SGSN. Annex B describes an example mechanism that makes use of group keys to encrypt the <u>IMUIIMSI</u> and provides details on the UIDN-message.

For the purpose of the Enhanced User Identity Confidentiality a new logical network node UIDN is introduced. The serving VLR or SGSN shall be able to request decryption of the user identity by this home network node.

The UIDN is in charge of decrypting the encrypted IMSI provided by the mobile station in the UIDN-message. The UIDN is a home network operator specific logical network node and may be co-located with the HLR.





The interface between the VLR and the UIDN is used by the VLR to request the decryption of the EIMSI contained in the UIDN-message from the UIDN for the circuit switched domain.

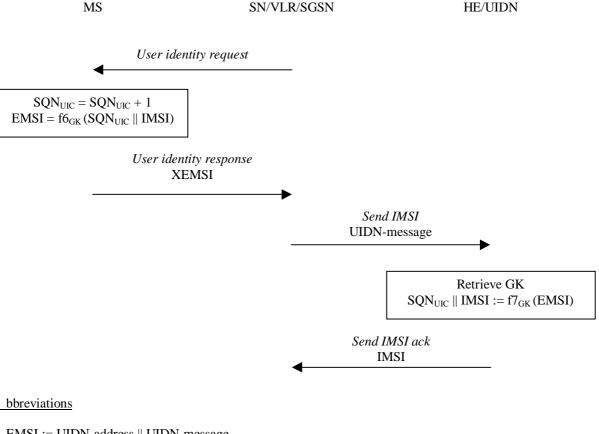
The interface between the SGSN and the UIDN is used by the SGSN to request the decryption of the EIMSI contained in the UIDN-message from the UIDN for the packet switched domain.

Annex B (informative): Enhanced user identity confidentiality

This mechanism allows the identification of a user on the radio access by means of the permanent user identity encrypted by means of a group key. The mechanism described here can be used in combination with the mechanism described in 6.2 to provide user identity confidentiality in the event that the user not known by means of a temporary identity in the serving network.

The mechanism assumes that the user belongs to a user group with group identity GI. Associated to the user group is a secret group key GK which is shared between all members of the user group and the user's HE, and securely stored in the USIM and in the HE/HLRUIDN.

The mechanism is illustrated in Figure B.1.



EMSI := UIDN-address || UIDN-message IDN-address := UIDN's global title (according to 6.2) IDN-message := GI||EMSI

Figure B.1: Identification by means of the IMUI-IMSI encrypted by means of a group key

The user identity procedure is initiated by the visited VLR/SGSN. The visited VLR/SGSN requests the user to send its XEMSI.permanent user identity.

Upon receipt the user increments SQN_{UIC} as a time variant parameter. The user encrypts SQN_{UIC} and the <u>IMUI-IMSI</u> with enciphering algorithm f6 and his group key GK. The SQN_{UIC} prevents traceability attacks. The user sends <u>XEMSI</u>

in a response to the SN/VLR/SGSN consisting of UIDN-address and UIDN-message. The UIDN-message itself consists of group key GI and encrypted IMSI EMSI. that includes the MCC || MNC and the first three digits of the user's MSIN that identify an HLR within the user's HE core network.

Note: Alternatives are

- to define a single network element within each HE which performs all decryption related to EMUI, or

- that all gateway MSCs are able to decrypt EMUI and route the message to the correct HLR

Upon receipt of that response the SN/VLR/SGSN should resolves the user's HE/HLRUIDN--address from MCC ||MNC || HLR id and forwards UIDN-message the group identity GI and the user's EMUI to the user's HE/HLRUIDN.

Upon receipt the HE/HLR-UIDN retrieves the group key GK associated with the group identity GI. The HE/HLR-UIDN then decrypts $\underline{\text{EMUI-}\underline{\text{EMSI}}}$ with the deciphering algorithm f7 (f7 = f6⁻¹) and the group key GK and retrieves SQN_{UIC} and $\underline{\text{IMUI-}\underline{\text{IMSI}}}$. SQN_{UIC} is no longer used. The HE/HLR-UIDN then sends the $\underline{\text{IMUI-}\underline{\text{IMSI}}}$ in a response to the visited SN/VLR/<u>SGSN</u>.