TSG RAN Meeting #18
RP-020766
New Orleans, Louisiana, USA, 3 - 6 December, 2002

Title CRs (Rel-5 only) to 25.423 and 25.433 on Clarification for the inclusion of the

DL Power Balancing Updated Indicator IE

Source TSG RAN WG3

Agenda Item 7.3.5

RAN3 Tdoc	Spec	curr. Vers.	new Vers.	REL	CR	Rev	Cat	Title	Work item
R3-022428	25.423	5.3.0	5.4.0	REL-5	753	-	F	Clarification for the inclusion of the DL Power Balancing Updated Indicator IE	TEI5
R3-022429	25.433	5.2.0	5.3.0	REL-5	782	-	F	Clarification for the inclusion of the DL Power Balancing Updated Indicator IE	TEI5

3GPP TSG-RAN3 Meeting #33 Sophia Antipolis, France, 11th – 15th November 2002

CHANGE REQUEST										CR-Form-v7					
*		25	.423	CR	753		жrev	-	ж	Curre	ent vers	sion:	5.3	.0	#
For HEL	.P on u	sing	this for	m, see	bottom	of this	page o	r look	at th	е рор-	up text	t over	the %	syn	nbols.
Proposed c	hange a	affec	<i>ts:</i>	JICC a	ıpps# <mark> </mark>		ME	Rad	A oib	ccess	Netwo	rk X	Core	e Ne	twork
Title:	ж	Cla	rificati	on for	the inclus	sion of	the DL	Powe	r Bal	lancing	J Upda	ted In	dicato	r IE	
Source:	ж	RA	N WG	3											
Work item o	ode:♯	TE	15							D	ate: ೫	11/	11/20	02	
Reason for	change	Use Deta be fo	F (con A (cor B (add C (fun D (edi iled exp bund in	rection) respond respond respond ctional torial m blanatic 3GPP DL Po er of th	ds to a confective, modification odification on sof the TR 21.900 wer Balate power	on of fence of the second of t	eature) categorie Updatedoing has	es can	eator upd	Usee) F F F F F F F A IE, wh	R96 R97 R98 R99 Rel-4 Rel-5 Rel-6	the for (GSM) (Release (Releas	ollowing A Phase ease 19 ease 19 ease 19 ease 19 ease 6) es that t Link	e 2) 996) 997) 998) 999)	eference
Summary o	f chang	ıe: ₩	for e whet Links	ach aff her thi	ation profected Ras IE is income	adio Li cluded	nk. How I for eac	ever, h affe	in the	e curre RL or	ent spe for one	cifica e of th	tion, it ie com	is u ibine	nclear ed Radio
					ate that										
Consequen not approve		æ	Bala	ncing l	not appr <i>Jpdated</i> combined	Indica	tor IE st	II rem							
			-	t Anal											
			Impac releas		ssment to	oward	s the pro	evious	vers	sion of	the sp	ecific	ation (sam	ie
			releas	e) bec	[isolated ause it mated lated par	night a	iffect im	oleme	ntati	ons su	pportin	ng up			
			The in [syste	npact [m func	an impa can] be o tion] nan tion proc	consid nely u	ered iso	lated	beca	ause th	e chan				

Other specs affected:	¥	X	X	Other core specifications	CR782 on TS25.433v5.2.0
Other comments:	¥				

How to create CRs using this form:

Comprehensive information and tips about how to create CRs can be found at http://www.3gpp.org/specs/CR.htm. Below is a brief summary:

- 1) Fill out the above form. The symbols above marked # contain pop-up help information about the field that they are closest to.
- 2) Obtain the latest version for the release of the specification to which the change is proposed. Use the MS Word "revision marks" feature (also known as "track changes") when making the changes. All 3GPP specifications can be downloaded from the 3GPP server under ftp://ftp.3gpp.org/specs/ For the latest version, look for the directory name with the latest date e.g. 2001-03 contains the specifications resulting from the March 2001 TSG meetings.
- 3) With "track changes" disabled, paste the entire CR form (use CTRL-A to select it) into the specification just in front of the clause containing the first piece of changed text. Delete those parts of the specification which are not relevant to the change request.

8.3.4 Synchronised Radio Link Reconfiguration Preparation

8.3.4.1 General

The Synchronised Radio Link Reconfiguration Preparation procedure is used to prepare a new configuration of Radio Link(s) related to one UE-UTRAN connection within a DRNS.

This procedure shall use the signalling bearer connection for the relevant UE Context.

The Synchronised Radio Link Reconfiguration Preparation procedure shall not be initiated if a Prepared Reconfiguration exists, as defined in subclause 3.1.

8.3.4.2 Successful Operation




Figure 10: Synchronised Radio Link Reconfiguration Preparation procedure, Successful Operation

The Synchronised Radio Link Reconfiguration Preparation procedure is initiated by the SRNC by sending the RADIO LINK RECONFIGURATION PREPARE message to the DRNC.

Upon receipt, the DRNS shall reserve necessary resources for the new configuration of the Radio Link(s) according to the parameters given in the message. Unless specified below, the meaning of parameters is specified in other specifications.

If the RADIO LINK RECONFIGURATION PREPARE message includes the *Allowed Queuing Time* IE the DRNS may queue the request the time corresponding to the value of the *Allowed Queuing Time* IE before starting to execute the request.

The DRNS shall prioritise resource allocation for the RL(s) to be modified according to Annex A.

<partly omitted>

DL Power Control:

- [FDD - If the *RL Information* IE includes the *DL Reference Power* IEs and power balancing is active, DRNS shall update the reference power of the power balancing in the indicated RL(s), if updating of power balancing parameters by the RADIO LINK RECONFIGURATION PREPARE message is supported, at the CFN in the RADIO LINK RECONFIGURATION COMMIT message, according to subclause 8.3.15, using the *DL Reference Power* IE. If the CFN modulo the value of the *Adjustment Period* IE is not equal to 0, the power balancing continues with the old reference power until the end of the current adjustment period, and the updated reference power shall be used from the next adjustment period.

[FDD - If updating of power balancing parameters by the RADIO LINK RECONFIGURATION PREPARE message is supported by the DRNS, the DRNC shall include the *DL Power Balancing Updated Indicator* IE in the *RL Information Response* IE for each affected RL in the RADIO LINK RECONFIGURATION READY message.]

<partly omitted>

8.3.7 Unsynchronised Radio Link Reconfiguration

8.3.7.1 General

The Unsynchronised Radio Link Reconfiguration procedure is used to reconfigure Radio Link(s) related to one UE-UTRAN connection within a DRNS.

The procedure is used when there is no need to synchronise the time of the switching from the old to the new radio link configuration in the cells used by the UE-UTRAN connection within the DRNS.

This procedure shall use the signalling bearer connection for the relevant UE Context.

The Unsynchronised Radio Link Reconfiguration procedure shall not be initiated if a Prepared Reconfiguration exists, as defined in subclause 3.1.

8.3.7.2 Successful Operation




Figure 14: Unsynchronised Radio Link Reconfiguration procedure, Successful Operation

The Unsynchronised Radio Link Reconfiguration procedure is initiated by the SRNC by sending the RADIO LINK RECONFIGURATION REQUEST message to the DRNC.

Upon receipt, the DRNS shall modify the configuration of the Radio Link(s) according to the parameters given in the message. Unless specified below, the meaning of parameters is specified in other specifications.

If the RADIO LINK RECONFIGURATION REQUEST message includes the *Allowed Queuing Time* IE the DRNS may queue the request the time corresponding to the value of the *Allowed Queuing Time* IE before starting to execute the request.

The DRNS shall prioritise resource allocation for the RL to be modified according to Annex A.

<partly omitted>

DL Power Control:

[FDD – If the RADIO LINK RECONFIGURATION REQUEST message includes the *DL Reference Power Information* IE and the power balancing is active, the DRNS shall update the reference power of the power balancing in the indicated RL(s), if updating of power balancing parameters by the RADIO LINK RECONFIGURATION REQUEST message is supported, using the *DL Reference Power Information* IE in the RADIO LINK RECONFIGURATION REQUEST message. The updated reference power shall be used from the next adjustment period.]

[FDD – If updating of power balancing parameters by the RADIO LINK RECONFIGURATION REQUEST message is supported by the DRNS, the DRNC shall include the *DL Power Balancing Updated Indicator* IE in the *RL Information Response* IE for each affected RL in the RADIO LINK RECONFIGURATION RESPONSE message.]

3GPP TSG-RAN3 Meeting #33 Sophia Antipolis, France, 11th – 15th November 2002

										CR-Form-v7	
CHANGE REQUEST										Ort-i Orini-Vi	
ж		25.433 CR	782	жrev	_	\mathfrak{R}	Current vers	ion:	5.2.0	¥	
									0.2.0		
For HELP on using this form, see bottom of this page or look at the pop-up text over the # symbols.											
. v. <u></u>	To Tiber on using this form, see bottom of this page of look at the pop up text over the 66 symbols.										
					a						
Proposed of	change a	affects: UICC	apps#	ME	Rad	lio A	ccess Netwo	rk X	Core Ne	etwork	
Title:	*	Clarification for	the inclusion o	of the DL F	OWAI	r Ral	ancing Unda	ed In	dicator IF		
me.	00	Clarification for	the metasion o	n the DL i	OWE	Dai	aricing Opua	eu III	dicator IL		
Source:	ж	RAN WG3									
Gourge.		10.01.11.00									
Work item	code: ₩	TEI5					Date: ₩	11/	11/2002		
Category:	\mathfrak{H}	F					Release: ₩	Rel	-5		
0,		Use one of the fol	lowing categories	s:			Use <u>one</u> of	the fo	llowing rele	eases:	
		F (correction					2	(GSN	1 Phase 2)		
		A (correspor	nds to a correctio	on in an ear	lier re	lease	e) R96	(Rele	ase 1996)		
		B (addition of	of feature),				R97	(Rele	ase 1997)		
			I modification of t	feature)			R98	(Rele	ase 1998)		
	D (editorial modification) R99 (Release 1999,							ase 1999)			
	Detailed explanations of the above categories can Rel-4 (Release 4)								ase 4)		
		be found in 3GPP	TR 21.900.	-			Rel-5	(Rele	ase 5)		
							Rel-6	(Rele	ase 6)		
·	-			<u> </u>			·		·		

Reason for change: # At the RAN3 meeting#31, the following text was deleted by R3-022163, CR739r1.

In the RADIO LINK RECONFIGURATION READY/RESPONSE message, the Node B shall include the *RL Information Response* IE for each affected Radio Link.

This means that each affected Radio Link is not always reported. However, the *DL Power Balancing Updated Indicator* IE, which indicates that the reference power of the power balancing has been updated by the Radio Link Reconfiguration procedure, shall be included in the *RL Information Response* IE for each affected Radio Link. This CR proposes to clarify it.

Summary of change: ₩

The text that mentions the *DL Power Balancing Updated Indicator* IE is updated to clearly state that this IE is included for each affected RL.

Consequences if not approved:

If this CR is not approved, the ambiguity of the inclusion of the *DL Power Balancing Updated Indicator* IE still remains. That is, for each affected RL or for one of the combined Radio Links.

Impact Analysis:

Impact assessment towards the previous version of the specification (same release):

This CR has [isolated impact] with the previous version of the specification (same release) because it might affect implementations supporting update of the power balancing related parameter by RL Reconfiguration procedure.

This CR has an impact under [functional] point of view.

The impact [can] be considered isolated because the change affects [one] [system function] namely update of the power balancing related parameter by RL

Clauses affected:	# 8.3.2.2 and 8.3.5.2
	YN
Other specs	X Other core specifications X CR753 on TS25.423v5.3.0
affected:	X Test specifications
	X O&M Specifications
	- A Cam openioanone
Other comments:	*

Reconfiguration procedure.

How to create CRs using this form:

Comprehensive information and tips about how to create CRs can be found at http://www.3gpp.org/specs/CR.htm. Below is a brief summary:

- 1) Fill out the above form. The symbols above marked # contain pop-up help information about the field that they are closest to.
- 2) Obtain the latest version for the release of the specification to which the change is proposed. Use the MS Word "revision marks" feature (also known as "track changes") when making the changes. All 3GPP specifications can be downloaded from the 3GPP server under ftp://ftp.3gpp.org/specs/ For the latest version, look for the directory name with the latest date e.g. 2001-03 contains the specifications resulting from the March 2001 TSG meetings.
- 3) With "track changes" disabled, paste the entire CR form (use CTRL-A to select it) into the specification just in front of the clause containing the first piece of changed text. Delete those parts of the specification which are not relevant to the change request.

8.3.2 Synchronised Radio Link Reconfiguration Preparation

8.3.2.1 General

The Synchronised Radio Link Reconfiguration Preparation procedure is used to prepare a new configuration of Radio Link(s) related to one Node B Communication Context.

The Synchronised Radio Link Reconfiguration Preparation procedure shall not be initiated if a Prepared Reconfiguration exists, as defined in subclause 3.1.

8.3.2.2 Successful Operation




Figure 30: Synchronised Radio Link Reconfiguration Preparation procedure, Successful Operation

The Synchronised Radio Link Reconfiguration Preparation procedure is initiated by the CRNC by sending the RADIO LINK RECONFIGURATION PREPARE message to the Node B. The message shall use the Communication Control Port assigned for this Node B Communication Context.

Upon reception, the Node B shall reserve necessary resources for the new configuration of the Radio Link(s) according to the parameters given in the message. Unless specified below, the meaning of parameters is specified in other specifications.

The Node B shall prioritise resource allocation for the RL(s) to be modified according to Annex A.

<partly omitted>

DL Power Control:

- [FDD - If the *RL Information* IE includes the *DL Reference Power* IEs and the power balancing is active, the Node B shall update the reference power of the power balancing in the indicated RL(s), if updating of power balancing parameters by the RADIO LINK RECONFIGURATION PREPARE message is supported, at the CFN in the RADIO LINK RECONFIGURATION COMMIT message, according to subclause 8.3.7, using the *DL Reference Power* IE. If the CFN modulo the value of the *Adjustment Period* IE is not equal to 0, the power balancing continues with the old reference power until the end of the current adjustment period, and the updated reference power shall be used from the next adjustment period.

[FDD - If updating of power balancing parameters by the RADIO LINK RECONFIGURATION PREPARE message is supported by the Node B, the Node B shall include the *DL Power Balancing Updated Indicator* IE in the *RL Information Response* IE for each affected RL in the RADIO LINK RECONFIGURATION READY message.]

<partly omitted>

8.3.5 Unsynchronised Radio Link Reconfiguration

8.3.5.1 General

The Unsynchronised Radio Link Reconfiguration procedure is used to reconfigure Radio Link(s) related to one UE-UTRAN connection within a Node B.

The Unsynchronised Radio Link Reconfiguration procedure is used when there is no need to synchronise the time of the switching from the old to the new configuration in one Node B used for a UE-UTRAN connection with any other Node B also used for the UE-UTRAN connection.

The Unsynchronised Radio Link Reconfiguration procedure shall not be initiated if a Prepared Reconfiguration exists, as defined in subclause 3.1.

8.3.5.2 Successful Operation




Figure 34: Unsynchronised Radio Link Reconfiguration Procedure, Successful Operation

The Unsynchronised Radio Link Reconfiguration procedure is initiated by the CRNC by sending the RADIO LINK RECONFIGURATION REQUEST message to the Node B. The message shall use the Communication Control Port assigned for this Node B Communication Context.

Upon reception, the Node B shall modify the configuration of the Radio Link(s) according to the parameters given in the message. Unless specified below, the meaning of parameters is specified in other specifications.

The Node B shall prioritise resource allocation for the RL(s) to be modified according to Annex A.

<partly omitted>

DL Power Control:

- [FDD – If the *Radio Link Information* IE includes the *DL Reference Power* IE and the power balancing is active, the Node B shall update the reference power of the power balancing in the indicated RL(s), if updating of power balancing parameters by the RADIO LINK RECONFIGURATION REQUEST message is supported, using the *DL Reference Power* IE in the RADIO LINK RECONFIGURATION REQUEST message. The updated reference power shall be used from the next adjustment period.]

[FDD – If updating of power balancing parameters by the RADIO LINK RECONFIGURATION REQUEST message is supported by the Node B, the Node B shall include the *DL Power Balancing Updated Indicator* IE in the *RL Information Response* IE for each affected RL in the RADIO LINK RECONFIGURATION RESPONSE message.]